

Web Services Federation Language (WS-Federation) Version 1.2

OASIS Standard

22 May 2009

Specification URIs:

This Version:

http://docs.oasis-open.org/wsfed/federation/v1.2/os/ws-federation-1.2-spec-os.doc (Authoritative) http://docs.oasis-open.org/wsfed/federation/v1.2/os/ws-federation-1.2-spec-os.pdf http://docs.oasis-open.org/wsfed/federation/v1.2/os/ws-federation-1.2-spec-os.html

Previous Version:

http://docs.oasis-open.org/wsfed/federation/v1.2/cs/ws-federation-1.2-spec-cs-01.doc (Authoritative)

http://docs.oasis-open.org/wsfed/federation/v1.2/cs/ws-federation-1.2-spec-cs-01.pdf http://docs.oasis-open.org/wsfed/federation/v1.2/cs/ws-federation-1.2-spec-cs-01.html

Latest Version:

http://docs.oasis-open.org/wsfed/federation/v1.2/ws-federation.doc http://docs.oasis-open.org/wsfed/federation/v1.2/ws-federation.pdf http://docs.oasis-open.org/wsfed/federation/v1.2/ws-federation.html

Technical Committee:

OASIS Web Services Federation (WSFED) TC

Chair(s):

Chris Kaler, Microsoft Michael McIntosh, IBM

Editor(s):

Marc Goodner, Microsoft Anthony Nadalin, IBM

Related work:

This specification is related to:

- WSS
- WS-Trust
- WS-SecurityPolicy

Declared XML Namespace(s):

http://docs.oasis-open.org/wsfed/federation/200706 http://docs.oasis-open.org/wsfed/authorization/200706 http://docs.oasis-open.org/wsfed/privacy/200706

Abstract:

This specification defines mechanisms to allow different security realms to federate, such that authorized access to resources managed in one realm can be provided to security principals whose identities and attributes are managed in other realms. This includes mechanisms for brokering of identity, attribute, authentication and authorization assertions between realms, and privacy of federated claims.

By using the XML, SOAP and WSDL extensibility models, the WS-* specifications are designed to be composed with each other to provide a rich Web services environment. WS-Federation by itself does not provide a complete security solution for Web services. WS-Federation is a building block that is used in conjunction with other Web service, transport, and application-specific protocols to accommodate a wide variety of security models.

Status:

This document was last revised or approved by the WSFED TC on the above date. The level of approval is also listed above. Check the "Latest Version" or "Latest Approved Version" location noted above for possible later revisions of this document.

Technical Committee members should send comments on this specification to the Technical Committee's email list. Others should send comments to the Technical Committee by using the "Send A Comment" button on the Technical Committee's web page at http://www.oasis-open.org/committees/wsfed/.

For information on whether any patents have been disclosed that may be essential to implementing this specification, and any offers of patent licensing terms, please refer to the Intellectual Property Rights section of the Technical Committee web page (http://www.oasis-open.org/committees/wsfed/ipr.php).

The non-normative errata page for this specification is located at http://www.oasis-open.org/committees/wsfed/.

Notices

Copyright © OASIS® 2009. All Rights Reserved.

All capitalized terms in the following text have the meanings assigned to them in the OASIS Intellectual Property Rights Policy (the "OASIS IPR Policy"). The full Policy may be found at the OASIS website.

This document and translations of it may be copied and furnished to others, and derivative works that comment on or otherwise explain it or assist in its implementation may be prepared, copied, published, and distributed, in whole or in part, without restriction of any kind, provided that the above copyright notice and this section are included on all such copies and derivative works. However, this document itself may not be modified in any way, including by removing the copyright notice or references to OASIS, except as needed for the purpose of developing any document or deliverable produced by an OASIS Technical Committee (in which case the rules applicable to copyrights, as set forth in the OASIS IPR Policy, must be followed) or as required to translate it into languages other than English.

The limited permissions granted above are perpetual and will not be revoked by OASIS or its successors or assigns.

This document and the information contained herein is provided on an "AS IS" basis and OASIS DISCLAIMS ALL WARRANTIES, EXPRESS OR IMPLIED, INCLUDING BUT NOT LIMITED TO ANY WARRANTY THAT THE USE OF THE INFORMATION HEREIN WILL NOT INFRINGE ANY OWNERSHIP RIGHTS OR ANY IMPLIED WARRANTIES OF MERCHANTABILITY OR FITNESS FOR A PARTICULAR PURPOSE.

OASIS requests that any OASIS Party or any other party that believes it has patent claims that would necessarily be infringed by implementations of this OASIS Committee Specification or OASIS Standard, to notify OASIS TC Administrator and provide an indication of its willingness to grant patent licenses to such patent claims in a manner consistent with the IPR Mode of the OASIS Technical Committee that produced this specification.

OASIS invites any party to contact the OASIS TC Administrator if it is aware of a claim of ownership of any patent claims that would necessarily be infringed by implementations of this specification by a patent holder that is not willing to provide a license to such patent claims in a manner consistent with the IPR Mode of the OASIS Technical Committee that produced this specification. OASIS may include such claims on its website, but disclaims any obligation to do so.

OASIS takes no position regarding the validity or scope of any intellectual property or other rights that might be claimed to pertain to the implementation or use of the technology described in this document or the extent to which any license under such rights might or might not be available; neither does it represent that it has made any effort to identify any such rights. Information on OASIS' procedures with respect to rights in any document or deliverable produced by an OASIS Technical Committee can be found on the OASIS website. Copies of claims of rights made available for publication and any assurances of licenses to be made available, or the result of an attempt made to obtain a general license or permission for the use of such proprietary rights by implementers or users of this OASIS Committee Specification or OASIS Standard, can be obtained from the OASIS TC Administrator. OASIS makes no representation that any information or list of intellectual property rights will at any time be complete, or that any claims in such list are, in fact, Essential Claims.

The names "OASIS" is a trademark of OASIS, the owner and developer of this specification, and should be used only to refer to the organization and its official outputs. OASIS welcomes reference to, and implementation and use of, specifications, while reserving the right to enforce its marks against misleading uses. Please see http://www.oasis-open.org/who/trademark.php for above guidance.

Table of Contents

1	Introduction	7
	1.1 Document Roadmap	7
	1.2 Goals and Requirements	8
	1.2.1 Requirements	8
	1.2.2 Non-Goals	g
	1.3 Notational Conventions	9
	1.4 Namespaces	10
	1.5 Schema and WSDL Files	11
	1.6 Terminology	11
	1.7 Normative References	13
	1.8 Non-Normative References	16
2	Model	17
	2.1 Federation Basics	17
	2.2 Metadata Model	20
	2.3 Security Model	23
	2.4 Trust Topologies and Security Token Issuance	23
	2.5 Identity Providers	
	2.6 Attributes and Pseudonyms	27
	2.7 Attributes, Pseudonyms, and IP/STS Services	31
3	Federation Metadata	33
	3.1 Federation Metadata Document	33
	3.1.1 Referencing Other Metadata Documents	35
	3.1.2 Role Descriptor Types	37
	3.1.3 LogicalServiceNamesOffered Element	
	3.1.4 PseudonymServiceEndpoints Element	
	3.1.5 AttributeServiceEndpoints Element	
	3.1.6 SingleSignOutSubscripionEndpoints Element	
	3.1.7 SingleSignOutNotificationEndpoints Element	
	3.1.8 TokenTypesOffered Element	
	3.1.9 ClaimTypesOffered Element	
	3.1.10 ClaimTypesRequested Element	
	3.1.11 ClaimDialectsOffered Element	
	3.1.12 AutomaticPseudonyms Element	
	3.1.13 PassiveRequestorEndpoints Element	
	3.1.14 TargetScopes Element	
	3.1.15 [Signature] Property	
	3.1.16 Example Federation Metadata Document	
	3.2 Acquiring the Federation Metadata Document	
	3.2.1 WSDL	
	3.2.2 The Federation Metadata Path	
	3.2.3 Retrieval Mechanisms	
	3.2.4 FederatedMetadataHandler Header	54

	3.2.5 Metadata Exchange Dialect	. 55
	3.2.6 Publishing Federation Metadata Location	. 55
	3.2.7 Federation Metadata Acquisition Security	. 57
4	Sign-Out	. 58
	4.1 Sign-Out Message	. 58
	4.2 Federating Sign-Out Messages	. 60
5	Attribute Service	. 62
6	Pseudonym Service	. 64
	6.1 Filtering Pseudonyms	. 65
	6.2 Getting Pseudonyms	. 66
	6.3 Setting Pseudonyms	. 68
	6.4 Deleting Pseudonyms	. 69
	6.5 Creating Pseudonyms	. 69
7	Security Tokens and Pseudonyms	. 71
	7.1 RST and RSTR Extensions	. 72
	7.2 Usernames and Passwords	. 72
	7.3 Public Keys	. 73
	7.4 Symmetric Keys	. 73
8	Additional WS-Trust Extensions	. 74
	8.1 Reference Tokens	. 74
	8.2 Indicating Federations	. 75
	8.3 Obtaining Proof Tokens from Validation	. 75
	8.4 Client-Based Pseudonyms	. 76
	8.5 Indicating Freshness Requirements	. 77
9	Authorization	. 78
	9.1 Authorization Model	. 78
	9.2 Indicating Authorization Context	. 78
	9.3 Common Claim Dialect	. 80
	9.3.1 Expressing value constraints on claims	
	9.4 Claims Target	. 84
	9.5 Authorization Requirements	. 85
10) Indicating Specific Policy/Metadata	. 87
11	Authentication Types	. 89
12	· · · · · · · · · · · · · · · · · · ·	
	12.1 Confidential Tokens	. 90
	12.2 Parameter Confirmation	. 91
	12.3 Privacy Statements	. 92
13	B Web (Passive) Requestors	. 94
	13.1 Approach	. 94
	13.1.1 Sign-On	. 94
	13.1.2 Sign-Out	. 95
	13.1.3 Attributes	
	13.1.4 Pseudonyms	. 97
	13.1.5 Artifacts/Cookies	QΩ

13.1.6 Bearer Tokens and Token References			
13	3.1.7 Fr	eshness	98
13.2 HTTP Protocol Syntax			99
13	3.2.1 Pa	arameters	99
13	3.2.2 Re	equesting Security Tokens	100
13	3.2.3 Re	eturning Security Tokens	102
13	3.2.4 Si	gn-Out Request Syntax	103
13	3.2.5 At	tribute Request Syntax	104
13	3.2.6 Ps	eudonym Request Syntax	105
13.3	Detaile	d Example of Web Requester Syntax	105
13.4	Reque	st and Result References	109
13.5	Home	Realm Discovery	112
13	3.5.1 Di	scovery Service	112
13.6	Minimu	ım Requirements	112
13	3.6.1 Re	equesting Security Tokens	112
13	3.6.2 Re	eturning Security Tokens	113
13	3.6.3 De	etails of the RequestSecurityTokenResponse element	113
13	3.6.4 De	etails of the Returned Security Token Signature	114
13	3.6.5 Re	equest and Response References	114
14 A	dditiona	l Policy Assertions	115
14.1	Requir	eReferenceToken Assertion	115
14.2	WebBi	nding Assertion	116
14.3	Author	zation Policy	117
15 E	rror Har	ndling	118
16 S	ecurity	Considerations	120
17 C	onform	ance	122
Append	A xib	WSDL	123
Append	dix B	Sample HTTP Flows for Web Requestor Detailed Example	124
Append	dix C	Sample Use Cases	127
C.1	Sin	gle Sign On	127
C.2	Sig	n-Out	128
C.3	Attr	butes	128
C.4	Pse	udonyms	129
C.5	Det	ailed Example	130
C.6	No	Resource STS	131
C.7	3 rd -	Party STS	132
C.8	Del	egated Resource Access	132
C.9	Add	itional Web Examples	133
Ν	o Reso	urce STS	133
3 ^r	d-Party	STS	134
S	ign-Out		135
D	elegate	d Resource Access	136
Append	Appendix D SAML Binding of Common Claims		
		Acknowledgements	139

1 Introduction

- 2 This specification defines mechanisms to allow different security realms to federate, such that authorized
- 3 access to resources managed in one realm can be provided to security principals whose identities are
- 4 managed in other realms. While the final access control decision is enforced strictly by the realm that
- 5 controls the resource, federation provides mechanisms that enable the decision to be based on the
- 6 declaration (or brokering) of identity, attribute, authentication and authorization assertions between
- 7 realms. The choice of mechanisms, in turn, is dependent upon trust relationships between the realms.
- 8 While trust establishment is outside the scope of this document, the use of metadata to help automate the
- 9 process is discussed.

1

- 10 A general federation framework must be capable of integrating existing infrastructures into the federation
- 11 without requiring major new infrastructure investments. This means that the types of security tokens and
- 12 infrastructures can vary as can the attribute stores and discovery mechanisms. Additionally, the trust
- topologies, relationships, and mechanisms can also vary requiring the federation framework to support
- the resource's approach to trust rather than forcing the resource to change.
- 15 The federation framework defined in this specification builds on WS-Security, WS-Trust, and the WS-*
- 16 family of specifications providing a rich extensible mechanism for federation. The WS-Security and WS-
- 17 Trust specification allow for different types of security tokens, infrastructures, and trust topologies. This
- 18 specification uses these building blocks to define additional federation mechanisms that extend these
- 19 specifications and leverage other WS-* specifications.
- 20 The mechanisms defined in this specification can be used by Web service (SOAP) requestors as well as
- 21 Web browser requestors. The Web service requestors are assumed to understand the WS-Security and
- 22 WS-Trust mechanisms and be capable of interacting directly with Web service providers. The Web
- 23 browser mechanisms describe how the WS-* messages (e.g. WS-Trust's RST and RSTR) are encoded in
- 24 HTTP messages such that they can be passed between resources and Identity Provider (IP)/ Security
- 25 Token Service (STS) parties by way of a Web browser client. This definition allows the full richness of
- 26 WS-Trust, WS-Policy, and other WS-* mechanisms to be leveraged in Web browser environments.
- 27 It is expected that WS-Policy and WS-SecurityPolicy (as well as extensions in this specification) are used
- 28 to describe what aspects of the federation framework are required/supported by federation participants
- and that this information is used to determine the appropriate communication options. The assertions
- 30 defined within this specification have been designed to work independently of a specific version of WS-
- Policy. At the time of the publication of this specification the versions of WS-Policy known to correctly compose with this specification are WS-Policy 1.2 and 1.5. Within this specification the use of the
- 33 namespace prefix wsp refers generically to the WS-Policy namespace, not a specific version.
 - 1.1 Document Roadmap
 - The remainder of this section describes the goals, conventions, namespaces, schema and WSDL
- The remainder of this section describes the g locations, and terminology for this document.
- 37 Chapter 2 provides an overview of the federation model. This includes a discussion of the federation
- 38 goals and issues, different trust topologies, identity mapping, and the components of the federation
- 39 framework.

34

- 40 Chapter 3 describes the overall federation metadata model and how it is used within the federation
- 41 framework. This includes how it is expressed and obtained within and across federations.
- 42 Chapter 4 describes the optional sign-out mechanisms of the federation framework. This includes how
- 43 sign-out messages are managed within and across federations including the details of sign-out
- 44 messages.
- 45 Chapter 5 describes the role of attribute services in the federation framework.
- 46 Chapter 6 defines the pseudonym service within the federation framework. This includes how
- 47 pseudonyms are obtained, mapped, and managed.

- 48 Chapter 7 presents how pseudonyms can be directly integrated into security token services by extending
- 49 the token request and response messages defined in WS-Trust.
- 50 Chapter 8 introduces additional extensions to WS-Trust that are designed to facilitate federation and
- 51 includes the use of token references, federation selection, extraction of keys for different trust styles, and
- 52 different authentication types.
- 53 Chapter 9 describes federated authorization including extensions to WS-Trust and minimum
- 54 requirements.
- 55 Chapter 10 describes how specific policy and metadata can be provided for a specific message pattern
- and during normal requestor/recipient interactions.
- 57 Chapter 11 describes pre-defined types of authentication for use with WS-Trust.
- 58 Chapter 12 describes extensions to WS-Trust for privacy of security token claims and how privacy
- 59 statements can be made in federated metadata documents.
- 60 Chapter 13 describes how WS-Federation and WS-Trust can be used by web browser requestors and
- web applications that do not support direct SOAP messaging.
- 62 Chapter 14 describes extensions to WS-SecurityPolicy to allow federation participants to indicate
- 63 additional federation requirements.
- 64 Chapters 15 and 16 define federation-specific error codes and outline security considerations for
- architects, implementers, and administrators of federated systems.
- 66 Chapters 17 and 18 acknowledge contributors to the specification and all references made by this
- 67 specification to other documents.
- 68 Appendix I provides a sample WSDL definition of the services defined in this specifications.
- 69 Appendix II provides a detailed example of the messages for a Web browser-based requestor that is
- 70 using the federation mechanisms described in chapter 9.
- 71 Appendix III describes several additional use cases motivating the federation framework for both SOAP-
- 72 based and Web browser-based requestors.

73 1.2 Goals and Requirements

- The primary goal of this specification is to enable federation of identity, attribute, authentication, and
- 75 authorization information.

76 1.2.1 Requirements

- 77 The following list identifies the key driving requirements for this specification:
- Enable appropriate sharing of identity, authentication, and authorization data using different or like
 mechanisms
- Allow federation using different types of security tokens, trust topologies, and security infrastructures
- Facilitate brokering of trust and security token exchange for both SOAP requestors and Web
 browsers using common underlying mechanisms and semantics
- Express federation metadata to facilitate communication and interoperability between federation
 participants
- Allow identity mapping to occur at either requestor, target service, or any IP/STS
- Provide identity mapping support if target services choose to maintain OPTIONAL local identities, but do not require local identities
- Allow for different levels of privacy for identity (e.g. different forms and uniqueness of digital identities)
 information and attributes
- Allow for authenticated but anonymous federation

1.2.2 Non-Goals

91

103

108 109

114

117

118

119

120

121

122123

124 125 126

127

128

129

130 131

132 133

- 92 The following topics are outside the scope of this document:
- 93 Definition of message security (see WS-Security)
- Trust establishment/verification protocols (see WS-Trust)
- Management of trust or trust relationships
- Specification of new security token formats beyond token references
- Specification of new attribute store interfaces beyond UDDI
- 98 Definition of new security token assertion/claim formats
- Requirement on specific security token formats
- Requirement on specific types of trust relationships
- Requirement on specific types of account linkages
- Requirement on specific types of identity mapping

1.3 Notational Conventions

- The key words "MUST", "MUST NOT", "REQUIRED", "SHALL", "SHALL NOT", "SHOULD", "SHOULD NOT", "RECOMMENDED", "MAY", and "OPTIONAL" in this document are to be interpreted as described
- 106 in [KEYWORDS].
- 107 This specification uses the following syntax to define outlines for assertions:
 - The syntax appears as an XML instance, but values in italics indicate data types instead of literal values.
- Characters are appended to elements and attributes to indicate cardinality:
- 111 o "?" (0 or 1)
- 112 o "*" (0 or more)
- 113 o "+" (1 or more)
 - The character "|" is used to indicate a choice between alternatives.
- The characters "(" and ")" are used to indicate that contained items are to be treated as a group with respect to cardinality or choice.
 - The characters "[" and "]" are used to call out references and property names.
 - Ellipses (i.e., "...") indicate points of extensibility. Additional children and/or attributes MAY be
 added at the indicated extension points but MUST NOT contradict the semantics of the parent
 and/or owner, respectively. By default, if a receiver does not recognize an extension, the receiver
 SHOULD ignore the extension; exceptions to this processing rule, if any, are clearly indicated
 below.
 - XML namespace prefixes (see Table 2) are used to indicate the namespace of the element being defined.

Elements and Attributes defined by this specification are referred to in the text of this document using XPath 1.0 expressions. Extensibility points are referred to using an extended version of this syntax:

- An element extensibility point is referred to using {any} in place of the element name. This indicates that any element name can be used, from any namespace other than the namespace of this specification.
- An attribute extensibility point is referred to using @{any} in place of the attribute name. This indicates that any attribute name can be used, from any namespace other than the namespace of this specification.

Extensibility points in the exemplar may not be described in the corresponding text.

1.4 Namespaces

135

136 The following namespaces are used in this document:

Prefix	Namespace
fed	http://docs.oasis-open.org/wsfed/federation/200706
auth	http://docs.oasis-open.org/wsfed/authorization/200706
priv	http://docs.oasis-open.org/wsfed/privacy/200706
mex	http://schemas.xmlsoap.org/ws/2004/09/mex
S11	http://schemas.xmlsoap.org/soap/envelope/
S12	http://www.w3.org/2003/05/soap-envelope
wsa	http://www.w3.org/2005/08/addressing
wsse	http://docs.oasis-open.org/wss/2004/01/oasis-200401-wss-wssecurity-secext-1.0.xsd
wssell	http://docs.oasis-open.org/wss/oasis-wss-wsecurity-secext-1.1.xsd
wst	http://docs.oasis-open.org/ws-sx/ws-trust/200512
sp	http://docs.oasis-open.org/ws-sx/ws-securitypolicy/200512
wsrt	http://schemas.xmlsoap.org/ws/2006/08/resourceTransfer
wsxf	http://schemas.xmlsoap.org/ws/2004/09/transfer
wsu	http://docs.oasis-open.org/wss/2004/01/oasis-200401-wss-wssecurity-utility-1.0.xsd
ds	http://www.w3.org/2000/09/xmldsig#
xs	http://www.w3.org/2001/XMLSchema
md	urn:oasis:names:tc:SAML:2.0:metadata

137 It should be noted that the versions identified in the above table supersede versions identified in referenced specifications.

1.5 Schema and WSDL Files

140 The schemas for this specification can be located at:

```
http://docs.oasis-open.org/wsfed/federation/v1.2/federation.xsd
http://docs.oasis-open.org/wsfed/authorization/v1.2/authorization.xsd
http://docs.oasis-open.org/wsfed/privacy/v1.2/privacy.xsd
```

The WSDL for this specification can be located at:

```
http://docs.oasis-open.org/wsfed/federation/v1.2/federation.wsdl
```

1.6 Terminology

- The following definitions establish the terminology and usage in this specification.
- 148 **Association** The relationship established to uniquely link a principal across trust realms, despite the
- principal's having different identifiers in each trust realm. This is also referred to as "linked accounts" for
- the more narrowly scoped definition of associations (or linking).
- 151 Attribute Service An attribute service is a Web service that maintains information (attributes) about
- principals within a trust realm or federation. The term principal, in this context, can be applied to any
- 153 system entity, not just a person.
- 154 **Authorization Service –** A specialized type of Security Token Service (STS) that makes authorization
- 155 decisions.

139

144

146

- 156 Claim A claim is a declaration made by an entity (e.g. name, identity, key, group, privilege, capability,
- 157 attribute, etc).
- 158 **Digest** A *digest* is a cryptographic checksum of an octet stream.
- 159 **Digital Identity** A digital representation of a principal (or group of principals) that is unique to that
- principal (or group), and that acts as a reference to that principal (or group). For example, an email
- address MAY be treated as a digital identity, just as a machine's unique IP address MAY also be treated
- as a digital identity, or even a generated unique identifier. In the context of this document, the term
- identity is often used to refer to a digital identity. A principal MAY have multiple digital identities,
- 164 **Digital Signature** A *digital signature* (of data or a message) is a value computed on the data/message
- 165 (typically a hash) and protected with a cryptographic function. This has the effect of binding the digital
- signature to the data/message in such a way that intended recipients of the data can use the signature to
- verify that the data/message has not been altered since it was signed by the signer.
- 168 **Digital Signature Validation** *Digital signature validation* is the process of verifying that digitally signed
- data/message has not been altered since it was signed.
- 170 **Direct Brokered Trust** *Direct Brokered Trust* is when one party trusts a second party who, in turn,
- trusts and vouches for, the claims of a third party.
- 172 **Direct Trust** *Direct trust* is when a Relying Party accepts as true all (or some subset of) the claims in
- the token sent by the requestor.
- 174 Federated Context A group of realms to which a principal has established associations and to which a
- 175 principal has presented Security Tokens and obtained session credentials. A federated context is
- dynamic, in that a realm is not part of the federated context if the principal has not presented Security
- Tokens. A federated context is not persistent, in that it does not exist beyond the principals (Single) Sign-
- 178 Out actions.
- 179 **Federation** A *federation* is a collection of realms that have established a producer-consumer
- 180 relationship whereby one realm can provide authorized access to a resource it manages based on an
- identity, and possibly associated attributes, that are asserted in another realm. Federation requires trust

- such that a Relying Party can make a well-informed access control decision based on the credibility of identity and attribute data that is vouched for by another realm.
- Federate The process of establishing a federation between realms (partners). Associations are how principals create linkages between federated realms.
- 186 Identity Mapping Identity Mapping is a method of creating relationships between digital identities or
 187 attributes associated with an individual principal by different Identity or Service Providers
- 188 **Identity Provider (IP)** An *Identity Provider* is an entity that acts as an authentication service to end
- requestors and a data origin authentication service to service providers (this is typically an extension of a Security Token Service). Identity Providers (IP) are trusted (logical) 3rd parties which need to be trusted both by the requestor (to maintain the requestor's identity information as the loss of this information can
- result in the compromise of the requestors identity) and the service provider which MAY grant access to
- valuable resources and information based upon the integrity of the identity information provided by the IP.
- 194 Indirect Brokered Trust Indirect Brokered Trust is a variation on direct brokered trust where the
- second party can not immediately validate the claims of the third party to the first party and negotiates
- with the third party, or additional parties, to validate the claims and assess the trust of the third party.
- 197 **IP/STS** The acronym *IP/STS* is used to indicate a service that is either an Identity Provider (IP) or Security Token Service (STS).
- 199 **Metadata** Any data that describes characteristics of a subject. For example, federation metadata
- 200 describes attributes used in the federation process such as those used to identify and either locate or
- determine the relationship to a particular Identity Provider, Security Token Service or Relying Party
- 202 service.
- 203 Metadata Endpoint Reference (MEPR) A location expressed as an endpoint reference that enables a
- requestor to obtain all the required metadata for secure communications with a target service. This
- location MAY contain the metadata or a pointer to where it can be obtained.
- 206 **Principal** An end user, an application, a machine, or any other type of entity that may act as a
- 207 requestor. A principal is typically represented with a digital identity and MAY have multiple valid digital
- 208 identities
- 209 *PII* Personally identifying information is any type of information that can be used to distinguish a
- specific individual or party, such as your name, address, phone number, or e-mail address.
- 211 **Proof-of-Possession** *Proof-of-possession* is authentication data that is provided with a message to
- 212 prove that the message was sent and or created by a claimed identity.
- 213 **Proof-of-Possession Token** A *proof-of-possession token* is a security token that contains data that a
- sending party can use to demonstrate proof-of-possession. Typically, although not exclusively, the proof-
- of-possession information is encrypted with a key known only to the sender and recipient.
- 216 **Pseudonym Service** A pseudonym service is a Web service that maintains alternate identity
- 217 information about principals within a trust realm or federation. The term principal, in this context, can be
- applied to any system entity, not just a person.
- 219 **Realm or Domain** A realm or domain represents a single unit of security administration or trust.
- 220 **Relying Party** A Web application or service that consumes Security Tokens issued by a Security Token
- 221 Service.
- 222 **Security Token** A *security token* represents a collection of claims.
- 223 Security Token Service (STS) A Security Token Service is a Web service that provides issuance and
- management of security tokens (see [WS-Security] for a description of security tokens). That is, it
- makes security statements or claims often, although not required to be, in cryptographically protected
- sets. These statements are based on the receipt of evidence that it can directly verify, or security tokens
- 227 from authorities that it trusts. To assert trust, a service might prove its right to assert a set of claims by
- 228 providing a security token or set of security tokens issued by an STS, or it could issue a security token

- with its own trust statement (note that for some security token formats this can just be a re-issuance or co-signature). This forms the basis of trust brokering.
- 231 **Sender Authentication** *Sender authentication* is corroborated authentication evidence possibly across
- 232 Web service actors/roles indicating the sender of a Web service message (and its associated data). Note
- that it is possible that a message may have multiple senders if authenticated intermediaries exist. Also
- 234 note that it is application-dependent (and out of scope) as to how it is determined who first created the
- 235 messages as the message originator might be independent of, or hidden behind an authenticated sender.
- 236 Signed Security Token A signed security token is a security token that is asserted and
- cryptographically signed by a specific authority (e.g. an X.509 certificate or a Kerberos ticket)
- 238 Sign-Out –The process by which a principal indicates that they will no longer be using their token and
- 239 services in the realm in response to which the realm typically destroys their token caches and clear saved
- 240 session credentials for the principal.
- 241 Single Sign-Out (SSO) The process of sign-out in a federated context which involves notification to
- Security Token Services and Relying Parties to clear saved session credentials and Security Tokens.
- 243 **SOAP Recipient** A *SOAP recipient* is an application that is capable of receiving Web services
- messages such as those described in WS-Security, WS-Trust, and this specification.
- SOAP Requestor A SOAP requestor is an application (possibly a Web browser) that is capable of
- 246 issuing Web services messages such as those described in WS-Security, WS-Trust, and this
- 247 specification.
- 248 **Subset** A *subset* is a set of restrictions to limit options for interoperability.
- 249 Trust Trust is the characteristic whereby one entity is willing to rely upon a second entity to execute a
- set of actions and/or to make a set of assertions about a set of principals and/or digital identities. In the
- general sense, trust derives from some relationship (typically a business or organizational relationship)
- between the entities. With respect to the assertions made by one entity to another, trust is commonly
- asserted by binding messages containing those assertions to a specific entity through the use of digital
- 254 signatures and/or encryption.
- 255 Trust Realm/Domain A Trust Realm/Domain is an administered security space in which the source and
- 256 target of a request can determine and agree whether particular sets of credentials from a source satisfy
- the relevant security policies of the target. The target MAY defer the trust decision to a third party (if this
- has been established as part of the agreement) thus including the trusted third party in the Trust
- 259 Domain/Realm.
- 260 Validation Service A validation service is a specialized form of a Security Token Service that uses the
- 261 WS-Trust mechanisms to validate provided tokens and assess their level of trust (e.g. claims trusted).
- 262 **Web Browser Requestor** A Web browser requestor is an HTTP browser capable of broadly supported
- 263 [HTTP]. If a Web browser is not able to construct a SOAP message then it is often referred to as a
- 264 passive requestor.

265

1.7 Normative References

266 267 268	[HTTP]	R. Fielding, J. Gettys, J. Mogul, H. Frystyk, L. Masinter, P. Leach, T. Berners-Lee, RFC 2616, "Hypertext Transfer Protocol HTTP/1.1". June 1999.
269		http://www.ietf.org/rfc/rfc2616.txt
270	[HTTPS]	IETF Standard, "The TLS Protocol", January 1999.
271		http://www.ietf.org/rfc/rfc2246.txt
272 273	[KEYWORDS]	S. Bradner, "Key words for use in RFCs to Indicate Requirement Levels", RFC 2119, Harvard University, March 1997.
274		http://www.ietf.org/rfc/rfc2119.txt.
275	[SOAP]	W3C Note, "SOAP: Simple Object Access Protocol 1.1", 08 May 2000.

276		http://www.w3.org/TR/2000/NOTE-SOAP-20000508/
277 278	[SOAP12]	W3C Recommendation, "SOAP 1.2 Part 1: Messaging Framework (Second Edition)", 27 April 2007.
279		http://www.w3.org/TR/2007/REC-soap12-part1-20070427/
280 281 282	[URI]	T. Berners-Lee, R. Fielding, L. Masinter, "Uniform Resource Identifiers (URI): Generic Syntax", RFC 3986, MIT/LCS, Day Software, Adobe Systems, January 2005.
283		http://www.ietf.org/rfc/rfc3986.txt
284 285	[WS-Addressing]	W3C Recommendation, "Web Services Addressing (WS-Addressing)", 9 May 2006.
286		http://www.w3.org/TR/2006/REC-ws-addr-core-20060509/
287 288 289	[WS-Eventing]	W3C Member Submission, "Web Services Eventing (WS-Eventing)", 15 March 2006 http://www.w3.org/Submission/2006/SUBM-WS-Eventing-20060315/
290 291	[WS-MetadataExchange]	W3C Member Submission, Web Services Metadata Exchange (WS-MetadataExchange), 13 August 2008
292 293		http://www.w3.org/Submission/2008/SUBM-WS-MetadataExchange-20080813/
294 295	[WS-Policy]	W3C Member Submission "Web Services Policy 1.2 - Framework", 25 April 2006.
296		http://www.w3.org/Submission/2006/SUBM-WS-Policy-20060425/
297 298		W3C Recommendation "Web Services Policy 1.5 – Framework", 04 September 2007
299		http://www.w3.org/TR/2007/REC-ws-policy-20070904/
300 301	[WS-PolicyAttachment]	W3C Member Submission "Web Services Policy 1.2 - Attachment", 25 April 2006.
302 303		http://www.w3.org/Submission/2006/SUBM-WS-PolicyAttachment-20060425/
304 305		W3C Recommendation "Web Services Policy 1.5 – Attachment", 04 September 2007
306		http://www.w3.org/TR/2007/REC-ws-policy-attach-20070904/
307	[WS-SecurityPolicy]	OASIS Standard, "WS-SecurityPolicy 1.2", July 2007
308		http://docs.oasis-open.org/ws-sx/ws-securitypolicy/200702
309 310	[WS-Security]	OASIS Standard, "OASIS Web Services Security: SOAP Message Security 1.0 (WS-Security 2004)", March 2004.
311 312		http://docs.oasis-open.org/wss/2004/01/oasis-200401-wss-soap-message-security-1.0.pdf
313 314		OASIS Standard, "OASIS Web Services Security: SOAP Message Security 1.1 (WS-Security 2004)", February 2006.
315 316		http://www.oasis-open.org/committees/download.php/16790/wss-v1.1-spec-os-SOAPMessageSecurity.pdf
317 318	[WSS:UsernameToken]	OASIS Standard, "Web Services Security: UsernameToken Profile", March 2004
319 320		http://docs.oasis-open.org/wss/2004/01/oasis-200401-wss-username-token-profile-1.0.pdf

22 May 2009 ws-federation-1.2-spec-os

321 322		OASIS Standard, "Web Services Security: UsernameToken Profile 1.1", February 2006
323 324		http://www.oasis-open.org/committees/download.php/16782/wss-v1.1-spec-os-UsernameTokenProfile.pdf
325 326	[WSS:X509Token]	OASIS Standard, "Web Services Security X.509 Certificate Token Profile", March 2004
327 328		http://docs.oasis-open.org/wss/2004/01/oasis-200401-wss-x509-token-profile-1.0.pdf
329 330		OASIS Standard, "Web Services Security X.509 Certificate Token Profile", February 2006
331 332		http://www.oasis-open.org/committees/download.php/16785/wss-v1.1-spec-os-x509TokenProfile.pdf
333 334	[WSS:KerberosToken]	OASIS Standard, "Web Services Security Kerberos Token Profile 1.1", February 2006
335 336		http://www.oasis-open.org/committees/download.php/16788/wss-v1.1-spec-os-KerberosTokenProfile.pdf
337 338	[WSS:SAMLTokenProfile]	OASIS Standard, "Web Services Security: SAML Token Profile", December 2004
339		http://docs.oasis-open.org/wss/oasis-wss-saml-token-profile-1.0.pdf
340 341		OASIS Standard, "Web Services Security: SAML Token Profile 1.1", February 2006
342 343		http://www.oasis-open.org/committees/download.php/16768/wss-v1.1-spec-os-SAMLTokenProfile.pdf
344 345	[WS-ResourceTransfer]	W3C Member Submission, "Web Services Resource Transfer (WS-ResourceTransfer)", 12 August 2008
346		http://www.w3.org/Submission/2008/SUBM-WSRT-20080812/
347 348	[WS-Transfer]	W3C Member Submission, "Web Services Transfer (WS-Transfer)", 27 September 2006
349 350	[WS-Trust]	http://www.w3.org/Submission/2006/SUBM-WS-Transfer-20060927/ OASIS Standard, "WS-Trust 1.3", March 2007
351	[VVO-11dSt]	http://docs.oasis-open.org/ws-sx/ws-trust/200512
352 353 354	[ISO8601]	ISO Standard 8601:2004(E), "Data elements and interchange formats – Information interchange - Representation of dates and times", Third edition, December 2004
355 356		http://isotc.iso.org/livelink/livelink/4021199/ISO_8601_2004_E.zip?func =doc.Fetch&nodeid=4021199
357	IDMC CDV DD1	Gulbrandsen, et al, RFC 2782, "DNS SRV RR", February 2000.
358	[DNS-SRV-RR]	Guiblandsen, et al, NFC 2762, DNS SNV NN, February 2000.
	[אא-אאפ-פאוען	http://www.ietf.org/rfc/rfc2782.txt
359 360	[XML-Schema1]	
		http://www.ietf.org/rfc/rfc2782.txt W3C Recommendation, "XML Schema Part 1: Structures Second
360		http://www.ietf.org/rfc/rfc2782.txt W3C Recommendation, "XML Schema Part 1: Structures Second Edition", 28 October 2004.
360 361 362	[XML-Schema1]	http://www.ietf.org/rfc/rfc2782.txt W3C Recommendation, "XML Schema Part 1: Structures Second Edition", 28 October 2004. http://www.w3.org/TR/2004/REC-xmlschema-1-20041028/ W3C Recommendation, "XML Schema Part 2: Datatypes Second

366		http://www.w3.org/TR/2001/REC-xml-c14n-20010315
367		W3C Recommendation, "Canonical XML Version 1.1", 2 May 2008
368		http://www.w3.org/TR/2008/REC-xml-c14n11-20080502/
369 370	[XML-Signature]	W3C Recommendation, "XML-Signature Syntax and Processing", 12 February 2002
371		http://www.w3.org/TR/2002/REC-xmlenc-core-20021210/
372 373 374		W3C Recommendation, "XML Signature Syntax and Processing (Second Edition)", 10 June 2008http://www.w3.org/TR/2008/REC-xmldsig-core-20080610/
375 376	[WSDL 1.1]	W3C Note, "Web Services Description Language (WSDL 1.1)," 15 March 2001.
377		http://www.w3.org/TR/2001/NOTE-wsdl-20010315
378 379	[XPATH]	W3C Recommendation "XML Path Language (XPath) Version 1.0", 16 November 1999.
380		http://www.w3.org/TR/1999/REC-xpath-19991116
381 382	[RFC 4648]	S. Josefsson, et. al, RFC 4648 "The Base16, Base32, and Base64 Data Encodings" October 2006
383		http://www.ietf.org/rfc/rfc4648.txt
384 385	[Samlv2Meta]	Metadata for the OASIS Security Assertion Markup Language (SAML) V2.0. OASIS SSTC, September 2004.
386		Document ID sstc-saml-metadata-2.0-cd-03.
387		http://www.oasis-open.org/committees/security/
388		

1.8 Non-Normative References

389

390

2 Model

This chapter describes the overall model for federation building on the foundations specified in [WS-393 Security], [WS-SecurityPolicy], and [WS-Trust].

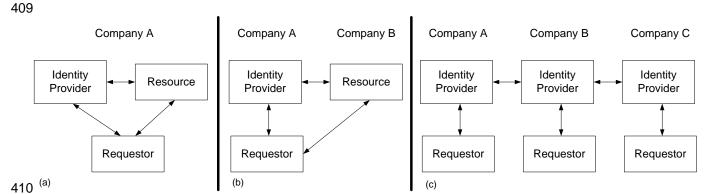
2.1 Federation Basics

The goal of federation is to allow security principal identities and attributes to be shared across trust boundaries according to established policies. The policies dictate, among other things, formats and options, as well as trusts and privacy/sharing requirements.

In the context of web services the goal is to allow these identities and attributes to be brokered from identity and security token issuers to services and other relying parties without requiring user intervention (unless specified by the underlying policies). This process involves the sharing of federation metadata which describes information about federated services, policies describing common communication requirements, and brokering of trust and tokens via security token exchange (issuances, validation, etc.).

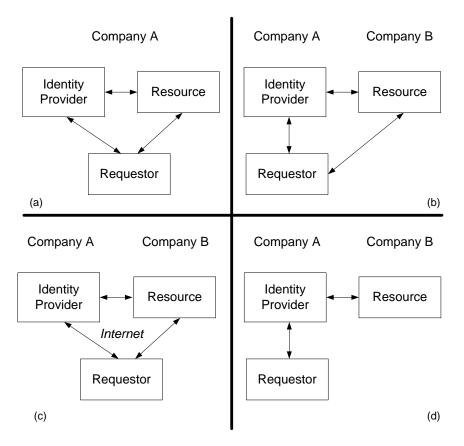
Federations must support a wide variety of configurations and environments. This framework leverages the WS-* specifications to create an evolutionary federation path allowing services to use only what they need and leverage existing infrastructures and investments.

Federations can exist within organizations and companies as well as across organizations and companies. They can also be ad-hoc collections of principals that choose to participate in a community. The figure below illustrates a few sample federations:



Figures 1a, 1b, 1c: Sample Federation Scenarios

As a consequence, federations MAY exist within one or multiple administrative domains, span multiple security domains, and MAY be explicit (requestor knows federation is occurring) or implicit (federation is hidden such as in a portal) as illustrated in the figure below:



415 416

417

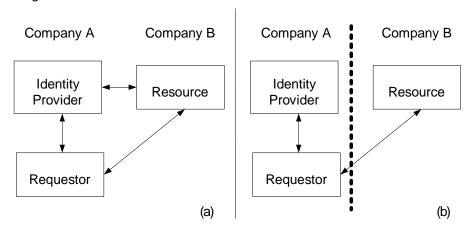
418 419

420

421

Figures 2a, 2b, 2c, 2d: Sample Administrative Domains

Two points of differentiation for these models are the degree to which the Resource Provider and Identity Provider services can communicate and the levels of trust between the parties. For example, in cross-domain scenarios, the requestor's Identity Provider MAY be directly trusted and accessible or it MAY have a certificate from a trusted source and be hidden behind a firewall making it unreachable as illustrated in the Figure below:



422 423

424

425 426

Figures 3a, 3b: Accessibility of Identity Provider

In the federation process some level of information is shared. The amount of information shared is governed by policy and often dictated by contract. This is because the information shared is often of a personal or confidential nature. For example, this may indicate name, personal identification numbers,

ws-federation-1.2-spec-os

Company A Company B

Identity
Provider Resource

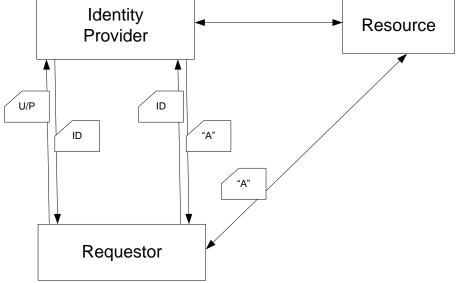


Figure 4: Sample Anonymous Access

To establish a federation context for a principal either the principal's identity is universally accepted (so that its association is "pre-established" across trust realms within a federation context), or it must be brokered into a trusted identity relevant to each trust realm within the federation context. The latter case requires the process of identity mapping – that is, the conversion of a digital identity from one realm to a digital identity valid in another realm by a party that trusts the starting realm and has the rights to speak for (make assertions to) the ending realm, or make assertions that the ending realm trusts. Identity mapping (this brokering) is typically implemented by an IP/STS when initially obtaining tokens for a service or when exchanging tokens at a service's IP/STS.

A principal's digital identity can be represented in different forms requiring different types of mappings. For example, if a digital identity is fixed (immutable across realms within a federation), it may only need to be mapped if a local identity is needed. Fixed identities make service tracking (e.g. personalization) easy but this can also be a privacy concern (service collusion). This concern is lessened if the principal has multiple identities and chooses which to apply to which service, but collusion is still possible. Note that in some environments, collusion is desirable in that it can (for example) provide a principal with a better experience.

Another approach to identity mapping is pair-wise mapping where a unique digital identity is used for each principal at each target service. This simplifies service tracking (since the service is given a unique ID for each requestor) and prevents cross-service collusion by identity (if performed by a trusted service). While addressing collusion, this requires the principal's IP/STS to drive identity mapping.

A third approach is to require the service to be responsible for the identity mapping. That is, the service is given an opaque handle which it must then have mapped into an identity it understands – assuming it cannot directly process the opaque handle. More specifically, the requestor's IP/STS generates a digital identity that cannot be reliably used by the target service as a key for local identity mapping (e.g. the marker is known to be random or the marker's randomness is not known. The target service then uses

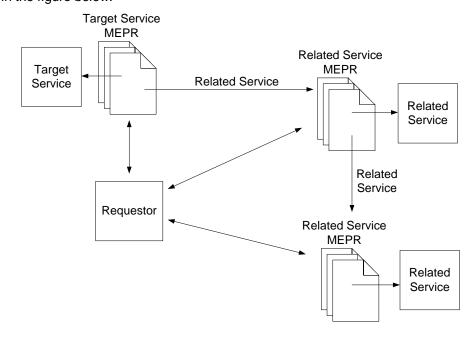
- 455 the requestor's mapping service (called a pseudonym service) to map the given (potentially random)
- 456 digital identity into a constant service-specific digital identity which it has registered with the requestor's
- 457 mapping service. This also addresses the collusion issue but pushes the mapping burden onto the
- service (but keeps the privacy of all information in the requestor's control).
- The following sections describe how the WS-* specifications are used and extended to create a
- 460 federation framework to support these concepts.

2.2 Metadata Model

- As discussed in the previous section, federations can be loosely coupled. As well, even within tightly coupled federations there is a need to discover the metadata and policies of the participants within the
- 464 federation with whom a requestor is going to communicate.
- This discovery process begins with the target service, that is, the service to which the requester wishes to
- 466 ultimately communicate. Given the metadata endpoint reference (MEPR) for the target service allows the
- requestor to obtain all requirement metadata about the service (e.g. federation metadata, communication
- 468 policies, WSDL, etc.).

461

- This section describes the model where the MEPR points to an endpoint where the metadata can be
- obtain, which is, in turn, used to locate the actual service. An equally valid approach is to have a MEPR
- 471 that points to the actual service and also contains all of the associated metadata (as described in [WS-
- 472 MetadataExchange]) and thereby not requiring the extra discovery steps.
- Federation metadata describes settings and information about how a service is used within a federation
- and how it participates in the federation. Federation metadata is only one component of the overall
- 475 metadata for a service there is also communication policy that describes the requirements for web
- 476 service messages sent to the service and a WSDL description of the organization of the service,
- 477 endpoints, and messages.
- 478 It should be noted that federation metadata, like communication policy, can be scoped to services,
- 479 endpoints, or even to messages. As well, the kinds of information described are likely to vary depending
- on a services role within the federation (e.g. target service, security token service ...).
- 481 Using the target service's metadata a requestor can discover the MEPRs of any related services that it
- 482 needs to use if it is to fully engage with the target service. The discovery process is repeated for each of
- 483 the related services to discover the full set of requirements to communicate with the target service. This
- 484 is illustrated in the figure below:



485

 The discovery of metadata can be done statically or dynamically. Note that if it is obtained statically, there is a possibility of the data becoming stale resulting in communication failures.

As previously noted the MEPR MAY contain the metadata and refer to the actual service. That is, the EPR for the actual service MAY be within the metadata pointed to by the EPR (Figure 5a). As well, the EPR for the actual service MAY also contain (embed) the metadata (Figure 5b). An alternate view of Figure 5a in this style is presented in Figure 5b:

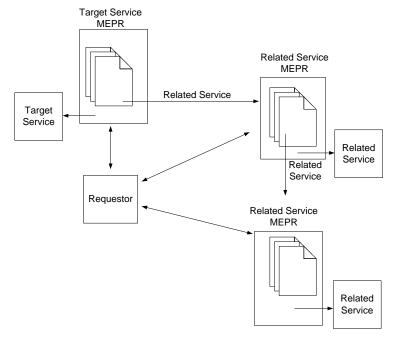
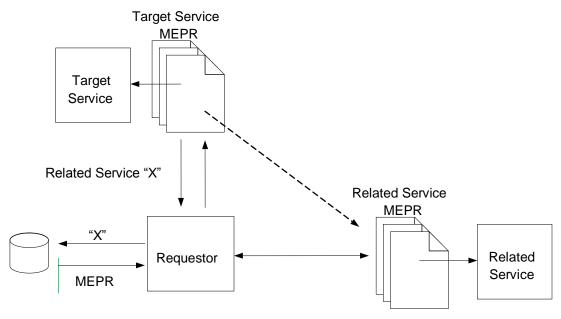


Figure 5b: Obtaining Federation Metadata (embedded)

Figures 5a and 5b illustrate homogenous use of MEPRs, but a mix is allowed. That is, some MEPRs might point at metadata endpoints where the metadata can be obtained (which contains the actual service endpoints) and some may contain actual service references with the service's metadata embedded within the EPR.

In some cases there is a need to refer to services by a name, thereby allowing a level of indirection to occur. This can be handled directly by the application if there are a set of well-known application-specific logical names or using some external mechanism or directory. In such cases the mapping of logical endpoints to physical endpoints is handled directly and such mappings are outside the scope of this specification. The following example illustrates the use of logical service names:



505 Figure 6: Example of Logical Service Names

To simplify metadata access, and to allow different kinds of metadata to be scoped to different levels of the services, both communication policies (defined in [WS-Policy]) and federation metadata (described in next chapter) can be embedded within WSDL using the mechanisms described in [WS-PolicyAttachment].

In some scenarios a service MAY be part of multiple federations. In such cases there is a need to make all federation metadata available, but there is often a desire to minimize what needs to be downloaded. For this reason federation metadata can reference metadata sections located elsewhere as well as having the metadata directly in the document. For example, this approach allows, a service to have a metadata document that has the metadata for the two most common federations in which the service participates and pointers (MEPR) to the metadata documents for the other federations. This is illustrated in the figure below:

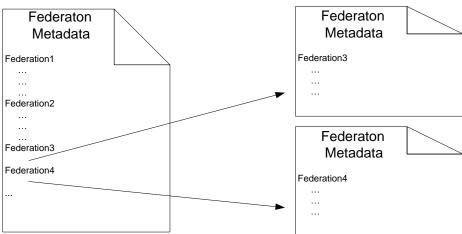


Figure 7: Federation Metadata Document

This section started by assuming knowledge of the MEPR for the target service. In some cases this is not known and a discovery process (described in section 3) is needed to obtain the federation metadata in order to bootstrap the process described in this section (e.g. using DNS or well-known addresses).

2.3 Security Model

 As described in [WS-Trust], a web service MAY require a set of claims, codified in security tokens and related message elements, to process an incoming request. Upon evaluating the policy and metadata, if the requester does not have the necessary security token(s) to prove its right to assert the required claims, it MAY use the mechanisms described in [WS-Trust] (using security tokens or secrets it has already) to acquire additional security tokens.

This process of exchanging security tokens is typically bootstrapped by a requestor authenticating to an IP/STS to obtain initial security tokens using mechanisms defined in [WS-Trust]. Additional mechanisms defined in this specification along with [WS-MetadataExchange] can be used to enable the requestor to discover applicable policy, WSDL and schema about a service endpoint, which can in turn be used to determine the metadata, security tokens, claims, and communication requirements that are needed to obtain access to a resource (recall that federation metadata was discussed in the previous section).

These initial security tokens MAY be accepted by various Web services or exchanged at Security Token Services (STS) / Identity Providers (IP) for additional security tokens subject to established trust relationships and trust policies as described in WS-Trust. This exchange can be used to create a local access token or to map to a local identity.

This specification also describes an Attribute/Pseudonym service that can be used to provide mechanisms for restricted sharing of principal information and principal identity mapping (when different identities are used at different resources). The metadata mechanisms described in this document are used to enable a requestor to discover the location of various Attribute/Pseudonym services.

Finally, it should be noted that just as a resource MAY act as its own IP/STS or have an embedded IP/STS. Similarly, a requestor MAY also act as its own IP/STS or have an embedded IP/STS.

2.4 Trust Topologies and Security Token Issuance

The models defined in [WS-Security], [WS-Trust], and [WS-Policy] provides the basis for federated trust. This specification extends this foundation by describing how these models are combined to enable richer trust realm mechanisms across and within federations. This section describes different trust topologies and how token exchange (or mapping) can be used to broker the trust for each scenario. Many of the scenarios described in section 2.1 are illustrated here in terms of their trust topologies and illustrate possible token issuance patterns for those scenarios.

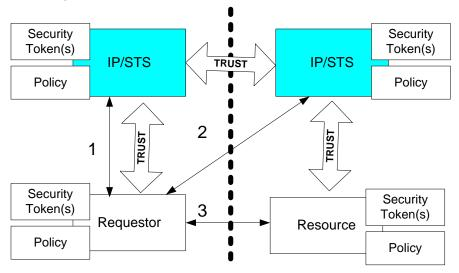


Figure 8: Federation and Trust Model

Figure 8 above illustrates one way the WS-Trust model may be applied to simple federation scenarios. Here security tokens (1) from the requestor's trust realm are used to acquire security tokens from the

resource's trust realm (2) These tokens are then presented to the resource/service's realm (3) to access the resource/service. That is, a token from one STS is exchanged for another at a second STS or possibly stamped or cross-certified by a second STS (note that this process can be repeated allowing for trust chains of different lengths).

Note that in the figure above the trust of the requestor to its IP/STS and the resource to its IP/STS are illustrated. These are omitted from subsequent diagrams to make the diagrams for legible.

Figure 9 below illustrates another approach where the resource/service acts as a validation service. In this scenario, the requestor presents the token provided by the requestor's STS (1, 2) to the resource provider, where the resource provider uses its security token service to understand and validate this security token(s) (3). In this case information on the validity of the presented token should be returned by the resource provider's token service.

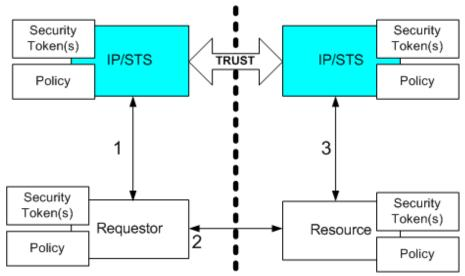
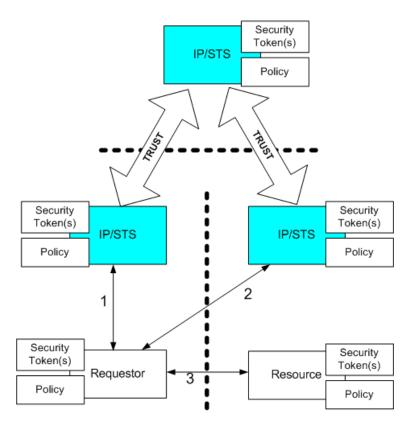


Figure 9: Alternate Federation and Trust Model

Note that the model above also allows for different IP/STS services within the same trust realm (e.g. authentication and authorization services).

In both of the above examples, a trust relationship has been established between the security token services. Alternatively, as illustrated in Figure 10, there may not be a direct trust relationship, but an indirect trust relationship that relies on a third-party to establish and confirm separate direct trust relationships.

Copyright © OASIS® 1993–2009. All Rights Reserved.



573

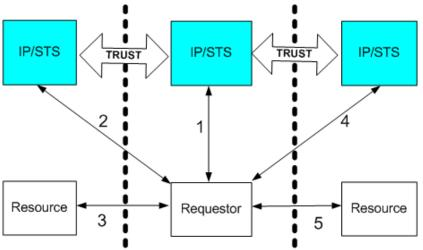
574

575

576

Figure 10: Indirect Trust

In practice, a requestor is likely to interact with multiple resources/services which are part of multiple trust realms as illustrated in the figure below:



577 578

579

580

Figure 11: Multiple Trust Domains

Similarly, in response to a request a resource/service may need to access other resources/service on behalf of the requestor as illustrated in figure 12:

ws-federation-1.2-spec-os Copyright © OASIS® 1993–2009. All Rights Reserved.

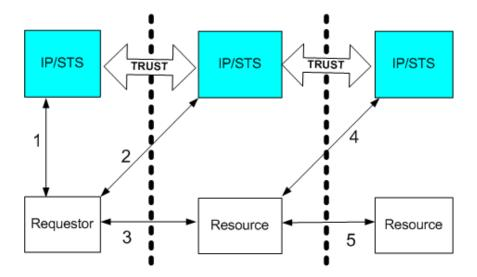


Figure 12: Trust between Requestor-Resource and Resource-Delegate Resource

In such cases (as illustrated in Figure 12) the first resource, in its capacity as a second requestor on behalf of the original requestor, provides security tokens to allow/indicate proof of (ability for) delegation. It should be noted that there are a number of variations on this scenario. For example, the security token service for the final resource may only have a trust relationship with the token service from the original requestor (illustrated below), as opposed to the figure above where the trust doesn't exist with the original requestor's STS.

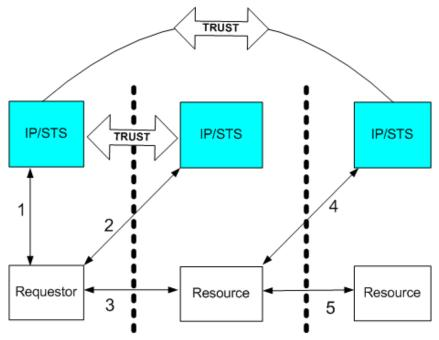


Figure 13: No Trust Relationship between Resource Providers

Specifically, in Figure 13 the resource or resource's security token service initiates a request for a security token that delegates the required claims. For more details on how to format such requests, refer to WS-Trust. These options are specified as part of the <wst:RequestSecurityToken> request.

It should be noted that delegation tokens, as well as the identity token of the delegation target, might need to be presented to the final service to ensure proper authorization.

In all cases, the original requestor indicates the degree of delegation it is willing to support. Security token services SHOULD NOT allow any delegation or disclosure not specifically authorized by the original requestor, or by the service's policy.

Another form of federation involves *ad hoc* networks of *peer trust*. That is, there MAY be direct trust relationships that are not based on certificate chains. In such cases an identity's chain is irrelevant or may even be self-signed. Such trusts MAY be enforced at an IP/STS or at a Relying Party directly.

2.5 Identity Providers

A Security Token Service (STS) is a generic service that issues/exchanges security tokens using a common model and set of messages. As such, any Web service can, itself, be an STS simply by supporting the [WS-Trust] specification. Consequently, there are different types of security token services which provide different types of functions. For example, an STS might simply verify credentials for entrance to a realm or evaluate the trust of supplied security tokens.

One possible function of a security token service is to provide digital identities – an *Identity Provider (IP)*. This is a special type of security token service that, at a minimum, performs authentication and can make identity (or origin) claims in issued security tokens.

In many cases IP and STS services are interchangeable and many references within this document identify both.

The following example illustrates a possible combination of an Identity Provider (IP) and STS. In Figure 14, a requestor obtains an identity security token from its Identity Provider (1) and then presents/proves this to the STS for the desired resource. If successful (2), and if trust exists and authorization is approved, the STS returns an access token to the requestor. The requestor then uses the access token on requests to the resource or Web service (3). Note that it is assumed that there is a trust relationship between the STS and the identity provider.

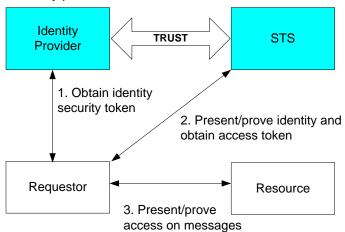


Figure 14: Role of IP/STS in Basic Federation Model

2.6 Attributes and Pseudonyms

Attributes are typically used when applications need additional information about the requestor that has not already been provided or cached, or is not appropriate to be sent in every request or saved in security tokens. Attributes are also used when ad hoc information is needed that cannot be known at the time the requests or token issuance.

Protecting privacy in a federated environment often requires additional controls and mechanisms. One such example is detailed access control for any information that may be considered personal or subject to privacy governances. Another example is obfuscation of identity information from identity providers (and security token services) to prevent unwanted correlation or mapping of separately managed identities.

When requestors interact with resources in different trust realms (or different parts of a federation), there is often a need to *know* additional information about the requestor in order to authorize, process, or personalize the experience. A service, known as an *Attribute Service* MAY be available within a realm or federation. As such, an attribute service is used to provide the attributes about a requestor that are relevant to the completion of a request, given that the service is authorized to obtain this information. This approach allows the sharing of data between authorized entities.

To facilitate single sign-on where multiple identities need to be automatically mapped and the privacy of the principal needs to be maintained, there MAY also be a *pseudonym service*. A pseudonym service allows a principal to have different *aliases* at different resources/services or in different realms, and to optionally have the pseudonym change per-service or per-login. While some scenarios support identities that are trusted as presented, pseudonyms services allow those cases where identity mapping needs to occur between an identity and a pseudonym on behalf of the principal.

There are different approaches to identity mapping. For example, the mapping can be performed by the IP/STS when requesting a token for the target service. Alternatively, target services can register their own mappings. This latter approach is needed when the digital identity cannot be reliability used as a key for local identity mapping (e.g. when a random digital identity is used not a constant or pair-wise digital identity).

Figure 15 illustrates the general model for Attribute & Pseudonym Services (note that there are different variations which are discussed later in this specification). This figure illustrates two realms with associated attribute/pseudonym services and some of the possible interactions. Note that it is assumed that there is a trust relationship between the realms.

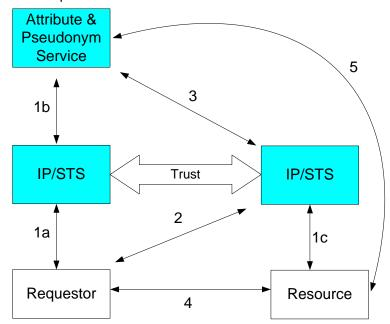


Figure 15: Attributes & Pseudonyms

With respect to Figure 15, in an initial (bootstrap) case, a requestor has knowledge of the policies of a resource, including its IP/STS. The requestor obtains its identity token from its IP/STS (1a) and communicates with the resource's IP/STS (2) to obtain an access token for the resource. In this example the resource IP/STS has registered a pseudonym with the requestor's pseudonym service (3) possibly for sign-out notification or for service-driven mappings. The requestor accesses the resource using the pseudonym token (4). The resource can obtain additional information (5) from the requestor's attribute service if authorized based on its identity token (1c). It should be noted that trust relationships will need to exist in order for the resource or its IP/STS to access the requestor's attribute or pseudonym service. In subsequent interactions, the requestor's IP/STS may automatically obtain pseudonym credentials for the resource (1b) if they are available. In such cases, steps 2 and 3 are omitted. Another possible

ws-federation-1.2-spec-os 22 May 2009

scenario is that the requestor registers the tokens from step 2 with its pseudonym service directly (not illustrated). Note that if the mapping occurs at the IP/STS then a service-consumable identity is returned in step 1a.

Pseudonym services could be integrated with identity providers and security token services. Similarly, a pseudonym service could be integrated with an attribute service as a specialized form of attribute.

Pseudonyms are an OPTIONAL mechanism that can be used by authorized cooperating services to federate identities and securely and safely access profile attribute information, while protecting the principal's privacy. This is done by allowing services to issue pseudonyms for authenticated identities and letting authorized services query for profile attributes which they are allowed to access, including pseudonyms specific to the requesting service. The need for service-driven mapping is typically known up-front or indicated in metadata.

While pseudonyms are helpful for principals who want to keep from having their activities tracked between the various sites they visit, they may add a level of complexity as the principal must typically manage the authorization and privacy of each pseudonym. For principals who find this difficult to coordinate, or don't have requirements that would necessitate pseudonyms, identity providers MAY offer a constant identifier for that principal.

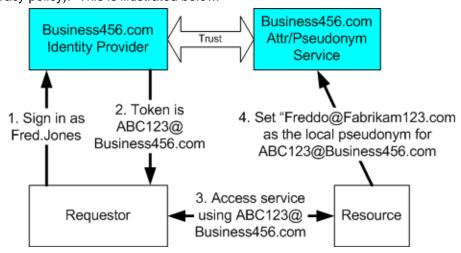
For example, a requestor authenticates with Business456.com with their primary identity "Fred.Jones". However, when the requestor interacts with Fabrikam123.com, he uses the pseudonym "Freddo".

Some identity providers issue a constant digital identity such as a name or ID at a particular realm. However, there is often a desire to prevent identity collusion between service providers. This specification provides two possible countermeasures. The first approach is to have identity providers issue random (or pseudo-random, pair wise, etc.) IDs each time a requestor signs in. This means that the resulting identity token contains a unique (or relatively unique) identifier, typically random, that hides their identity. As such, it cannot be used (by itself) as a digital identity (e.g. for personalization). The identity needs to be mapped into a service-specific digital identity. This can be done by the requestor ahead of time when requesting a service-specific token or by the service when processing the request. The following example illustrate mapping by the service.

In this example the unique identity returned is "ABC123@Business456.com". The requestor then visits Fabrikam123.com. The Web service at Fabrikam123.com can request information about the requestor "ABC123@Business456.com" from the pseudonym/attribute service for Business456.com. If the requester has authorized it, the information will be provided by the identity service.

A variation on this first approach is the use of randomly generated pseudonyms; the requestor may indicate that they are "Freddo" to the Web service at Fabrikam123.com through some sort of mapping.

Fabrikam123.com can now inform the pseudonym service for Business456.com that
"ABC123@Business456.com" is known as "Freddo@Fabrikam123.com" (if authorized and allowed by the principal's privacy policy). This is illustrated below:



 Note that the attribute, pseudonym, and Identity Provider services could be combined or separated in many different configurations. Figure 16 illustrates a configuration where the IP is separate from the pseudonym service. In such a case there is shared information or specialized trust to allow the pseudonym service to perform the mapping or to make calls to the IP to facilitate the mapping. Different environments will have different configurations based on their needs, security policies, technologies used, and existing infrastructure.

The next time the requestor signs in to Business456.com Identity Provider, it might return a new identifier, like XYZ321@Business456.com, in the token to be presented to Fabrikam in step 3. The Web service at Fabrikam123.com can now request a local pseudonym for XYZ321@Business456.com and be told "Freddo@Fabrikam123.com" This is possible because the Business456 pseudonym service interacts with the Business456 IP and is authorized and allowed under the principal's privacy policy to reverse map "XYZ321@Business456.com" into a known identity at Business456.com which has associated with it pseudonyms for different realms. (Note that later in this section a mechanism for directly returning the pseudonym by the IP is discussed). Figure 17 below illustrates this scenario:

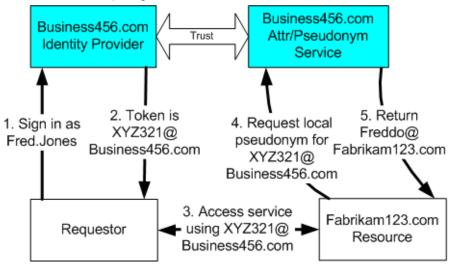


Figure 17: Pseudonym - local id

Now the Fabrikam web service can complete the request using the local name to obtain data stored within the local realm on behalf of the requestor as illustrated below:

Requestor Access service Lusing XYZ321@ Fabrikam123.com Resource R

XYZ321@Business456.com → Freddo@Fabrikam123.com

Figure 18: Pseudonym - local realm

Another variation of the first approach is to have the requestor map the identity, by creating pseudonyms for specific services. In this case the Identity Provider (or STS) can operate hand-in-hand with the pseudonym service. That is, the requestor asks its Identity Provider (or STS) for a token to a specified trust realm or resource/service. The STS looks for pseudonyms and issues a token which can be used at the specified resource/service as illustrated in figure 19 below:

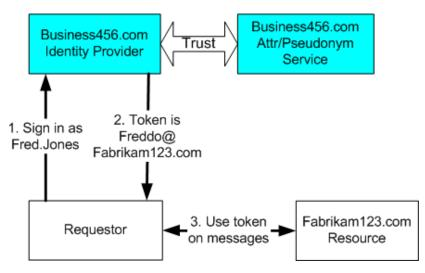


Figure 19: Pseudonym – token acceptance

The second approach is to create static identities for each service (or a group of services). That is, principle A at service X is given the digital identity 12, principle A at service Y is given the digital identity 75, principle B at service X is given the digital identity 46, and so on. Operationally this approach is much like the last variation from the first approach. That is, the requestor must map its identity to an identity for the service (or service group) via a token request from its IP/STS (or using the pseudonym service directly). Consequently requestor mapping from random identities and pair-wise mapping are functionally equivalent.

2.7 Attributes, Pseudonyms, and IP/STS Services

This specification extends the WS-Trust model to allow attributes and pseudonyms to be integrated into the token issuance mechanism to provide federated identity mapping and attribute retrieval mechanisms, while protecting a principals' privacy. Any attribute, including pseudonyms, MAY be provided by an attribute or pseudonym service using the WS-Trust Security Token Service interface and token issuance protocol. Additional protocols or interfaces, especially for managing attributes and pseudonyms may MAY be supported; however, that is outside the scope of this specification. Figure 20 below illustrates the key aspects of this extended model:

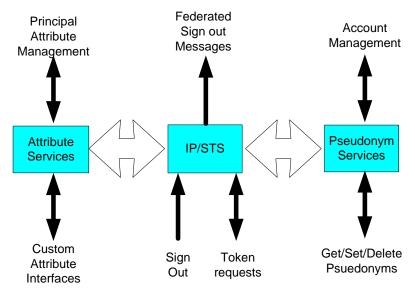


Figure 20: Pseudonyms, Attributes and Token Issuance

ws-federation-1.2-spec-os Copyright © OASIS® 1993–2009. All Rights Reserved.

- As shown above, Principals request security tokens from Identity Providers and security token services.
- As well, Principals MAY send sign-out requests (either explicitly as described later or implicitly by
- 747 cancelling tokens) indicating that cached or state information can be flushed immediately. Principals
- 748 request tokens for resources/service using the mechanisms described in WS-Trust and the issued tokens
- may either represent the principals' primary identity or some pseudonym appropriate for the scope. The
- 750 Identity Provider (or STS) MAY send OPTIONAL sign-out notifications to subscribers (as described later).
- 751 Principals are associated with the attribute/pseudonym services and attributes and pseudonyms are
- 752 added and used.

3 Federation Metadata

753

754

755

756

757 758

759

760

761

762

763

764

765

766

767

768

769

770

771

772

773

774

775

776

777

778 779

780

787

Once two parties have made the decision to federate their computing systems, it is usually necessary to configure their respective systems to enable federated operation. For example, the officers of a company such as contoso.com might reach a business arrangement where they choose to provide a set of services to someone who can present identity credentials (in the form of security tokens) issued by fabrikam.com. In this example, it may be necessary for contoso.com administrator to update a local database with the public key that fabrikam.com uses to sign its security tokens. In addition to the signing key, it may be necessary for an organization to make available other types of information pertinent to a federated relationship. Depending on the arrangement between the organizations, in some cases it is desirable to help automate this configuration process.

This section defines a XML document format for *federation metadata* that can be made available by an organization to make it easier for partners to federate with that organization. Furthermore, this section defines a process by which this document can be obtained securely.

It should be noted that a service may be part of multiple federations and be capable of receiving messages at the same endpoint in the context of all, or some subset of these federations. Consequently the federation metadata document allows for statements to be made about each federation.

The metadata document can take different forms. The following list identifies a few common forms:

- A document describing the metadata for a single federation
- A document with separate sections for each federation, when a service is part of multiple federations
- A document with references to metadata documents
- A document for a single service identifying multiple issuance MEPRs that are offered by the service (the MEPRs can be used to obtain issuer-specific metadata)
- A document embedded inside of a WSDL description (described below)

Federation metadata documents may be obtained in a variety of ways as described in section 3.2. It should be noted that services MAY return different federation metadata documents based on the identity and claims presented by a requestor.

3.1 Federation Metadata Document

- The federation metadata document is an XML document containing a set of one or more OPTIONAL XML elements that organizations can fill to proffer information that may be useful to partners for establishing a federation. This section defines the overall document format and several OPTIONAL elements that MAY be included in the federation metadata document.
- There are two formats for the federation metadata document. The distinction between the two forms can be made based on the namespace of the root element of the metadata document.
 - The federation metadata document SHOULD be of the following form:

```
788 

<p
```

This form of the federation metadata document extends the core concept of the SAML metadata document [Samlv2Meta] by removing the restriction that it only describes SAML entities.

793 /md:EntitiesDescriptor

This element is used to express authoritative information about all participants in a federation.

/md:EntityDescriptor

This element is used to express all of the metadata which a service provider chooses to publish about its participation in a specific federation.

/md:EntityDescriptor/@fed:FederationID

This OPTIONAL string attribute provides an identifier for the federation to which the federation metadata applies. When the metadata for a service provider is published as an <md:EntityDescriptor> element of a Named <md:EntitiesDescriptor> grouping, the value of the fed:FederationID attribute MUST be the same as the value of the md:Name attribute of the <md:EntitiesDescriptor> element.

The federation metadata document MAY be of the following form:

Note that this form is provided for existing implementations and is discouraged for use in new implementations. Each fed:Federation federation section in this format is functionally equivalent to the RECOMMENDED md:EntityDescriptor format described above.

The document consists of one or more *federation* sections which describe the metadata for the endpoint within a federation. The federation section MAY specify an URI indicating an identifier for the federation using the FederationID attribute, or it MAY omit this identifier indicating the "default federation". A federation metadata document MUST NOT contain more than one default federation, that is, , only one section may omit the FederationID attribute if multiple sections are provided.

The **[Federation Metadata]** property of the metadata document represents a set of one or more OPTIONAL XML elements within a federation scope that the federation metadata provider wants to supply to its partners. The **[Signature]** property provides a digital signature (typically using XML Digital Signature [XML-Signature]) over the federation metadata document to ensure data integrity and provide data origin authentication. The recipient of a federation metadata document SHOULD ignore any metadata elements that it does not understand or know how to process.

Participants in a federation have different roles. Consequently not all metadata statements apply to all roles. There are three general roles: requestors who make web service requests, security token services who issues federated tokens, and service provides who rely on tokens from token providers.

The following table outlines the common roles and associated metadata statements:

Role	Applicable Metadata Statements
Any participant	mex:MetadataReference, fed:AttributeServiceEndpoints

Role	Applicable Metadata Statements
Security Token Service	md:KeyDescriptor, fed:PseudonymServiceEndpoints, fed:SingleSignOutSubscriptionEndpoints, fed:TokenTypesOffered, fed:ClaimTypesOffered, fed:AutomaticPseudonyms fed:LogicalServiceNamesOffered
Service provider / Relying Party (includes Security Token Service)	fed:TokenIssuerName, md:KeyDescriptor, fed:SingleSignoutNotificationEndpoints

The contents of the federated metadata are extensible so services can add new elements. Each federated metadata statement MUST define if it is optional or required for specific roles. When processing a federated metadata document, unknown elements SHOULD be ignored.

The following sections detail referencing federation metadata documents, the predefined elements, signing metadata documents, and provide a sample federation metadata document.

3.1.1 Referencing Other Metadata Documents

An endpoint MAY choose not to provide the statements about each federation to which it belongs. Instead it MAY provide an endpoint reference to which a request for federation metadata can be sent to retrieve the metadata for that specific federation. This is indicated by placing a <mex:MetadataReference> element inside the <fed:Federation> for the federation. In such cases the reference MUST identify a document containing only federation metadata sections. Retrieval of the referenced federation metadata documents is done using the mechanisms defined in [WS-MetadataExchange]. The content MUST match the reference context. That is, if the reference is from the default <fed:Federation> then the target MUST contain a <fed:FederationMetadata> document with a default <fed:Federation>. If the reference is from a <fed:Federation> element with a Federation> element that has the same FederationID as the source <fed:Federation> element.

It should be noted that an endpoint MAY choose to only report a subset of federations to which it belongs to requestors.

The following pseudo-example illustrates a federation metadata document that identifies participation in three federations. The metadata for the default federation is specified in-line within the document itself, whereas metadata references are specified for details on the other two federations.

```
868
                 </wsse:SecurityTokenReference>
869
              </fed:TokenSigningKeyInfo>
870
871
            </fed:Federation>
872
            <fed:Federation FederationID="http://example.com/federation35532">
873
               <mex:MetadataReference>
874
                 <wsa:Address>http://example.com/federation35332/FedMD
875
                 </wsa:Address>
876
              </mex:MetadataReference>
877
            </fed:Federation>
878
            <fed:Federation FederationID="http://example.com/federation54478">
879
              <mex:MetadataReference>
880
                 <wsa:Address>http://example.com/federation54478/FedMD
881
                 </wsa:Address>
882
              </mex:MetadataReference>
883
            </fed:Federation>
884
          </fed:FederationMetadata>
```

Federation metadata documents can also be named with a URI and referenced to allow sharing of content (e.g. at different endpoints in a WSDL file). To share content between two <fed:Federation> elements the <fed:FederationInclude> element is used. When placed inside a <fed:Federation> element the <fed:FederationInclude> element indicates that the identified federation's metadata statements are effectively copied into the containing <fed:Federation> element

For example, the following examples are functionally equivalent:

885

886

887

888

889

890 891

```
892
          <?xml version="1.0" encoding="utf-8" ?>
893
          <fed:FederationMetadata xmlns:fed="..." xmlns:wsse="..." xmlns:ds="...">
894
            <fed:Federation FederationID="http://example.com/f1">
895
              <fed:TokenSigningKeyInfo>
896
                <wsse:SecurityTokenReference>
897
                   <ds:X509Data>
898
                    <ds:X509Certificate>
899
900
                    </ds:X509Certificate>
901
                  </ds:X509Data>
902
                </wsse:SecurityTokenReference>
903
              </fed:TokenSigningKeyInfo>
904
            </fed:Federation>
905
            <fed:Federation FederationID="http://example.com/federation35532">
906
              <fed:TokenSigningKeyInfo>
907
                <wsse:SecurityTokenReference>
908
                  <ds:X509Data>
909
                    <ds:X509Certificate>
910
911
                     </ds:X509Certificate>
912
                   </ds:X509Data>
913
                 </wsse:SecurityTokenReference>
914
              </fed:TokenSigningKeyInfo>
915
             </fed:Federation>
916
          </fed:FederationMetadata>
917
      and
```

```
926
                     </ds:X509Certificate>
927
                   </ds:X509Data>
928
                </wsse:SecurityTokenReference>
929
              </fed:TokenSigningKeyInfo>
930
            </fed:Federation>
931
            <fed:Federation FederationID="http://example.com/federation35532">
932
               <fed:FederationInclude>http://example.com/f1</fed:FederationInclude>
933
            </fed:Federation>
934
          </fed:FederationMetadata>
```

Typically a <fed:FederationInclude> reference identifies a <fed:Federation> element elsewhere in the document. However, the URI MAY represent a "well-known" metadata document that is known to the processor. The mechanism by which a processor "knows" such URIs is undefined and outside the scope of this specification.

When referencing or including other metadata documents the contents are logically combined. As such it is possible for some elements to be repeated. While the semantics of this is defined by each element, typically it indicates a union of the information. That is, both elements apply.

The mechanisms defined in this section allow creation of composite federation metadata documents. For example, if there is metadata common to multiple federations it can be described separately and then referenced from the definitions of each federation which can then include additional (non-conflicting) metadata specific to the federation.

3.1.2 Role Descriptor Types

935

936

937

938

939

940

941 942

943

944

945

946 947

948

949

950

951

952

953

958

959

960

961

There are concrete service roles defined for <md:EntityDescriptor> which are similar to roles performed by some of the WS-Federation *service instances*. The SAML <md:IDPSSODescriptor> element defines a role similar to that of the WS-Federation <fed:TokenIssuerEndpoints> element and the <md:AttributeAuthorityDescriptor> element corresponds to the <fed:AttributeServiceEndpoints> element. There is no direct [Samlv2Meta] corollary for the WS-Federation <fed:PseudonymServiceEndpoints> element.

The service roles for these three WS-Federation Identity Provider services, and for a generic Relying Party application service, are derived from <md:RoleDescriptor> using the xsi:type extensibility mechanism. For clarity schema is used in defining the following types rather than the exemplar used throughout the rest of the specification.

3.1.2.1 WebServiceDescriptorType

All of the concrete role definitions of md:EntityDescriptor are expressed in terms of SAML profiles and protocols. The fed:WebServiceDescriptorType is defined here as an extension of md:RoleDescriptor for use in md:EntityDescriptor for the expression of WS-Federation service instances.

```
962
           <complexType name="WebServiceDescriptorType" abstract="true">
963
            <complexContent>
964
             <extension base="md:RoleDescriptorType">
965
              <sequence>
966
               <element ref="fed:LogicalServiceNamesOffered"</pre>
967
                        minOccurs="0" maxOccurs="1" />
968
               <element ref="fed:TokenTypesOffered"</pre>
969
                        minOccurs="0" maxOccurs="1" />
970
               <element ref="fed:ClaimDialectsOffered"</pre>
971
                        minOccurs="0" maxOccurs="1" />
972
               <element ref="fed:ClaimTypesOffered"</pre>
973
                        minOccurs="0" maxOccurs="1" />
               <element ref="fed:ClaimTypesRequested"</pre>
974
975
                        minOccurs="0" maxOccurs="1"/>
```

```
976
               <element ref="fed:AutomaticPseudonyms"</pre>
977
                        minOccurs="0" maxOccurs="1"/>
978
               <element ref="fed:TargetScopes"</pre>
979
                        minOccurs="0" maxOccurs="1"/>
980
             </sequence>
981
             <attribute name="ServiceDisplayName" type="xs:String" use="optional"/>
982
             <attribute name="ServiceDescription" type="xs:String" use="optional"/>
983
            </extension>
984
            </complexContent>
985
          </complexType>
986
987
          <element name='LogicalServiceNamesOffered'</pre>
988
                    type=fed:LogicalServiceNamesOfferedType' />
989
          <element name="fed:TokenTypeOffered" type="fed:TokenType"/>
990
          <element name="fed:ClaimDialectsOffered" type="fed:ClaimDialectsOfferedType"/>
991
          <element name="fed:ClaimTypesOffered" type="fed:ClaimTypesOfferedType"/>
992
          <element name="ClaimTypesRequested" type="tns:ClaimTypesRequestedType"/>
993
          <element name="fed:AutomaticPseudonyms" type="xs:boolean"/>
994
          <element name="fed:TargetScope" type="tns:EndpointType"/>
```

997

998

999

1000

1001 1002

10031004

1005

1006

1007

1008

1009

1010

1011

1012 1013

1014

1015

1016

1017

1018

1019

1020

10211022

1023

1024

/fed:WebServiceDescriptor/@SerivceDisplayName

This OPTIONAL string attribute provides a friendly name for this service instance that can be shown in user interfaces. It is a human readable label that can be used to index metadata provided for different service instances.

/fed:WebServiceDescriptor/@SerivceDescription

This OPTIONAL string attribute provides a description for this service instance that can be shown in user interfaces. It is a human readable description that can be used to understand the type of service to which the metadata applies.

/fed:WebServiceDescriptore/fed:LogicalServiceNamesOffered

This OPTIONAL element allows a federation metadata provider to specify to specify a "logical name" that is associated with the service. See section 3.1.3 details.

/fed:WebServiceDescriptor/fed:TokenTypesOffered

This OPTIONAL element allows a federation metadata provider to specify token types that can be issued by the service. See section 3.1.8 for details.

/fed:WebServiceDescriptor/fed:ClaimTypesOffered

This OPTIONAL element allows a federation metadata provider to specify offered claim types, using the schema provided by the common claim dialect defined in this specification that can be asserted in security tokens issued by the service. See section 3.1.9 for details.

/fed:WebServiceDescriptorType/fed:ClaimTypeRequested

This OPTIONAL element allows a federation metadata provider to specify claim types, using the schema provided by the common claim dialect defined in this specification, that MAY or MUST be present in security tokens requested by the service. See section 3.1.10 for additional details.

/fed:WebServiceDescriptor/fed:ClaimDialectsOffered

This OPTIONAL element allows a federation metadata provider to specify dialects, via URI(s), that are accepted in token requests to express the syntax for requested claims. See section 3.1.11 for details.

/fed:WebServiceDescriptor/fed:AutomaticPseudonyms

This OPTIONAL element allows a federation metadata provider to indicate if it automatically maps pseudonyms or applies some form of identity mapping. See section 3.1.12 for details.

/fed:WebServiceDescriptor/fed:TargetScope

This OPTIONAL element allows a federation metadata provider to indicate the EPRs that are associated with token scopes of the relying party or STS. See section 3.1.14 for details.

1028 1029

1030

1031

1032

1033

1034

1035

1058

1059

1060

1061

1062

10631064

1065

1066

1067

1068

1069

1070

1071

1072

1073

1074

1025

1026

1027

New complex service types for Security Token, Attribute and Pseudonym services are derived from fed:WebServiceDescriptorType as described in the following sections. These types will be used to extend <md:RoleDescriptor> to create service roles which are similar to <md:IDPSSODescriptor>. A new complex generic application service type is also derived from fed:WebServiceDescriptorType. This type will be used to extend <md:RoleDescriptor> to create a service role which is similar to <md:SPSSODescriptor>.

3.1.2.2 SecurityTokenServiceType

```
1036
            <complexType name="SecurityTokenServiceType">
               <extension base="fed:WebServiceDescriptorType">
1037
1038
                <sequence>
1039
                 <element ref="fed:SecurityTokenServiceEndpoint"</pre>
1040
                          minOccurs="1" maxOccurs="unbounded"/>
1041
                 <element ref="fed:SingleSignOutSubscriptionEndpoint"</pre>
1042
                          minOccurs="0" maxOccurs="unbounded"/>
1043
                 <element ref="fed:SingleSignOutNotificationEndpoint"</pre>
1044
                          minOccurs="0" maxOccurs="unbounded"/>
1045
                 <element ref="fed:PassiveRequestorEndpoint"</pre>
1046
                         minOccurs="0" maxOccurs="unbounded"/>
1047
              </sequence>
1048
              </extension>
1049
            </complexType>
1050
            <element name="fed:SecurityTokenServiceEndpoint"</pre>
1051
                      type="wsa:EndpointReferenceType"/>
            <element name="fed:SingleSignOutSubscriptionEndpoint"</pre>
1052
1053
                     type="wsa:EndpointReferenceType"/>
1054
            <element name="fed:SingleSignOutNotificationEndpoint"</pre>
1055
                     type="wsa:EndpointReferenceType"/>
1056
            <element name="fed:PassiveRequestorEndpoint"</pre>
1057
                     type="wsa:EndpointReferenceType"/>
```

These definitions apply to the derived type listed in the schema outlined above.

fed:SecurityTokenServiceType/fed:SecurityTokenSerivceEndpoint

This required element specifies the endpoint address of a security token service that supports the WS-Federation and WS-Trust interfaces. Its contents MUST an endpoint reference as defined by [WS-Addressing] that provides a transport address for the security token service. It MAY be repeated for different, but functionally equivalent, endpoints of the same logical *service instance*.

fed:SecurityTokenServiceType/fed:SingleSignOutSubscriptionSerivceEndpoint

This optional element specifies the endpoint address of a service which can be used to subscribe to federated sign-out messages. Its contents MUST an endpoint reference as defined by [WS-Addressing] that provides a transport address for the subscription service. It MAY be repeated for different, but functionally equivalent, endpoints of the same logical *service instance*.

fed:SecurityTokennServiceType/fed:SingleSignOutNotificationSerivceEndpoint

This optional element specifies the endpoint address of a service to which push notifications of sign-out are to be sent. Its contents MUST be an endpoint reference as defined by [WS-Addressing] that provides a transport address for the notification service. It MAY be repeated for different, but functionally equivalent, endpoints of the same logical *service instance*.

fed:SecurityTokenServiceType/fed:PassiveRequestorEndpoint

This optional element specifies the endpoint address of a service that supports the WS-Federation Web (Passive) Requestor protocol. It MAY be repeated for different, but functionally equivalent, endpoints of the same logical *service instance*.

107710781079

1075

1076

An <md:EntityDescriptor> that provides a WS-Federation based security token service is indicated by using the <md:RoleDescriptor> extensibility point as follows.

1080 1081

```
1082
            <EntityDescriptor xmlns="urn:oasis:names:tc:SAML:2.0:metadata"</pre>
1083
              xmlns:saml="urn:oasis:names:tc:SAML:2.0:assertion"
1084
              xmlns:ds="http://www.w3.org/2000/09/xmldsig#"
              entityID="...">
1085
1086
              <ds:Signature>...</ds:Signature>
1087
              <RoleDescriptor xsi:type="fed:SecurityTokenServiceType"</pre>
1088
                     protocolSupportEnumeration="http://docs.oasis-
1089
           open.org/wsfed/federation/200706"
1090
                     "http://docs.oasis-open.org/ws-sx/ws-trust/200512">
1091
1092
              </RoleDescriptor>
1093
1094
           </EntityDescriptor>
```

1095

1096

1111

1113

1114

1115

1116

1117 1118

1119

1120

1121

3.1.2.3 PseudonymServiceType

```
1097
            <complexType name="PseudonymServiceType">
1098
              <extension base="fed:WebServiceDescriptorType">
1099
               <sequence>
1100
                 <element ref="fed:PseudonymServiceEndpoint"</pre>
1101
                           minOccurs="1" maxOccurs="unbounded"/>
1102
                 <element ref="fed:SingleSignOutNotificationEndpoint"</pre>
1103
                           minOccurs="0" maxOccurs="unbounded"/>
1104
              </sequence>
1105
               </extension>
1106
            </complexType>
1107
            <element name="fed:PseudonymServiceEndpoint"</pre>
                     type="tns:EndpointType"/>
1108
1109
            <element name="fed:SingleSignOutNotificationEndpoint"</pre>
1110
                     type="tns:EndpointType"/>
```

These definitions apply to the derived type listed in the schema outlined above.

1112 fed:PseudonymServiceType/fed:PseudonymSerivceEndpoint

This required element specifies the endpoint address of a pseudonym service that supports the WS-Federation and WS-Trust interfaces. Its contents MUST an endpoint reference as defined by [WS-Addressing] that provides a transport address for the pseudonym service. It MAY be repeated for different, but functionally equivalent, endpoints of the same logical *service instance*.

fed:PseudonymServiceType/fed:SingleSignOutNotificationSerivceEndpoint

This optional element specifies the endpoint address of a service to which push notifications of sign-out are to be sent. Its contents MUST be an endpoint reference as defined by [WS-Addressing] that provides a transport address for the notification service. It MAY be repeated for different, but functionally equivalent, endpoints of the same logical *service instance*.

11221123

An <md:EntityDescriptor> that provides a WS-Federation based pseudonym service is indicated by using the <md:RoleDescriptor> extensibility point as follows.

11241125

```
1126
           <EntityDescriptor xmlns="urn:oasis:names:tc:SAML:2.0:metadata"</pre>
1127
              xmlns:saml="urn:oasis:names:tc:SAML:2.0:assertion"
1128
              xmlns:ds="http://www.w3.org/2000/09/xmldsig#"
1129
              entityID="...">
1130
              <ds:Signature>...</ds:Signature>
1131
              <RoleDescriptor xsi:type="fed:PseudonymServiceType"</pre>
1132
                     protocolSupportEnumeration="http://docs.oasis-
1133
            open.org/wsfed/federation/200706"
1134
                     "http://docs.oasis-open.org/ws-sx/ws-trust/200512">
1135
1136
              </RoleDescriptor>
1137
1138
            </EntityDescriptor>
```

3.1.2.4 AttributeServiceType

```
1140
            <complexType name="AttributeServiceType">
               <extension base="fed:WebServiceDescriptorType">
1141
1142
               <sequence>
1143
                 <element ref="fed:AttributeServiceEndpoint"</pre>
1144
                          minOccurs="1" maxOccurs="unbounded"/>
1145
                 <element ref="fed:SingleSignOutNotificationEndpoint"</pre>
1146
                          minOccurs="0" maxOccurs="unbounded"/>
1147
               </sequence>
1148
               </extension>
1149
            </complexType>
1150
            <element name="fed:AttributeServiceEndpoint"</pre>
1151
                      type="tns:EndpointType"/>
1152
            <element name="fed:SingleSignOutNotificationEndpoint"</pre>
1153
                     type="tns:EndpointType"/>
```

These definitions apply to the derived type listed in the schema outlined above.

fed:AttributeServiceType/fed:AttributeSerivceEndpoint

This required element specifies the endpoint address of an attribute service that supports the WS-Federation and WS-Trust interfaces. Its contents MUST an endpoint reference as defined by [WS-Addressing] that provides a transport address for the attribute service. It MAY be repeated for different, but functionally equivalent, endpoints of the same logical *service instance*.

fed:AttributeServiceType/fed:SingleSignOutNotificationSerivceEndpoint

This optional element specifies the endpoint address of a service to which push notifications of sign-out are to be sent. Its contents MUST be an endpoint reference as defined by [WS-Addressing] that provides a transport address for the notification service. It MAY be repeated for different, but functionally equivalent, endpoints of the same logical *service instance*.

11651166

1139

1154

1155

1156

1157 1158

11591160

1161

1162

1163

1164

An <md:EntityDescriptor> that provides a WS-Federation based atribute service is indicated by using the <md:RoleDescriptor> extensibility point as follows.

11671168

```
1169
            <EntityDescriptor xmlns="urn:oasis:names:tc:SAML:2.0:metadata"</pre>
1170
              xmlns:saml="urn:oasis:names:tc:SAML:2.0:assertion"
1171
              xmlns:ds="http://www.w3.org/2000/09/xmldsig#"
1172
              entityID="...">
1173
              <ds:Signature>...</ds:Signature>
1174
              <RoleDescriptor xsi:type="fed:AttributeServiceType"</pre>
1175
                     protocolSupportEnumeration="http://docs.oasis-
1176
            open.org/wsfed/federation/200706"
1177
                     "http://docs.oasis-open.org/ws-sx/ws-trust/200512">
1178
```

```
1179 </RoleDescriptor>
1180 ...
1181 </EntityDescriptor>
```

1183

1202

1203

1204

1205

1206

1207

1208

1209 1210

1211 1212

1213

1214 1215

1216

1217

3.1.2.5 ApplicationServiceType

```
1184
            <complexType name="ApplicationServiceType">
                                                                 <extension
1185
            base="fed:WebServiceDescriptorType">
1186
               <sequence>
1187
                 <element ref="fed:ApplicationServiceEndpoint"</pre>
1188
                           minOccurs="1" maxOccurs="unbounded"/>
1189
                 <element ref="fed:SingleSignOutNotificationEndpoint"</pre>
1190
                           minOccurs="0" maxOccurs="unbounded"/>
1191
                 <element ref="fed:PassiveRequestorEndpoint"</pre>
1192
                           minOccurs="0" maxOccurs="unbounded"/>
1193
               </sequence>
1194
               </extension>
1195
            </complexType>
1196
            <element name="fed:ApplicationServiceEndpoint"</pre>
1197
                     type="tns:EndpointType"/>
1198
            <element name="fed:SingleSignOutNotificationEndpoint"</pre>
1199
                     type="tns:EndpointType"/>
1200
            <element name="fed:PassiveRequestorEndpoint"</pre>
1201
                     type="tns:EndpointType"/>
```

These definitions apply to the derived type listed in the schema outlined above.

fed:ApplicationServiceType/fed:ApplicationSerivceEndpoint

This required element specifies the endpoint address of a Relying Party application service that supports the WS-Federation and WS-Trust interfaces. Its contents MUST an endpoint reference as defined by [WS-Addressing] that provides a transport address for the application service. It MAY be repeated for different, but functionally equivalent, endpoints of the same logical *service instance*.

fed:ApplicationServiceType/fed:SingleSignOutNotificationSerivceEndpoint

This optional element specifies the endpoint address of a service to which push notifications of sign-out are to be sent. Its contents MUST be an endpoint reference as defined by [WS-Addressing] that provides a transport address for the notification service. It MAY be repeated for different, but functionally equivalent, endpoints of the same logical *service instance*.

fed:ApplicationServiceType/fed:PassiveRequestorEndpoint

This optional element specifies the endpoint address of a service that supports the WS-Federation Web (Passive) Requestor protocol. It MAY be repeated for different, but functionally equivalent, endpoints of the same logical *service instance*.

1218 1219

An <md:EntityDescriptor> that provides a WS-Federation based application service is indicated by using the <md:RoleDescriptor> extensibility point as follows.

12201221

```
1222
            <EntityDescriptor xmlns="urn:oasis:names:tc:SAML:2.0:metadata"</pre>
1223
              xmlns:saml="urn:oasis:names:tc:SAML:2.0:assertion"
1224
              xmlns:ds="http://www.w3.org/2000/09/xmldsig#"
1225
              entityID="...">
1226
              <ds:Signature>...</ds:Signature>
1227
              <RoleDescriptor xsi:type="fed:ApplicationServiceType"</pre>
1228
                      protocolSupportEnumeration="http://docs.oasis-
1229
            open.org/wsfed/federation/200706"
```

3.1.3 LogicalServiceNamesOffered Element

In some scenarios token issuers are referred to be a logical name representing an equivalence class of issuers. For example, a Relying Party may not care what specific bank issues a token so long as the issuance is associated with a specific credit card program. To facilitate this, federated metadata provides the <sp:TokenIssuerName> element (described in [WS-SecurityPolicy]) to indicate that a Relying Party needs a token from a specific class of issuer.

As stated, the OPTIONAL <fed:LogicalServiceNamesOffered> element allows a federation metadata provider, specifically a token service in this case, to specify a set of "logical names" that are associated with the provider. That is, when a Relying Party indicates a logical name for a token issuer using the <sp:TokenIssuerName> element in a token assertion the

<fed:LogicalServiceNamesOffered> element this element can be used as a correlation
mechanism by clients. This element populates the [Federation Metadata] property. This is typically a
service-level statement but can be an endpoint-level statement.

The schema for this optional element is shown below.

```
1250 <fed:LogicalServiceNamesOffered ...>
1251 <fed:IssuerName Uri="xs:anyURI" .../> +
1252 </fed:LogicalServiceNamesOffered>
```

The following example illustrates using this optional element to specify a logical name of the federating organization as a token issuer.

3.1.4 PseudonymServiceEndpoints Element

The OPTIONAL <fed:PseudonymServiceEndpoints> element allows a federation metadata provider to specify the endpoint address of its pseudonym service (or addresses for functionally equivalent pseudonym services) which can be referenced by federated partners when requesting tokens from it. When present, this indicates that services SHOULD use the pseudonym service to map identities to local names as the identities MAY vary across invocations. This element populates the [Federation Metadata] property. This is typically specified by token issuers and security token services. This is typically a service-level statement but can be an endpoint-level statement.

The schema for this optional element is shown below.

The content of this element is one, or more, endpoint references as defined by [WS-Addressing] providing a transport address for an STS interface to the pseudonym service (or functionally equivalent pseudonym service endpoints). Eachendpoint reference MAY (and SHOULD if there is no expectation that the policy is known *a priori*) include metadata for the STS endpoint or a reference to an endpoint from where such

- metadata can be retrieved by a token requestor (see [WS-Addressing] and [WS-MetadataExchange] for additional details).
- 1277 This element allows attributes to be added. Use of this extensibility point MUST NOTalter the
- 1278 semantics defined in this specification.

1298

1299

1300

1301

1302

1303

1315

- 1279 It should be noted that this element MAY occur multiple times indicating distinct services with different
- 1280 capabilities. Service providers MUST include equivalent endpoints different endpoint references for a
- single service, or for a set of logically equivalent services in a single
- 1282 <fed:PseudonymServiceEndpoints> element.
- The following example illustrates using this optional element to specify an endpoint address for the pseudonym service of the federating organization.

3.1.5 AttributeServiceEndpoints Element

The OPTIONAL <fed:AttributeServiceEndpoints> element allows a federation metadata provider to specify the endpoint address of its attribute service (or addresses for functionally equivalent attribute services) which can be referenced by federated partners when requesting tokens from it. This element populates the [Federation Metadata] property. This is typically specified by requestors and is a service-level statement.

1294 The schema for this optional element is shown below.

The content of this element is one, or more, endpoint references as defined by [WS-Addressing] providing a transport address for an STS interface to the service (or functionally equivalent attribute service endpoints). Each endpoint reference MAY (and SHOULD if there is no expectation that the policy is known *a priori*) include metadata for the STS endpoint or a reference to an endpoint from where such metadata can be retrieved by a token requestor (see [WS-Addressing] and [WS-MetadataExchange] for additional details).

This element allows attributes to be added. Use of this extensibility point MUST NOTalter the semantics defined in this specification.

1306 It should be noted that this element MAY occur multiple times indicating distinct services with different capabilities. Service providers MUST include equivalent endpoints – different endpoint references for a single service, or for a set of logically equivalent services – in a single <fed:AttributeServiceEndpoints> element.

The following example illustrates using this optional element to specify an endpoint address for the attribute service of the federating organization.

3.1.6 SingleSignOutSubscripionEndpoints Element

The OPTIONAL <fed:SingleSignOutSubscriptionEndpoints> element allows a federation
metadata provider to specify the endpoint address of its subscription service (or addresses for functionally
equivalent subscription services) which can be used to subscribe to federated sign-out messages. This

element populates the [Federation Metadata] property. This is typically specified by token issuers and 1319 1320 security token services. This is typically a service-level statement but can be an endpoint-level statement.

1321 The schema for this optional element is shown below.

```
1322
           <fed:SingleSignOutSubscriptionEndpoints>
1323
             wsa:EndpointReferenceType +
1324
           </fed:SingleSignOutSubscriptionEndpoints>
```

The content of this element is one, or more, endpoint references as defined by [WS-Addressing] providing 1325 a transport address for the subscription manager (or functionally equivalent subscription services). 1326

1327 This element allows attributes to be added. Use of this extensibility point MUST NOTalter the 1328 semantics defined in this specification.

3.1.7 SingleSignOutNotificationEndpoints Element

- Services MAY subscribe for sign-out notifications however clients MAY also push notifications to services. 1330
- 1331 The OPTIONAL <fed:SingleSignOutNotificationEndpoints> element allows a federation
- 1332 metadata provider to specify the endpoint address (or functionally equivalent addresses) to which push
- 1333 notifications of sign-out are to be sent. This element populates the [Federation Metadata] property. This
- 1334 is typically specified by service providers and security token services. This is typically a service-level 1335 statement but can be an endpoint-level statement.

1329

1340

1341

1342

1343

1344

1345 1346

1347

1348

1349 1350

1359

1360

1361

1362

1336 The schema for this optional element is shown below.

```
1337
           <fed:SingleSignOutNotificationEndpoints>
1338
             wsa:EndpointReferenceType +
1339
           </fed:SingleSignOutNotificationEndpoints>
```

The content of this element is one, or more, endpoint references as defined by [WS-Addressing] providing a transport address for the notification service (or functionally equivalent notification service endpoints).

This element allows attributes to be added. Use of this extensibility point MUST NOT alter the semantics defined in this specification.

3.1.8 TokenTypesOffered Element

The OPTIONAL <fed: TokenTypesOffered> element allows a federation metadata provider to specify the list of offered security token types that can be issued by its STS. A federated partner can use the offered token types to decide what token type to ask for when requesting tokens from it. This element populates the [Federation Metadata] property. This is typically specified by token issuers and security token services. This is typically a service-level statement but can be an endpoint-level statement.

The schema for this optional element is shown below.

```
1351
           <fed:TokenTypesOffered ...>
1352
              <fed:TokenType Uri="xs:anyURI" ...>
1353
1354
              </fed:TokenType> +
1355
1356
           </fed:TokenTypesOffered>
```

1357 The following describes the elements listed in the schema outlined above:

1358 /fed: TokenTypesOffered

> This element is used to express the list of token types that the federating STS is capable of issuing.

/fed:TokenTypesOffered/fed:TokenType

This element indicates an individual token type that the STS can issue.

1363 /fed:TokenTypesOffered/fed:TokenType/@Uri

This attribute provides the unique identifier (URI) of the individual token type that the STS can issue.

1366 /fed:TokenTypesOffered/fed:TokenType/{any}

The semantics of any content for this element are undefined. Any extensibility or use of subelements MUST NOT alter the semantics defined in this specification.

1369 /fed:TokenTypesOffered/fed:TokenType/@{any}

This extensibility mechanism allows attributes to be added. Use of this extensibility mechanism MUST NOT violate or alter the semantics defined in this specification.

1372 /fed:TokenTypesOffered/@{any}

1367

1368

1370

1371

1373

1374

1376

1377

1378

1379

1384

1385

1386

1387 1388

1389

1390

1391 1392

1393 1394

1395 1396

1402

1403

1404

1405

This extensibility mechanism allows attributes to be added. Use of this extensibility mechanism MUST NOT violate or alter the semantics defined in this specification.

1375 /fed:TokenTypesOffered/{any}

The semantics of any content for this element are undefined. Any extensibility or use of subelements MUST NOT alter the semantics defined in this specification.

The following example illustrates using this optional element to specify that the issuing STS of the federating organization can issue both SAML 1.1 and SAML 2.0 tokens [WSS:SAMLTokenProfile].

3.1.9 ClaimTypesOffered Element

The OPTIONAL <fed:ClaimTypesOffered> element allows a federation metadata provider such as an IdP to specify the list of publicly offered claim types, named using the schema provided by the common claims dialect defined in this specification, that can be asserted in security tokens issued by its STS. It is out of scope of this specification whether or not a URI used to name a claim type resolves. Note that issuers MAY support additional claims and that not all claims may be available for all token types. If other means of describing/identifying claims are used in the future, then corresponding XML elements can be introduced to publish the new claim types. A federated partner can use the offered claim types to decide which claims to ask for when requesting tokens from it. This specification places no requirements on the syntax used to describe the claims. This element populates the [Federation Metadata] property. This is typically specified by token issuers and security token services. This is typically a service-level statement but can be an endpoint-level statement.

The schema for this optional element is shown below.

1400 The following describes the elements listed in the schema outlined above:

1401 /fed:ClaimTypesOffered

This element is used to express the list of claim types that the STS is capable of issuing.

/fed:ClaimTypesOffered/@{any}

This extensibility point allows attributes to be added. Use of this extensibility mechanism MUST NOT alter the semantics defined in this specification.

The following example illustrates using this optional element to specify that the issuing STS of the federating organization can assert two claim types named using the common claims format.

```
1408
           <fed:ClaimTypesOffered>
1409
             <auth:ClaimType Uri="http://.../claims/EmailAddr" >
1410
               <auth:DisplayName>Email Address</auth:DisplayName>
1411
             </auth:ClaimType>
1412
             <auth:ClaimType Uri="http://.../claims/IsMember" >
1413
               <auth:DisplayName>Is a Member (yes/no)</auth:DisplayName>
1414
               <auth:Description>If a person is a member of this club</auth:Description>
1415
             </auth:ClaimType>
1416
           </fed:ClaimTypesOffered>
```

3.1.10 ClaimTypesRequested Element

The OPTIONAL <fed:ClaimTypesRequested> element allows a federation metadata provider such as an RP to specify the list of publicly requested claim types, named using the schema provided by the common claims dialect defined in this specification, that are necessary to be asserted in security tokens used to access its services. It is out of scope of this specification whether or not a URI used to name a claim type resolves. Note that federation metadata provider MAY support additional claims and that not all claims may be available for all token types. If other means of describing/identifying claims are used in the future, then corresponding XML elements can be introduced to request the new claim types. A federated partner can use the requested claim types to decide which claims to ask for when requesting tokens for the federation metadata provider. This specification places no requirements on the syntax used to describe the claims. This element populates the [Federation Metadata] property. This is typically specified by token issuers and security token services. This is typically a service-level statement but can be an endpoint-level statement.

The schema for this optional element is shown below.

1434 The following describes the elements listed in the schema outlined above:

/fed:ClaimTypesRequested

1406

1407

14171418

1419

1420

1421

1422

1423

1424

1425

1426 1427

1428

1429

1430

1435

1436

1437

1438

1439

1440

1441

1442

1452

This element is used to express the list of claim types that MAY or MUST be present in security tokens submitted to the service.

/fed:ClaimTypesOffered/@{any}

This extensibility point allows attributes to be added. Use of this extensibility mechanism MUST NOT alter the semantics defined in this specification.

The following example illustrates using this optional element to specify that the federation metadata provider requests two claim types, named using the common claims format.

```
1443
           <fed:ClaimTypesRequested>
1444
             <auth:ClaimType Uri="http://.../claims/EmailAddr" >
1445
               <auth:DisplayName>Email Address</auth:DisplayName>
1446
             </auth:ClaimType>
1447
             <auth:ClaimType Uri="http://.../claims/IsMember" >
1448
               <auth:DisplayName>Is a Member (yes/no)</auth:DisplayName>
1449
               <auth:Description>If a person is a member of this club</auth:Description>
1450
             </auth:ClaimType>
1451
           </fed:ClaimTypesRequested>
```

3.1.11 ClaimDialectsOffered Element

- 1454 The OPTIONAL fed:ClaimDialectsOffered element allows a federation metadata provider to specify the
- list of dialects, named using URIs, that are accepted by its STS in token requests to express the claims
- 1456 requirement. A federated partner can use is list to decide which dialect to use to express its desired
- 1457 claims when requesting tokens from it. This specification defines one standard claims dialect in the
- subsequent section 9.3, but other claim dialects MAY be defined elsewhere for use in other scenarios.
- 1459 This element populates the [Federation Metadata] property. This is typically specified by token issuers
- and security token services. This is typically a service-level statement but can be an endpoint-level
- 1461 statement.

1453

1479

1480

1482

1483

1486

1490

1462 The schema for this optional element is shown below.

- 1466 The following describes the elements listed in the schema outlined above:
- 1467 /fed:ClaimDialectsOffered
- This element is used to express the list of claim dialects that the federating STS can understand and accept.
- 1470 /fed:ClaimDialectsOffered/fed:ClaimDialect
- This element indicates an individual claim dialect that the STS can understand.
- 1472 /fed:ClaimDialectsOffered/fed:ClaimDialect/@Uri
- This attribute provides the unique identifier (URI) of the individual claim dialect that the STS can understand.
- 1475 /fed:ClaimDialectsOffered/fed:ClaimDialect/...
- The semantics of any content for this element are undefined. Any extensibility or use of subelements MUST NOT alter the semantics defined in this specification.
- 1478 /fed:ClaimDialectsOffered/fed:ClaimDialect/@{any}
 - This extensibility mechanism allows attributes to be added. Use of this extensibility mechanism MUST NOT violate or alter the semantics defined in this specification.
- 1481 /fed:ClaimDialectsOffered/@{any}
 - This extensibility mechanism allows attributes to be added. Use of this extensibility mechanism MUST NOT violate or alter the semantics defined in this specification.
- The following example illustrates using this optional element to specify that the issuing STS of the federating organization can accept the one standard claims dialect defined in this specification.

3.1.12 AutomaticPseudonyms Element

The OPTIONAL <fed:AutomaticPseudonyms> element allows a federation metadata provider to indicate if it automatically maps pseudonyms or applies some form of identity mapping. This element populates the [Federation Metadata] property. This is typically specified by token issuers and security token services. This is typically a service-level statement but can be an endpoint-level statement. If not specified, requestors SHOULD assume that the service does not perform automatic mapping (although it MAY).

1497 The schema for this optional element is shown below.

```
1498
           <fed:AutomaticPseudonyms>
1499
              xs:boolean
1500
            </fed:AutomaticPseudonyms>
```

3.1.13 PassiveRequestorEndpoints Element

1502 The optional <fed: PassiveRequestorEndpoints> element allows a federation metadata provider, 1503 security token service, or relying party to specify the endpoint address that supports the Web (Passive) 1504 Requestor protocol described below in section 13. This element populates the [Federation Metadata] 1505 property. This is an endpoint-level statement.

1506 The schema for this optional element is shown below.

```
1507
           <fed:PassiveRequestorEndpoints>
1508
              <wsa:EndpointReference> ... </wsa:EndpointReference>+
1509
           </fed:PassiveRequestorEndpoints>
```

1510 The content of this element is an endpoint reference element as defined by [WS-Addressing] that 1511 identifies an endpoint address that supports receiving the Web (Passive) Requestor protocol messages

1512 described below in section 13.

1501

1526

1527

1513 This element allows attributes to be added so long as they do not alter the semantics defined in this 1514 specification.

1515 It should be noted that this element MAY occur multiple times indicating distinct endpoints with different 1516 capabilities. Service providers MUST include functionally equivalent endpoints in a single

<fed:PassiveRequestorEndpoints> element. 1517

1518 The following example illustrates using this optional element to specify the endpoint address that supports 1519 the Web (Passive) Requestor protocol described in section 13 for the token issuing STS of the federating 1520 organization.

```
1521
           <fed:PassiveRequestorEndpoints>
1522
             <wsa:EndpointReference>
1523
               <wsa:Address> http://fabrikam.com/federation/STS/Passive </wsa:Address>
1524
             </wsa:EndpointReference>
1525
           </fed:PassiveRequestorEndpoints>
```

3.1.14 TargetScopes Element

1528 The [WS-Trust] protocol allows a token requester to indicate the target where the issued token will be 1529 used (i.e., token scope) by using the optional element wsp:AppliesTo in the RST message. To communicate the supported wsp:AppliesTo (wtrealm values in passive requestor scenarios) for a realm, 1530 1531 federated metadata provides the <fed:TargetScopes> element to indicate the EPRs that are associated 1532 with token scopes of the relying party or STS. Note that an RP or STS MAY be capable of supporting other wsp:AppliesTo values. This element populates the [Federation Metadata] property. This is typically 1533 1534 a service-level statement.

1535 The schema for this optional element is shown below.

The following example illustrates using this optional element to specify a logical name of the federating organization as a token issuer.

```
1543
1544
1544
1545
1546
1546
1547

<pre
```

3.1.15 [Signature] Property

The OPTIONAL [Signature] property provides a digital signature over the federation metadata document to ensure data integrity and provide data origin authentication. The provider of a federation metadata document SHOULD include a digital signature over the metadata document, and consumers of the metadata document SHOULD perform signature verification if a signature is present.

The token used to sign this document MUST speak for the endpoint. If the metadata is for a token issuer then the key used to sign issued tokens SHOULD be used to sign this document. This means that if a <fed:TokenSigningKey> is specified, it SHOULD be used to sign this document.

This section describes the use of [XML-Signature] to sign the federation metadata document, but other forms of digital signatures MAY be used for the [Signature] property. XML Signature is the RECOMMENDED signing mechanism. The [Signature] property (in the case of XML Signature this is represented by the <ds:Signature> element) provides the ability for a federation metadata provider organization to sign the metadata document such that a partner organization consuming the metadata can authenticate its origin.

The signature over the federation metadata document MUST be signed using an enveloped signature format as defined by the [XML-Signature] specification. In such cases the root of the signature envelope MUST be the <fed:FederationMetadata> element as shown in the following example. If the metadata document is included inside another XML document, such as a SOAP message, the root of the signature envelope MUST remain the same. Additionally, XML Exclusive Canonicalization [XML-C14N] MUST be used when signing with [XML-Signature].

```
1569 (01) [<?xml version='1.0' encoding=... > ]
1570 (02) <fed:FederationMetadata
1571 (03) xmlns:fed="..." xmlns:ds="..."
1572 (04) wsu:Id="_fedMetadata">
1573 (05) ...
```

```
<ds:Signature xmlns:ds="...">
1574
            (06)
1575
           (07)
                     <ds:SignedInfo>
1576
            (80)
                      <ds:CanonicalizationMethod Algorithm="..." />
1577
            (09)
                      <ds:SignatureMethod Algorithm="..." />
1578
            (10)
                      <ds:Reference URI=" fedMetadata">
1579
            (11)
                       <ds:Transforms>
1580
            (12)
                       <ds:Transform Algorithm=".../xmldsig#enveloped-signature" />
1581
                       <ds:Transform Algorithm=".../xml-exc-c14n#" />
           (13)
1582
           (14)
                      </ds:Transforms>
1583
           (15)
                      <ds:DigestMethod Algorithm="..." />
1584
           (16)
                      <ds:DigestValue>xdJRPBPERvaZD9gTt4e6Mg==</ds:DigestValue>
1585
           (17)
                      </ds:Reference>
1586
           (18)
                    </ds:SignedInfo>
1587
            (19)
                    <ds:SignatureValue> mpcFEK6JuUFBPoJQ8VBW2Q==</ds:SignatureValue>
1588
            (20)
                     <ds:KeyInfo>
1589
           (21)
1590
            (22)
                    </ds:KeyInfo>
1591
            (23)
                    </ds:Signature>
1592
           (24) </fed:FederationMetadata>
```

Note that the enveloped signature contains a single ds:Reference element (line 10) containing a URI reference to the <fed:FederationMetadata> root element (line 04) of the metadata document.

3.1.16 Example Federation Metadata Document

1593

1594

1595

15961597

1598

The following example illustrates a signed federation metadata document that uses the OPTIONAL metadata elements described above and an enveloped [XML Signature] to sign the document.

```
1599
           <?xml version="1.0" encoding="utf-8" ?>
1600
           <fed:FederationMetadata wsu:Id=" fedMetadata"
1601
            xmlns:fed="..." xmlns:wsu="..." xmlns:wsse="..." xmlns:ds="..."
1602
            xmlns:wsa="...">
1603
            <fed:Federation>
1604
             <fed:TokenSigningKeyInfo>
1605
               <wsse:SecurityTokenReference>
1606
                 <ds:X509Data>
1607
                   <ds:X509Certificate>
1608
                     MIIBsTCCAV+g...zRn3ZVIcvbQE=
1609
                   </ds:X509Certificate>
1610
                 </ds:X509Data>
1611
               </wsse:SecurityTokenReference>
1612
             </fed:TokenSigningKeyInfo>
1613
             <fed:TokenIssuerName>
1614
              http://fabrikam.com/federation/corporate
1615
             </fed:TokenIssuerName>
1616
             <fed:TokenIssuerEndpoint>
1617
               <wsa:Address> http://fabrkam.com/federation/STS </wsa:Address>
1618
             </fed:TokenIssuerEndpoint>
1619
             <fed:TokenTypesOffered>
1620
               <fed:TokenType Uri="urn:oasis:names:tc:SAML:1.1" />
1621
               <fed:TokenType Uri="urn:oasis:names:tc:SAML:2.0" />
1622
             </fed:TokenTypesOffered>
1623
1624
             <fed:ClaimTypesOffered>
1625
               <auth:ClaimType Uri="http://.../claims/EmailAddr" >
1626
                <auth:DisplayName>Email Address</auth:DisplayName>
1627
               </auth:ClaimType>
1628
               <auth:ClaimType Uri="http://.../claims/IsMember" >
1629
                <auth:DisplayName>Is a Member (yes/no)</auth:DisplayName>
1630
                <auth:Description>If a person is a member of this club</auth:Description>
1631
               </auth:ClaimType>
```

```
1632
             </fed:ClaimTypesOffered> </fed:Federation>
1633
1634
            <ds:Signature xmlns:ds="...">
1635
               <ds:SignedInfo>
1636
                 <ds:CanonicalizationMethod Algorithm="..." />
1637
                 <ds:SignatureMethod Algorithm="..." />
1638
                 <ds:Reference URI=" fedMetadata">
1639
                   <ds:Transforms>
1640
                     <ds:Transform Algorithm=".../xmldsig#enveloped-signature" />
1641
                     <ds:Transform Algorithm=".../xml-exc-c14n#" />
1642
                    </ds:Transforms>
1643
                    <ds:DigestMethod Algorithm="..." />
1644
                   <ds:DigestValue>xdJRPBPERvaZD9gTt4e6Mg==</ds:DigestValue>
1645
                 </ds:Reference>
1646
               </ds:SignedInfo>
1647
               <ds:SignatureValue>mpcFEK6JuUFBPoJQ8VBW2Q==</ds:SignatureValue>
1648
               <ds:KeyInfo>
1649
                  . . .
1650
               </ds:KeyInfo>
1651
             </ds:Signature>
1652
           </fed:FederationMetadata>
```

3.2 Acquiring the Federation Metadata Document

This section provides specific details and restrictions on how a party may securely obtain the federation metadata document for a *target domain* representing a target organization it wishes to federate with. It should be noted that some providers of federation metadata documents MAY require authentication of requestors or MAY provide different (subset) documents if requestors are not authenticated.

1658 It is assumed that the target domain is expressed as a fully-qualified domain name (FQDN). In other words, it is expressed as the DNS domain name of the target organization, *e.g.*, fabrikam.com.

It should be noted that compliant services are NOT REQUIRED to support all of the mechanisms defined in this section. If a client only has a DNS host name and wants to obtain the federation metadata, the following order is the RECOMMENDED bootstrap search order:

- 1. Use the well-known HTTPS address with the federation ID
- 2. Use the well-known HTTPS address for the default federation
 - 3. Use the well-known HTTP address with the federation ID
 - 4. Use the well-known HTTP address for the default federation
 - 5. Look for any DNS SRV records indicating federation metadata locations

1668 If multiple locations are available and no additional prioritization is specified, the following order is the RECOMMENDED download processing order:

- HTTPS
- 1671 2. WS-Transfer/WS-ResourceTransfer
- 1672 3. HTTP

1653

1660

1661

1662

1663

1664

1665

16661667

1670

1673 **3.2.1 WSDL**

- 1674 The metadata document MAY be included within a WSDL document using the extensibility mechanisms
- 1675 of WSDL. Specifically the <fed:FederationMetadata> element can be placed inside of WSDL
- documents in the same manner as policy documents are as specified in WS-PolicyAttachment.
- 1677 The metadata document can appear in WSDL for a service, port, or binding.

3.2.2 The Federation Metadata Path 1678 1679 A default path MAY be supported to provide federation metadata. The path for obtaining the federation 1680 metadata document for the default federation for a target domain denoted by target-DNS-domain 1681 SHOULD be constructed as follows: http://server-name/FederationMetadata/spec-version/FederationMetadata.xml 1682 1683 1684 https://server-name/FederationMetadata/spec-version/FederationMetadata.xml 1685 where 1686 server-name is the host name (DNS name) of a server providing the federation metadata document. It SHOULD be obtained by doing a DNS query of SRV records for target-DNS-domain as 1687 1688 described in Section 3.2.6. If no DNS record is found, then the target DNS domain name MUST BE used as the default value of the server name as well. 1689 1690 spec-version is the version of the federation metadata specification supported by the acquiring party. For 1691 this version of the specification the **spec-version** MUST BE the string "2007-06". 1692 Implementations MAY choose to use a short form of the target DNS domain name, such as the primary 1693 domain and suffix, but this choice is implementation specific. 1694 The following subsections describe the mechanisms through which the federation metadata document for 1695 a target domain may be acquired by a federating party. The target domain MUST support at least one of 1696 the mechanisms described below, but MAY choose to support more than one mechanism. 1697 It is RECOMMENDED that a target domain (or organization) that makes federation metadata available for 1698 acquisition by partners SHOULD publish DNS SRV resource records to allow an acquiring party to locate 1699 the servers where the metadata is available. The type and format of the SRV resource records to be 1700 published in DNS is described in Section 3.2.6. These records correspond to each metadata acquisition 1701 mechanism specified in the following subsections. 1702 If a specific federation context is known, the following URLs SHOULD be checked prior to checking for 1703 the default federation context. 1704 http://server-name/FederationMetadata/spec-version/fed-id/FederationMetadata.xml 1705 1706 https://server-name/FederationMetadata/spec-version/fed-id/FederationMetadata.xml 1707 where 1708 fed-id is the FederationID value described previously for identifying a specific federation. 1709 3.2.3 Retrieval Mechanisms 1710 The following OPTIONAL retrieval mechanisms are defined: 1711 **Using HTTP** 1712 The federation metadata document may be obtained from the following URL using HTTP GET 1713 mechanism: 1714 http:path 1715 where *path* is constructed as described in Section 3.2.2. 1716 Metadata signatures are RECOMMENDED when using HTTP download. 1717 **Using HTTPS**

ws-federation-1.2-spec-os 22 May 2009

The federation metadata document MAY be obtained from the following URL using HTTPS GET

1718

1719

mechanism:

- 1720 https:path
- where *path* is constructed as described in Section 3.2.2.
- 1722 There is no requirement that the HTTPS server key be related to the signing key identified in the
- 1723 metadata document, but it is RECOMMENDED that requestors verify that both keys can speak for the
- 1724 target service.

1737

1738 1739

1740

1741

1742

1765 1766

- 1725 Using WS-Transfer/WS-ResourceTransfer
- The federation metadata document can be obtained by sending the [WS-Transfer] "Get" operation to an
- endpoint that serves that metadata as described in [WS-MetadataExchange] (see also section 3.2.5).
- Note that the [WS-ResourceTransfer] extensions MAY be used to filter the metadata information returned.
- 1729 The use of [WS-Security] with [WS-Transfer/WS-ResourceTransfer] is RECOMMENDED to authenticate
- the sender and protect the integrity of the message.

3.2.4 FederatedMetadataHandler Header

- 1732 If an endpoint reference for metadata obtained via SOAP requests is not already available to a requester (e.g. when only a URL is know), the requestor SHOULD include the
- 1734 <fed:FederationMetadataHandler> header to allow metadata requests to be quickly identified.
- 1735 The syntax is as follows:

```
1736 <fed:FederationMetadataHandler .../>
```

The<fed:FederationMetadataHandler> header SHOULD NOT use a S:mustUnderstand='1' attribute. Inclusion of this header allows a front-end service to know that federation metadata is being requested and perform header-based routing.

The following example illustrates a [WS-Transfer] with [WS-ResourceTransfer] extensions request message to obtain the federation metadata document for an organization with contoso.com as its domain name.

```
1743
           (01) <s12:Envelope
1744
            (02)
                   xmlns:s12="..."
1745
                    xmlns:wsa="..."
            (03)
1746
            (04)
                    xmlns:wsxf="..."
1747
            (05)
                    xmlns:fed="...">
1748
                 <s12:Header>
            (06)
1749
            (07)
                    <wsa:Action>
1750
            (80)
                      http://schemas.xmlsoap.org/ws/2004/09/transfer/Get
1751
            (09)
                    </wsa:Action>
1752
            (10)
                    <wsa:MessageID>
1753
           (11)
                        uuid:73d7edfd-5c3d-b949-46ba-02decaee433f
1754
           (12)
                    </wsa:MessageID>
1755
           (13)
                    <wsa:ReplyTo>
1756
           (14)
                       <wsa:Address>http://fabrikam.com/Endpoint</wsa:Address>
1757
           (15)
                     </wsa:ReplyTo>
1758
           (16)
                    <wsa:To>
1759
                     http://contoso.com/FederationMetadata/2007-06/FederationMetadata.xml
           (17)
1760
           (18)
                     </wsa:To>
1761
            (19)
                     <fed:FederatedMetadataHandler />
1762
            (20)
                   </s12:Header>
1763
            (21)
                  <s12:Body />
1764
           (22) </s12:Envelope>
```

The response to the [WS-Transfer] with [WS-ResourceTransfer] extensions request message is illustrated below.

```
1767 (01) <s12:Envelope (02) xmlns:s12="..."
```

```
1769
                     xmlns:wsa="..."
            (03)
1770
                     xmlns:wsxf="..."
            (04)
1771
            (05)
                     xmlns:fed="...">
1772
            (06)
                  <s12:Header>
1773
            (07)
                     <wsa:To>http://fabrikam.com/Endpoint</wsa:To>
1774
            (80)
1775
            (09)
                       http://schemas.xmlsoap.org/ws/2004/09/transfer/GetResponse
1776
            (10)
                     </wsa:Action>
1777
            (11)
                     <wsa:MessageID>
1778
            (12)
                       uuid:86d7eac5-6e3d-b869-64bc-35edacee743d
1779
            (13)
                     </wsa:MessageID>
1780
            (14)
                     <wsa:RelatesTo>
1781
            (15)
                       uuid:73d7edfd-5c3d-b949-46ba-02decaee433f
1782
            (16)
                     </wsa:RelatesTo>
1783
            (17)
                  </s12:Header>
1784
            (18)
                  <s12:Body>
1785
            (19)
                     <fed:FederationMetadata
1786
                         xmlns:fed="...">
            (20)
1787
            (21)
1788
            (22)
                     </fed:FederationMetadata>
1789
            (21)
                 </s12:Body>
1790
            (22) </s12:Envelope>
```

3.2.5 Metadata Exchange Dialect

1791

1792

1793

1794

1795 1796

1797

1798

1800

1801

1812

The federation metadata document MAY be included as a metadata unit within a Web service <mex:Metadata> element, which is a collection of metadata units, using the metadata unit inclusion mechanisms described in [WS-MetadataExchange]. This can be done by including a <mex:MetadataSection> element that contains the federation metadata document in-line or by reference. To facilitate inclusion of the federation metadata as a particular type of metadata unit, the following metadata dialect URI is defined in this specification that MUST be used as the value of the <mex:MetadataSection/@Dialect> XML attribute:

```
http://docs.oasis-open.org/wsfed/federation/200706
```

No identifiers for federation metadata units, as specified by the value of the OPTIONAL <mex:MetadataSection/@Identifier> XML attribute, are defined in this specification.

For example, a federation metadata unit specified in-line within a <mex:Metadata> element is shown below:

```
1804
       <mex:Metadata>
1805
         <mex:MetadataSection</pre>
1806
                    Dialect='http://docs.oasis-open.org/wsfed/federation/200706'>
1807
           <fed:FederationMetadata ...>
1808
              . . .
1809
           </fed:FederationMetadata>
1810
         <mex:MetadataSection>
1811
       <mex:Metadata>
```

3.2.6 Publishing Federation Metadata Location

A target domain (or organization) that makes federation metadata available for acquisition by partners SHOULD publish SRV resource records in the DNS database to allow an acquiring party to locate the

servers where the metadata is available. The specific format and content of the SRV resource records to be published is described here.

The SRV record is used to map the name of a service (in this case the federation metadata service) to the DNS hostname of a server that offers the service. For more information about SRV resource records, see [DNS-SRV-RR]. The general form of the *owner name* of a SRV record to be published is as follows:

```
_Service.Protocol.TargetDnsDomain
```

In this case, a target domain offers the "federation metadata" service over one or more of the protocol mechanisms described earlier (namely, HTTP, HTTPS or WS-Transfer/WS-ResourceTransfer). For each protocol mechanism supported by a target domain, a corresponding SRV record SHOULD published in DNS as follows.

If acquisition of the federation metadata document using HTTP GET (Section 3.2.3) is supported, then the owner name of the published SRV record MUST be of the form below:

```
_fedMetadata._http.TargetDnsDomain
```

If acquisition of the federation metadata document using HTTPS GET (Section 3.2.3) is supported, then the owner name of the published SRV record MUST be of the form below:

```
_fedMetadata._https.TargetDnsDomain
```

If acquisition of the federation metadata document using [WS-Transfer/WS-ResourceTransfer] (Section 3.2.3) is supported, then the owner name of the published SRV record MUST be of the form below:

```
_fedMetadata._wsxfr._http.TargetDnsDomain
```

1834 The remaining information included in the SRV record content is as follows:

1817

1818

1819

1820

1821

1822

1823

1824

1825

1826

1827

1828 1829

1830

1831

1832

1833

1835

1836 1837

1838

1839 1840

1846

1847

1848

Priority The priority of the server. Clients attempt to contact the server with the lowest priority and move to higher values if servers are unavailable (or not desired).

Weight A load-balancing mechanism that is used when selecting a target server from those that have the same priority. Clients can randomly choose a server with probability proportional to the weight.

Port The port where the server is listening for the service.

Target The fully-qualified domain name of the host server.

Note that if multiple protocols are specified with the same priority, the requestor MAY use any protocol or process in any order it chooses.

The following example illustrates the complete SRV records published by the organization with domain name "contoso.com" that makes its federation metadata available over all three mechanisms discussed earlier.

```
1841 server1.contoso.com IN A 128.128.128.0
1842 server2.contoso.com IN A 128.128.128.1
1843 _fedMetadata._http.contoso.com IN SRV 0 0 80 server1.contoso.com
1844 _fedMetadata._https.contoso.com IN SRV 0 0 443 server1.contoso.com
1845 _fedMetadata._wsxfr.contoso.com IN SRV 0 0 80 server2.contoso.com
```

A client attempting to acquire the federation metadata for a target domain using any selected protocol mechanism SHOULD query DNS for SRV records using one of the appropriate owner name forms described above.

3.2.7 Federation Metadata Acquisition Security

It is RECOMMENDED that a target domain publishing federation metadata SHOULD include a signature in the metadata document using a key that is authorized to "speak for" the target domain. If the metadata contains a <fed:TokenSigningKey> element then this key SHOULD be used for the signature. If there are multiple Federation elements specified then the default scope's signing key SHOULD be used. If there is no default scope then the choice is up to the signer. Recipients of federation metadata SHOULD validate that signature to authenticate the metadata publisher and verify the integrity of the data. Specifically, a recipient SHOULD verify that the key used to sign the document has the right to "speak for" the target domain (see *target-DNS-domain* in Section 3.2.2) with which the recipient is trying to federate. See also the security considerations at the end of this document.

4 Sign-Out

1859

1880 1881

1882

1883

1884

1885

1886

1887

1889

1890

1860 The purpose of a federated sign-out is to clean up any cached state and security tokens that may exist 1861 within the federation, but which are no longer required. In typical usage, sign-out notification serves as a hint – upon termination of a principal's session – that it is OK to flush cached data (such as security 1862 1863 tokens) or state information for that specific principal. It should be noted that a sign-out message is a one-way message. No "sign-out-complete" reply message can be required since the Sign-Out operation 1864 1865 cannot be guaranteed to complete. Further, sign-out requests might be processed in batch, causing a 1866 time delay that is too long for the request and response to be meaningfully correlated. In addition, 1867 requiring a Web browser requestor to wait for a successful completion response could introduce arbitrary 1868 and lengthy delays in the user experience. The processing implication of sign-out messages can vary 1869 depending on the type of application that is being used to sign-out. For example, the implication of sign-1870 out on currently active transactions is undefined and is resource-specific.

- In some cases, formal sign-out is implicit or not required. This section defines messages that MAY be used by profiles for explicit sign-out.
- In general, sign-out messages are unreliable and correct operation must be ensured in their absence (i.e., the messages serve as hints only). Consequently, these messages MUST also be treated as idempotent
- 1875 since multiple deliveries could occur.
- When sign-out is supported, it is typically provided as part of the IP/STS as it is usually the central processing point.
- Sign-out is separate from token cancellation as it applies to all tokens and all target sites for the principal within the domain/realm.

4.1 Sign-Out Message

The sign-out mechanism allows requestors to send a message to its IP/STS indicating that the requester is initiating a termination of the SSO. That is, cached information or state information can safely be flushed. This specification defines OPTIONAL sign-out messages that MAY be used. It should be noted, however, that the typical usage pattern is that only token issuance and message security are used and sign-out messages are only for special scenarios. Sign-out messages, whether from the client to the IP/STS, from the IP/STS to a subscriber, or from the client to a service provider, all use the same message form described in this section.

1888 For SOAP, the action of this message is as follows:

```
http://docs.oasis-open.org/wsfed/federation/200706/SignOut
```

The following represents an overview of the syntax of the <fed:SignOut> element:

- 1896 The following describes elements and attributes used in a <fed:SignOut> element.
- 1897 /fed:SignOut
- This element represents a sign-out message.
- 1899 /fed:SignOut/fed:Realm

This OPTIONAL element specifies the "realm" to which the sign-out applies and is specified as a URI. If no realm is specified, then it is assumed that the recipient understands and uses a fixed/default realm.

/fed:SignOut/fed:SignOutBasis

The contents of this REQUIRED element indicate the principal that is signing out. Note that any security token or security token reference MAY be used here and multiple tokens MAY be specified. That said, it is expected that the <UsernameToken> will be the most common. Note that a security token or security token reference MUST be specified.

/fed:SignOut/fed:SignOutBasis/@{any}

This is an extensibility mechanism to allow additional attributes, based on schemas, to be added to the element. Use of this extensibility mechanism MUST NOT alter the semantics of this specification.

/fed:SignOut/fed:SignOutBasis/{any}

This is an extensibility mechanism to allow the inclusion of the relevant security token reference or security token(s).

/fed:SignOut/@wsu:Id

This OPTIONAL attribute specifies a string label for this element.

/fed:SignOut/@{any}

This is an extensibility mechanism to allow additional attributes, based on schemas, to be added to the element. Use of this extensibility mechanism MUST NOT alter the semantics of this specification.

1921 /fed:SignOut/{any}

This is an extensibility mechanism to allow additional elements to be used. For example, an STS might use extensibility to further qualify the sign-out basis. Use of this extensibility mechanism MUST NOT alter the semantics of this specification.

192419251926

1927

1928

1929

1930

1931

1903

1908

1909

1910

1911

1912

1913

1914

1915

1916

1917

1918

1919

1920

1922

1923

The <fed:SignOut> message SHOULD be signed by the requestor to prevent tampering and to prevent unauthorized sign-out messages (i.e., Alice sending a sign-out message for Bob without Bob's knowledge or permission). The signature SHOULD contain a timestamp to prevent replay attacks (see WS-Security for further discussion on this). It should be noted, however, that a principal MAY delegate the right to issue such messages on their behalf. The following represents an example of the <fed:SignOut> message:

```
1932
            <S:Envelope xmlns:S="..." xmlns:wsa="..." xmlns:wsxf="..." xmlns:fed="..."</pre>
1933
              xmlns:wsu="..." xmlns:wsse="...">
1934
                <S:Header>
1935
1936
                    <wsu:Timestamp wsu:Id="ts">
1937
1938
                    </wsu:Timestamp>
1939
                    <wsse:Security>
1940
                        <!-- Signature referecing IDs "ts" & "so" -->
1941
1942
                    </wsse:Security>
1943
                </S:Header>
1944
                <S:Body>
1945
                    <fed:SignOut wsu:Id="so">
1946
                      <fed:SignOutBasis>
1947
                        <wsse:UsernameToken>
1948
                            <wsse:Username>NNK</wsse:Username>
1949
                        </wsse:UsernameToken>
1950
                      </fed:SignOutBasis>
1951
                    </fed:SignOut>
1952
                </S:Body>
1953
           </s:Envelope>
```

4.2 Federating Sign-Out Messages

1954

1959

1960 1961

1962

1963

1964

1965

1966 1967

1987

1998

resource provider.

In many environments there is a need to take the messages indicating sign-out and distribute them across the federation, subject to authorization and privacy rules. Consequently, these messages result from when an explicit message is sent to the IP/STS (by either the principal or a delegate such as an IP/STS), or implicitly from an IP/STS as a result of some other action (such as a token request).

In the typical use case, federated sign-out messages will be generated by the principal terminating a session, either at the "primary STS" (the IP/STS that manages the principal's identity) or at one of the resource providers (or its STS) accessed during the session. There are two primary flows for these messages. In one case they are effectively chained through all the STSs involved in the session; that is, a mechanism is used (if available) by the "primary STS" to send sign-out messages to all the other STSs in a sequential manner by causing each message to cause the next message to occur in sequence resulting in a message back to itself either on completion or at each step to orchestrate the process. The second approach is to require the "primary STS" to send sign-out messages to all the other token services and target services in parallel (those that it knows about).

The chained (sequential) approach has been found to be fragile. If one of the message fails to complete its local processing and does not pass the sign-out message on – or the network partitions – the sign-out notification does not reach all the involved parties. For this reason, compliant implementations SHOULD employ the parallel approach. If the session is terminated at a resource provider, it SHOULD clean up any local state and then send a sign-out message to the "primary STS". The latter SHOULD send parallel sign-out messages to all the other STSs.

- Sessions MAY involve secondary branches (between token services at different resources) of which the "primary STS" has no knowledge. In these cases, the appropriate resource token services SHOULD perform the role of "primary STS" for sign-out of these branches.
- 1977 It should be noted that clients MAY also push (send) sign-out messages directly to other services such as 1978 secondary IP/STSs or service providers.
- 1979 Sign-out could potentially be applied to one of two different scopes for the principal's session. Sign-out 1980 initiated at the "primary STS" SHOULD have global scope and apply to all resource STSs and all 1981 branches of the session. Sign-out initiated at a resource STS could also have global scope as described 1982 above. However, it could also be considered as a request to clean up only the session state related to 1983 that particular resource provider. Thus implementations MAY provide a mechanism to restrict the scope 1984 of federated sign-out requests that originate at a resource STS to its particular branch of the principal's 1985 session. This SHOULD result in cleaning up all state at (or centered upon) that STS. It SHOULD involve 1986 a request to be sent to the "primary STS" to clean up session state only for that particular STS or
- Federated sign-out request processing could involve providing status messages to the user. This behavior is implementation specific and out-of-scope of this specification.
- The result of a successful request is that all compliant SSO messages generated implicitly or explicitly are sent to the requesting endpoints if allowed by the authorization/privacy rules.
- SSO messages MAY be obtained by subscribing to the subscription endpoint using the mechanisms described in [WS-Eventing]. The subscription endpoint, if available, is described in the federation metadata document.
- The [WS-Eventing] mechanisms allow for subscriptions to be created, renewed, and cancelled. SSO subscriptions MAY be filtered using the XPath filter defined in [WS-Eventing] or using the SSO filter specified by the following URI:

http://docs.oasis-open.org/wsfed/federation/200706/ssoevt

This filter allows the specification of a realm and security tokens to restrict the SSO messages. The syntax is as follows:

The following describes elements and attributes illustrated above:

/wse:Filter/fed:Realm

This OPTIONAL element specifies the "realm" to which the sign-out applies. At most one <fed:Realm> can be specified. The contents of this element are the same type and usage as in the fed:Signout/fed:Realm described above. If this element is not specified it is assumed that either the subscription service knows how to infer the correct realm and uses a single service-determined realm or the request fails. Note that if multiple realms are desired then multiple subscriptions are needed.

/wse:Filter/... security tokens(s) ...

The contents of these OPTIONAL elements restrict messages to only the specified identities. Note that any security token or security token reference MAY be used here and multiple tokens MAY be specified. That said, it is expected that the <wsse:UsernameToken> will be the most common. Note that if multiple tokens are specified they represent a logical OR – that is, messages that match any of the tokens for the corresponding realm are reported.

This filter dialect does not allow any contents other than those described above. If no filter is specified then the subscription service MAY fail or MAY choose a default filter for the subscription.

5 Attribute Service

Web services often need to be able to obtain additional data related to service requestors to provide the requestor with a richer (e.g. personalized) experience. This MAY be addressed by having an attribute service that requesters and services MAY use to access this additional information. In many cases, the release of this information about a service requestor is subject to authorization and privacy rules and access to this data (or the separate service that has data available for such purposes) is only granted to authorized services for any given attribute.

Attribute stores most likely exist in some form already in service environments using service-specific protocols (e.g. such as LDAP). An attribute service provides the interface to this attribute store.

2034 Figure 21 below illustrates the conceptual namespace of an attribute service.

An attribute service MAY leverage existing repositories and may MAY provide some level of organization or context. That is, this specification makes no proposals or requirements on the organization of the data, just that if a principal exists, any corresponding attribute data should be addressable using the mechanisms described here.

Principals represent any kind of resource, not just people. Consequently, the attribute mechanisms MAY be used to associate attributes with any resource, not just with identities. Said another way, principal identities represent just one class of resource that can be used by this specification.

Principals and resources MAY have specific policies that are required when accessing and managing their attributes. Such policies use the [WS-Policy] framework. As well, these principals (and resources) MAY be specified as domain expressions to scope policy assertions as described in [WS-

2045 PolicyAttachment].

2025

2026

2027

2028

2029

2030

2031

2032

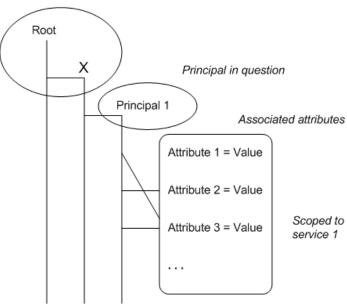
2033

2042

2043

2044





20462047

2048

2049

2050

2051

Figure 21 Attribute Service

It is expected that separate attributes MAY be shared differently and MAY require different degrees of privacy and protection. Consequently, each attribute expression SHOULD be capable of expressing its own access control and privacy policy. As well, the access control and privacy policy SHOULD take into account the associated scope(s) and principals that can speak for the scope(s).

2052 2053	Different services MAY support different types of attribute services which MAY be identified via policy by definition of new policy assertions indicating the attribute service supported.
2054 2055	Each attribute store MAY support different subsets of the functionality as described above. The store's policy indicates what functionality it supports.
2056 2057 2058 2059	This specification does not require a specific attribute service definition or interface. However, as indicated in sections 2.7 and 3.1.8, the WS-Trust Security Token Service interface and token issuance protocol MAY be used as the interface to an attribute service. Reusing an established service model and protocol could simplify threat analysis and implementation of attribute services.

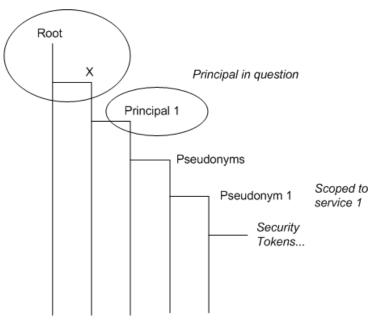
6 Pseudonym Service

The OPTIONAL pseudonym service is a special type of attribute service which maintains alternate identity information (and optionally associated tokens) for principals.

Pseudonym services MAY exist in some form already in service environments using service-specific protocols. This specification defines an additional, generic, interface to these services for interoperability with Web services.

The figure below illustrates the conceptual namespace of a pseudonym service:

Service-specific organization



2067

2060

2063

2064

2065 2066

20682069

2070

2071 2072

2073

20742075

2076

2077 2078

2079 2080

2081 2082

2083

Figure 22 Pseudonym Service

The service MAY provide some level of organization or context. That is, this specification makes no proposals or requirements on the organization of the data, just that a principal exist and be addressable using the mechanisms described here.

Within the namespace principals are associated and a set of zero or more pseudonyms defined. Each pseudonym MAY be scoped, that is, each pseudonym may have a scope to which it applies (possibly more than one resource/service).

A pseudonym MAY have zero or more associated security tokens. This is an important aspect because it allows an IP to directly return the appropriate token for specified scopes. For example, when Fred.Jones requested a token for Fabrikam123.com, his IP could have returned the Freddo identity directly allowing the requestor to pass this to Fabrikam123. This approach is more efficient and allows for greater privacy options.

It is expected that pseudonyms MAY have different access control and privacy policies and that these can vary by principal or by scope within principal. Consequently, each pseudonym SHOULD be capable of expressing its own access control and privacy policy. As well, the access control and privacy policy SHOULD take into account the associated scope(s) and principals that can speak for the scope(s).

Pseudonym services MUST support the interfaces defined in this section for getting, setting, and deleting pseudonyms.

6.1 Filtering Pseudonyms When performing operations on a pseudoperation. This is done using the follow

When performing operations on a pseudonym store it is RECOMMENDED to filter the scope of the operation. This is done using the following dialect with the [WS-ResourceTransfer] extensions to [WS-2089 Transfer]:

```
http://docs.oasis-open.org/wsfed/federation/200706/pseudonymdialect
```

Alternatively, the <fed:FilterPseudonyms> header MAY be specified with WS-Transfer to allow filtering to be specified as part of an endpoint reference (EPR).

2093 The syntax for the <fed:FilterPseudonyms> element is as follows:

2099 The following describes elements and attributes used in a <fed:FilterPseudonyms> element.

2100 /fed:FilterPseudonyms

2086

2101

2102

2104

2105

2106

2107

2108 2109

2110

2112

2113

2114

2119

2122

2123

This element indicates a request to filter a pseudonym operation based on given identity information and applicability scope.

2103 /fed:FilterPseudonyms/fed:PseudonymBasis

This element specifies a security token or security token reference identifying the known identity information. This element is typically required to identify the basis but MAY be omitted if the context is known. This specification places no requirements on what information (claims) are required to be a pseudonym basis – that can vary by service.

/fed:FilterPseudonyms/fed:PseudonymBasis/@{any}

This is an extensibility point allowing attributes to be specified. Use of this extensibility mechanism MUST NOT alter semantics defined in this specification.

2111 /fed:FilterPseudonyms/fed:PseudonymBasis/{any}

This is an extensibility mechanism to allow the inclusion of the relevant security token reference or security token.

/fed:FilterPseudonyms/fed:RelativeTo

This RECOMMENDED element indicates the scope for which the pseudonym is requested. This element has the same type as <wsp:AppliesTo>.

2117 /fed:FilterPseudonyms/fed:RelativeTo/@{any}

This is an extensibility point allowing attributes to be specified.

Use of this extensibility mechanism MUST NOT alter the semantics of this specification.

2120 alter semantics defined in this specification.

2121 /fed:FilterPseudonyms/@{any}

This is an extensibility point allowing attributes to be specified. Use of this extensibility mechanism MUST NOT. alter semantics defined in this specification.

2124 /fed:FilterPseudonyms/{any}

This is an extensibility point allowing content elements to be specified.

2126 Use of this extensibility mechanism MUST NOT alter semantics defined in this specification.

```
2127
        As noted above, in some circumstances it MAY be desirable to include a filter as part of an EPR. To
2128
        accommodate this, <fed:FilterPseudonyms> element MAY be specified as a SOAP header. It is
2129
        RECOMMENDED that the SOAP mustUnderstand attribute be specified as true whenever this is used as
        a header. If a <fed:FilterPseudonyms> header is specified, the message MUST NOT contain
2130
2131
        additional filtering.
        6.2 Getting Pseudonyms
2132
        Pseudonyms are requested from a pseudonym service using the [WS-Transfer] "GET" method with the
2133
        [WS-ResourceTransfer] extensions. The dialect defined in 6.1 (or the <fed:FilterPseudonyms>
2134
        header) is used to restrict the pseudonyms that are returned.
2135
2136
        Pseudonyms are returned in the body of the GET response message in a <fed: Pseudonym> element
2137
        as follows:
            <fed:Pseudonym ...>
```

```
2138
2139
2140
2140
2141
2142
2142
2143
2143
2144
2145
```

- 2146 The following describes elements and attributes described above:
- 2147 /fed:Pseudonym

2150

2151

2152

2154

2157

2158 2159

- This element represents a pseudonym for a principal.
- 2149 /fed:Pseudonym/fed:PseudonymBasis

This element specifies a security token or security token reference identifying the known identity information (see [WS-Security]). Often this is equivalent to the basis in the request although if multiple pseudonyms are returned that value may be different.

- 2153 /fed:Pseudonym/fed:PseudonymBasis/@{any}
 - This is an extensibility point allowing attributes to be specified.
- 2155 Use of this extensibility mechanism MUST NOTalter semantics defined in this specification.
- 2156 /fed:Pseudonym/fed:PseudonymBasis/{any}

This is an extensibility mechanism to allow the inclusion of the relevant security token reference or security token. Use of this extensibility mechanism MUST NOT alter semantics defined in this specification.

- 2160 /fed:Pseudonym/fed:RelativeTo
- This REQUIRED element indicates the scope for which the pseudonym is requested. This element has the same type as <wsp:AppliesTo>.
- 2163 /fed:Pseudonym/fed:RelativeTo/@{any}

This is an extensibility point allowing attributes to be specified. Use of this extensibility mechanism MUST NOT alter semantics defined in this specification.

- 2166 /fed:Pseudonym/wsu:Expires
- This OPTIONAL element indicates the expiration of the pseudonym.
- 2168 /fed:Pseudonym/fed:SecurityToken

This OPTIONAL element indicates a security token for the scope. Note that multiple tokens MAY be specified.

```
2171 /fed:Pseudonym/fed:SecurityToken/@{any}
```

This is an extensibility point allowing attributes to be specified. Use of this extensibility mechanism MUST NOT alter semantic defined in this specification.

2174 /fed:Pseudonym/fed:SecurityToken/{any}

This is an extensibility mechanism to allow the inclusion of the relevant security token(s). Use of this extensibility mechanism MUST NOT alter semantics defined in this specification

/fed:Pseudonym/fed:ProofToken

2175

21762177

2178

2179

2180

2181

21822183

2184

2185

2187

2188

2189

2190

21912192

2193

2194

2215

This OPTIONAL element indicates a proof token for the scope. Note that multiple tokens MAY be specified.

/fed:Pseudonym/fed:ProofToken/@{any}

This is an extensibility point allowing attributes to be specified. Use of this extensibility mechanism MUST NOT alter semantics defined in this specification.

/fed:Pseudonym/fed:ProofToken/{any}

This is an extensibility mechanism to allow the inclusion of the relevant security token(s). Use of this extensibility mechanism MUST NOT alter semantics defined in this specification.

2186 /fed:Pseudonym/@{any}

This is an extensibility point allowing attributes to be specified. Use of this extensibility mechanism MUST NOT alter semantics defined in this specification.

/fed:Pseudonym/{any}

This is an extensibility point allowing content elements to be specified. Use of this extensibility mechanism MUST NOT alter semantics defined in this specification.

For example, the following example obtains the local pseudonym associated with the identity (indicated binary security token) for the locality (target scope) indicated by the URI http://www.fabrikam123.com/NNK.

```
2195
           <S:Envelope xmlns:S="..." xmlns:wsa="..." xmlns:wsxf="..." xmlns:fed="..."
2196
              xmlns:wsu="..." xmlns:wsse="..." xmlns:wsrt="...">
2197
             <S:Body>
2198
               <wsrt:Get</pre>
2199
                Dialect="http://docs.oasis-open.org/wsfed/federation/200706/pseudonymdialect">
2200
                <wsrt:Expression>
2201
                 <fed:FilterPseudonyms>
2202
                     <fed:PseudonymBasis>
2203
                          <wsse:BinarySecurityToken>...
2204
                     </fed:PseudonymBasis>
2205
                     <fed:RelativeTo>
2206
                       <wsa:Address>
2207
                             http://www.fabrikam123.com/NNK
2208
                       </wsa:Address>
2209
                     </fed:RelativeTo>
2210
                 </fed:FilterPseudonyms>
2211
                </wsrt:Expression>
2212
               </wsrt:Get>
2213
             </S:Body>
2214
           </s:Envelope>
```

A sample response might be as follows:

```
2221
                    <fed:Pseudonym>
2222
                      <fed:RelativeTo>
2223
                        <wsa:Address>
2224
                          http://www.fabrikam123.com/NNK
2225
                        </wsa:Address>
2226
                      </fed:RelativeTo>
2227
                      <wsu:Expires>2003-12-10T09:00Z</wsu:Expires>
2228
                      <fed:SecurityToken>...</fed:SecurityToken>
2229
                      <fed:ProofToken>...</fed:ProofToken>
2230
                    </fed:Pseudonym>
2231
               </wsrt:Result>
2232
              </wsrt:GetResponse>
2233
             </S:Body>
2234
           </S:Envelope>
```

6.3 Setting Pseudonyms

2235

2240

2241

- 2236 Pseudonyms are updated in a pseudonym service using the [WS-Transfer] "PUT" operation with the [WS-2237 ResourceTransfer] extensions using the dialect defined in 6.1 (or the <fed:FilterPseudonyms> 2238 header). This allows one or more pseudonyms to be added. If a filter is not specified, then the PUT 2239 impacts the full pseudonym set. It is RECOMMENDED that filters be used.
 - The following example sets pseudonym associated with the identity (indicated binary security token) for the locality (target scope) indicated by the URI http://www.fabrikam123.com/NNK.

```
2242
            <S:Envelope xmlns:S="..." xmlns:wsa="..." xmlns:wsxf="..." xmlns:fed="..."</pre>
2243
              xmlns:wsu="..." xmlns:wsse="..." xmlns:wsrt="...">
2244
              <S:Body>
2245
               <wsrt:Put
2246
             Dialect="http://docs.oasis-open.org/wsfed/federation/200706/pseudonymdialect">
2247
                <wsrt:Fragment Mode="Inset">
2248
                 <wsrt:Expression>
2249
                  <fed:FilterPseudonyms>
2250
                      <fed:PseudonymBasis>
2251
                          <wsse:BinarySecurityToken>...</wsse:BinarySecurityToken>
2252
                      </fed:PseudonymBasis>
2253
                      <fed:RelativeTo>
2254
                        <wsa:Address>
2255
                              http://www.fabrikam123.com/NNK
2256
                        </wsa:Address>
2257
                      </fed:RelativeTo>
2258
                  </fed:FilterPseudonyms>
2259
                 </wsrt:Expression>
2260
                 <wsrt:Value>
2261
                    <fed:Pseudonym>
2262
                      <fed:PseudonymBasis>
2263
                        <wsse:BinarySecurityToken>...</wsse:BinarySecurityToken>
2264
                      </fed:PseudonymBasis>
2265
                      <fed:RelativeTo>
2266
                        <wsa:Address>
2267
                            http://www.fabrikam123.com/NNK
2268
                        </wsa:Address>
2269
                      </fed:RelativeTo>
2270
                      <fed:SecurityToken>
2271
                          <wsse:UsernameToken>
2272
                               <wsse:Username> "Nick" </wsse:Username>
2273
                          </wsse:UsernameToken>
2274
                      </fed:SecurityToken>
2275
                      <fed:ProofToken>...</fed:ProofToken>
2276
                    </fed:Pseudonym>
2277
                 </wsrt:Value>
2278
                </wsrt:Fragment>
```

6.4 Deleting Pseudonyms

22822283

2284

2285 2286

2287

2288

2289

23122313

2314

2315

2316

2317 2318

2319

Pseudonyms are deleted in a pseudonym service using the [WS-Transfer] "PUT" operation with the [WS-ResourceTransfer] extensions. The dialect defined in 6.1 (or the <fed:FilterPseudonyms> header) is used to restrict the scope of the "PUT" to only remove pseudonym information corresponding to the filter. If a filter is not specified, then the PUT impacts the full pseudonym set. It is RECOMMENDED that filters be used.

The following example deletes the pseudonym associated with the identity (indicated binary security token) for the locality (target scope) indicated by the URI http://www.fabrikam123.com/NNK.

```
2290
            <S:Envelope xmlns:S="..." xmlns:wsa="..." xmlns:wsxf="..." xmlns:fed="..."</pre>
2291
              xmlns:wsu="..." xmlns:wsse="..." xmlns:wsrt="...">
2292
              <S:Bodv>
2293
               <wsrt:Put
2294
             Dialect="http://docs.oasis-open.org/wsfed/federation/200706/pseudonymdialect">
2295
                <wsrt:Fragment Mode="Remove">
2296
                 <wsrt:Expression>
2297
                  <fed:FilterPseudonyms>
2298
                      <fed:PseudonymBasis>
2299
                           <wsse:BinarySecurityToken>.../wsse:BinarySecurityToken>
2300
                      </fed:PseudonymBasis>
2301
                      <fed:RelativeTo>
2302
                        <wsa:Address>
2303
                               http://www.fabrikam123.com/NNK
2304
                        </wsa:Address>
2305
                      </fed:RelativeTo>
2306
                  </fed:FilterPseudonyms>
2307
                 </wsrt:Expression>
2308
                </wsrt:Fragment>
2309
               </wsrt:Put>
2310
              </S:Body>
2311
            </s:Envelope>
```

6.5 Creating Pseudonyms

Pseudonyms are created in a pseudonym service using the WS-Resource "CREATE" operation with the [WS-ResourceTransfer] extensions. This allows one or more pseudonyms to be added. The dialect defined in 6.1 (or the <fed:FilterPseudonyms> header) is specified on the CREATE to only create pseudonym information corresponding to the filter. If a filter is not specified, then the CREATE impacts the full pseudonym set. It is RECOMMENDED that filters be used.

The following example creates pseudonym associated with the identity (indicated binary security token) for the locality (target scope) indicated by the URI http://www.fabrikam123.com/NNK.

```
2320
            <S:Envelope xmlns:S="..." xmlns:wsa="..." xmlns:wsxf="..." xmlns:fed="..."</pre>
2321
               xmlns:wsu="..." xmlns:wsse="..." xmlns:wsrt="...">
2322
              <S:Body>
2323
               <wsrt:Create</pre>
2324
                Dialect="http://docs.oasis-open.org/wsfed/federation/200706/pseudonymdialect">
2325
                <wsrt:Fragment>
2326
                 <wsrt:Expression>
2327
                  <fed:FilterPseudonyms>
2328
                       <fed:PseudonymBasis>
2329
                           <wsse:BinarySecurityToken>.../wsse:BinarySecurityToken>
2330
                       </fed:PseudonymBasis>
2331
                       <fed:RelativeTo>
```

```
2332
                       <wsa:Address>
2333
                             http://www.fabrikam123.com/NNK
2334
                       </wsa:Address>
2335
                     </fed:RelativeTo>
2336
                 </fed:FilterPseudonyms>
2337
                </wsrt:Expression>
2338
                <wsrt:Value>
2339
                   <fed:Pseudonym>
2340
                     <fed:PseudonymBasis>
2341
                       <wsse:BinarySecurityToken>...
2342
                     </fed:PseudonymBasis>
2343
                     <fed:RelativeTo>
2344
                       <wsa:Address>
2345
                          http://www.fabrikam123.com/NNK
2346
                       </wsa:Address>
2347
                     </fed:RelativeTo>
2348
                     <fed:SecurityToken>
2349
                         <wsse:UsernameToken>
2350
                             <wsse:Username> "Nick" </wsse:Userename>
2351
                         </wsse:UsernameToken>
2352
                     </fed:SecurityToken>
2353
                     <fed:ProofToken>...</fed:ProofToken>
2354
                   </fed:Pseudonym>
2355
                </wsrt:Value>
2356
               </wsrt:Fragment>
2357
              </wsrt:Create>
2358
             </S:Body>
2359
           </S:Envelope>
```

7 Security Tokens and Pseudonyms

As previously mentioned, the pseudonym service MAY also be used to store tokens associated with the pseudonym. Cooperating Identity Providers and security token services can then be used to automatically obtain the pseudonyms and tokens based on security token requests for scopes associated with the pseudonyms.

Figure 23 below illustrates two examples of how security tokens are associated with resources/services. In the figure on the left, the requestor first obtains the security token(s) from the IP/STS for the resource/service (1) and then saves them in the pseudonym service (2). The pseudonyms can be obtained from the pseudonym service prior to subsequent communication with the resource removing the need for the resource's IP/STS to communicate with the requestor's pseudonym service (3). The figure on the right illustrates the scenario where IP/STS for the resource/service associates the security token(s) for the requestor as needed and looks them up (as illustrated in previous sections).

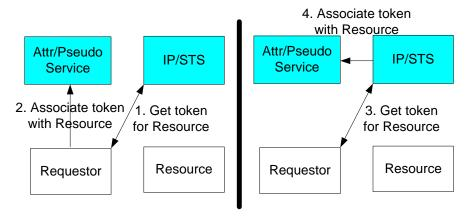
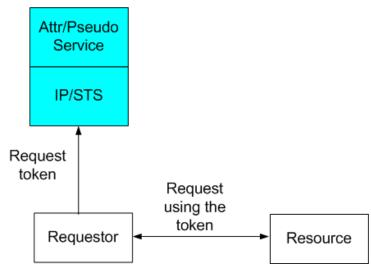


Figure 23: Attribute & Pseudonym Services Relationships to IP/STS Services

However when the requestor requests tokens for a resource/service, using a WS-Trust <RequestSecurityToken> whose scope has an associated pseudonym/token, it is returned as illustrated below in the <RequestSecurityTokenResponse> which can then be used when communicating with the resource:



2380	Figure 24: Attribute & Pseudonym Service Fronted by IP/STS
2381 2382 2383	The pseudonym service SHOULD be self-maintained with respect to valid security tokens. That is, security tokens that have expired or are otherwise not valid for any reason MAY be automatically discarded by the service.
2384 2385 2386	This approach is an alternative to having the pseudonym service directly return the security token issuance. Both approaches SHOULD be supported in order to address different scenarios and requirements.
2387	The following sub-sections describe how token issuance works for different types of keys.
2388	7.1 RST and RSTR Extensions
2389 2390 2391 2392	With the addition of pseudonyms and the integration of an IP/STS with a pseudonym service, an IP/STS MAY automatically map pseudonyms based on the target service. If it doesn't, the following additional options MAY be included in the security token requests using the <wst:requestsecuritytoken> request to explicitly request a mapping or to clarify the type of mapping desired.</wst:requestsecuritytoken>
2393	The following syntax illustrates the RST extension to support these new options:
2394 2395 2396	<fed:requestpseudonym ?="" lookup="xs:boolean" singleuse="xs:boolean"> </fed:requestpseudonym>
2397	/fed:RequestPseudonym
2398 2399	This OPTIONAL element MAY be specified in a <wst:requestsecuritytoken> request to indicate how pseudonyms are to be processed for the requested token.</wst:requestsecuritytoken>
2400	/fed:RequestPseudonym/@SingleUse
2401 2402	This optional OPTIONAL attribute indicates if a single-use pseudonym is returned (true), or if the service uses a constant identifier (false – the default).
2403	/fed:RequestPseudonym/@Lookup
2404 2405 2406	This OPTIONAL attribute indicates if an associated pseudonym for the specified scope is used (true – the default) or if the primary identity is used even if an appropriate pseudonym is associated (false).
2407	/fed:RequestPseudonym/{any}
2408 2409	This is an extensibility mechanism to allow additional information to be specified. Use of this extensibility mechanism MUST NOT alter the semantics defined in this specification.
2410	/fed:RequestPseudonym/@{any}
2411 2412	This is an extensibility mechanism to allow additional attributes to be specified. Use of this extensibility mechanism MUST NOT alter the semantics defined in this specification.
2413 2414 2415	If the <requestpseudonym> isn't present, pseudonym usage/lookup and single use is at the discretion of the IP/STS. Note that if present, as with all RST parameters, processing is at the discretion of the STS and it MAY choose to use its own policy instead of honoring the requestor's parameters.</requestpseudonym>
2416	Note that the above MAY be echoed in a RSTR response confirming the value used by the STS.
2417	7.2 Usernames and Passwords
2418 2419	If an IP/STS returns a security token based on a username, then the token can be stored in the pseudonym service.
2420 2421	If a corresponding password is issued (or if the requestor specified one), then it too MAY be stored with the pseudonym and security token so that it can be returned as the proof-of-possession token in the

ws-federation-1.2-spec-os 22 May 2009

RSTR response.

2422

2425	7.3 Public Keys	
2426 2427 2428 2429	Generally, when an IP/STS issues a new security token with public key credentials, the public key in the new security token is the same as the key in the provided input security token thereby allowing the same proof (private key) to be used with the new token since the public key is the same. In such cases, the new token can be saved directly.	
2430 2431 2432	If, however, the IP/STS issues a new public key (and corresponding private key), then the private key MAY be stored with the pseudonym as a proof token so that it can be subsequently returned as the proof-of-possession token in the RSTR response.	
2433	7.4 Symmetric Keys	
2434 2435 2436	If an IP/STS returns a token based on a symmetric key (and the corresponding proof information), then the proof information MAY be stored with the pseudonym and token so that it can be used to construct a proof-of-possession token in the RSTR response	

If a pseudonym is present, but no security token is specified, then the IP/STS MAY return a

<UsernameToken> in the RSTR response to indicate the pseudonym.

2423

2424

8 Additional WS-Trust Extensions

2438 The following sub-sections define additional extensions to [WS-Trust] to facilitate federation.

8.1 Reference Tokens

2437

2439

2452

2460

2461

24622463

2464 2465

2466

2467

2468

2469

2470

2472

24732474

2475

2476

24772478

- Tokens are exchanged using the mechanisms described in [WS-Trust]. In some cases, however, it is
- more efficient to not return the token, but return a handle to the token along with the proof information.
- 2442 Requestors can then send messages to services secured with the proof token but only passing the token
- reference. The recipient is then responsible for obtaining the actual token.
- To support this scenario, a reference token MAY be returned in a RSTR response message instead of the
- actual token. This is a security token and can be used in any way a security token is used; it is just that
- its contents need to be fetched before they can be processed. Specifically, this token can then be used
- with [WS-Security] (referenced by ID only) to associate a token with the message. Note that the proof key
- corresponding to the token referenced is used to sign messages. The actual token can later be obtained
- from the issuing party (or its delegate) using the reference provided.
- 2450 The following URI is defined to identify a reference token within [WS-Security]:

```
http://docs.oasis-open.org/wsfed/federation/200706/reftoken
```

The following syntax defines a reference token that can be used in compliance with this specification:

```
2453
2454
2454
2455
2456
2456
2457
2457
2458
2459
```

/fed:ReferenceToken

This specifies a reference token indicating the EPR to which a [WS-Transfer] (with OPTIONAL [WS-ResourceTransfer] extensions) GET request can be made to obtain the token.

/fed:ReferenceToken/fed:ReferenceEPR

The actual EPR to which the [WS-Transfer/WS-ResourceTransfer] GET request is directed. At least one EPR MUST be specified.

/fed:ReferenceToken/fed:ReferenceDigest

An OPTIONAL SHA1 digest of token to be returned. The value is the base64 encoding of the SHA1 digest. If the returned token is a binary token, the SHA1 is computed over the raw octets. If the returned token is XML, the SHA1 is computed over the Exclusive XML Canonicalized [XML-C14N] form of the token.

2471 /fed:ReferenceToken/fed:ReferenceDigest/@{any}

This extensibility mechanism allows additional attributes to be specified. Use of this extensibility mechanism MUST NOT alter the semantics defined in this specification.

/fed:ReferenceToken/fed:ReferenceType

An OPTIONAL URI value that indicates the type of token that is being referenced. It is RECOMMENDED that this be provided to allow processors to determine acceptance without having to fetch the token, but in some circumstances this is difficult so it is not required.

/fed:ReferenceToken/fed:ReferenceType/@{any}

2479 This extensibility mechanism allows additional attributes to be specified. Use of this extensibility mechanism MUST NOT alter the semantics defined in this specification. 2480 2481 /fed:ReferenceToken/fed:SerialNo 2482 An OPTIONAL URI value that uniquely identifies the reference token. 2483 /fed:ReferenceToken/fed:SerialNo/@{any} 2484 This extensibility mechanism allows additional attributes to be specified. Use of this extensibility 2485 mechanism MUST NOT alter the semantics defined in this specification. 2486 /fed:ReferenceToken/{any} 2487 This extensibility mechanism allows additional informative elements to be specified Use of this extensibility mechanism MUST NOT alter the semantics defined in this specification. 2488 2489 /fed:ReferenceToken/@{any} 2490 This extensibility mechanism allows additional attributes to be specified. Use of this extensibility 2491 mechanism MUST NOT alter the semantics defined in this specification. 2492 There are no requirements on the security associated with the handle or dereferencing it. If the resulting 2493 token is secured or does not contain sensitive information the STS MAY just make it openly accessible. 2494 Alternatively, the STS MAY use the <wsp:AppliesTo> information from the RST to secure the token 2495 such that only requestors that can speak for that address can obtain the token. 8.2 Indicating Federations 2496 2497 In some scenarios an STS, resource provider, or service provider MAY be part of multiple federations and 2498 allow token requests at a single endpoint that could be processed in the context of any of the federations 2499 (so long as the requestor is authorized). In such cases, there may be a need for the requestor to identify 2500 the federation context in which it would like the token request to be processed. 2501 The following <fed: FederationID> element can be included in a RST (as well as an RSTR): 2502 <fed:FederationID ...>xs:anyURI</fed:FederationID> 2503 /fed:FederationID 2504 This element identifies the federation context as a URI value in which the token request is made 2505 (or was processed). 2506 /fed:FederationID/@{any} 2507 This extensibility mechanism allows additional attributes to be specified. Use of this extensibility 2508 mechanism MUST NOT alter the semantics defined in this specification. 2509 Note that if a FederationID is not specified, the default federation is assumed. 8.3 Obtaining Proof Tokens from Validation 2510 2511 A requestor may obtain a token for a federation for which the recipient service doesn't actually have the rights to use and extract the session key. For example, when a requestor's IP/STS and the recipient's 2512 IP/STS have an arrangement and share keys but the requestor and recipient only describe federation 2513 between themselves. In such cases, the requestor and the recipient MUST obtain the session keys 2514 2515 (proof tokens) from their respective IP/STS. For the requestor this is returned in the proof token of its 2516 request. 2517 For the recipient, it must pass the message to its IP/STS to have it validated. As part of the validation 2518 process, the proof token MAY be requested by including the parameter below in the RST. When this 2519 element is received by an IP/STS, it indicates a desire to have a <wst:RequestedProofToken> 2520 returned with the session key so that the recipient does not have to submit subsequent messages for

ws-federation-1.2-spec-os 22 May 2009

2521

validation.

2522 The syntax of the <fed:RequestProofToken> is as follows:

2526 /fed:RequestProofToken

When used with a *Validate* request this indicates that the requestor would like the STS to return a proof token so that subsequent messages using the same token/key can be processed by the recipient directly.

/fed:RequestProofToken/@{any}

This extensibility mechanism allows additional attributes to be specified. Use of this extensibility mechanism MUST NOT alter the semantics defined in this specification.

2533 /fed:RequestProofToken/{any}

This contents of this element are undefined and MAY be extended. Use of this extensibility mechanism MUST NOT alter the semantics defined in this specification.

25352536

2537

2542

2543

2544 2545

2552

2553

2555

2556 2557

2559

2560

2562

2563

2534

2527

2528

2529

2530 2531

2532

8.4 Client-Based Pseudonyms

2538 Previous sections have discussed requesting pseudonyms based on registered identities. In some cases 2539 a requestor desires a pseudonym to be issued using *ad hoc* data that is specifies as an extension to the 2540 RST request. As with all WS-Trust parameters, the IP/STS is NOT REQUIRED to honor the parameter, 2541 but if it does, it SHOULD echo the parameter in the RSTR.

A requestor MAY specify the <fed:ClientPseudonym> element to indicate pseudonym information it would like used in the issued token. The STS MUST accept all of the information or none of it. That is, it MUST NOT use some pseudonym information but not other pseudonym information.

The syntax of the <fed:ClientPseudonym> element is as follows:

/fed:ClientPseudonym

This indicates a request to use specific identity information in resulting security tokens.

2554 /fed:ClientPseudonym/fed:PPID

If the resulting security token contains any form of private personal identifier, this string value is to be used as the basis. The issuer MAY use this value as the input (a seed) to a custom function and the result used in the issued token.

2558 /fed:ClientPseudonym/fed:PPID/@{any}

This extensibility mechanism allows additional attributes to be specified. Use of this extensibility mechanism MUST NOT alter the semantics defined in this specification.

2561 /fed:ClientPseudonym/fed:DisplayName

If the resulting security token contains any form of display or subject name, this string value is to be used.

2564 /fed:ClientPseudonym/fed:DisplayName/@{any}

2565 This extensibility mechanism allows additional attributes to be specified. Use of this extensibility mechanism MUST NOT alter the semantics defined in this specification. 2566 /fed:ClientPseudonym/fed:EMail 2567 2568 If the resulting security token contains any form electronic mail address, this string value is to be 2569 2570 /fed:ClientPseudonym/fed:Email/@{any} 2571 This extensibility mechanism allows additional attributes to be specified. Use of this extensibility mechanism MUST NOT alter the semantics defined in this specification. 2572 2573 /fed:ClientPseudonym/{any} 2574 This extensibility point allows other pseudonym information to be specified. If the STS does not understand any element it MUST either ignore the entire <fed:ClientPseudonym> or Fault. 2575 2576 /fed:ClientPseudonym/@{any} 2577 This extensibility mechanism allows additional attributes to be specified. Use of this extensibility 2578 mechanism MUST NOT alter the semantics defined in this specification. 8.5 Indicating Freshness Requirements 2579 2580 There are times when a token requestor desires to limit the age of the credentials used to authenticate. The parameter MAY be specified in a RST to indicate the desired upper bound on credential age. As well 2581 2582 this parameter is used to indicate if the requestor is willing to allow issuance based on cached 2583 credentials. 2584 The syntax of the <fed: Freshness> element is as follow: 2585 <fed:Freshness AllowCache="xs:boolean" ...> 2586 xs:unsignedInt 2587 </fed:Freshness> 2588 /fed:Freshness 2589 This indicates a desire to limit the age of authentication credentials. This REQUIRED unsigned integer value indicates the upper bound on credential age specified in minutes only. A value of 2590 2591 zero (0) indicates that the STS is to immediately verify identity if possible or use the minimum age 2592 credentials possible if immediate (e.g. interactive) verification is not possible. If the AllowCache attribute is specified, then the cached credentials SHOULD meet the freshness time window. 2593 2594 /fed:Freshness/@{any} 2595 This extensibility mechanism allows additional attributes to be specified. Use of this extensibility 2596 mechanism MUST NOT alter the semantics defined in this specification. 2597 /fed:Freshness/@AllowCache 2598 This OPTIONAL Boolean qualifier indicates if cached credentials are allowed. The default value 2599 is true indicating that cached information MAY be used. If false the STS SHOULD NOT use 2600 cached credentials in processing the request.

ws-federation-1.2-spec-os 22 May 2009

fed: NeedFresherCredentials fault MUST be returned informing the requestor that they need to

If the credentials provided are valid but do not meet the freshness requirements, then the

obtain fresher credentials in order to process their request.

2601

2602

2603

9 Authorization

- An authorization service is a specific instance of a security token service (STS). To ensure consistent processing and interoperability, this specification defines a common model for authorization services, a
- set of extensions enabling rich authorization, and a common profile of [WS-Trust] to facilitate
- 2608 interoperability with authorization services.
- 2609 This section describes a model and two extensions specific to rich authorization. The first allows
- 2610 additional context information to be provided in authorization requests. The second allows services to
- 2611 indicate that additional claims are required to successfully process specific requests.

9.1 Authorization Model

- 2613 An authorization service is an STS that operates in a decision brokering process. That is, it receives a
- 2614 request (either directly or on behalf of another party) for a token (or set of tokens) to access another
- 2615 service. Such a service MAY be separate from the target service or it MAY be co-located. The
- authorization service determines if the requested party can access the indicated service and, if it can,
- 2617 issues a token (or set of tokens) with the allowed rights at the specified service. These two aspects are
- 2618 distinct and could be performed by different collaborating services.
- 2619 In order to make the authorization decision, the authorization service MUST ensure that the requestor has
- 2620 presented and proven the claims required to access the target service (or resource) indicated in the
- request (e.g. in the <wsp:AppliesTo> parameter). Logically, the authorization service constructs a
- 2622 table of name/value pairs representing the claims required by the target service. The logical requirement
- 2623 table is constructed from the following sources and may MAY be supplemented by additional service
- 2624 resources:

2625

2626

2633

2635

2604

2612

- The address of the EPR for the target service
- The reference properties from the EPR of the target service
- Parameters of the RST
- External access control policies
- Similarly, the claim table is a logical table representing the claims and information available for the requestor that the authorization service uses as the basis for its decisions. This logical table is constructed from the following sources:
- Proven claims that are bound to the RST request (both primary and supporting)
 - Supplemental authorization context information provided in the request
- External authorization policies

9.2 Indicating Authorization Context

- In the [WS-Trust] protocol, the requestor of a token conveys the desired properties of the required token
- 2637 (such as the token type, key type, claims needed, etc.) in the token request represented by the RST
- 2638 element. Each such property is represented by a child element of the RST, and is typically specified by
- 2639 the Relying Party that will consume the issued token in its security policy assertion as defined by [WS-
- SecurityPolicy]. The token properties specified in a token request (RST) generally translate into some
- aspect of the content of the token that is issued by a STS. However, in many scenarios, there is a need to
- be able to convey additional contextual data in the token request that influences the processing and token
- 2643 issuance behavior at the STS. The supplied data MAY (but need not) directly translate into some aspect

of the actual token content.

To enable this a new element, <auth:AdditionalContext>, is defined to provide additional context information. This MAY be specified in RST requests and MAY be included in RSTR responses.

The syntax is as follows:

2645

26462647

2661

2662

2664

2665

2666

2667

26682669

2670

26712672

2673

2674

2676

2677

```
2648
           <wst:RequestSecurityToken>
2649
2650
              <auth:AdditionalContext>
2651
                <auth:ContextItem Name="xs:anyURI" Scope="xs:anyURI" ? ...>
2652
                  (<auth:Value>xs:string</auth:Value> |
2653
                  xs:any ) ?
2654
                </auth:ContextItem> *
2655
             </auth:AdditionalContext>
2656
2657
2658
           </wst:RequestSecurityToken>
```

2659 The following describes the above syntax:

2660 /auth:AdditionalContext

This OPTIONAL element provides additional context for the authorization decision (which determines token issuance).

2663 /auth:AdditionalContext/ContextItem

This element is provides additional authorization context as simple name/value pairs. Note that this is the only fed:AdditionalContext element defined in this specification.

/auth:AdditionalContext/ContextItem/@Name

This REQUIRED URI attribute specifies the kind of the context item being provided. There are no pre-defined context names.

/auth:AdditionalContext/ContextItem/@Scope

This OPTIONAL URI attribute specifies the scope of the context item. That is, the subject of the context item. If this is not specified, then the scope is undefined.

The following scopes a pre-defined but others MAY be added:

URI	Description
http://docs.oasis- open.org/wsfed/authorization/200706/ctx/requestor	The context item applies to the requestor of the token (or the OnBehalfOf)
http://docs.oasis- open.org/wsfed/authorization/200706/ctx/target	The context item applies to the intended target (AppliesTo) of the token
http://docs.oasis- open.org/wsfed/authorization/200706/ctx/action	The context item applies to the intended action at the intended target (AppliesTo) of the token

/auth:AdditionalContext/ContextItem/Value

This OPTIONAL string element specifies the simple string value of the context item.

2675 /auth:AdditionalContext/ContextItem/{any}

This OPTIONAL element allows a custom context value to be associated with the context item. This MUST NOT be specified along with the Value element (there can only be a single value).

2678 /auth:AdditionalContext/ContextItem/@{any}

This extensibility point allows additional attributes to be specified. Use of this extensibility mechanism MUST NOT violate any semantics defined in this document.

/auth:AdditionalContext/@{any}

2679

26802681

2682

26832684

2685

2686

2687

2688

2689

2710

2711

2712

2713

2714

2715

2716

2717

2718

2719

2720

2721

This extensibility point allows additional attributes. Use of this extensibility mechanism MUST NOT violate any semantics defined in this document.

/auth:AdditionalContext/{any}

This element has an open content model allowing different types of context to be specified. That is, custom elements can be defined and included so long as all involved parties understand the elements.

An example of an RST token request where this element is used to specify additional context data is given below. Note that this example specifies claims using a custom dialect.

```
2690
            <wst:RequestSecurityToken>
2691
              <wst:TokenType>
2692
                  urn:oasis:names:tc:SAML:1.0:assertion
2693
              </wst:TokenType>
2694
              <wst:RequestType>
               http://docs.oasis-open.org/ws-sx/ws-trust/200512/Issue
2695
2696
              </wst:RequestType>
2697
             <wst:Claims Dialect="...">
2698
2699
              </wst:Claims>
2700
2701
              <auth:AdditionalContext>
2702
                <auth:ContextItem Name="urn:...:PurchaseAmount">
2703
                  <auth:Value>125.00</auth:Value>
2704
                </auth:ContextItem>
2705
                <auth:ContextItem Name="urn:...:MerchantId">
2706
                  <auth:Value>FABRIKAM 92305645883256</auth:Value>
2707
                </auth:ContextItem>
2708
             </auth:AdditionalContext>
2709
            </wst:RequestSecurityToken>
```

9.3 Common Claim Dialect

There are different claim representations that are used across different Web Service implementations making it difficult to express claims in a common interoperable way. To facilitate interoperability, this section defines a simple dialect for expressing claims in a format-neutral way. This new dialect uses the <auth:claimType> element for representing a claim, and the dialect is identified by the following URI:

```
http://docs.oasis-open.org/wsfed/authorization/200706/authclaims
```

This dialect MAY be used within the <wst:Claims> element when making token requests or in responses. This dialect MAY also be used in describing a service's security requirements using [WS-SecurityPolicy]. Note that the xml:lang attribute MAY be used where allowed via attribute extensibility to specify a language of localized elements and attributes using the language codes specified in [RFC 3066].

The syntax for the <auth:ClaimType> element for representing a claim is as follows:

2734 The following describes the above syntax:

2735 /auth:ClaimType

2736

2738

2739

2746

2747

2748

2750

2752

2753

2755

2760

This element represents a specific claim.

2737 /auth:ClaimType/@Uri

This REQUIRED URI attribute specifies the kind of the claim being indicated. The following claim type is pre-defined, but other types MAY be defined:

URI	Description
http://docs.oasis- open.org/wsfed/authorization/200706/claims/action	The wsa: Action specified in a request

2740 /auth:ClaimType/@Optional

This OPTIONAL boolean attribute specifies the claim is optional (true) or required (false). The default value is false.

2743 /auth:ClaimType/auth:DisplayName

This OPTIONAL element provides a friendly name for this claim type that can be shown in user interfaces.

/auth:ClaimType/auth:DisplayName/@{any}

This extensibility point allows attributes to be added. Use of this extensibility mechanism MUST NOT alter the semantics defined in this specification.

2749 /auth:ClaimType/auth:Description

This OPTIONAL element provides a description of the semantics for this claim type.

2751 /auth:ClaimType/auth:Description/@{any}

This extensibility point allows attributes to be added. Use of this extensibility mechanism MUST NOT alter the semantics defined in this specification.

2754 /auth:ClaimType/auth:DisplayValue

This OPTIONAL element provides a displayable value for a claim returned in a security token.

2756 /auth:ClaimType/auth:DisplayValue/@{any}

This extensibility point allows attributes to be added. Use of this extensibility mechanism MUST NOT alter the semantics defined in this specification.

2759 /auth:ClaimType/auth:Value

This OPTIONAL element allows a specific string value to be specified for the claim.

2761 /auth:ClaimType/auth:EncryptedValue

2762 This OPTIONAL element is used to convey the ciphertext of a claim.

2763 /auth:ClaimS/auth:ClaimType/auth:EncryptedValue/xenc:EncryptedData

2764 This OPTIONAL element is only used for conveying the KeyInfo.

2765 /auth:Claims/auth:ClaimType/auth:EncryptedValue/@DecryptionCondition 2766

This OPTIONAL attribute specifies the URI indicating the conditions under which this claim SHOULD be decrypted.

The decryptor SHOULD decrypt only if the decryption condition is fulfilled. Note that a decryptor MAY be a 3rd party. In order for such a decryption to happen, the recipient of the claim has to provide the ciphertext and decryption condition to the decryptor.. This specification does not define any URI values. Participating parties MAY use other values under private agreements.

/auth:ClaimType/auth:StructuredValue

This OPTIONAL element specifies the value of a claim in a well formed xml structure.

/auth:ClaimType/auth:StructuredValue/@{any}

This extensibility point allows additional structured value types to be specified for the claim. Use of this extensibility point MUST NOT alter the semantics defined in this specification.

2777

2767

2768

2769

2770

2771 2772

2773

2774

2775

2776

2778

2779

2780

2781

2783

2784

2785

2786

2787

/auth:ClaimType/auth:ConstrainedValue

This OPTIONAL element specifies constraints on a given claim. It MAY contain the constraint that value MUST satisfy, or it MAY contain the actual constrained value. For more details on constraints see section 9.3.1.

2782 /auth:ClaimType/@{any}

> This extensibility point allows attributes to be added. Use of this extensibility point MUST NOT alter the semantics defined in this specification.

/auth:ClaimType/{any}

This extensibility point allows additional values types to be specified for the claim. Use of this extensibility point MUST NOT alter the semantics defined in this specification.

2788

2789 2790

2791

9.3.1 Expressing value constraints on claims

When requesting or returning claims in a [WS-Trust] RST request or specifying required claims in [WS-SecurityPolicy] it MAY be necessary to express specific constraints on those claims. The 2792

<auth: ConstrainedValue> element, used within the <auth: ClaimType> element, provides this capability.

2793 2794 2795

The semantics of the comparison operators specified in the <auth:ConstrainedValue> element are specific to the given claim type unless explicitly defined below.

2796 2797 2798

2799

The syntax for the <auth: ConstrainedValue > element, used within the <auth: ClaimType > element, is as follows.

```
2800
              <auth:ConstrainedValue AssertConstraint="xs:boolean">
2801
                ( <auth: ValueLessThan>
2802
                    (<auth:Value> xs:string </auth:Value> |
2803
                   <auth:StructuredValue> xs:any </auth:StructuredValue>)
2804
                 </auth:ValueLessThan> |
2805
                  <auth: ValueLessThanOrEqual>
2806
                    (<auth:Value> xs:string </auth:Value> |
2807
                    <auth:StructuredValue> xs:any </auth:StructuredValue>)
2808
                  </auth:ValueLessThanOrEqual> |
2809
                 <auth: ValueGreaterThan>
2810
                    (<auth:Value> xs:string </auth:Value> |
2811
                    <auth:StructuredValue> xs:any </auth:StructuredValue>)
```

```
2812
                  </auth:ValueGreaterThan> |
2813
                  <auth: ValueGreaterThanOrEqual>
2814
                    (<auth:Value> xs:string </auth:Value> |
2815
                    <auth:StructuredValue> xs:any </auth:StructuredValue>)
2816
                 </auth: ValueGreaterThanOrEqual> |
2817
                 <auth: Value In Range>
2818
                    <auth: ValueUpperBound>
2819
                      (<auth:Value> xs:string </auth:Value> |
2820
                      <auth:StructuredValue> xs:any </auth:StructuredValue>)
2821
                    </auth:ValueUpperBound>
2822
                    <auth: ValueLowerBound>
2823
                      (<auth:Value> xs:string </auth:Value> |
2824
                      <auth:StructuredValue> xs:any </auth:StructuredValue>)
2825
                    </auth:ValueLowerBound>
2826
                 </auth:ValueInRange> |
2827
                 <auth:ValueOneOf>
2828
                    (<auth:Value> xs:string </auth:Value> |
2829
                     <auth:StructuredValue> xs:any </auth:StructuredValue>) +
2830
                 </auth:ValueOneOf> ) ?
2831
2832
              </auth:ConstrainedValue> ?
2833
```

The following describe the above syntax

/auth:ClaimType/auth:ConstrainedValue

2834

2835

2836

2837 2838

2839

2840 2841

2842

2843

2844

2845

2846

2847

2849

2850

2851

2852

2853

2859

This OPTIONAL element indicates that there are constraints on the claim value. This element MUST contain one of the defined elements below when used in a RST/RSTR message. This element MAY be empty when used in the fed:ClaimTypesOffered element to describe a service's capabilities which means that any constrained value form, from he defined elements below, is supported for the claim type.

/auth:ClaimType/auth:ConstrainedValue/@AssertConstraint

This OPTIONAL attribute indicates that when a claim is issued the constraint itself is asserted (when true) or that a value that adheres to the condition is asserted (when false). The default value is true.

/auth:ClaimType/auth:ConstrainedValue/auth:ValueLessThan

This OPTIONAL element indicates that the value of the claim MUST be less than the given value.

/auth:ClaimType/auth:ConstrainedValue/auth:ValueLessThan/auth:Value

This element specifies the string value the claim MUST be less than.

/auth:ClaimType/auth:ConstrainedValue/auth:ValueLessThan/auth:StructuredValue 2848

> This element specifies the value of a claim in a well formed xml structure the claim MUST be less than.

/auth:ClaimType/auth:ConstrainedValue/auth:ValueLessThanOrEqual

This OPTIONAL element indicates that the value of the claim MUST be less than or equal to the given value.

2854 /auth:ClaimType/auth:ConstrainedValue/auth:ValueLessThanOrEqua/auth:Value

2855 This element specifies the string value the claim MUST be less than or equal to.

2856 /auth:ClaimType/auth:ConstrainedValue/auth:ValueLessThanOrEqual/auth:StructuredValue

2857 This element specifies the value of a claim in a well formed xml structure the claim MUST be less 2858 than or equal to.

/auth:ClaimType/auth:ConstrainedValue/auth:ValueGreaterThan

2860 2861	This OPTIONAL element indicates that the value of the claim MUST be greater than the given value.
2862	/auth:ClaimType/auth:ConstrainedValue/auth:ValueGreaterThan/auth:Value
2863	This element specifies the string value the claim MUST be greater than.
2864	/auth:ClaimType/auth:ConstrainedValue/auth:ValueGreaterThan/auth:StructuredValue
2865 2866	This element specifies the value of a claim in a well formed xml structure the claim MUST be greater than.
2867	/auth:ClaimType/auth:ConstrainedValue/auth:ValueGreaterThanOrEqual
2868 2869	This OPTIONAL element indicates that the value of the claim MUST be greater than or equal to the given value.
2870	/auth:ClaimType/auth:ConstrainedValue/auth:ValueGreaterThanOrEqual/auth:Value
2871	This element specifies the string value the claim MUST be greater than or equal to.
2872	/auth:ClaimType/auth:ConstrainedValue/auth:ValueGreaterThanOrEqual/auth:StructuredValue
2873 2874	This element specifies the value of a claim in a well formed xml structure the claim MUST be greater than or equal to.
2875	/auth:ClaimType/auth:ConstrainedValue/auth:ValueInRange
2876 2877	This OPTIONAL element indicates that the value of the claim MUST be in the specified range. The specified boundary values are included in the range.
2878	/auth:ClaimType/auth:ConstrainedValue/auth:ValueInRange/auth:ValueUpperBound
2879	This element specifies the upper limit on a given value.
2880	/auth:ClaimType/auth:ConstrainedValue/auth:ValueInRange/auth:ValueLowerBound
2881	This element specifies the lower limit on a given value.
2882	/auth:ClaimType/auth:ConstrainedValue/auth:ValueOneOf
2883	This element specifies a collection of values among which the value of claim MUST fall.
2884	/auth:ClaimType/auth:ConstrainedValue/auth:ValueOneOf/auth:Value
2885	This element specifies an allowed string value for the claim.
2886	/auth:ClaimType/auth:ConstrainedValue/auth:ValueOneOf/auth:StructuredValue
2887	This element specifies an allowed value for the claim in a well formed xml structure.
2888	/auth:ClaimType/auth:ConstrainedValue/{any}
2889 2890	This extensibility point allows additional constrained value types to be specified for the claim Use of this extensibility mechanism MUST NOT alter the semantics defined in this specification.
2891	
2892	
2893	9.4 Claims Target
2894 2895	The @fed:ClaimsTarget attribute is defined for use on the wst:Claims element as a way to indicate the intended consumer of claim information .
2896	The syntax for @auth:ClaimsTarget is as follows.
2897 2898	<pre><wst:claims fed:claimstarget=""></wst:claims></pre>
2899	

ws-federation-1.2-spec-os 22 May 2009 Page 84 of 140

The following describes the above syntax.

/wst:Claims /@fed:ClaimsTarget

This OPTIONAL attribute indicates the intended consumer of the claim information. If this attribute is not specified, then a default value is assumed. The predefined values are listed in the table below, but parties MAY use other values under private agreements. This attribute MAY be used if the context doesn't provide a default target or if a different target is required. This attribute MUST NOT appear in a RST or RSTR message defined in WS-Trust,

URI	Description
http://docs.oasis- open.org/wsfed/authorization/200706/claims/target/recipient (default)	Whoever is the ultimate receiver of the element is expected to process it.
http://docs.oasis- open.org/wsfed/authorization/200706/claims/target/client	The client or originating requestor (typically the party issuing the original RST request) is expected to process this element.
http://docs.oasis- open.org/wsfed/authorization/200706/claims/target/issuer	The entity that has the responsibility and (typically the party issuing the token) is expected to process this element.
http://docs.oasis- open.org/wsfed/authorization/200706/claims/target/rp	The entity that is expected to consume a security token is expected to process this element.

9.5 Authorization Requirements

- Authorization requestors and issuing services (providers) compliant with this specification MUST conform to the rules described in this section when issuing RST requests and returning RSTR responses.
- 2914 R001 The authorization service MUST accept an <wsp:AppliesTo> target in the RST
- R002 The authorization service MUST specify an <wsp:AppliesTo> target in the RSTR if one is specified in the RST
 - R003 The authorization service SHOULD encode the <wsp:AppliesTo> target in issued tokens if the token format supports it

2919 2920	R004 – The <wsp:appliesto> target for issued token MAY be for a broader scope than the scope specified in the RST but MUST NOT be narrower (as specified in WS-Trust)</wsp:appliesto>
2921	R005 - The authorization service MUST accept reference properties in the <wsp:appliesto> target</wsp:appliesto>
2922	R006 - The authorization service MUST accept the <auth:additionalcontext> parameter</auth:additionalcontext>
2923	R007 - The authorization service MUST accept the claim dialect defined in this specification
2924 2925	R008 – The authorization service MAY ignore elements in the auth: AdditionalContext parameter if it doesn't recognize or understand them

10 Indicating Specific Policy/Metadata

2926

2927

2928

2929

2930

2931

2932

2933

2934

2935

2936

2937

2938

2939

2940

2941

2942

2943

2944

2945

2946

When a requestor communicates with a recipient service there may be additional security requirements, beyond those in the general security policy or other metadata, that are required based on the specifics of the request. For example, if a request contains a "gold customer" custom message header to indicate customer classification (and routing), then proof that the requestor is a gold member may be required when the request is actually authorized. There may also be contextual requirements which are hard to express in a general policy. For example, if a requestor wants to submit a purchase, it may be required to present a token from a trusted source attesting that the requestor has the requisite funds.

To address this scenario a mechanism is introduced whereby the recipient service MAY indicate to the requestor that additional security semantics apply to the request. The requestor MAY reconstruct the message in accordance with the new requirements if it can do so. In some cases the requestor may need to obtain additional tokens from an authorization or identity service and then reconstruct and resubmit the message.

The mechanism defined by this specification that MAY be used to dynamically indicate that a specific policy or metadata applies to a specific request is to issue a specialized SOAP Fault. This fault indicates to the requestor that additional security metadata is REQUIRED. The new metadata, in its complete form (not a delta) is specified in the fault message using the WS-MetadataExchange format.

The fault is the fed: SpecificMetadata and is specified as the fault code. The <S:Detail> of this fault contains a mex:Metadata element containing sections with the effective metadata for the endpoint processing this specific request.

The following example illustrates a fault with embedded policy:

```
2947
           <S:Envelope xmlns:S="..." xmlns:auth="..." xmlns:wst="..." xmlns:fed="..."
2948
              xmlns:sp="..." xmlns:wsp="..." xmlns:mex="...">
2949
              <S:Body>
2950
               <S:Fault>
2951
                  <S:Code>
2952
                   <S:Value>fed:SpecificMetadata</S:Value>
2953
                 </S:Code>
2954
2955
                    <S:Text>Additional credentials required in order to
2956
                            perform operation. Please resubmit request with
2957
                            appropriate credentials.
2958
                    </s:Text>
2959
                 </s:Reason>
2960
                  <S:Detail>
2961
                   <mex:Metadata>
2962
                    <mex:MetadataSection
2963
                             Dialect='http://schemas.xmlsoap.org/ws/2004/09/policy'>
2964
                     <wsp:Policy>
2965
2966
                       <sp:EndorsingSupportingTokens>
2967
                        <sp:IssuedToken>
2968
                          <sp:Issuer>...</sp:Issuer>
2969
                          <sp:RequestSecurityTokenTemplate>
2970
                            <wst:Claims>
2971
2972
                             </wst:Claims>
2973
                             <auth:AdditionalContext>
2974
2975
                             </auth:AdditionalContext>
2976
```

```
2977
                             </sp:RequestSecurityTokenTemplate>
2978
                         </sp:IssuedToken>
2979
2980
                        </sp:EndorsingSupportingTokens>
                     </wsp:Policy>
</mex:MetadataSection>
2981
2982
                    </mex:Metadata>
2983
                   </S:Detail>
2984
                 </S:Fault>
2985
               </s:Body>
2986
            </s:Envelope>
```

2987

11 Authentication Types

The [WS-Trust] specification defines the wst:AuthenticationType parameter to indicate a desired type of authentication (or to return the type of authentication verified). However, no pre-defined values are specified. While any URI can be used, to facilitate federations the following OPTIONAL types are defined but are NOT REQUIRED to be used:

URI	Description
http://docs.oasis- open.org/wsfed/authorization/200706/authntypes/unknown	Unknown level of authentication
http://docs.oasis- open.org/wsfed/authorization/200706/authntypes/default	Default sign-in mechanisms
http://docs.oasis- open.org/wsfed/authorization/200706/authntypes/SsI	Sign-in using SSL
http://docs.oasis- open.org/wsfed/authorization/200706/authntypes/SsIAndKey	Sign-in using SSL and a security key
http://docs.oasis- open.org/wsfed/authorization/200706/authntypes/SslAndStro ngPasssword	Sign-in using SSL and a "strong" password
http://docs.oasis- open.org/wsfed/authorization/200706/authntypes/SsIAndStro ngPasswordWithExpiration	Sign-in using SSL and a "strong" password with expiration
http://docs.oasis- open.org/wsfed/authorization/200706/authntypes/smartcard	Sign-in using Smart Card

2992

12Privacy

 When a requestor contacts an authority to obtain a security token or to obtain authorization for an action it is often the case that information subject to personal or organizational privacy requirements MAY be presented in order to authorize the request. In such cases the authority MAY require the requestor to indicate the restrictions it expects on the use and distribution of sensitive information contained in tokens it obtains. In this document, this is referred to as a "disclosure constraint". It should be noted that disclosure constraints may apply if the requestor is requesting tokens for itself or if the requestor is acting on behalf of another party.

This specification describes how requestors can communicate their disclosure constraints to security token services using the [WS-Trust] protocol. It additionally facilitates the requestor's compliance with such constraints by allowing it to request elevated data protection for some or all of the response and issued tokens. The disclosure constraint and protection elevation request are communicated using existing WS-Trust mechanisms as well as extensions defined in this specification.

The WS-Trust specification describes how to request tokens as well as parameters to the token request (RST) for indicating how to encrypt proof information as well as algorithms to be used. The following subsections define extension parameters that MAY be specified in RST requests (and echoed in RSTR responses) to indicate additional privacy options which complement the existing WS-Trust parameters.

12.1 Confidential Tokens

The information contained within an issued token MAY be confidential or sensitive. Consequently, the requestor may wish to have this information protected (confidential) so that only the intended recipient of the resulting token (or tokens) can access the information.

The [WS-Trust] specification describes how to indicate a key to use if any data in the token is to be encrypted, but doesn't specify any mandates around when or what data is to be protected. This parameter indicates a protection requirement from the requestor (the STS MAY choose to protect data even if the requestor doesn't mandate it).

Any protected (encrypted) information is secured using the token specified in the <wst:Encryption> parameter or using a token the recipient knows to be correct for the request.

The following parameters MAY be specified in an RST request (and echoed in an RSTR response) to indicate that potentially sensitive information in the token be protected:

The following describes the above syntax:

/priv:ProtectData

This OPTIONAL parameter indicates that sensitive information in any resultant tokens MUST be protected (encrypted). If specific claims are identified they MUST be protected. The issuer MAY have an out-of-band agreement with the requestor as to what MUST be protected. If not, and if specific claims are not identified, the issuer MUST protect all claims. The issuer MAY choose to protect more than just the requested claims.

3037 /priv:ProtectData/@{any}

This extensibility point allows additional attributes to be specified. Use of this extensibility mechanism MUST NOT violate any semantics defined in this document.

/priv:ProtectData/wst:Claims

This OPTIONAL element allows the requestor to indicate specific claims which, at a minimum, MUST be protected. This re-uses the claim specification mechanism from [WS-Trust]. Claims specified in this set MUST be protected. There is no requirement that all claims specified are in the issued token. That is, claims identified but not issued MAY be ignored by the STS.

/priv:ProtectData/{any}

This extensibility point allows additional content to be specified Use of this extensibility point MUST NOT violate any semantics defined in this document.

12.2 Parameter Confirmation

The RST request MAY contain a number of parameters indicating a requestor's disclosure constraints and data protection preferences. The STS MAY choose, (but is is not required) to honor these preferences and MAY, (or might not) include selected parameters in any RSTR response.

For privacy reasons a requestor may wish to (a) know if privacy preferences (or any RST parameter) were accepted or not, (b) what default parameter values were used, (c) require that privacy preferences (or any RST parameter) be honored, and (d) know what the STS is reporting in a token if it is protected and unreadable by the requestor.

The following parameters MAY be specified in a RST request (and echoed in an RSTR response) to indicate to support these requirements:

```
3058
         <wst:RequestSecurityToken>
3059
3060
          <priv:EnumerateParameters ...>
3061
            <xs:list itemType='xs:QName' />
3062
          </priv:EnumerateParameters>
3063
          <priv:FaultOnUnacceptedRstParameters ...>
3064
3065
         </priv:FaultOnUnacceptedRstParameters>
3066
          3067
3068
          3069
3070
         </wst:RequestSecurityToken>
```

The following describes the above syntax:

/priv:EnumerateParameters

A RST request MAY include parameters but the STS is not required to honor them. As such there is no way for the requestor to know what values where used by the STS. This OPTIONAL parameter provides a way to request the STS to return the values it used for parameters (or Fault if it refuses) – either taken from the RST or defaulted using internal policy or settings. The contents of this parameter indicate a list of QNames that represents RST parameters which MUST be included in the RSTR. That is, each QName listed MUST be present in the RSTR returned by the STS indicating the value the STS used for the parameter.

/priv:EnumerateParameters/@{any}

This extensibility point allows additional attributes to be specified. Use of this extensibility point MUST NOT violate any semantics defined in this document.

/priv:FaultOnUnacceptedRstParameters

3084 This OPTIONAL parameter indicates that if any parameters specified in the RST are not accepted by the STS, then the STS MUST Fault the request (see the Error Code section for the applicable 3085 3086 Fault code). This means that any unknown parameter causes the request to fail. Note that this 3087 includes extension parameters to the RST. 3088 /priv:FaultOnUnacceptedRstParameters/@{any} This extensibility point allows additional attributes to be specified. Use of this extensibility point 3089 3090 MUST NOT violate any semantics defined in this document. 3091 /priv:FaultOnUnacceptedRstParameters/{any} 3092 This extensibility point allows additional content to be specified. Use of this extensibility point 3093 MUST NOT violate any semantics defined in this document. 3094 /priv:EnumerateAllClaims 3095 This OPTIONAL parameter indicates that all claims issued in resulting tokens MUST be identified 3096 in the RSTR so that the requestor can inspect them. The claims are returned in a 3097 <wst:Claims> element in the RSTR. 3098 /priv:EnumerateAllClaims/@{any} 3099 This extensibility point allows additional attributes to be specified. Use of this extensibility point MUST NOTviolate any semantics defined in this document. 3100 3101 /priv:EnumerateAllClaims/{any} 3102 This extensibility point allows additional content to be specified. Use of this extensibility point MUST NOT violate any semantics defined in this document. 3103 12.3 Privacy Statements 3104 3105 Some services offer privacy statements. This specification defines a mechanism by which privacy 3106 statements, in any form of representation, can be obtained using the mechanisms defined in [WS-3107 Transfer/WS-ResourceTransfer]. 3108 The following URI is defined which can be used as a metadata section dialect in [WS-Transfer/WS-3109 ResourceTransfer]: 3110 http://docs.oasis-open.org/wsfed/privacy/200706/privacypolicy 3111 As well, the following element can be used to indicate the EPR to which a [WS-Transfer/WS-3112 ResourceTransfer] GET message can be sent to obtain the privacy policy: 3113 <priv:PrivacyPolicyEndpoint SupportsMex="xs:boolean" ?> 3114 ...endpoint reference value... 3115 </priv:PrivacyPolicyEndpoint</pre> 3116 This element is an endpoint-reference as described in [WS-Addressing]. A [WS-Transfer/WS-3117 ResourceTransfer] GET message can be sent to it to obtain the previously defined privacy policy dialect. 3118 If the SupportsMex attribute is true (the default is false), then a [WS-MetadataExchange] request can be directed at the endpoint. 3119 3120 Note that no specific privacy policy form is mandated so requestors must inspect the contents of the returned privacy policy (or policies) to determine if they can process it (them). The privacy policy could be 3121 3122 a complete privacy policy document, a privacy policy document that references other privacy policies, or 3123 even a compact form of a privacy policy. The form of these documents is outside the scope of this 3124 document. 3125 Alternatively, HTTP GET targets can be specified by including a URL with the following federated 3126 metadata statement:

3128

13Web (Passive) Requestors

- This specification defines a model and set of messages for brokering trust and federation of identity and 3130
- 3131 authentication information across different trust realms and protocols. This section describes how this
- 3132 Federations model is applied to Web requestors such as Web browsers that cannot directly make Web
- 3133 Service requests.

3129

3134

3143

13.1 Approach

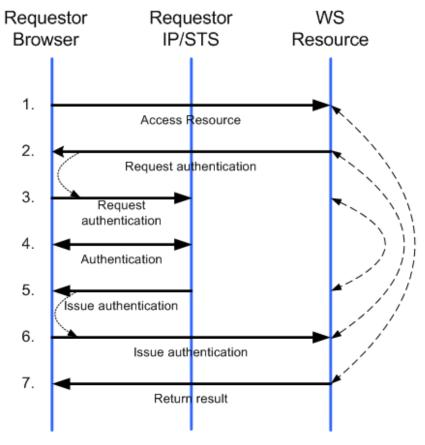
- 3135 The federation model previously described builds on the foundation established by [WS-Security] and
- 3136 [WS-Trust]. Typical Web client requestors cannot perform the message security and token request
- 3137 operations defined in these specifications. Consequently, this section describes the mechanisms for
- 3138 requesting, exchanging, and issuing security tokens within the context of a Web requestor.
- 3139 Web requestors use different but philosophically compatible message exchanges. For example, the
- 3140 resource might act as its own Security Token Service (STS) and not use a separate service (or even URI)
- 3141 thereby eliminating some steps. It is expected that subsequent profiles can be defined to extend the Web
- 3142 mechanisms to include additional exchange patterns.

13.1.1 Sign-On

- 3144 The primary issue for Web browsers is that there is no easy way to directly issue SOAP requests.
- 3145 Consequently, the processing MUST be performed within the confines of the base HTTP 1.1 functionality
- 3146 (GET, POST, redirects, and cookies) and conform as closely as possible to the WS-Trust protocols for
- 3147 token acquisition.
- 3148 At a high-level, requestors are associated with an Identity Provider (IP) or Security Token Service (STS)
- 3149 where they authenticate themselves. At the time/point of initial authentication an artifact/cookie MAY be
- 3150 created for the requestor at their Identity Provider so that every request for a resource doesn't require
- 3151 requestor intervention. At other times, authentication at each request is the desired behavior.
- 3152 In the Web approach, there is a common pattern used when communicating with an IP/STS. In the first
- 3153 step, the requestor accesses the resource; the requestor is then redirected to an IP/STS if no token or
- 3154 cookie is supplied on the request. The requestor may MAY be redirected to a local IP/STS operated by
- 3155 the resource provider. If it has not cached data indicating that the requestor has already been
- 3156 authenticated, a second redirection to the requestor's IP/STS will be performed. This redirection process
- 3157 MAY require prompting the user to determine the requestor's home realm. The IP/STS in the requestor's
- 3158 home realm generates a security token for use by the federated party. This token MAY be consumed
- 3159 directly by the resource, or it MAY be exchanged at the resource's IP/STS for a token consumable by the
- 3160 resource. In some cases the requestor's IP/STS has the requisite information cached to be able to issue
- 3161 a token, in other cases it must prompt the user. Note that the resource's IP/STS can be omitted if the
- 3162 resource is willing to consume the requestor's token directly.
- 3163 The figure below illustrates an example flow where there is no resource IP/STS. As depicted, all
- 3164 communication occurs with the standard HTTP GET and POST methods, using redirects (steps 2→3 and
- 3165 5→6) to automate the communication. Note that when returning non-URL content a POST is REQUIRED
- 3166 (e.g. in step 6) if a result reference is not used. In step 2 the resource MAY act as its own IP/STS so
- 3167 communication with an additional service isn't required. Note that step 3 depicts the resource redirecting
- 3168 directly to the requestor's IP/STS. As previously discussed, this could redirect to an IP/STS for the
- 3169 resource (or any number of chained IP/STS services). It might also redirect to a home realm discovery

3170 service.

It should be noted that in step 4, the authentication protocol employed MAY be implementation-dependent.



13.1.2 Sign-Out

For Web browsers, sign-out can be initiated by selecting the sign-out URL at a resource. In doing so, the browser will ultimately be redirected to the requestor's IP/STS indicating sign-out. Note that the browser MAY be first redirected to the resource's IP/STS and then to the requestor's IP/STS. Note that if multiple IP/STS services are used, and unaware of each other, multiple sign-outs MAY be required.

Figure 25: Sample Browser Sign-On

The requestor's IP/STS SHOULD keep track of the realms to which it has issued tokens where cleanup may be required – specifically the IP/STS for the realms (or resources if different). When the sign-out is received at the requestor's IP/STS, it SHOULD initiate clean-up (e.g. issuing HTTP GET requests against the tracked realms indicating a sign-out cleanup is in effect or it can use the sign-out mechanism previously discussed). The exact mechanism by which this occurs is up to the IP/STS and is policy-driven. The only requirement is that a sign-out cleanup be performed at the IP/STS so that subsequent requests to the IP/STS don't use cached data.

As described in section 4.2, there are two possible flows for these messages. They could be effectively chained through all the STSs involved in the session by successively redirecting the browser between each resource IP/STS and the requestor's IP/STS. Or the requestor's IP/STS can send sign-out messages to all the other STSs in parallel. The chained (sequential) approach has been found to be fragile in practice. If a resource IP/STS fails to redirect the user after cleaning up local state, or the network partitions, the sign-out notification will not reach all the resource IP/STSs involved. For this reason, compliant implementations SHOULD employ the parallel approach.

When a sign-out clean-up GET is received at a realm, the realm SHOULD clean-up any cached information and delete any associated artifacts/cookies. If requested, on completion the requestor is redirected back to requestor's IP/STS.

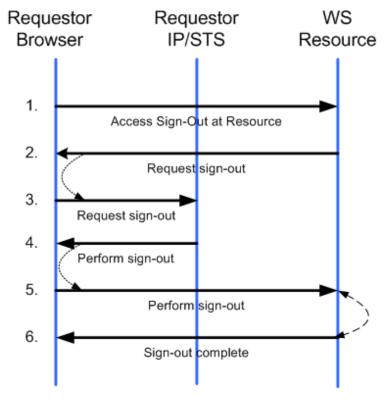


Figure 26: Sample Browser Sign-Out

The figure above illustrates this process where a resource-specific IP/STS doesn't exist. The mechanism illustrated use redirection in steps 2 and 4 (optional) and the general *correlation* of messages to chain the sign-out. As previously noted there could be a resource-specific IP/STS which handles local chaining or notification.

It should be noted that as a result of the single sign-out request (steps 5 and 6), an IP/STS MAY send sign-out messages as described in this specification.

13.1.3 Attributes

At a high-level, attribute processing uses the same mechanisms defined for security token service requests and responses. That is, redirection is used to issue requests to attribute services and subsequent redirection returns the results of the attribute operations. All communication occurs with the standard HTTP 1.1 GET and POST methods using redirects to automate the communication as shown in the example below.

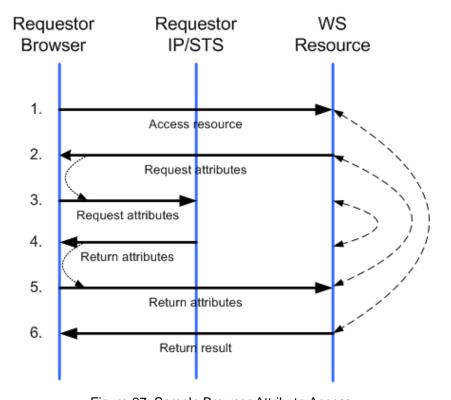
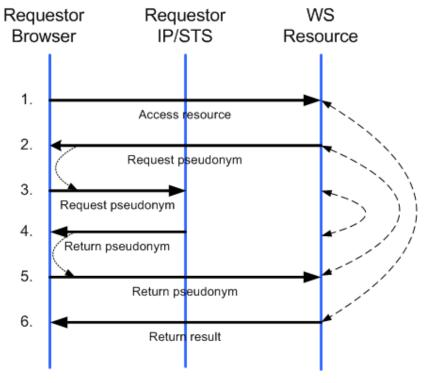


Figure 27: Sample Browser Attribute Access

The figure above illustrates this process including calling out the redirection in steps 2 and 4 and the general *correlation* of messages for an attribute scenario where there is no resource-specific IP/STS. As well, it should be noted that as a result of step 3 the IP/STS MAY prompt the user for approval before proceeding to step 4.

13.1.4 Pseudonyms

At a high-level, pseudonym processing uses the same mechanisms defined for attribute and security token service requests. That is, redirection is used to issue requests to pseudonym services and subsequent redirection returns the results of the pseudonym operations. All communication occurs with the standard HTTP GET and POST methods using redirects to automate the communication as in the example below.



3223

3224

3225

3226

3227 3228

3229

3230

3231

3232

3233

3234

3235

3236

3237

3238 3239

3240

Figure 28: Sample Browser Pseudonym Access

The figure above illustrates this process including calling out the redirection in steps 2 and 4 and the general *correlation* of messages for an attribute scenario where there is no resource-specific IP/STS.

13.1.5 Artifacts/Cookies

In order to prevent requestor interaction on every request for security token, artifacts/cookies can be used by SSO implementations as they are used today to cache state and/or authentication information or issued tokens. However implementations MAY omit this caching if the desired behavior is to authenticate on every request. As noted in the Security Consideration section later in this document, there are security issues when using cookies.

There are no restrictions placed on artifacts/cookie formats – they are up to each service to determine. However, it is RECOMMENDED artifacts/cookies be encrypted or computationally hard to compromise.

13.1.6 Bearer Tokens and Token References

In cases where bearer tokens or references to tokens are passed it is strongly RECOMMENDED that the messages use transport security in order to prevent attack.

13.1.7 Freshness

In cases where a resource requires specific authentication freshness, they can specify requirements in their IP/STS requests, as described in the following section (see 13.2.2).

13.2 HTTP Protocol Syntax

This section describes the syntax of the protocols used by Web requestors. This protocol typically uses the redirection facilities of HTTP 1.1. This happens using a standard HTTP 302 error code for redirects (as illustrated below) and HTTP POST to push the forms:

```
3245
3246
HTTP/1.1 302 Found
Location: url?parameters
```

The exact parameters and form fields are described in detail in the sub-sections that follow the detailed example.

In the descriptions below, some mechanisms are OPTIONAL meaning they MAY be supported. Within a mechanism, certain parameters MUST be specified while others, noted using square brackets, are OPTIONAL and MAY (or might not) be present.

13.2.1 Parameters

All HTTP 1.1 methods (both GET and POST) used in the redirection protocol allow query string parameters as illustrated below:

```
3255 GET url?parameters
3256 POST url?parameters
```

The GET and POST requests have required parameters and may have optional parameters depending on the operation being performed. For GET requests, these parameters are specified in the query string; for POST requests, these parameters are specified in the POST body (using the standard encoding rules for POST). The query string parameters of a POST request SHOULD be for extensibility only, and MAY be ignored by an implementation that is otherwise compliant with this specification.

3262 The following describes the parameters used for messages in this profile:

```
3263
            wa=string
3264
            [wreply=URL]
3265
            [wres=URL]
3266
            [wctx=string]
3267
            [wp=URI]
3268
            [wct=timestring]
3269
            [wfed=string]
3270
            [wencoding=string]
```

3271 wa

3272

3273 3274

3275

3277

3278

3279

3284

3285

3241

3252 3253

3254

3257

3258

3259

3260

3261

This REQUIRED parameter specifies the action to be performed. By including the action, URIs can be overloaded to perform multiple functions. For sign-in, this string MUST be "wsignin1.0". Note that this serves roughly the same purpose as the WS-Addressing Action header for the WS-Trust SOAP RST messages.

3276 wreply

This OPTIONAL parameter is the URL to which responses are directed. Note that this serves roughly the same purpose as the WS-Addressing <wsa:ReplyTo> header for the WS-Trust SOAP RST messages.

3280 wres

This OPTIONAL parameter is the URL for the resource accessed. This is a legacy parameter which isn't typically used. The *wtrealm* parameter is typically used instead.

3283 wctx

This OPTIONAL parameter is an opaque context value that MUST be returned with the issued token if it is passed in the request. Note that this serves roughly the same purpose as the WS-

3286 Trust SOAP RST @Context attribute. In order not to exceed URI length limitations, the value of this parameter should be as small as possible. 3287 3288 wp 3289 This OPTIONAL parameter is the URL for the policy which can be obtained using an HTTP GET 3290 and identifies the policy to be used related to the action specified in "wa", but MAY have a 3291 broader scope than just the "wa". Refer to WS-Policy and WS-Trust for details on policy and 3292 trust. This attribute is only used to reference policy documents. Note that this serves roughly the 3293 same purpose as the Policy element in the WS-Trust SOAP RST messages. 3294 wct 3295 This OPTIONAL parameter indicates the current time at the sender for ensuring freshness. This parameter is the string encoding of time using the XML Schema datetime time using UTC 3296 notation. Note that this serves roughly the same purpose as the WS-Security Timestamp 3297 3298 elements in the Security headers of the SOAP RST messages. 3299 wfed 3300 This OPTIONAL parameter indicates the federation context in which the request is made. This is 3301 equivalent to the FederationId parameter in the RST message. 3302 wencoding 3303 This OPTIONAL parameter indicates the encoding style to be used for XML parameter content. If not specified the default behavior is to use standard URL encoding rules. This specification only 3304 defines one other alternative, base64url as defined in section 5 of IRFC 46481, Support for 3305 alternate encodings is expressed by assertions under the WebBinding assertion defined in this 3306 specification. 3307 3308 Note that any values specified in parameters are subject to encoding as specified in the HTTP 1.1 3309 specification. 3310 When an HTTP POST is used, any of the query strings can be specified in the form contents using the same name. Note that in this profile form values take precedence over URL parameters. 3311 3312 Parameterization is extensible so that cooperating parties can exchange additional information in 3313 parameters based on agreements or policy. 13.2.2 Requesting Security Tokens 3314 3315 The HTTP requests to an Identity Provider or security token service use a common syntax based on 3316 HTTP forms. Requests typically arrive using the HTTP GET method as illustrated below but MAY be 3317 issued using a POST method: 3318 GET resourceSTS?parameters HTTP/1.1 3319 POST resourceSTS?parameters HTTP/1.1 3320 The parameters described in the previous section (wa, wreply, wres, wctx, wp, wct) apply to the token 3321 request. The additional parameters described below also apply. Note that any values specified in forms 3322 are subject to encoding as described in the HTTP 1.1 specification. 3323 The following describes the additional parameters used for a token request: 3324 wtrealm=string

This REQUIRED parameter is the URI of the requesting realm. The wtrealm SHOULD be the security realm of the resource in which nobody (except the resource or authorized delegates) can

ws-federation-1.2-spec-os 22 May 2009

[wfresh=freshness]

[wauth=uri]

[wreq=xml]

wtrealm

3325

3326

3327

3328

3329

3330

3331 control URLs. Note that this serves roughly the same purpose as the AppliesTo element in the 3332 WS-Trust SOAP RST messages. 3333 wfresh 3334 This OPTIONAL parameter indicates the freshness requirements. If specified, this indicates the 3335 desired maximum age of authentication specified in minutes. An IP/STS SHOULD NOT issue a 3336 token with a longer lifetime. If specified as "0" it indicates a request for the IP/STS to re-prompt the user for authentication before issuing the token. Note that this serves roughly the same 3337 3338 purpose as the Freshness element in the WS-Trust SOAP RST messages. 3339 wauth 3340 This OPTIONAL parameter indicates the REQUIRED authentication level. Note that this 3341 parameter uses the same URIs and is equivalent to the wst: AuthenticationType element in 3342 the WS-Trust SOAP RST messages. 3343 wreq 3344 This OPTIONAL parameter specifies a token request using either a <wst:RequestSecurityToken> element or a full request message as described in WS-Trust. 3345 3346 If this parameter is not specified, it is assumed that the responding service knows the correct type of token to return. Note that this can contain the same RST payload as used in WS-Trust RST 3347 3348 messages. 3349 To complete the protocol for requesting a token, it is necessary to redirect the Web requestor from the 3350 resource, or its local IP/STS, to the requestor's IP/STS. Determining the location of this IP/STS is 3351 frequently referred to as Home Realm Discovery; that is, determining the realm which manages the 3352 requestor's identity and thus where its IP/STS is located. This frequently involves interaction with the 3353 user (see section 13.5 for additional discussion). There are situations – particularly when users only 3354 access resources via portals and never directly via bookmarked URLs - when it can be advantageous to 3355 include the requestor's home realm in the request to avoid the requirement for human interaction. The following parameter MAY be specified for this purpose. 3356 3357 [whr=string] 3358 whr 3359 This OPTIONAL parameter indicates the account partner realm of the client. This parameter is used to indicate the IP/STS address for the requestor. This may be specified directly as a URL or 3360 3361 indirectly as an identifier (e.g. urn: or uuid:). In the case of an identifier the recipient is expected 3362 to know how to translate this (or get it translated) to a URL. When the whr parameter is used, the 3363 resource, or its local IP/STS, typically removes the parameter and writes a cookie to the client 3364 browser to remember this setting for future requests. Then, the request proceeds in the same way as if it had not been provided. Note that this serves roughly the same purpose as federation 3365 3366 metadata for discovering IP/STS locations previously discussed. 3367 In the event that the XML request cannot be passed in the form (due to size or other considerations), the 3368 following parameter MAY be specified and the form made available by reference: 3369 wreaptr=url 3370 wreaptr 3371 This OPTIONAL parameter specifies a URL for where to find the request expressed as a 3372 <wst:RequestSecurityToken> element. Note that this does not have a WS-Trust parallel. 3373 The wregptr parameter MUST NOT be included in a token request if wreg is present.

ws-federation-1.2-spec-os 22 May 2009

When using wregptr it is strongly RECOMMENDED that the provider of the wregptr data authenticate the

data to the consumer (relying party) in some way and that the provider authenticate consumers

3374

3375

- requesting the wreqptr data. If the wreqptr data is sensitive the provider SHOULD consider ensuring confidentiality of the data transfer.
- The RST is logically constructed to process the request. If one is specified (either directly via wreq or
- 3379 indirectly via wreqptr) it is the authoritative source for parameter information. That is, parameters outside
- of the RST (e.g. wfresh, wtrealm, ...) are used to construct an RST if the RST is not present or if the
- 3381 corresponding RST values are not present.

3382

3383

3384

3385

3386

3387

3388

3389

3390

3391

3392

3393

3394

3395

3396

3397

3398

3399

3400

3401 3402

3403

3404

3405

3406

3407

3408

3409

3410

3411 3412

3413

3414

3415

13.2.3 Returning Security Tokens

Security tokens are returned by passing an HTTP form. To return the tokens, this profile embeds a <wst:RequestSecurityTokenResponse> element as specified in [WS-Trust].

```
POST resourceURI?parameters HTTP/1.1
GET resourceURI?parameters HTTP/1.1
```

In many cases the IP/STS to whom the request is being made, will prompt the requestor for information or for confirmation of the receipt of the token. As a result, the IP/STS can return an HTTP form to the requestor who then submits the form using an HTTP POST method. This allows the IP/STS to return security token request responses in the body rather than embedded in the limited URL query string. However, in some circumstances interaction with the requestor may not be required (e.g. cached information). In these circumstances the IP/STS have several options:

- 1. Use a form anyway to confirm the action
- 2. Return a form with script to automate and instructions for the requestor in the event that scripting has been disabled
- 3. Use HTTP GET and return a pointer to the token request response (unless it is small enough to fit inside the query string)

This specification RECOMMENDS using the POST method as the GET method requires additional state to be maintained and complicates the cleanup process whereas the POST method carries the state inside the method.

Note that when using the POST method, any values specified in parameters are subject to encoding as described in the HTTP 1.1 specification. The standard parameters apply to returning tokens as do the following additional form parameters:

```
wresult=xml
[wctx=string]
```

wresult

This REQUIRED parameter specifies the result of the token issuance. This can take the form of the <wst:RequestSecurityTokenResponse> element or

<wst:RequestSecurityTokenResponseCollection> element, a SOAP security token
request response (that is, a <S:Envelope>) as detailed in WS-Trust, or a SOAP <S:Fault>
element. This carries the same content as a WS-Trust RSTR element (or even the actual SOAP
Envelope containing the RSTR element).

wctx

This OPTIONAL parameter specifies the context information (if any) passed in with the request and typically represents context from the original request.

3416 In the event that the token/result cannot be passed in the form, the following parameter MAY be specified:

```
3417 wresultptr=url
```

3418 wresultptr

3419 3420 3421	This parameter specifies a URL to which an HTTP GET can be issued. The result is a document of type text/xml that contains the issuance result. This can either be the <pre><wst:requestsecuritytokenresponse> element</wst:requestsecuritytokenresponse></pre> , the
3422 3423 3424 3425	<pre><wst:requestsecuritytokenresponsecollection> element, a SOAP response, or a SOAP <s:fault> element. Note that this serves roughly the same purpose as the WS- ReferenceToken mechanism previously discussed (although this is used for the full response not just the token).</s:fault></wst:requestsecuritytokenresponsecollection></pre>
3426	13.2.4 Sign-Out Request Syntax
3427 3428	This section describes how sign-out requests are formed and redirected by Web requestors. For modularity, it should be noted that support for sign-out is OPTIONAL.
3429	Sign-out can be initiated by a client at one of four points in the system:
3430	A Relying Party application server
3431	2. A Relying Party STS
3432	An application server local to the Identity Provider
3433	4. The Identity Provider STS
3434 3435 3436 3437 3438	For the first three use cases, the requestor's client must be redirected to the Identity Provider STS where the current session originated. This STS is required to send clean-up messages to all Relying Party STSs and any local applications for which the IP STS has issued security tokens for the requestor's current session. How the STS tracks this state for the requestor is implementation specific and outside the scope of this specification.
3439 3440 3441 3442	As can be seen, for passive requestors the sign-out process is divided into two separate phases, referred to as sign-out and clean-up. Two different messages are used to ensure that all components of the system understand which phase is in effect to ensure that the requestor's sign-out request is processed correctly.
3443	13.2.4.1 Sign-out Message Syntax
3444	
3445 3446	The following describes the parameters used for the sign-out request (note that this parallels the sign-out SOAP message previously discussed):
3447 3448	wa=string wreply=URL
3449	wa
3450 3451	This REQUIRED parameter specifies the action to be performed. By including the action, URIs can be overloaded to perform multiple functions. For sign-out, this string MUST be "wsignout1.0".
3452	
3453	wreply
3454 3455 3456	This OPTIONAL parameter specifies the URL to return to once clean-up (sign-out) is complete. If this parameter is not specified, then after cleanup the GET completes by returning any realm-specific data such as a string indicating cleanup is complete for the realm.
3457	13.2.4.2 Clean-up Message Syntax

ws-federation-1.2-spec-os 22 May 2009

The following describes the parameters used for the clean-up phase of a sign-out

3458 3459

request:

3461 wreply=URL 3462 wa 3463 This required parameter specifies the action to be performed. By including the action, URIs can 3464 be overloaded to perform multiple functions. For the clean-up phase of a sign-out request, this 3465 string MUST be "wsignoutcleanup1.0". 3466 wreply 3467 This optional parameter specifies the URL to return to once clean-up is complete. If this 3468 parameter is not specified, then after cleanup the GET MAY complete by returning any realm-3469 specific data such as a string indicating cleanup is complete for the realm. 3470 3471 13.2.5 Attribute Request Syntax 3472 This section describes how attribute requests are formed and redirected by Web requestors. For 3473 modularity, it should be noted that support for attributes is OPTIONAL. Additionally it should be noted 3474 that security considerations may apply. While the structure described here MAY be used with an attribute 3475 service supporting Web clients, the actual attribute request and response XML syntax is undefined and 3476 specific to the attribute store. 3477 The following describes the valid parameters used within attributes requests: 3478 wa=string 3479 [wreply=URL] 3480 [wtrealm=URL] 3481 wattr=xml-attribute-request 3482 wattrptr=URL 3483 wresult=xml-result 3484 wresultptr-URL 3485 wa 3486 This REQUIRED parameter specifies the action to be performed. By including the action, URIs 3487 can be overloaded to perform multiple functions. For attribute requests, this string MUST be 3488 "wattr1.0". 3489 wreply 3490 This OPTIONAL parameter specifies the URL to return to when the attribute result is complete. 3491 wattr 3492 This OPTIONAL parameter specifies the attribute request. The syntax is specific to the attribute 3493 store being used and is not mandated by this specification. This attribute is only present on the 3494 request. 3495 wattrptr 3496 This OPTIONAL parameter specifies URL where the request can be obtained. 3497 wresult 3498 This OPTIONAL parameter specifies the result as defined by the attribute store and is not 3499 mandated by this specification. This attribute is only present on the responses. 3500 wresultptr

ws-federation-1.2-spec-os 22 May 2009

This OPTIONAL parameter specifies URL where the result can be obtained.

3460

3501

wa=string

13.2.6 Pseudonym Request Syntax

This section describes how pseudonym requests are formed and redirected by Web requestors. For modularity, it should be noted that support for pseudonyms is also OPTIONAL. As well, it should be noted that security considerations may apply.

The following describes the valid parameters used within pseudonym requests (note that this parallels the pseudonym messages previously discussed):

```
3508
wa=string
[wreply=URL]
3510
[wtrealm=URL]
3511
wpseudo=xml-pseudonym-request
3512
wpseudoptr=URL
3513
wresult=xml-result
wresultptr=URL
```

3515 wa

3516

3517

3518

3523

3524

3525

3527

3529

3530

3532

3533

3534

3502

3506

3507

This REQUIRED parameter specifies the action to be performed. By including the action, URIs can be overloaded to perform multiple functions. For pseudonym requests, this string MUST be "wpseudo1.0".

3519 wreply

This OPTIONAL parameter specifies the URL to return to when the pseudonym result is complete.

3522 wpseudo

This OPTIONAL parameter specifies the pseudonym request and either contains a SOAP envelope or a pseudonym request, such as a WS-Transfer/WS-ResourceTransfer <Get>. This attribute is only present on the request.

3526 wpseudoptr

This OPTIONAL parameter specifies URL from which the request element can be obtained.

3528 wresult

This OPTIONAL parameter specifies the result as either a SOAP envelope or a pseudonym response. This attribute is only present on the responses.

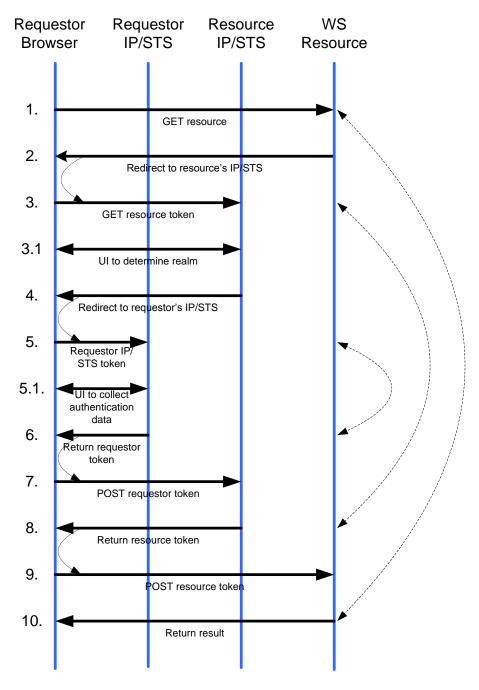
3531 wresultptr

This optional OPTIONAL parameter specifies URL from which the result element can be obtained.

13.3 Detailed Example of Web Requester Syntax

This section provides a detailed example of the protocol defined in this specification. The exact flow for Web sign-in scenarios can vary significantly; however, the following diagram and description depict a *common* or basic sequence of events.

In this scenario, the user at a requestor browser is attempting to access a resource which requires security authentication to be validated by the resource's security token service. In this example there is a resource-specific IP/STS.



3541 3542

3543

3544

3545 3546

3547

3548 3549

3550

Figure 29: Details Sample Browser Sign-In

Simple Scenario:

This scenario depicts an initial federated flow. Note that subsequent flows from the requestor to the resource realm MAY be optimized. The steps below describe the above interaction diagram. Appendix III provides a set of sample HTTP messages for these steps.

Step 1: The requestor browser accesses a resource, typically using the HTTP GET method.

Step 2: At the resource, the requestor's request is redirected to the IP/STS associated with the target resource. The redirected URL MAY contain additional information reflecting agreements which the resource and its IP/STS have established; however, this (redirection target) URL MUST be used

- 3551 throughout the protocol as the URL for the resource's IP/STS. Typically, this occurs using a standard
- 3552 HTTP 302 error code. (Alternatively, the request for the token MAY be done using a HTTP POST method
- 3553 described in step 6).
- 3554 It is RECOMMENDED that the resource STS provide confidentiality (e.g. using encryption or HTTP/S) of
- 3555 the information.
- 3556 Step 3: Upon receipt of the redirection, the IP/STS must determine the requestor realm. This requestor
- realm MAY be cached in an artifact/cookie from an earlier exchange, it MAY be known to or fixed by the
- resource, or the requestor MAY be prompted to enter or select their realm (step 3.1).
- 3559 **Step 3.1**: This is an OPTIONAL step. If the resource IP/STS cannot determine the requestor's realm,
- 3560 then the IP/STS MAY prompt the requestor for realm information.
- **Step 4**: The resource IP/STS redirects to the requestor's IP/STS in order to validate the requestor.
- 3562 Typically, this is done using a HTTP 302 redirect.
- 3563 As in step 2, additional information MAY be passed to reflect the agreement between the two IP/STS's,
- and this request for the token MAY be done using a POST method (see syntax for details).
- 3565 The requestor IP/STS SHOULD provide information confidentiality or use HTTP/S or some other
- 3566 transport-level security mechanism.
- 3567 **Step 5**: The requestor's IP/STS now authenticates the requestor to establish a sign in.
- 3568 **Step 5.1**: Validation of the requestor MAY involve displaying some UI in this OPTIONAL step.
- 3569 Step 6: Once requestor information has been successfully validated, a security token response (RSTR) is
- 3570 formatted and sent to the resource IP/STS.
- 3571 Processing continues at the resource IP/STS via a redirect.
- 3572 While an IP/STS MAY choose to return a pointer to token information using wresultptr, it is
- 3573 RECOMMENDED that, whenever possible to return the security token (RSTR) using a POST method to
- 3574 reduce the number of overall messages. This MAY be done using requestor-side scripting. The exact
- 3575 syntax is described in Appendix I.
- 3576 **Step 7**: Resource's IP/STS receives and validates the requestor's security token (RSTR).
- 3577 Step 8: The resource's IP/STS performs a federated authentication/authorization check (validation
- 3578 against policy). After a successful check, the resource's IP/STS can issue a security token for the
- 3579 resource. The resource IP/STS redirects to the resource.
- 3580 It should be noted that the OPTIONAL wctx parameter specifies the opaque context information (if any)
- 3581 passed in with the original request and is echoed back here. This mechanism is an optional way for the
- 3582 IP/STS to have state returned to it.
- 3583 At this point the resource's IP/STS MAY choose to set an artifact/cookie to indicate the sign-in state of the
- requestor (which likely includes the requestor's realm).
- 3585 Step 9: The resource receives the security token (RSTR) from the resource IP/STS. On successful
- 3586 validation the resource processes the request (per policy).
- 3587 The security token SHOULD be passed using an HTML POST using the syntax previously described.
- 3588 **Step 10**: The resource MAY establish a artifact/cookie indicating the sign-in state of the requestor when it
- 3589 returns the result of the resource request.

3591 Optimized Scenario:

3590

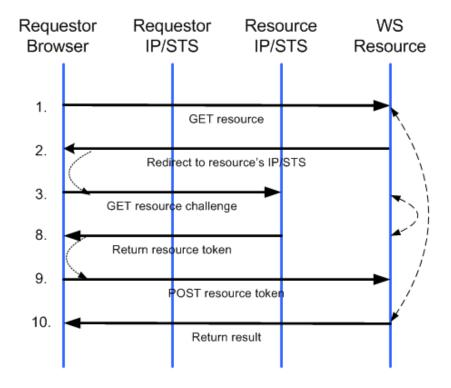


Figure 30: Optimized Sample Browser Sign-In

This scenario assumes that an initial federated flow has occurred. Note that many legs of the initial flow MAY be eliminated due to the presence of artifacts/cookies. For readability, the similar steps are numbered consistently with the previous non-optimized example.

Step 1: The requestor browser accesses a resource, typically using the HTTP GET method.

Step 2: At the resource, the requestor's request is redirected to the IP/STS associated with the target resource. The redirected URL MAY contain additional information reflecting agreements which the resource and its IP/STS have established; however, this (redirection target) URL MUST be used throughout the protocol as the URL for the resource's IP/STS. Typically, this occurs using a standard HTTP 302 error code. (Alternatively, the request for the token MAY be done using a HTTP POST method described in step 6).

It is RECOMMENDED that the resource STS provide confidentiality (e.g. using encryption or HTTP/S) of the information.

Step 3: Upon receipt of the redirection, the IP/STS must determine the requestor realm. This requestor realm could be cached in an artifact/cookie from an earlier exchange, it could be known to or fixed by the resource, or the requestor MAY be prompted to enter or select their realm (step 3.1).

Step 8: The resource's IP/STS performs a federated authentication/authorization check (validation against policy). After a successful check, the resource's IP/STS can issue a security token for the resource. The resource IP/STS redirects to the resource.

It should be noted that the OPTIONAL wctx parameter specifies the opaque context information (if any) passed in with the original request and is echoed back here. This mechanism is an optional way for the IP/STS to have state returned to it.

At this point the resource's IP/STS MAY choose to set an artifact/cookie to indicate the sign-in state of the requestor (which likely includes the requestor's realm).

- 3617 **Step 9**: The resource receives the security token (RSTR) from the resource IP/STS. On successful validation the resource processes the request (per policy).
- 3619 The security token SHOULD be passed using an HTML POST using the syntax previously described.
- **Step 10**: The resource MAY establish a artifact/cookie indicating the sign-in state of the requestor when it returns the result of the resource request.

13.4 Request and Result References

- The previous example illustrates a common form of messaging when passing WS-Trust messages via a simple Web browser. However, in some scenarios it is undesirable to use POST messages and carry the
- full details within the messages (e.g. when redirecting through wireless or mobile devices). In such cases
- requests and responses can be referenced via a URL and all messages passed as part of the query
- 3627 strings (or inside small POSTs).

3622

- 3628 Request references are specified via wreaptr and typically specify a <wst:RequestSecurityToken>
- 3629 element that can be obtained by issuing a HTTP GET against the specified URL. Response references
- 3630 are specified via wresultptr and typically specify a <wst:RequestSecurityTokenResponse> or
- 3631 <wst:RequestSecurityTokenResponseCollection> element that can be obtained by issuing a
- 3632 HTTP GET against the specified URL.
- 3633 This section provides a detailed example of the use of references with the protocol defined in this
- specification. The exact flow for Web sign-in scenarios can vary significantly; however, the following
- 3635 diagram and description depict a common or basic sequence of events. Note that this example only
- 3636 illustrates result reference not request references and makes use of a resource-specific IP/STS.
- 3637 In this scenario, the user at a requestor browser is attempting to access a resource which requires
- 3638 security authentication to be validated by the resource's security token service.

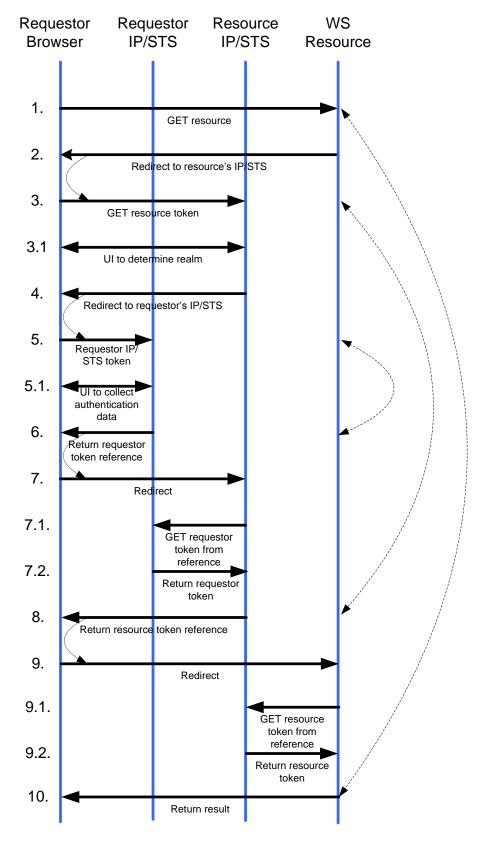


Figure 31: Sample Browser Sign-In with Request and Result References

- **Step 1**: The requestor browser accesses a resource, typically using the HTTP GET method.
- 3642 **Step 2**: At the resource, the requestor's request is redirected to the IP/STS associated with the target
- 3643 resource. The redirected URL MAY contain additional information reflecting agreements which the
- resource and its IP/STS have established; however, this (redirection target) URL MUST be used
- throughout the protocol as the URL for the resource's IP/STS. Typically, this occurs using a standard
- 3646 HTTP 302 error code. (Alternatively, the request for the token MAY be done using a HTTP POST method
- 3647 described in step 6).
- 3648 It is RECOMMENDED that the resource STS provide confidentiality (e.g. using encryption or HTTP/S) of
- 3649 the information.
- 3650 **Step 3**: Upon receipt of the redirection, the IP/STS must determine the requestor realm. This requestor
- realm could be cached in an artifact/cookie from an earlier exchange, it could be known to or fixed by the
- resource, or the requestor MAY be prompted to enter or select their realm (step 3.1).
- 3653 Step 3.1: This is an OPTIONAL step. If the resource IP/STS cannot determine the requestor's realm,
- then the IP/STS MAY prompt the requestor for realm information.
- 3655 **Step 4**: The resource IP/STS redirects to the requestor's IP/STS in order to validate the requestor.
- 3656 Typically, this is done using a HTTP 302 redirect.
- 3657 As in step 2, additional information MAY be passed to reflect the agreement between the two IP/STS's,
- and this request for the token MAY be done using a POST method (see syntax for details).
- 3659 The requestor IP/STS SHOULD provide information confidentiality or use HTTP/S or some other
- 3660 transport-level security mechanism.
- 3661 **Step 5**: The requestor's IP/STS now authenticates the requestor to establish a sign in.
- 3662 **Step 5.1**: Validation of the requestor MAY involve displaying some UI in this OPTIONAL step.
- 3663 Step 6: Once requestor information has been successfully validated, a security token response (RSTR) is
- 3664 formatted and sent to the resource IP/STS.
- 3665 Processing continues at the resource IP/STS via a redirect.
- 3666 **Step 7**: Resource's IP/STS receives and validates the requestor's security token (RSTR).
- 3667 Step 7.1: The Resource IP/STS issues a GET to the Requestor IP/STS to obtain the actual RSTR.
- 3668 **Step 7.2**: The Requestor IP/STS responds to the GET and returns the actual RSTR.
- 3669 **Step 8**: The resource's IP/STS performs a federated authentication/authorization check (validation
- 3670 against policy). After a successful check, the resource's IP/STS can issue a security token for the
- 3671 resource. The resource IP/STS redirects to the resource.
- 3672 It should be noted that the OPTIONAL wctx parameter specifies the opaque context information (if any)
- passed in with the original request and is echoed back here. This mechanism is an optional way for the
- 3674 IP/STS to have state returned to it.
- 3675 At this point the resource's IP/STS MAY choose to set an artifact/cookie to indicate the sign-in state of the
- 3676 requestor (which likely includes the requestor's realm).
- 3677 Step 9: The resource receives the security token (RSTR) from the resource IP/STS. On successful
- 3678 validation the resource processes the request (per policy).
- 3679 The security token SHOULD be passed using an HTML POST using the syntax previously described.
- 3680 **Step 9.1**: The Resource issues a GET to the Resource IP/STS to obtain the actual RSTR.
- 3681 **Step 9.2**: The Resource IP/STS responds to the GET and returns the actual RSTR.
- 3682 **Step 10**: The resource MAY establish a artifact/cookie indicating the sign-in state of the requestor when it
- 3683 returns the result of the resource request.

13.5 Home Realm Discovery

- 3685 In the protocol previously described the resource or the resource's IP/STS must determine the IP/STS for
- the requestor and re-direct to obtain an identity token. After this is done, the information can be cached in
- a cookie (or by whatever means is desired).
- There is no normative way of discovering the *home realm* of the requestor, however, the following
- 3689 mechanisms are common methods:

3684

3697

3710

3716

- Fixed The home realm is fixed or known
- Requestor IP The home realm is determined using the requestor's IP address
- *Prompt* The user is prompted (typically using a Web page)
- Discovery Service A service is used to determine the home realm
- Shared Cookie A shared cookie from a shared domain is used (out of scope)
- The first three mechanisms are well understood, the *Discovery Service* is discussed next, and the cookie mechanism is outside the scope of this document.

13.5.1 Discovery Service

- 3698 The Home Realm Discovery Service is a Web-based service that, through implementation-specific
- methods MAY be able to determine a requestor's home realm without user interaction.
- 3700 A resource or resource IP/STS MAY redirect to a discovery service to attempt to determine the home
- 3701 realm without prompting the user. The discovery service MUST redirect back to the URL specified by the
- 3702 wreply parameter. If the context parameter is specified it MUST also be specified. If the discovery
- 3703 service was able to determine the home realm, it is returned using the *whr* parameter defined in section
- 13.2.2. This parameter contains a URI which identifies the home realm of the user. This SHOULD be the
- 3705 same URI that the user's realm uses for the wtrealm parameter when it makes token requests to other
- 3706 federated partners. This value can be used to lookup the URL for the user's IP/STS for properly
- 3707 redirecting the token request.
- 3708 If the discovery service is unable to determine the home realm then the whr parameter is not specified
- and the home realm must be discovered by other means.

13.6 Minimum Requirements

- 3711 For the purposes of interoperability of federated Web Single Sign-on, this sub-section defines a subset of
- 3712 the exchanges defined in this chapter which MUST be supported by all Web-enabled requestors and
- 3713 services. Optional aspects are optional for both clients and services.
- 3714 The scenario and diagram(s) in section 13.3 illustrates the core Sign-On messages between two
- 3715 federated realms. This is the center of the interoperability subset described below.

13.6.1 Requesting Security Tokens

- 3717 The focus of these requirements is on the message exchange between the requestor IP/STS and the
- 3718 resource IP/STS. Thus, to conform to this specification, messages 1, 4, 7 & 10 MUST be supported
- 3719 (again refer to the figure and steps in section 13.3). All other message exchanges are implementation
- 3720 specific and are only provided here for guidance.
- 3721 A security token is requested via SignIn message in step 2 of the diagram. Message 3 arrives via HTTP
- 3722 GET and is protected by SSL/TLS. The parameters are encoded in a query string as specified in section
- 3723 13.2. The message will contain parameters as detailed below. Parameters enclosed in brackets are
- 3724 OPTIONAL.

3725

3726	wa=wsignin1.0
3727	wtrealm=resource realm URI
3728 3729	[wreply=Resource IP/STS Url] [wctx=anything]
3730	[wct=ISO8601 UTC]

- 3732 The REQUIRED wa field is common to all SignIn messages and is fixed.
- The REQUIRED *wtrealm* field MUST contain a URI that the *Resource IP/STS* and *Requestor IP/STS* have agreed to use to identify the realm of *Resource IP/STS* in messages to *Requestor IP/STS*.
- 3735 The OPTIONAL wreply field specifies the URL to which this message's response will be POSTed (see
- 3736 Returning Security Tokens).
- 3737 The OPTIONAL wctx field is provided for Resource IP/STS's use and MUST be returned by Requestor
- 3738 *IP/STS* unchanged.
- 3739 The OPTIONAL wct field, if present, MUST contain the current time in UTC using the ISO8601 format
- 3740 (e.g. "2003-04-30T22:47:20Z"). This field MAY not be available if the requestor is coming via a portal link.
- 3741 Individual implementations of *Requestor IP/STS* MAY require this field to be present.
- Other options MAY be specified but are not required to be supported.

13.6.2 Returning Security Tokens

A security token is returned in response to successful Web SignIn messages, as described in the example protocol message flow in section 13.3. Security tokens are returned to the requestor and SHOULD be transmitted to a Resource Provider via HTTP POST and be protected by SSL/TLS, as depicted in steps 6-7 and 9-10 of figure 29. Optionally, the token MAY be returned using the *wresultptr* parameter. Encoding of the parameters in the POST body MUST be supported. The parameters to the message MAY be encoded in the query string if *wresultptr* is being used. The message will contain parameters as detailed below. Parameters enclosed in brackets are OPTIONAL.

375037513752

3753

3754

3755

3743 3744

3745

3746

3747

3748

3749

```
wa=wsignin1.0
wresult=RequestSecurityTokenResponse
[wctx=wctx from the request]
[wresultptr=URL]
```

3756

3764

- 3757 The REQUIRED wa field is common to all SignIn messages and is fixed.
- 3758 The REQUIRED wresult field MUST contain a <wst:RequestSecurityTokenResponse> element, as 3759 detailed below.
- The OPTIONAL *wctx* field MUST be identical to the *wctx* field from the incoming SignIn message that evoked this response.
- 3762 The OPTIONAL wresultptr field provides a pointer to the resulting
- 3763 <wst:RequestSecurityTokenResponse> element, as detailed below.

13.6.3 Details of the RequestSecurityTokenResponse element

- The <wst:RequestSecurityTokenResponse> element that is included as the wresult field in the
- 3766 SignIn response MUST contain a <wst:RequestedSecurityToken> element. Support for SAML assertions MUST be provided but another token format MAY be used (depending on policy).
- 3768 The <wst:RequestSecurityTokenResponse> element MAY include a wsp:AppliesTo/
- 3769 wsa:EndpointReference/wsa:Address element that specifies the Resource Realm URI. Note that
- 3770 this data MUST be consistent with similar data present in security tokens (if any is present) for example

3771 3772	tokens are returned.
3773	13.6.4 Details of the Returned Security Token Signature
3774 3775 3776 3777 3778 3779 3780 3781	It MUST be possible to return signed security tokens, but unsecured tokens MAY be returned. Signed security tokens SHOULD contain an enveloped signature to prevent tampering but MAY use alternative methods if the security token format allows for specialized augmentation of the token. The signature SHOULD be performed over canonicalized XML [XML-C14N] (failure to do so MAY result in non-verifiable security tokens). The signature SHOULD be produced using the <i>Requestor STS</i> private key, which SHOULD correspond to either a security token included as part of the response or pre-established with the requestor. Note that in the above example the certificate is included directly in KeyInfo (via the X509Data element [WSS:X509Token]). This is the RECOMMENDED approach.
3782 3783 3784	When used, the X509SKI element contains the base64 encoded plain (i.e., non-DER-encoded) value of an X509 V.3 SubjectKeyldentifier extension. If the SubjectKeyldentifier field is not present in the certificate, the certificate itself MUST be included directly in Keylnfo (see the above example).
3785 3786	Note that typically the returned security token is unencrypted (The entire RSTR is sent over SSL3.0/TLS [HTTPS]) but it MAY be encrypted in specialized scenarios.
3787 3788 3789	Take care to include appropriate transforms in <i>Signature/Reference/Transforms</i> . For example, all SAML tokens [WSS:SAMLTokenProfile] following the rules above MUST contain the enveloped signature and EXCLUSIVE cannonicalization transforms.
3790	13.6.5 Request and Response References
3791 3792 3793 3794 3795	If the wreqptr or wresultptr parameters are supported, it MUST be possible to pass <wst:requestsecuritytoken> in the wreqptr and either <wst:requestsecuritytokenresponse> or <wst:requestsecuritytokenresponsecollection> in wresultptr. Other values MAY (but are not required) to be supported.</wst:requestsecuritytokenresponsecollection></wst:requestsecuritytokenresponse></wst:requestsecuritytoken>

14 Additional Policy Assertions

3797 This specification defines the following assertions for use with [WS-Policy] and [WS-SecurityPolicy].

14.1 RequireReferenceToken Assertion

This element represents a requirement to include a ReferenceToken (as described previously in this specification). The default version of this token is the version described in this document.

The syntax is as follows:

3796

3798

3801

3813

3818

3819

3821

3822

3824

3825

3830

3831

3809 The following describes the attributes and elements listed in the schema outlined above:

3810 /fed:RequireReferenceToken

3811 This identifies a RequireReference assertion

3812 /fed:RequireReferenceToken/sp:IncludeToken

This OPTIONAL attribute identifies the token inclusion value for this token assertion

3814 /fed:RequireReferenceToken/wsp:Policy

This OPTIONAL element identifies additional requirements for use of the fed:RequireReferenceToken assertion.

3817 /fed:RequireReferenceToken/wsp:Policy/fed:RequireReferenceToken11

This OPTIONAL element indicates that a reference token should be used as defined in this specification.

3820 /fed:RequireReferenceToken/wsp:Policy/fed:RequireReferenceToken11/@{any}

This extensibility mechanism allows attributes to be added. Use of this extensibility point MUST NOT violate or alter the semantics defined in this specification.

3823 /fed:RequireReferenceToken/wsp:Policy/fed:RequireReferenceToken11/{any}

This is an extensibility point allowing content elements to be specified. Use of this extensibility point MUST NOT alter semantic defined in this specification.

3826 /fed:RequireReferenceToken/@{any}

This extensibility mechanism allows attributes to be added . Use of this extensibility point MUST NOT violate or alter the semantics defined in this specification.

3829 /fed:RequireReferenceToken/{any}

This is an extensibility point allowing content elements to be specified. Use of this extensibility point MUST NOT alter semantic defined in this specification.

This assertion is used wherever acceptable token types are identified (e.g. within the supporting token assertions defined in WS-SecurityPolicy).

14.2 WebBinding Assertion

3834 3835

3836

3837

3838

3839

3840

3841

3842

3843 3844

3845

3846

3847

3848

3849

3850

3851

3865

3866

3867

3868

3869

3870

3872

3873

3874

3878

The WebBinding assertion is used in scenarios where requests are made of token services using a Web client and HTTP with GET, POST, and redirection as described in Section 13. Specifically, this assertion indicates that the requests use the Web client mechanism defined in this document and are protected using the means provided by a transport. This binding has several specific binding properties:

- The [TransportToken] property indicates what transport mechanism is used to protect requests and responses.
- The [AuthenticationToken] property indicates the REQUIRED token type for authentication. Note that this can be a choice of formats as it uses nested policy. Also note that this can specify fed:ReferenceToken as an option to indicate that token handles are accepted (and dereferenced).
- The [RequireSignedTokens] property indicates that tokens MUST be signed i.e. only tokens that are signed are accepted.
- The [RequireBearerTokens] property indicates that tokens MUST be bearer tokens i.,e only bearer tokens are accepted.
- The [RequireSharedCookies] property indicates if shared cookies MUST be used for home realm discovery
- The [Bas64Url] property indicates that base64url encoded xml parameter content is REQUIRED.

The syntax is as follows:

```
3852
           <fed:WebBinding ...>
3853
             <wsp:Policy>
3854
               <sp:TransportToken ...> ... </sp:TransportToken> ?
3855
               <fed:AuthenticationToken ... > ?
3856
                 <wsp:Policy> ... </wsp:Policy>
3857
                 <fed:ReferenceToken ...>... </fed:ReferenceToken> ?
3858
               </fed:AuthenticationToken>
                                             <fed:RequireSignedTokens ... /> ?
3859
               <fed:RequireBearerTokens ... /> ?
3860
               <fed:RequireSharedCookies ... /> ?
3861
               <fed:Base64Url ... /> ?
3862
3863
             </wsp:Policv> ?
3864
           </fed:WebBinding>
```

The following describes the attributes and elements listed in the schema outlined above:

/fed:WebBinding

This identifies a WebBinding assertion

/fed:WebBinding/wsp:Policy

This identifies a nested wsp:Policy element that defines the behavior of the WebBinding assertion.

3871 /fed:WebBinding/wsp:Policy/sp:TransportToken

This indicates that a Transport Token as defined in [WS-SecurityPolicy] is REQUIRED

/fed:WebBinding/wsp:Policy/fed:AuthenticationToken

This indicates the REQUIRED token type for authentication.

3875 /fed:WebBinding/wsp:Policy/fed:AuthenticationToken/wsp:Policy

This indicates a nested wsp:Policy element to specify a choice of formats for the authentication token.

/fed:WebBinding/wsp:Policy/fed:AuthenticationToken/fed:ReferenceToken

3880	complete description.
3881	/fed:WebBinding/wsp:Policy/RequireSignedTokens
3882 3883	This indicates a requirement for tokens to be signed. This sets the [RequireSignedTokens] property to true (the default value is false).
3884	/fed:WebBinding/wsp:Policy/RequireBearerTokens
3885 3886	This indicates a requirement for bearer tokens. This sets the [RequireBearerTokens] property to <i>true</i> (the default value is <i>false</i>).
3887	/fed:WebBinding/wsp:Policy/RequireSharedCookies
3888 3889	This indicates a requirement for shared cookies to facilitate home realm discovery. This sets the [RequireSharedCookies] property to <i>true</i> (the default value is <i>false</i>).
3890	/fed:WebBinding/wsp:Policy/Base64Url
3891 3892	This indicates a requirement for xml parameter content to be base64url encoded. This sets the [Bas64Url] property to true (the default value is false).
3893 3894	Note that the sp:AlgorithmSuite, sp:Layout, and sp:IncludeTimestamp properties are not used by this binding and SHOULD NOT be specified.
3895	This assertion SHOULD only be used with endpoint subjects.
	AAO A dha tadaa Balla
3896	14.3 Authorization Policy
3897	
	To indicate support for the authorization features described in this specification, the following policy assertions are specified.
3898 3899 3900	· · · · · · · · · · · · · · · · · · ·
3898 3899 3900 3901	<pre>assertions are specified. <fed:requiresgenericclaimdialect></fed:requiresgenericclaimdialect> <fed:issuesspecificmetadatafault></fed:issuesspecificmetadatafault></pre>
3898 3899 3900 3901 3902	<pre>assertions are specified. <fed:requiresgenericclaimdialect></fed:requiresgenericclaimdialect></pre>
3898 3899 3900 3901 3902 3903 3904	assertions are specified. <fed:requiresgenericclaimdialect></fed:requiresgenericclaimdialect> <fed:issuesspecificmetadatafault></fed:issuesspecificmetadatafault> <fed:additionalcontextprocessed></fed:additionalcontextprocessed> The following describes the above syntax:
3898 3899 3900 3901 3902 3903 3904 3905	assertions are specified. <pre> <fed:requiresgenericclaimdialect></fed:requiresgenericclaimdialect></pre>
3898 3899 3900 3901 3902 3903 3904 3905 3906 3907	assertions are specified. <pre> <fed:requiresgenericclaimdialect></fed:requiresgenericclaimdialect></pre>
3898 3899 3900 3901 3902 3903 3904 3905 3906 3907 3908	assertions are specified. <pre> <fed:requiresgenericclaimdialect></fed:requiresgenericclaimdialect></pre>
3898 3899 3900 3901 3902 3903 3904 3905 3906 3907 3908 3909 3910	assertions are specified. <pre> <fed:requiresgenericclaimdialect></fed:requiresgenericclaimdialect></pre>
3898 3899 3900 3901 3902 3903 3904 3905 3906 3907 3908 3909 3910 3911	assertions are specified. <pre> <fed:requiresgenericclaimdialect></fed:requiresgenericclaimdialect></pre>

15 Error Handling

3914

3915

3916

3917

3918

3919 3920

3921

3922

3923

This specification defines the following error codes that MAY be used. Other errors MAY also be used. These errors use the SOAP Fault mechanism. Note that the reason text provided below is RECOMMENDED, buy alternative text MAY be provided if more descriptive or preferred by the implementation. The table below is defined in terms of SOAP 1.1. For SOAP 1.2 the Fault/Code/Value is env:Sender (as defined in SOAP 1.2) and the Fault/Code/SubCode/Value is the faultcode below, and the Fault/Reason/Text is the faultstring below. It should be notes that profiles MAY provide second-level detail fields but they should be careful not to introduce security vulnerabilities when doing so (e.g. by providing too detailed information or echoing confidential information over insecure channels). It is RECOMMENDED that Faults use the indicated action URI when sending the Fault.

Error that occurred (faultstring)	Fault code (faultcode)	Fault Action URI
No pseudonym found for the specified scope	fed:NoPseudonymInScope	http://docs.oasis- open.org/wsfed/federation/200706/ Fault/NoPseudonymInScope
The principal is already signed in (need not be reported)	fed:AlreadySignedIn	http://docs.oasis- open.org/wsfed/federation/200706/ Fault/AlreadySignedIn
The principal is not signed in (need not be reported)	fed:NotSignedIn	http://docs.oasis- open.org/wsfed/federation/200706/ Fault/NotSignedIn
An improper request was made (e.g., Invalid/unauthorized pseudonym request)	fed:BadRequest	http://docs.oasis- open.org/wsfed/federation/200706/ Fault/BadRequest
No match for the specified scope	fed:NoMatchInScope	http://docs.oasis- open.org/wsfed/federation/200706/ Fault/NoMatchInScope
Credentials provided don't meet the freshness requirements	fed:NeedFresherCredentials	http://docs.oasis- open.org/wsfed/federation/200706/ Fault/NeedFresherCredentials
Specific policy applies to the request – the new policy is specified in the S12:Detail element.	fed:SpecificPolicy	http://docs.oasis- open.org/wsfed/federation/200706/ Fault/SpecificPolicy

ws-federation-1.2-spec-os 22 May 2009 Page 118 of 140

Error that occurred (faultstring)	Fault code (faultcode)	Fault Action URI
The specified dialect for claims is not supported	fed:UnsupportedClaimsDialect	http://docs.oasis- open.org/wsfed/federation/200706/ Fault/UnsupportedClaimsDialect
A requested RST parameter was not accepted by the STS. The details element contains a fed:Unaccepted element. This element's value is a list of the unaccepted parameters specified as QNames.	fed:RstParameterNotAccepted	http://docs.oasis- open.org/wsfed/federation/200706/ Fault/RstParameterNotAccepted
A desired issuer name is not supported by the STS	fed:IssuerNameNotSupported	http://docs.oasis- open.org/wsfed/federation/200706/ Fault/IssuerNameNotSupported
A wencoding value or other parameter with XML content was received in an unknown/unsupported encoding.	fed:UnsupportedEncoding	http://docs.oasis- open.org/wsfed/federation/200706/ Fault/UnsupportedEncoding

16 Security Considerations

- 3925 It is strongly RECOMMENDED that the communication between services be secured using the
- mechanisms described in [WS-Security]. In order to properly secure messages, the body and all relevant
- 3927 headers need to be included in the signature.
- 3928 Metadata that is exchanged also needs to be secured to prevent various attacks. All metadata
- 3929 documents SHOULD be verified to ensure that the issuer can speak for the specified endpoint and that
- 3930 the metadata is what the issuer intended.
- 3931 All federation-related messages such as sign-out, principal, attribute, and pseudonym management
- 3932 SHOULD be integrity protected (signed or use transport security). If a message is received where the
- 3933 body is not integrity protected, it is RECOMMENDED that the message not be processed.
- 3934 All sign-out requests SHOULD be signed by the principal being purported to be signing in or out, or by a
- principal that is authorized to be on behalf of the indicated principal.
- 3936 It is also RECOMMENDED that all messages be signed by the appropriate security token service. If a
- 3937 message is received that does not have a signature from a principal authorized to speak for the security
- 3938 token service, it is RECOMMENDED that the message not be processed.
- 3939 When using Web messages care should be taken around processing of the *wreply* parameter as its value
- 3940 could be spoofed. It is RECOMMENDED that implementations do explicit lookup and verification of URL,
- and that these values be passed with transport security.
- 3942 The attribute service maintains information that may be very sensitive. Significant care SHOULD be
- 3943 taken to ensure that a principal's privacy is taken into account first and foremost.
- 3944 The pseudonym service may contain passwords or other information used in proof-of-possession
- 3945 mechanisms. Extreme care needs to be taken with this data to ensure that it cannot be compromised. It
- 3946 is strongly RECOMMENDED that such information be encrypted over communications channels and in
- 3947 any physical storage.
- 3948 If a security token does not contain an embedded signature (or similar integrity mechanism to protect
- 3949 itself), it SHOULD be included in any message integrity mechanisms (e.g. included in the message
- 3950 signature).

3924

- 3951 If privacy is a concern, the security tokens used to authenticate and authorize messages MAY be
- encrypted for the authorized recipient(s) using mechanisms in WS-Security.
- 3953 Care SHOULD be taken when processing and responding to requests from 3rd-parties to mitigate
- 3954 potential information disclosure attacks by way of faulting requests for specific claims.
- 3955 As a general rule tokens SHOULD NOT have lifetimes beyond the minimum of the basis credentials
- 3956 (security tokens). However, in some cases special arrangements may exist and issuers may provide
- 3957 longer lived tokens. Care SHOULD be taken in such cases not to introduce security vulnerabilities.
- 3958 The following list summarizes common classes of attacks that apply to this protocol and identifies the
- 3959 mechanism to prevent/mitigate the attacks. Note that wherever WS-Security is suggested as the
- 3960 mitigation, [HTTPS] is the corresponding mechanism for Web requestors:
- **Metadata alteration** Alteration is prevented by including signatures in metadata or using secure channels for metadata transfer.
- **Message alteration** Alteration is prevented by including signatures of the message information using [WS-Security].
- Message disclosure Confidentiality is preserved by encrypting sensitive data using [WS-Security].
- **Key integrity** Key integrity is maintained by using the strongest algorithms possible (by comparing secured policies see [WS-Policy] and [WS-SecurityPolicy]).

- **Authentication** Authentication is established using the mechanisms described in [WS-Security] and [WS-Trust]. Each message is authenticated using the mechanisms described in [WS-Security].
- **Accountability** Accountability is a function of the type of and string of the key and algorithms being used. In many cases, a strong symmetric key provides sufficient accountability. However, in some environments, strong PKI signatures are required.
- Availability All reliable messaging services are subject to a variety of availability attacks. Replay detection is a common attack and it is RECOMMENDED that this be addressed by the mechanisms described in [WS-Security]. Other attacks, such as network-level denial of service attacks are harder to avoid and are outside the scope of this specification. That said, care SHOULD be taken to ensure that minimal state is saved prior to any authenticating sequences.
- **Replay attacks:** It is possible that requests for security tokens could be replayed. Consequently, it is RECOMMENDED that all communication between Security Token Services and resources take place over secure connections. All cookies indicating state SHOULD be set as secure.
 - **Forged security tokens:** Security token services MUST guard their signature keys to prevent forging of tokens and requestor identities.
 - Privacy: Security token services SHOULD NOT send requestors' personal identifying information or information without getting consent from the requestor. For example a Web site SHOULD NOT receive requestors' personal information without an appropriate consent process.
 - Compromised services: If a Security Token Service is compromised, all requestor accounts serviced SHOULD be assumed to be compromised as well (since an attacker can issue security tokens for any account they want). However they SHOULD NOT not be able to issue tokens directly for identities outside the compromised realm. This is of special concern in scenarios like the 3rd party brokered trust where a 3rd party IP/STS is brokering trust between two realms. In such a case compromising the broker results in the ability to indirectly issue tokens for another realm by indicating trust.

As with all communications careful analysis SHOULD be performed on the messages and interactions to ensure they meet the desired security requirements.

ws-federation-1.2-spec-os 22 May 2009

3981

3982

3983

3984

3985

3986

3987

3988

3989

3990

3991

3992 3993

3994

3995

An implementation conforms to this specification if it satisfies all of the MUST or REQUIRED level requirements defined within this specification. A SOAP Node MUST NOT use the XML namespace identifier for this specification (listed in Section 1.4) within SOAP Envelopes unless it is compliant with this specification. This specification references a number of other specifications (see the table above). In order to comply with this specification, an implementation MUST implement the portions of referenced specifications necessary to comply with the required provisions of this specification. Additionally, the implementation of

the portions of the referenced specifications that are specifically cited in this specification MUST comply

Additionally normative text within this specification takes precedence over normative outlines (as
described in section 1.3), which in turn take precedence over the XML Schema [XML Schema Part 1,
4008 Part 2] and WSDL [WSDL 1.1] descriptions. That is, the normative text in this specification further
4009 constrains the schemas and/or WSDL that are part of this specification; and this specification contains
4010 further constraints on the elements defined in referenced schemas.

with the rules for those portions as established in the referenced specification.

4011 If an OPTIONAL message is not supported, then the implementation SHOULD Fault just as it would for 4012 any other unrecognized/unsupported message. If an OPTIONAL message is supported, then the 4013 implementation MUST satisfy all of the MUST and REQUIRED sections of the message.

ws-federation-1.2-spec-os 22 May 2009

3996

3997

3998

3999

4000

4001

4002

4003

4004

4005

Appendix A WSDL

4014

4015

The following illustrates the WSDL for the Web service methods described in this specification:

```
4016
            <wsdl:definitions xmlns:wsdl='http://schemas.xmlsoap.org/wsdl/'</pre>
4017
                  xmlns:xs='http://www.w3.org/2001/XMLSchema'
4018
              xmlns:tns='http://docs.oasis-open.org/wsfed/federation/200706'
4019
              targetNamespace='http://docs.oasis-open.org/wsfed/federation/200706' >
4020
4021
           <!-- WS-Federation endpoints implement WS-Trust -->
4022
            <wsdl:import namespace='http://docs.oasis-open.org/ws-sx/ws-trust/200512</pre>
4023
           location='http://docs.oasis-open.org/ws-sx/ws-trust/200512/ws-trust-1.3.wsdl'
4024
4025
4026
           <!-- WS-Federation endpoints can implement WS-MEX -->
4027
           <wsdl:import namespace='http://schemas.xmlsoap.org/ws/2004/09/mex'</pre>
4028
           location='http://schemas.xmlsoap.org/ws/2004/09/mex/MetadataExchange.wsdl' />
4029
4030
           <!-- WS-Federation endpoints can implement WS-Eventing -->
4031
            <wsdl:import namespace='http://schemas.xmlsoap.org/ws/2004/08/eventing'</pre>
4032
           location='http://schemas.xmlsoap.org/ws/2004/08/eventing/eventing.wsdl' />
4033
4034
            <!-- WS-Federation endpoints can implement WS-Transfer -->
4035
            <wsdl:import namespace='http://schemas.xmlsoap.org/ws/2004/09/transfer'</pre>
4036
           location='http://schemas.xmlsoap.org/ws/2004/09/transfer/transfer.wsdl'/>
4037
4038
            <!-- WS-Federation endpoints can implement WS-ResourceTransfer -->
4039
            <wsdl:import
4040
           namespace='http://schemas.xmlsoap.org/ws/2006/08/resourceTransfer'
4041
           location='http://schemas.xmlsoap.org/ws/2006/08/resourceTransfer/wsrt.wsdl' />
4042
4043
           <wsdl:types>
4044
            <xs:schema>
4045
             <xs:import namespace='http://docs.oasis-open.org/wsfed/federation/200706' />
4046
            </xs:schema>
4047
            </wsdl:types>
4048
4049
            <wsdl:message name='SignOut' >
4050
            <wsdl:part name='Body' element='tns:SignOut' />
4051
            </wsdl:message>
4052
4053
            <wsdl:portType name='SignOutIn' >
4054
              <wsdl:operation name='SignOut' >
4055
                <wsdl:input message='tns:SignOut' />
4056
              </wsdl:operation>
4057
            </wsdl:portType>
4058
4059
            <wsdl:portType name='SignOutOut' >
4060
              <wsdl:operation name='SignOut' >
4061
                <wsdl:output message='tns:SignOut' />
4062
              </wsdl:operation>
4063
            </wsdl:portType>
4064
4065
            </wsdl:definitions>
```

Appendix B Sample HTTP Flows for Web Requestor **Detailed Example**

4068 This appendix provides sample HTTP messages for the detailed example previously described in the 4069 Web requestor section.

In this example, the following URLs are used: 4070

Item	URL
Resource Realm	Resource.com
Resource	https://res.resource.com/sales
Resource's IP/STS	https://sts.resource.com/sts
Account	Account.com
Resource	https://sts.account.com/sts

4071 Step 1 - GET resource

4066

4067

4072

4073

4081

4082

4083

4084

4085

4092

4097

GET https://res.resource.com/sales HTTP/1.1

Step 2 - Redirect to resource's IP/STS

```
4074
           HTTP/1.1 302 Found →
4075
           Location:
4076
           https://sts.resource.com/sts?wa=wsignin1.0&wreply=https://res.resource.com/sal
4077
           es&wct=2003-03-03T19:06:21Z
```

4078 In addition, the resource could check for a previously written artifact/cookie and, if present, skip to Step 4079

4080 Step 3 - GET resource challenge

```
GET https://sts.resource.com/sts?wa=wsignin1.0&wreply=
https://res.resource.com/sales&wct=2003-03-03T19:06:21Z HTTP/1.1
```

Step 3.1 – UI to determine realm (OPTIONAL)

[Implementation Specific Traffic]

Step 4 - Redirect to requestor's IP/STS

```
4086
           HTTP/1.1 302 Found →
4087
           Location: https://sts.account.com/sts?wa=wsignin1.0&wreply=
4088
           https://sts.resource.com/sts&wctx= https://res.resource.com/sales&wct=2003-03-
4089
           03T19:06:22Z&wtrealm=resource.com
```

4090 In addition, the Resource IP/STS MAY check for a previously written artifact/cookie and, if present, skip to 4091

Step 5 - Requestor IP/STS challenge

```
4093
4094
           https://sts.account.com/sts?wa=wsignin1.0&wreply=https://sts.resource.com/sts&
4095
           wctx=https://res.resource.com/sales&wct=2003-03-
4096
           03T19:06:22Z&wtrealm=resource.com HTTP/1.1
```

Step 5.1 – UI to collect authentication data (OPTIONAL)

ws-federation-1.2-spec-os 22 May 2009 Page 124 of 140

4099 Step 6 – Return requestor token

```
4100
           HTTP/1.1 200 OK
4101
            . . .
4102
4103
            <html xmlns="https://www.w3.org/1999/xhtml">
4104
4105
           <title>Working...</title>
           </head>
4106
4107
           <body>
4108
           <form method="post" action="https://sts.resource.com/sts">
4109
           >
4110
           <input type="hidden" name="wa" value="wsignin1.0" />
4111
           <input type="hidden" name="wctx" value="https://res.resource.com/sales" />
4112
           <input type="hidden" name="wresult"</pre>
4113
           value="<RequestSecurityTokenResponse&gt;...&lt;/RequestSecurityTokenRespons
4114
           e>" />
4115
           <button type="submit">POST</button> <!-- included for requestors that do not</pre>
4116
           support javascript -->
4117
           4118
           </form>
4119
           <script type="text/javascript">
4120
           setTimeout('document.forms[0].submit()', 0);
4121
           </script>
4122
           </body>
4123
           </html>
```

Step 7 – POST requestor token

4124

4131

Step 8 - Return resource token

```
4132
           HTTP/1.1 200 OK
4133
4134
4135
           <html xmlns="https://www.w3.org/1999/xhtml">
4136
           <head>
4137
           <title>Working...</title>
4138
           </head>
4139
           <body>
4140
           <form method="post" action="https://res.resource.com/sales">
4141
4142
           <input type="hidden" name="wa" value="wsignin1.0" />
4143
           <input type="hidden" name="wresult"</pre>
4144
           value="<RequestSecurityTokenResponse&gt;...&lt;/RequestSecurityTokenRespons
4145
           e>" />
4146
            <button type="submit">POST</button> <!-- included for requestors that do not</pre>
4147
           support javascript -->
4148
           4149
           </form>
4150
           <script type="text/javascript">
4151
           setTimeout('document.forms[0].submit()', 0);
4152
           </script>
4153
            </body>
4154
           </html>
```

Step 9 - POST Resource token

```
4156
4157
4158
4159
4160

POST https://res.resource.com/sales HTTP/1.1  
...  
...  
...  
...  
...  
...  
...  
...  
...  
...  
...  
...  
...  
...  
...  
...  
...  
...  
...  
...  
...  
...  
...  
...  
...  
...  
...  
...  
...  
...  
...  
...  
...  
...  
...  
...  
...  
...  
...  
...  
...  
...  
...  
...  
...  
...  
...  
...  
...  
...  
...  
...  
...  
...  
...  
...  
...  
...  
...  
...  
...  
...  
...  
...  
...  
...  
...  
...  
...  
...  
...  
...  
...  
...  
...  
...  
...  
...  
...  
...  
...  
...  
...  
...  
...  
...  
...  
...  
...  
...  
...  
...  
...  
...  
...  
...  
...  
...  
...  
...  
...  
...  
...  
...  
...  
...  
...  
...  
...  
...  
...  
...  
...  
...  
...  
...  
...  
...  
...  
...  
...  
...  
...  
...  
...  
...  
...  
...  
...  
...  
...  
...  
...  
...  
...  
...  
...  
...  
...  
...  
...  
...  
...  
...  
...  
...  
...  
...  
...  
...  
...  
...  
...  
...  
...  
...  
...  
...  
...  
...  
...  
...  
...  
...  
...  
...  
...  
...  
...  
...  
...  
...  
...  
...  
...  
...  
...  
...  
...  
...  
...  
...  
...  
...  
...  
...  
...  
...  
...  
...  
...  
...  
...  
...  
...  
...  
...  
...  
...  
...  
...  
...  
...  
...  
...  
...  
...  
...  
...  
...  
...  
...  
...  
...  
...  
...  
...  
...  
...  
...  
...  
...  
...  
...  
...  
...  
...  
...  
...  
...  
...  
...  
...  
...  
...  
...  
...  
...  
...  
...  
...  
...  
...  
...  
...  
...  
...  
...  
...  
...  
...  
...  
...  
...  
...  
...  
...  
...  
...  
...  
...  
...  
...  
...  
...  
...  
...  
...  
...  
...  
...  
...  
...  
...  
...  
...  
...  
...  
...  
...  
...  
...  
...  
...  
...  
...  
...  
...  
...  
...  
...  
...  
...  
...  
...  
...  
...  
...  
...  
...  
...  
...  
...  
...  
...  
...  
...  
...  
...  
...  
...  
...  
...  
...  
...  
...  
...  
...  
...  
...  
...  
...  
...  
...  
...  
...  
...  
...  
...
```

4161 Step 10 – Return result

4155

4162 [Implementation Specific Traffic]

Appendix C Sample Use Cases

The following sub-sections describe several use case scenarios and how they could be supported using this specification. Note that for each scenario there are potentially multiple ways to apply the messages and patterns in this specification so these examples SHOULD NOT not be interpreted as the only or even the best approach, just an exemplary approach.

C.1 Single Sign On

4163

4164

4165

4166

4167

4168 4169

4170 4171

4172

4173

4174

4175

4176

4177

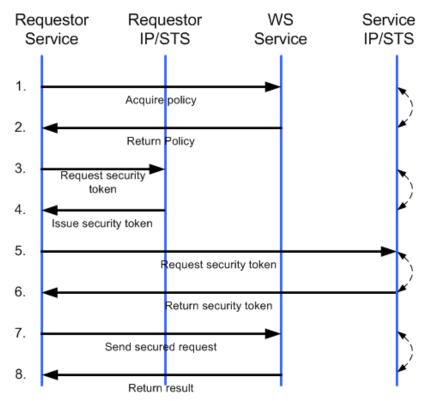
4178

4179 4180

4181

Requestors use the mechanisms defined within [WS-Security], [WS-Trust], and [WS-Federation] to effect single sign-on.

At a high-level, policy is used to indicate communication requirements. Requestors can obtain the policy ahead of time or via error responses from services. In general, requestors are required to obtain a security token (or tokens) from their Identity Provider (or STS) when they authenticate themselves. The IP/STS generates a security token for use by the federated party. This is done using the mechanisms defined in WS-Trust. In some scenarios, the target service acts as its own IP/STS so communication with an additional service isn't required. Otherwise the requestor MAY be required to obtain additional security tokens from service-specific or service-required identity providers or security token services. The figure below illustrates one possible flow.



While the example above doesn't illustrate this, it is possible that the WS-Trust messages for security tokens MAY involve challenges to the requestors. Refer to WS-Trust for additional information.

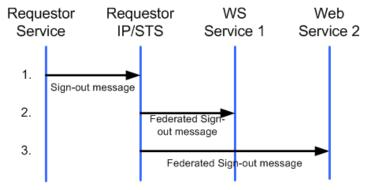
ws-federation-1.2-spec-os 22 May 2009 Page 127 of 140

C.2 Sign-Out

Just as it isn't typical for Web Service requestors to sign-in as a special operation, it isn't typical to *sign-out* either. However, for those scenarios where this is desirable, the sign-out messages defined in this specification can be used.

In situations where federated sign-out messages are desirable, the requestor's IP/STS SHOULD keep track of the realms to which it has issued tokens – specifically the IP/STS for the realms (or resources if different). When the sign-out is received at the requestor's IP/STS, the requestor's IP/STS is responsible for issuing federated sign-out messages to interested and authorized parties. The exact mechanism by which this occurs is up to the IP/STS, but it is strongly RECOMMENDED that the sign-out messages defined in WS-Federation be used.

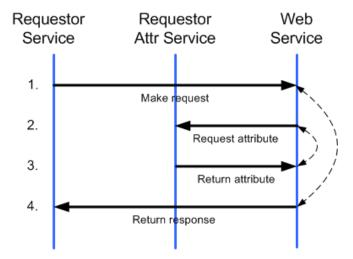
When a federated sign-out message is received at a realm, the realm SHOULD clean-up any cached information and delete any associated state as illustrated in the figure below:



C.3 Attributes

For Web Service requestors, attribute services are identified via WS-Policy or metadata as previously described. Web services and other authorized parties can obtain or even update attributes using the messages defined by the specific attribute service.

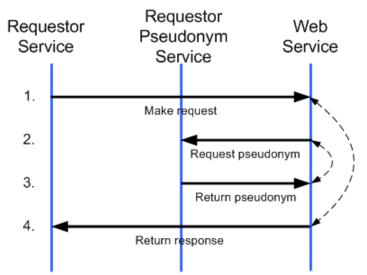
The figure below illustrates a scenario where a requestor issues a request to a Web service. The request MAY include the requestor's policy or it may MAY be already cached at the service or the requestor MAY use [WS-MetadataExchange]. The Web service issues a request to the requestor's attribute service to obtain the values of a few attributes; WS-Policy MAY be used to describe the location of the attribute service. The service is authorized so the attributes are returned. The request is processed and a response is returned to the requestor.



C.4 Pseudonyms

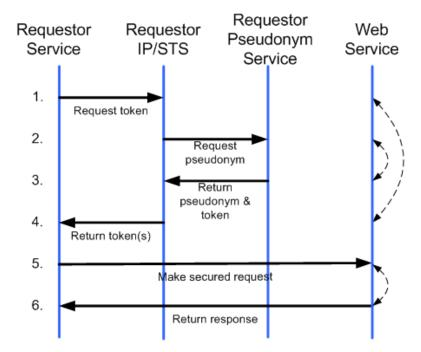
For Web Service requestors, pseudonym services are identified via metadata as previously described. Services and other authorized parties can obtain or manage pseudonyms using the messages previously defined.

The figure below illustrates a scenario where a requestor issues a request to a Web service. The request MAY include the requestor's policy and the location of the requestor's pseudonym service or it MAY be already cached at the Web service. The Web service issues a request to the requestor's pseudonyms service to obtain the pseudonyms that are authorized by the security token. The Web service is authorized so the pseudonym is returned. The request is processed and a response is returned to the requestor.



As previously described, the pseudonym and IP/STS can interact as part of the token issuance process. The figure below illustrates a scenario where a requestor has previously associated a pseudonym and a security token for a specific realm. When the requestor requests a security token to the domain/realm, the pseudonym and token are obtained and returned to the requestor. The requestor uses these security tokens for accessing the Web service.

ws-federation-1.2-spec-os
Copyright © OASIS® 1993–2009. All Rights Reserved.



4223 4224

4225

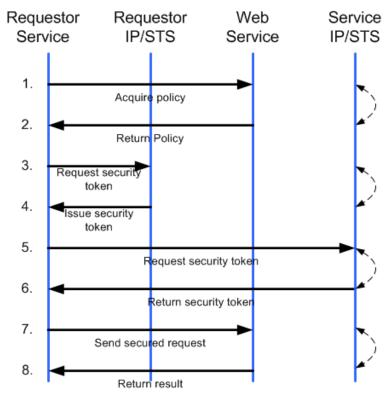
4226

4227

C.5 Detailed Example

This section provides a detailed example of the protocol defined in this specification. The exact flow can vary significantly; however, the following diagram and description depict a *common* sequence of events.

In this scenario, a SOAP requestor is attempting to access a service which requires security authentication to be validated by the resource's security token service.



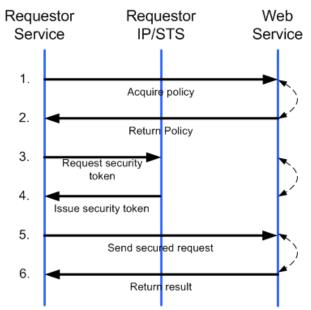
4228

- 4229 Step 1: Acquire Policy
- 4230 If the requestor doesn't already have the policy for the service, it can obtain it using the mechanisms
- 4231 defined in WS-MetadataExchange.
- 4232 Step 2: Return Policy
- 4233 The requested policy is returned using the mechanisms defined in WS-MetadataExchange.
- 4234 Step 3: Request Security Token
- 4235 The requestor requests a security token from its IP/STS (assuming short-lived security tokens) using the
- 4236 mechanisms defined in WS-Trust (<RequestSecurityToken>)
- 4237 Step 4: Issue Security Token
- 4238 The IP/STS returns a security token (and optional proof of possession information) using the mechanisms
- 4239 defined in WS-Trust (<RequestSecurityTokenResponse> and <RequestedProofToken>)
- 4240 Step 5: Request Security Token
- The requestor requests a security token from the Web services IP/STS for the target Web service using
- 4242 the mechanisms defined in WS-Trust (<RequestSecurityToken>). Note that this is determined via
- 4243 policy or some out-of-band mechanism.
- 4244 Step 6: Issue Security Token
- The Web service's IP/STS returns a token (and optionally proof of possession information) using the
- **4246** mechanisms defined in WS-Trust (<RequestSecurityTokenResponse>)
- 4247 Step 7: Send secured request
- 4248 The requestor sends the request to the service attaching and securing the message using the issued
- 4249 tokens as described in WS-Security.
- 4250 **Step 8**: Return result
- The service issues a secured reply using its security token.

4252 C.6 No Resource STS

The figure below illustrates the resource access scenario above, but without a resource STS. That is, the

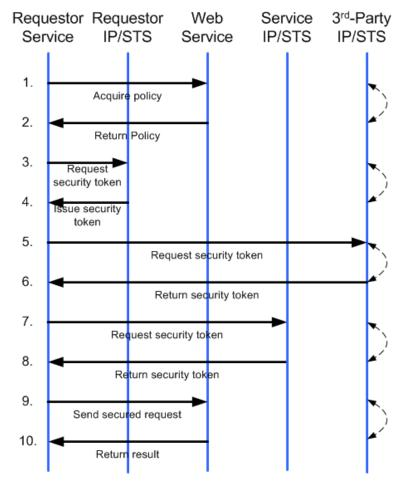
4254 Web service acts as its own STS:



4255

4256 C.7 3rd-Party STS

The figure below illustrates the resource access scenario above, but trust is brokered through a 3rd-party STS:



4259

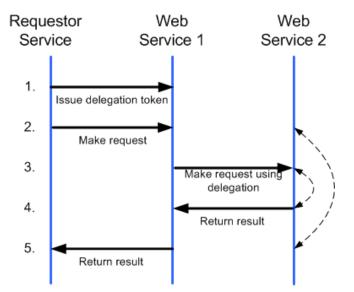
4261

4260 Note that 3rd-Party IP/STS is determined via policy or some out-of-band mechanism.

C.8 Delegated Resource Access

The figure below illustrates where a resource accesses data from another resource on behalf of the requestor:

ws-federation-1.2-spec-os



In this example, the requestor used a <RequestSecurityTokenResponse> as defined in WS-Trust to issue the delegation token in Step 1. This provides to Web Service 1 the necessary information so that Web Service 1 can act on the requestor's behalf as it contacts Web Service 2.

4267 4268

4269

4270

4271 4272

4273

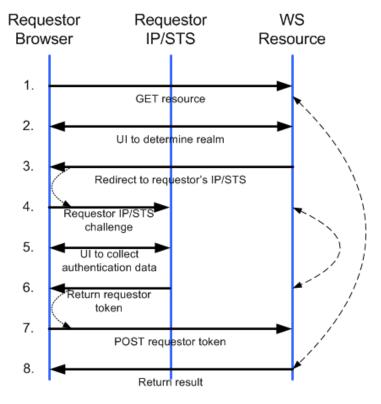
4266

C.9 Additional Web Examples

This section presents interaction diagrams for additional Web requestor scenarios.

No Resource STS

The figure below illustrates the sign-in scenario above, but without a resource STS. That is, the requestor acts as its own STS:

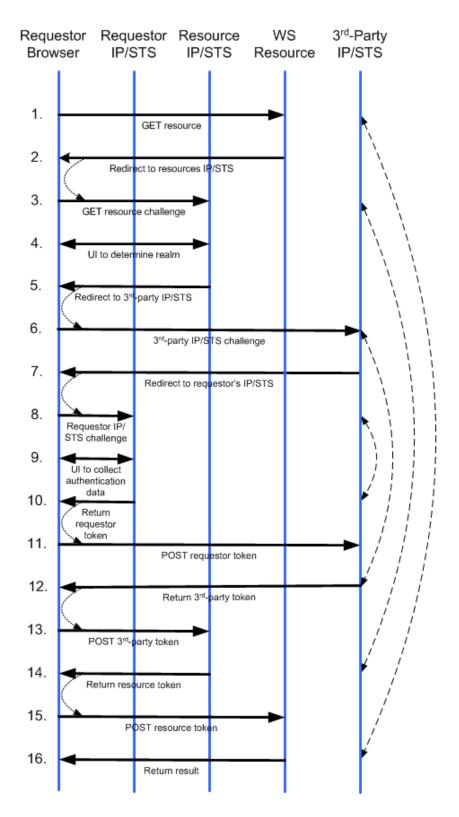


4275

3rd-Party STS

The figure below illustrates the sign-in scenario above, but trust is brokered through a 3rd-party STS:

ws-federation-1.2-spec-os Copyright © OASIS® 1993–2009. All Rights Reserved.



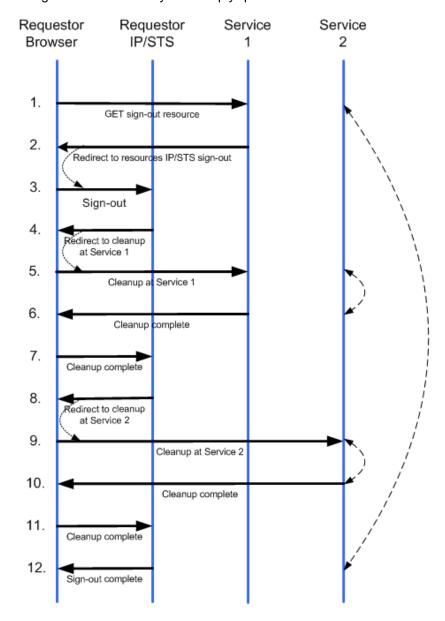
4278 4279

4280

Sign-Out

The figure below illustrates the sign-out flow for a Web browser requestor that has signed in at two sites and requests that the sign-out cleanup requests redirect back to the requestor: The message flow is an

ws-federation-1.2-spec-os Copyright © OASIS® 1993–2009. All Rights Reserved. example of the use case in which all sign-out messages must be transmitted by the requestor. Since it cannot be assumed that all browser requestors can transmit parallel requests, the sequential method is depicted. This message flow is enabled by the "wreply" parameter defined in section 13.2.4.



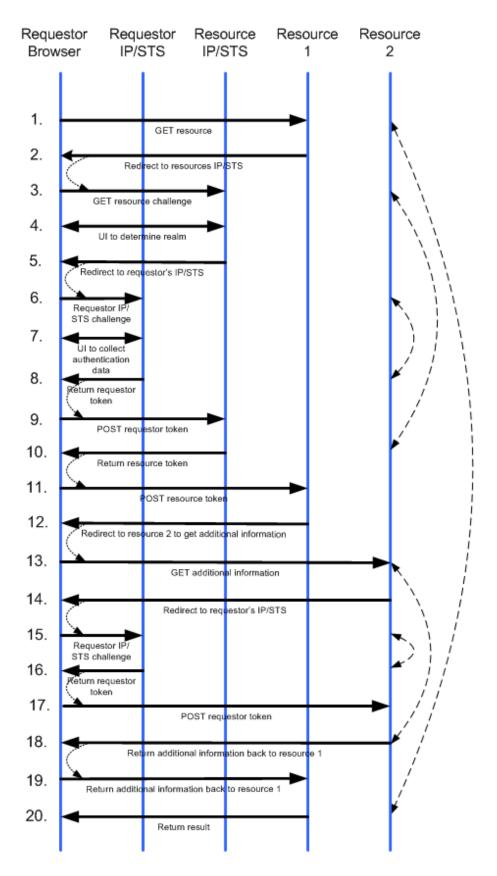
4284

4285 4286

4287

Delegated Resource Access

The figure below illustrates the case where a resource accesses data from another resource on behalf of the first resource and the information is returned through the requestor:



Appendix D SAML Binding of Common Claims

The content of the auth:Value, auth:EncryptedValue, auth:StructuredValue, and auth:ConstrainedValue elements, not including the root node, can be serialized into any token format that supports the content format. For SAML 1.1 and 2.0 this content SHOULD be serialized into the saml:AttributeValue element.

The display information, such as auth:DisplayName, auth:Description and auth:DisplayValue is not intended for serialization into tokens.

4294 4295

4289

4290

4291

4292 4293

Appendix E Acknowledgements 4296 4297 The following individuals have participated in the creation of this specification and are gratefully 4298 acknowledged: 4299 Original Authors of the initial contributions: 4300 Hal Lockhart, BEA 4301 Steve Anderson, BMC Software Jeff Bohren, BMC Software 4302 4303 Yakov Sverdlov, CA Inc. 4304 Maryann Hondo, IBM 4305 Hiroshi Maruyama, IBM Anthony Nadalin (Editor), IBM 4306 4307 Nataraj Nagaratnam, IBM 4308 Toufic Boubez, Layer 7 Technologies, Inc. 4309 K Scott Morrison, Layer 7 Technologies, Inc. Chris Kaler (Editor), Microsoft 4310 4311 Arun Nanda, Microsoft 4312 Don Schmidt, Microsoft 4313 Doug Walters, Microsoft 4314 Hervey Wilson, Microsoft 4315 Lloyd Burch, Novell, Inc. Doug Earl, Novell, Inc. 4316 Siddharth Bajaj, VeriSign 4317 Hemma Prafullchandra, VeriSign 4318 4319 4320 Original Acknowledgements of the initial contributions: John Favazza, CA 4321 4322 Tim Hahn, IBM 4323 Andrew Hatley, IBM 4324 Heather Hinton, IBM 4325 Michael McIntosh, IBM Anthony Moran, IBM 4326 Birgit Pfitzmann, IBM 4327 4328 Bruce Rich, IBM Shane Weeden, IBM 4329 Jan Alexander, Microsoft 4330 4331 Greg Carpenter, Microsoft Paul Cotton, Microsoft 4332 4333 Marc Goodner, Microsoft 4334 Martin Gudgin, Microsoft Savas Parastatidis, Microsoft 4335 4336 4337 TC Members during the development of this specification: 4338 Don Adams, TIBCO Software Inc. 4339 Steve Anderson, BMC Software 4340 Siddharth Bajaj, VeriSign 4341 Abbie Barbir, Nortel 4342 Hanane Becha, Nortel Toufic Boubez, Layer 7 Technologies Inc. 4343 4344 Norman Brickman, Mitre Corporation 4345 Geoff Bullen, Microsoft Corporation

4346	Lloyd Burch, Novell
4347	Brian Campbell, Ping Identity Corporation
4348	Greg Carpenter, Microsoft Corporation
4349	Steve Carter, Novell
4350	Marco Carugi, Nortel
4351	Paul Cotton, Microsoft Corporation
4352	Doug Davis, IBM
4353	Fred Dushin, IONA Technologies
4354	Doug Earl, Novell
4355	Colleen Evans, Microsoft Corporation
4356	Christopher Ferris, IBM
4357	Marc Goodner, Microsoft Corporation
4358	Tony Gullotta, SOA Software Inc.
4359	Maryann Hondo, IBM
4360	Mike Kaiser, IBM
4361	Chris Kaler, Microsoft Corporation
4362	Paul Knight, Nortel
4363	Heather Kreger, IBM
4364	Ramanathan Krishnamurthy, IONA Technologies
4365	Kelvin Lawrence, IBM
4366	Paul Lesov, Wells Fargo
4367	David Lin, IBM
4368	Jonathan Marsh, WSO2
4369	Robin Martherus, Ping Identity Corporation
4370	Monica Martin, Microsoft Corporation
4371	Michael McIntosh, IBM
4372	Nandana Mihindukulasooriya, WSO2
4373	Anthony Nadalin, IBM
4374	Arun Nanda, Microsoft Corporation
4375	Kimberly Pease, Active Endpoints, Inc.
4376	Larry Rogers, Lockheed Martin
4377	Anil Saldhana, Red Hat
4378	Richard Sand, Tripod Technology Group, Inc.
4379	Don Schmidt, Microsoft Corporation
4380	Sidd Shenoy, Microsoft Corporation
4381	Kent Spaulding, Tripod Technology Group, Inc.
4382	David Staggs, Veterans Health Administration
4383	Yakov Sverdlov, CA
4384	Gene Thurston, AmberPoint
4385	Atul Tulshibagwale, Hewlett-Packard
4386	Ron Williams, IBM
4387	Jason Woloz, Booz Allen Hamilton
4388	Gerry Woods, SOA Software Inc.
4389	•