

WS-Calendar Platform Independent Model (PIM) Version 1.0

Committee Specification 02

21 August 2015

Specification URIs

This version:

http://docs.oasis-open.org/ws-calendar/ws-calendar-pim/v1.0/cs02/ws-calendar-pim-v1.0-cs02.pdf (Authoritative)

http://docs.oasis-open.org/ws-calendar/ws-calendar-pim/v1.0/cs02/ws-calendar-pim-v1.0-cs02.html

http://docs.oasis-open.org/ws-calendar/ws-calendar-pim/v1.0/cs02/ws-calendar-pim-v1.0-cs02.doc

Previous version:

http://docs.oasis-open.org/ws-calendar/ws-calendar-pim/v1.0/cs01/ws-calendar-pim-v1.0-cs01.pdf (Authoritative)

http://docs.oasis-open.org/ws-calendar/ws-calendar-pim/v1.0/cs01/ws-calendar-pim-v1.0-cs01.html

http://docs.oasis-open.org/ws-calendar/ws-calendar-pim/v1.0/cs01/ws-calendar-pim-v1.0-cs01.doc

Latest version:

http://docs.oasis-open.org/ws-calendar/ws-calendar-pim/v1.0/ws-calendar-pim-v1.0.pdf (Authoritative)

http://docs.oasis-open.org/ws-calendar/ws-calendar-pim/v1.0/ws-calendar-pim-v1.0.html http://docs.oasis-open.org/ws-calendar/ws-calendar-pim/v1.0/ws-calendar-pim-v1.0.doc

Technical Committee:

OASIS Web Services Calendar (WS-Calendar) TC

Chair:

Toby Considine (toby.considine@unc.edu), University of North Carolina at Chapel Hill

Editors:

William Cox (wtcox@coxsoftwarearchitects.com), Individual

Toby Considine (toby.considine@unc.edu), University of North Carolina at Chapel Hill

Additional artifacts:

This prose specification is one component of a Work Product that also includes:

XMI (UML in XML) documents representing the UML model described in the specification.
 XML is authoritative; EAP file is informative: http://docs.oasis-open.org/ws-calendar/ws-calendar-pim/v1.0/cs02/xmi/

Related work:

This specification is related to:

 WS-Calendar Version 1.0. Edited by Toby Considine and Mike Douglass. 30 July 2011. Latest version: http://docs.oasis-open.org/ws-calendar/ws-calendar/v1.0/ws-calendar-1.0-spec.html.

Abstract:

The Platform Independent Model is an abstract model that defines conformance and improves interoperation of calendar and schedule models with each other and with WS-Calendar and Xcal, which are in turn based on IETF RFCs.

This is a Platform Independent Model under the Object Management Group's Model-Driven Architecture. The Platform Dependent Model to which this specification relates is the full model for WS-Calendar as expressed in XML (xCal).

The focus of this Platform Independent Model is on describing and passing schedule and interval information with information attachments.

Status:

This document was last revised or approved by the OASIS Web Services Calendar (WS-Calendar) TC on the above date. The level of approval is also listed above. Check the "Latest version" location noted above for possible later revisions of this document. Any other numbered Versions and other technical work produced by the Technical Committee (TC) are listed at https://www.oasis-open.org/committees/tc_home.php?wg_abbrev=ws-calendar#technical.

TC members should send comments on this specification to the TC's email list. Others should send comments to the TC's public comment list, after subscribing to it by following the instructions at the "Send A Comment" button on the TC's web page at https://www.oasis-open.org/committees/ws-calendar/.

For information on whether any patents have been disclosed that may be essential to implementing this specification, and any offers of patent licensing terms, please refer to the Intellectual Property Rights section of the TC's web page (https://www.oasis-open.org/committees/ws-calendar/ipr.php).

Citation format:

When referencing this specification the following citation format should be used:

[WS-Calendar-PIM-v1.0]

WS-Calendar Platform Independent Model (PIM) Version 1.0. Edited by William Cox and Toby Considine. 21 August 2015. OASIS Committee Specification 02. http://docs.oasis-open.org/ws-calendar/ws-calendar-pim/v1.0/cs02/ws-calendar-pim-v1.0-cs02.html. Latest version: http://docs.oasis-open.org/ws-calendar/ws-calendar-pim/v1.0/ws-calendar-pim-v1.0.html.

Notices

Copyright © OASIS Open 2015. All Rights Reserved.

All capitalized terms in the following text have the meanings assigned to them in the OASIS Intellectual Property Rights Policy (the "OASIS IPR Policy"). The full Policy may be found at the OASIS website.

This document and translations of it may be copied and furnished to others, and derivative works that comment on or otherwise explain it or assist in its implementation may be prepared, copied, published, and distributed, in whole or in part, without restriction of any kind, provided that the above copyright notice and this section are included on all such copies and derivative works. However, this document itself may not be modified in any way, including by removing the copyright notice or references to OASIS, except as needed for the purpose of developing any document or deliverable produced by an OASIS Technical Committee (in which case the rules applicable to copyrights, as set forth in the OASIS IPR Policy, must be followed) or as required to translate it into languages other than English.

The limited permissions granted above are perpetual and will not be revoked by OASIS or its successors or assigns.

This document and the information contained herein is provided on an "AS IS" basis and OASIS DISCLAIMS ALL WARRANTIES, EXPRESS OR IMPLIED, INCLUDING BUT NOT LIMITED TO ANY WARRANTY THAT THE USE OF THE INFORMATION HEREIN WILL NOT INFRINGE ANY OWNERSHIP RIGHTS OR ANY IMPLIED WARRANTIES OF MERCHANTABILITY OR FITNESS FOR A PARTICULAR PURPOSE.

OASIS requests that any OASIS Party or any other party that believes it has patent claims that would necessarily be infringed by implementations of this OASIS Committee Specification or OASIS Standard, to notify OASIS TC Administrator and provide an indication of its willingness to grant patent licenses to such patent claims in a manner consistent with the IPR Mode of the OASIS Technical Committee that produced this specification.

OASIS invites any party to contact the OASIS TC Administrator if it is aware of a claim of ownership of any patent claims that would necessarily be infringed by implementations of this specification by a patent holder that is not willing to provide a license to such patent claims in a manner consistent with the IPR Mode of the OASIS Technical Committee that produced this specification. OASIS may include such claims on its website, but disclaims any obligation to do so.

OASIS takes no position regarding the validity or scope of any intellectual property or other rights that might be claimed to pertain to the implementation or use of the technology described in this document or the extent to which any license under such rights might or might not be available; neither does it represent that it has made any effort to identify any such rights. Information on OASIS' procedures with respect to rights in any document or deliverable produced by an OASIS Technical Committee can be found on the OASIS website. Copies of claims of rights made available for publication and any assurances of licenses to be made available, or the result of an attempt made to obtain a general license or permission for the use of such proprietary rights by implementers or users of this OASIS Committee Specification or OASIS Standard, can be obtained from the OASIS TC Administrator. OASIS makes no representation that any information or list of intellectual property rights will at any time be complete, or that any claims in such list are, in fact, Essential Claims.

The name "OASIS" is a trademark of OASIS, the owner and developer of this specification, and should be used only to refer to the organization and its official outputs. OASIS welcomes reference to, and implementation and use of, specifications, while reserving the right to enforce its marks against misleading uses. Please see https://www.oasis-open.org/policies-guidelines/trademark for above guidance.

Table of Contents

T	able of Figures	5
Li	st of Tables	6
1	Introduction	7
	1.1 Terminology	7
	1.2 Normative References	7
	1.3 Non-Normative References	7
	1.4 Namespace	8
	1.5 Naming Conventions	8
	1.6 Editing Conventions	9
2	Architectural Context [Non-Normative]	10
	2.1 Architectural Basis for the PIM	10
	2.2 Standards for Representation of Time	10
	2.3 Service-Oriented Architecture and the PIM	10
	2.4 Model Driven Architecture	10
	2.5 The PIM and the WS-Calendar PSM	11
	2.6 Expression of the PIM UML Model	11
	2.7 Structure of the PIM Model and Specification	12
3	WS-Calendar PIM Terminology and Semantics	13
	3.1 Time Intervals and Collections of Time-Related Intervals	13
4	The Platform-Independent Model	17
	4.1 Overview of the PIM	18
	4.1.1 Model Diagram	18
	4.1.2 Discussion	19
	4.2 Classes for Date and Time, Duration, and Tolerance	19
	4.2.1 Model Diagram	20
	4.2.2 Discussion	21
	4.2.3 Relationship to other PIM Components	21
	4.3 The Interval Class	21
	4.3.1 Model Diagram	21
	4.3.2 Discussion	22
	4.3.3 Relationship to other PIM Components	
	4.4 Payload Attachment to an Interval	22
	4.4.1 Model Diagram	22
	4.4.2 Discussion	23
	4.4.3 Relationship to other PIM Components	23
	4.5 The Gluon Class	
	4.5.1 Model Diagram	24
	4.5.2 Discussion	24
	4.5.3 Relationship to other PIM Components	25
	4.6 Relationships among Gluons and Intervals	25
	4.6.1 Model Diagram	
	4.6.2 Discussion	27
	4.6.3 Relationship to other PIM Components	27

4.7 Recurrence and the PIM	27
4.8 Availability	27
4.8.1 Model Diagram	28
4.8.2 Discussion	
4.8.3 Relationship to other PIM Components	28
5 Rules for WS-Calendar PIM and Referencing Specifications	29
5.1 Inheritance in WS-Calendar PIM	29
5.2 Covarying Elements	
5.3 Specific Attribute Inheritance	
6 Conformance	
6.1 Conformance for Specifications Claiming Conformance to WS	
6.2 General Conformance Issues (Non-Normative)	
6.3 Conformance of Intervals	
6.3.1 Intervals and Gluons	
6.3.2 Other Attributes	
6.4 Conformance of Bound Intervals and Sequences	
6.5 Security Considerations (Non-Normative)	
7 Examples using the PIM (Non-Normative)	
7.1 Related Intervals	
7.2 A Meeting Schedule	
Appendix A. Acknowledgments	
Appendix B. Revision History	
Appendix C. PIM to WS-Calendar PSM Transformation C.1 General Transformations	
C.2 Specific Transformations	
C.2.1 Transformation for DateTime and Duration Types	
C.2.2 Transformation for Tolerance Type	
C.2.3 Transformation for Interval and Gluon Types	
C.2.4 Transformation for Relationships	
C.2.5 Transformation for Vavailability and FreeBusy	
Appendix D. PIM to IEC TC57 CIM Intervals and Sequences (No	
Table of Figures	` '
Figure 4-1 The Complete WS-Calendar PIM UML Model. Abstract of Classes changed since WD13 have yellow background	
Figure 4-2 DateTimeType, DateType, TimeType, DurationType, and	d ToleranceType20
Figure 4-3 IntervalType	21
Figure 4-4 Attaching a Payload to an Interval	22
Figure 4-5 Gluons, Intervals, and Relationship Links	24
Figure 4-6 Temporal Relationships	26
Figure 4-7 Temporal RelationshipstartToFinish Negative 0.5 Gap .	
Figure 4-8 RelationLinkType and Relationship Types	
Figure 4-9 Vavailability and Availability Recurrence Rules	
5	

Figure 7-1 PIM Expression of WS-Calendar Examples 3-05	33
Figure 7-2 Simple Meeting Schedule	35
Figure 7-3 PIM Source Classes for DateTimeType and Duration Types	40
Figure 7-4 WS-Calendar Target Classes	40
Figure 7-5 PIM Source Class for ToleranceType	41
Figure 7-6 WS-Calendar Target Classes for Tolerance Type	41
Figure 7-7 PIM IntervalType and GluonType	42
Figure 7-8 WS-Calendar Target IntervalType and GluonType	43
Figure 7-9 PIM RelationLinkType, LinkType, RelationshipType, and TemporalRelationshipType	44
Figure 7-10 PIM Vavailability Package Classes	46
Figure 7-11 Vavailability Package from iCalendar-availability-extension	46
List of Tables	
Table 3-1: Semantics: Foundational Elements	13
Table 3-2: Semantics: Relations, Limits, and Constraints	
Table 3-3: Semantics: Inheritance	14
Table 3-4: Semantics: Describing Intervals	15
Table 7-1 PIM to PSM Mapping for DateTimeType and Duration Types	40
Table 7-2 PIM to PSM Mapping for ToleranceType	41
Table 7-3 PIM to PSM Mapping for IntervalType and GluonType	43
Table 7-4 PIM to PSM Mapping for Attributes of PIM RelationshipType and TemporalRelationshipT	ype. 45
Table 7-5 PIM to PSM Manning for Enumeration Members	45

Introduction 1

- 2 All text is normative unless otherwise labeled. Notes and examples are non-normative; see Section 1.6
- 3 Editing Conventions.

1

8

1.1 Terminology 4

- 5 The key words "MUST", "MUST NOT", "REQUIRED", "SHALL", "SHALL NOT", "SHOULD", "SHOULD
- 6 NOT", "RECOMMENDED", "MAY", and "OPTIONAL" in this document are to be interpreted as described
- 7 in [RFC2119].

1.2 Normative References

9 10 11	[ISO8601]	ISO (International Organization for Standardization). Data elements and interchange formats Information interchange Representation of dates and times, Edition 3, 3 December 2004, (ISO 8601:2004)
12 13 14	[RFC3986]	Berners-Lee, T., Fielding, R., and L. Masinter, Uniform Resource Identifier (URI): Generic Syntax, STD 66, RFC 3986, January 2005. http://www.ietf.org/rfc/rfc3986.txt
15 16	[RFC2119]	Bradner, S., Key words for use in RFCs to Indicate Requirement Levels, http://www.ietf.org/rfc/rfc2119.txt, BCP 14, RFC 2119, March 1997.
17 18	[RFC5545]	Desruisseaux, B. Internet Calendaring and Scheduling Core Object Specification (iCalendar), http://www.ietf.org/rfc/rfc5545.txt, RFC 5545, September 2009
19 20 21 22 23	[UML]	OMG Unified Modeling Language (OMG UML), Infrastructure, Version 2.4.1, Object Management Group. http://www.omg.org/spec/UML/2.4.1/Infrastructure and OMG Unified Modeling Language (OMG UML), Superstructure, Version 2.4.1, http://www.omg.org/spec/UML/2.4.1/Superstructure, Object Management Group, August 2011
24 25	[xCal]	Daboo, C., Douglass, M., and S. Lees, xCal: The XML format for iCalendar, http://tools.ietf.org/html/rfc6321, IETF RFC 6321, August 2011.
26 27	[XMI]	MOF 2.0/XMI Mapping Specification, v2.1, September 2005, Object Management Group, http://www.omg.org/spec/XMI/2.1/ 1

1 3 Non-Normative References

28	1.3 Non-Normative References		
29	[BPEL]	Web Services Business Process Execution Language Version 2.0, 11 April 2007,	
30		OASIS Standard. http://docs.oasis-open.org/wsbpel/2.0/OS/wsbpel-v2.0-OS.html	
31	[BPMN]	Business Process Model and Notation (BPMN) Version 2.0, Object Management	
32		Group, Version 2.0, http://www.omg.org/spec/BPMN/2.0/, January 2011	
33	[EnergyInterop-	v1.0] Energy Interoperation Version 1.0. Edited by Toby Considine. 11 June	
34		2014. OASIS Standard. http://docs.oasis-	
35		open.org/energyinterop/ei/v1.0/os/energyinterop-v1.0-os.html. Latest version:	
36		http://docs.oasis-open.org/energyinterop/ei/v1.0/energyinterop-v1.0.html. PDF is	
37		authoritative.	
38	[Enterprise Arch	nitect] Sparx Enterprise Architect 10.0, used to produce [UML] 2.4.1 diagrams,	
39		EAP and [XMI] version 2.1 files, http://sparxsystems.com/.	
40	[IANA]	The Internet Assigned Numbers Authority, http://www.iana.org.	

ws-calendar-pim-v1.0-cs02 Standards Track Work Product

¹ The UML tools used by the TC support version 2.1, which is not the most recent as of this date.

41 42	[IEC CIM]	IEC 61968/61970, International Electrotechnical Commission, collection of specifications, various dates, http://www.iec.ch ²
43 44	[MDA-Overview]	The Architecture of Choice for a Changing World, Object Management Group, http://www.omg.org/mda/
45 46	[MDA]	OMG Model Driven Architecture Specifications, Object Management Group, http://www.omg.org/mda/specs.htm
47 48	[PIM Examples]	Examples for WS-Calendar Platform-Independent Model (PIM) Version 1.0, OASIS Committee Technical Note, in progress.
49 50	[Relationships]	M. Douglass, Support for Icalendar Relationships, http://tools.ietf.org/html/draft-douglass-ical-relations-02, IETF Internet Draft Version 02, January 7, 2014
51 52 53	[SOA-RAF]	Reference Architecture Foundation for Service Oriented Architecture Version 1.0, 04 December 2013. OASIS Committee Specification. http://docs.oasis-open.org/soa-rm/soa-ra/v1.0/cs01/soa-ra-v1.0-cs01.html PDF is authoritative.
54 55	[SOA-RM]	OASIS Reference Model for Service Oriented Architecture 1.0,October 2006. OASIS Standard. http://docs.oasis-open.org/soa-rm/v1.0/soa-rm.html
56 57 58	[Availability]	C. Daboo, M. Douglass, Calendar Availability, https://datatracker.ietf.org/doc/draft-ietf-calext-availability/, IETF Internet Draft Version 00, 23 March, 2015.
59 60 61 62	WS-Calendar]	WS-Calendar Version 1.0. Edited by Toby Considine and Mike Douglass. 30 July 2011, OASIS Committee Specification. http://docs.oasis-open.org/ws-calendar/ws-calendar-spec/v1.0/cs01/ws-calendar-spec-v1.0-cs01.html (PDF is authoritative)
63 64 65 66 67 68 69 70 71	[XMLSchema]	W3C XML Schema Definition Language (XSD) 1.1, World Wide Web Consortium, Part 1: Structures, S. Gao, C. M. Sperberg-McQueen, H. S. Thompson, N. Mendelsohn, D. Beech, M. Maloney, Editors, W3C Recommendation, 5 April 2012, http://www.w3.org/TR/2012/REC-xmlschema11-1-20120405/. Latest version available at http://www.w3.org/TR/xmlschema11-1/. Part 2: Datatypes, D. Peterson, S. Gao, A. Malhotra, C. M. Sperberg-McQueen, H. S. Thompson, P. Biron, Editors. W3C Recommendation, 5 April 2012, http://www.w3.org/TR/2012/REC-xmlschema11-2-20120405/. Latest version available at http://www.w3.org/TR/xmlschema11-2/

1.4 Namespace

73 There are no XML namespaces defined in this specification.

1.5 Naming Conventions

- 75 This specification follows a set of naming conventions for artifacts defined by the specification, as follows:
- For the names of attributes in UML classes the names follow the lower camelCase convention, with all names starting with a lower case letter. For example, an attribute name might be

temporalRelationship

The names of UML classes follow the upper CamelCase convention with all names starting with an Upper case letter followed by "Type".

TemporalRelationshipType

.

72

74

78

79

80

81

http://webstore.iec.ch/webstore/webstore.nsf/ArtNum PK/49080?OpenDocument

² In this specification, the relevant parts are *IEC 61968-9*, *Edition 2.0*, *October, 2013*, http://webstore.iec.ch/webstore/webstore.nsf/ArtNum_PK/48719?OpenDocument and IEC 61970-301, Edition 5.0, December 2013.

The UML Primitive Type String [UML, Infrastructure]³ is used in this specification.

1.6 Editing Conventions

- 84 For readability, UML attribute names in tables appear as separate words. The actual names are
- lowerCamelCase, as specified above, and do not contain spaces.
- 86 Attribute and type names are usually in an *italic* face.
- 87 All items in the tables not marked as "optional" are mandatory.
- 88 Information in the "Specification" column of tables is normative. Information appearing in the "Note"
- 89 column is non-normative.

83

- 90 Text indicated as "Note" are non-normative.
- 91 All sections explicitly described as examples are non-normative.
- 92 All examples with gray highlight are non-normative.
- 93 All Appendices are non-normative.
- 94 In **[UML]** diagrams, purple background is used for an abstract class.

_

³ See http://www.omg.org/spec/UML/20110701/PrimitiveTypes.xmi

2 Architectural Context [Non-Normative]

In this section we discuss the context in which this specification was developed, its purpose, and selected applications.

2.1 Architectural Basis for the PIM

- 99 The PIM is defined as a more abstract model for describing and communicating schedules as defined in
- 100 [WS-Calendar], [EMIX], [EnergyInterop-v1.0], [OBIX], and [SPC201], among many others. This
- 101 expression uses typical ways of expressing schedule, linked lists, directed graphs, and is consistent with
- algorithms for graph, list, and schedule management.
- 103 In summary, there are several anticipated architectural benefits of the PIM:
 - 1. Expression of schedules in a common manner showing temporal structures and taking advantage of differing views of a single schedule
 - 2. Relocatable subroutines that may be used dynamically at run time
 - Automatable transformations between the abstract and concrete schedules in the PIM and WS-Calendar respectively
 - Broader use of scheduling concepts in other domains and PSMs allowing automatable transformations across other domains
- 111 Schedule and values attached to time intervals in schedule are fundamental to planning and carrying out
- operations is most domains. The WS-Calendar PIM provides a common model for expressing and
- 113 managing such schedules.

95

98

104

105

106

107

108

109

110

124

134

114 2.2 Standards for Representation of Time

- 115 We rely on [ISO8601] for description of date, time, and duration. Many of the concepts in that standard
- are well known to users of iCalendar [RFC5545] and XML Schema [XMLSchema], both of which share
- 117 similar but slightly different subsets of the expressive power of [ISO8601]. For example, we define a
- 118 conformed string for an attribute called *ISO8601Duration* which differs in detail from the perhaps more
- 119 familiar XML Schema and iCalendar.
- 120 PSMs may restrict or profile time expressions in the PIM. For example, many industrial control systems
- define time intervals with start and end time, which is a conformant 8601 definition. For purposes of
- relocatable schedules, as used in e.g. **[EMIX]** and **[EnergyInterop-v1.0]** this PIM uses start time and
- duration only, another conformant 8601 definition.

2.3 Service-Oriented Architecture and the PIM

- 125 WS-Calendar PIM is an information model that may be used to define service request and response
- message payloads. For that purpose it assumes a background of definitions and of roles, names, and
- 127 interaction patterns. Non-normative examples may use terminology defined in the OASIS Standard
- 128 Reference Model for Service Oriented Architecture [SOA-RM].
- 129 Service-Oriented Architecture comprises not only the services and interaction patterns, but also the
- 130 information models that support those services and make the actions meaningful. The WS-Calendar PIM
- is such an information model for expressing schedule and time related information in a consistent manner
- and to permit easy transformation or adaptation into IETF iCalendar related specifications and among
- 133 Platform-Specific Models based on this PIM.

2.4 Model Driven Architecture

- 135 The Object Management Group's Model Driven Architecture [MDA-Overview][MDA] provides a
- framework to describe relationships between Unified Modeling Language [UML] models.
- 137 An instance of MDA has two classes of models:

- A single Platform-Independent Model, abbreviated PIM (pronounced as spelled)
 - One or more Platform-Specific Models, abbreviated PSM (pronounced as if spelled pism)
- The PIM typically captures the more abstract relationships, clarifying the architecture. Each PSM is bound
- 141 to a particular *platform*.

139

146

- The art of establishing an MDA includes defining platforms and a PIM and PSMs, to solve interesting
- important and useful problems. Artifacts expressed in different PSMs may more readily be exchanged
- and understood with reference to the related PIM, making interoperation simpler and semantics more free
- 145 from irrelevant detail.

2.5 The PIM and the WS-Calendar PSM

- In this specification we define a PIM or Platform-Independent Model with respect to which the [WS-
- 148 **Calendar**] specification may be treated as a PSM or Platform-Specific Model; the platform may be
- 149 considered to be iCalendar [RFC5545], [xCal], and [Vavailability].
- We use "the PIM" to mean "the WS-Calendar PIM" in this specification.
- [iCalendar] uses a set of definitions and a platform, developed over many years and much use, to
- express relationships, times, events, and availability. The expression is very simple, but in the aggregate
- 153 relatively complex and less suitable to UML expression—the several key types (components) have sets of
- values, types, and parameters associated with them in a relatively flat hierarchy.
- 155 This PIM addresses the key [WS-Calendar] abstractions in a manner that allows for a better
- 156 understanding of the nature and information model for those abstractions. Our purpose is to create a
- more abstract model of the key concepts in WS-Calendar for easier use in application development,
- 158 standardization, and interoperation. As such, this PIM does not normatively reference any PSM, including
- but not limited to [WS-Calendar].
- 160 The MDA presumes transformations from UML models to UML models. The UML model for [WS-
- 161 **Calendar]** is structured very differently from that of the PIM. We describe the transformation in detail in
- 162 non-normative Appendix C.
- 163 This specification does not rely on any specific MDA tooling or environments to be useful.

2.6 Expression of the PIM UML Model

- The PIM is a [UML] model. We represent the PIM as a normative [XMI] serialization of the PIM UML
- model. The model itself is described using [Enterprise Architect]; an Enterprise Architect Project file is
- part of this work product but is non-normative. Many modeling tools use XMI serialization for model
- 168 exchange.

164

- The terminology for attributes of an object, and how to describe an object or type differs between
- 170 [XMLSchema] and [UML]. Attributes of a class in UML that is expressed in standards mappings to XML
- 171 Schema are called either attributes (expressed in *name=value* format in XML) or elements. Since this
- specification is based on UML, we use the term attribute throughout.⁴
- 173 The PIM model is constrained, and by applying semantic rules the model allows succinctly described
- 174 relocatable graphs of Intervals
- 175 For example, an instance of *IntervalType* (see Figure 4-3 IntervalType) might have only *duration*; the PIM,
- however, describes duration as optional (cardinality 0..1). Rules in this specification show how a specific
- 177 representation is to be interpreted, typically by inheriting values from elsewhere. Conceptually, the actual
- values depend on the context and applied rules.
- An Interval notionally has a start time, but that also is optional in the PIM. Finally, an Interval does not
- have an end time (expressed in Figure 4-3 as dtEnd of cardinality 0. We keep the dtEnd attribute for ease

ws-calendar-pim-v1.0-cs02 Standards Track Work Product

21 August 2015 Page 11 of 47

⁴ There are UML stereotypes to express the nature of an XML Schema export, indicating whether a UML attribute should be represented as an XSDattribute or XSDelement.

- of use in PSMs and for intermediate stages of mapping into the canonical start and duration model, as
- well as mapping into and from models that define intervals with all three of start, end, and duration.
- 183 These characteristics are as defined in [WS-Calendar] and describe an abstract Interval with at most a
- 184 start time and duration. This is in contrast to some historical models that require each interval to contain a
- start and end time, or occasionally start, end, and duration. The added flexibility of relocatable sets or
- 186 schedules comprised of Intervals and Gluons makes the expression of such a relocatable schedule easy
- and reusable, thus permitting a powerful abstraction to be applied to all sorts of scheduling expressions.
- 188 In addition the mapping capability to and from the PIM allows interoperation with systems with less
- 189 conveniently relocatable intervals.

2.7 Structure of the PIM Model and Specification

- The PIM consists of a small number of key classes with a sub-package for the Availability [Vavailability]
- abstractions. We have not otherwise subdivided the core model, but expect that conforming
- specifications and implementations may claim conformance to sub-parts of the PIM, e.g. to only the
- 194 Interval.

- We encourage use of the entire PIM, but understand that some aspects of the abstract model may be
- more complex than needed to address specific problems. We consider such profiles of the PIM to
- 197 themselves be Platform-Specific Models.
- We generally take the names for abstractions in the PIM from the names in **[WS-Calendar]** to simplify
- 199 implementations and mappings.
- 200 Many values in the XML Serialization [xCAL] of iCalendar are conformed strings, that is, strings that meet
- 201 specific defined patterns. We require similar standardized formats for conformed strings, and record the
- type in the PIM using the UML primitive type String. This allows easy transformation between this PIM
- and the PSMs. We include references to [ISO8601] and other specifications in the comments in the
- 204 model.

⁵ Note: The Vavailability definition is in process in the IETF.

3 WS-Calendar PIM Terminology and Semantics

WS-Calendar PIM semantics are defined in this section. The terminology aligns closely with that is **[WS- Calendar]**.

Note: This specification and **[WS-Calendar]** share the same semantics and terminology, which allows easier exchange of information across execution environments as well as consistency across Platform Specific Models related to this specification.

The normative definitions of terms are included here in Section 3.

3.1 Time Intervals and Collections of Time-Related Intervals

We begin with specialized terminology for the segments of time, and for groups of related segments of time. These terms are defined in Table 3-1 through Table 3-4 below.

215 Table 3-1: Semantics: Foundational Elements

205

211

212

Time Segment	Definition
Duration	Duration is the length of a time interval. In the PIM the value set from [ISO8601] is used; informally there are several additional representations for duration in the PIM compared to either [xCal] or [XMLSchema] but all those representations are included. See Section 4.2.
Interval	An Interval has as attributes a single Duration derived from [ISO8601]). An Interval may be part of a Sequence. An entire Sequence can be scheduled by scheduling a single Interval in that sequence. For this reason, Intervals are defined through Duration rather than through dtStart or dtEnd.
Sequence	A Sequence is a set of Intervals with defined temporal relationships. Sequences may have gaps between Intervals, or may be in parallel or overlapping. A Sequence is re-locatable, i.e., it does not have a specific date and time at which it starts or finishes. A Sequence may consist of a single Interval. A Sequence may optionally include a Lineage.
	A Sequence CAN be scheduled or applied multiple times through repeated reference by different Gluons that give specific start time to the Sequence.
Partition	A Partition is a set of consecutive Intervals without gaps or overlap among them. The Partition includes the trivial case of a single Interval. Partitions MAY be used to define a single service or value set that varies over time (a time series). Examples include energy prices over time and energy usage over time.
Gluon	A Gluon influences the serialization of Intervals in a Sequence, though inheritance and through schedule setting. The Gluon is similar to the Interval, but has no effect beyond that of a reference until the Gluon is applied to a referenced Interval or Sequence.
Artifact	An Artifact is the information attached to, and presumably that occurs during or is relevant to the associated Interval. The Artifact is a placeholder. The contents of the Artifact are not specified here; rather the Artifact is an abstract type [UML] that provides an extension base. Artifacts MAY inherit elements as do Intervals within a Sequence. A Conforming specification MUST describe where and why its inheritance rules differ from those in this specification.

The PIM works with groups of Intervals that have relationships between them. These relations constrain the final description for a schedule or a schedule-based service. Relationships can control the ordering of

216

- 218 Intervals in a Sequence. They can describe when a service can be, or is prevented from, being invoked.
- They establish the parameters for how information will be shared between elements using Inheritance.
- The terminology for these relationships is defined in Table 3-2.
 - Table 3-2: Semantics: Relations, Limits, and Constraints

221

222

223

224

Term	Definition
Link	The Link is used by one PIM object to reference another. A link can reference either an internal object, within the same calendar, or an external object in a remote system.
Relationship	Relationships link between Components for Binding. ICalendar defines several relationships, but PIM uses only the CHILD relationship, and that only to bind Gluons to each other and to Intervals.
Temporal Relationship	Temporal Relationships extend the [RFC5545] Relationships to define how Intervals become a Sequence by creating an order between Intervals. The Predecessor Interval includes a Temporal Relation, which references the Successor Interval. When the start time and Duration of one Interval is known, the start time of the others can be computed through applying Temporal Relations.
Availability	Availability expresses the range of times in which an Interval or Sequence can be Scheduled. Availability often overlays or is overlaid by Busy. Availability can be Inherited.
Busy	Busy expresses the range of times in which an Interval or Sequence cannot be Scheduled. Busy often overlays Availability. Busy can be Inherited.
Child, Children	The CHILD relationship type (<i>RelationshipType</i>) defines a logical link (via URI or UID) from parent object to a child object. A Child object is the target of one or more CHILD relationships and may have one to many Parent objects.
Parent [Gluon]	A Gluon (in a Sequence) that includes a CHILD relationship parameter type (<i>RelationshipType</i>) defines a logical link (via URI or UID) from parent object to a child object. A Parent Component contains one or more CHILD Relationships.

WS-Calendar describes how to modify and complete the specification of Sequences. WS-Calendar calls this process Inheritance and specifies a number of rules that govern inheritance. Table 3-3 defines the terms used to describe inheritance, with rewording to address this PIM.

225 Table 3-3: Semantics: Inheritance

Term	Definition
Lineage	The ordered set of Parents that results in a given inheritance or execution context for a Sequence.
Inheritance	Parents bequeath information to Children that inherit them. If a child does not already possess that information, then it accepts the inheritance. WS-Calendar specifies rules whereby information specified in one informational object is considered present in another that is itself lacking expression of that information. This information is termed the Inheritance of that object.
Bequeath	A Parent Bequeaths attributes (Inheritance) to its Children.
Inherit	A Child Inherits attributes (Inheritance) from its Parent.

Term	Definition
Covarying Attributes	Some attributes are inherited as a group. If any member of that group is expressed in a Child, all members of that group are deemed expressed in that Child, albeit some may be default values. These characteristics are called covarying or covariant. A parent bequeaths covarying characteristics as a group and a child accepts or refuses them as a group.
Decouplable Attributes	Antonym for Covarying Attributes. Decouplable Attributes can be inherited separately.

As Intervals are processed, as Intervals are assembled, and as inheritance is processed, the information conveyed about each element changes. When WS-Calendar is used to describe a business process or service, it may pass through several stages in which the information is not yet complete or actionable, but is still a conforming expression of time and Sequence. Table 3-4 defines the terms used when discussing the processing or processability of Intervals and Sequences.

During the life cycle of communications concerning Intervals, different information may be available or required. For service performance, Start Duration and the Attachment Payload must be complete. These may not be available or required during service advertisement or other pre-execution processes. Table 3-4 defines the language used to discuss how the information in an Interval is completed.

Table 3-4: Semantics: Describing Intervals

226

227

228 229

230

231

232

233

234

Term	Definition
Designated Interval	An Interval that is referenced by a Gluon is the Designated Interval for a Series. An Interval can be Designated and still not Anchored.
Anchored	An Interval is Anchored when it includes a Start or End, either directly or through Binding. A Sequence is Anchored when its Designated Interval is Anchored.
Unanchored	An Interval is Unanchored when it includes neither a Start nor an End, either internally, or through Binding. A Sequence is Unanchored if its Designated Interval Unanchored. Note: a Sequence that is re-used may be Unanchored in one context even while it is Anchored in another.
Binding	Binding is the application of information to an Interval or Gluon, information derived through Inheritance or through Temporal Assignment.
Bound Attribute	A Bound Attribute refers to an Attribute and its Value after Binding, e.g., a Bound Duration.
Bound Interval	A Bound Interval refers to an Interval and the values of its Elements after Binding.
Bound Sequence	A Bound Sequence refers to a Sequence and the values of its Intervals after Binding.
Partially Bound	Partially Bound refers to an Interval or a Sequence which is not yet complete following Binding, i.e., the processes cannot yet be executed.
Fully Bound	Fully Bound refers to an Interval or Sequence that is complete after Binding, i.e., the process can be unambiguously executed when Anchored.
Unbound	An Unbound Interval or Sequence is not complete, and must receive inheritance to be fully specified. A Sequence or Partition is Unbound if it contains at least one Interval that is Unbound.

Term	Definition
Constrained	An Interval is Constrained if it is not Anchored and it is bound to one or more Availability or Free/Busy elements
Temporal Assignment	Temporal Assignment determines the start times of Intervals in a Sequence through processing of their Durations and Temporal Relations.
Scheduled	A Sequence or Partition is Scheduled when it is Anchored, Fully Bound, and the schedule is ready to be used.
Unscheduled	An Interval is Unscheduled if it is not Anchored, nor is any Interval in its Sequence Anchored. A Sequence or Partition is Unscheduled if none of its Intervals, when Fully Bound, is Scheduled.
Predecessor Interval	A Predecessor Interval includes a Temporal Relation that references a Successor Interval.
Successor Interval	A Successor Interval is one referred to by a Temporal Relationship in a Predecessor Interval.
Antecedent Interval(s)	Antecedents are an Interval or set of Intervals that precede a given Interval within the same Sequence
Earliest Interval	The set of Intervals at the earliest time in a given Sequence
Composed Interval	A Composed Interval is the virtual Interval specified by applying inheritance through the entire lineage and into the Sequence in accord with the inheritance rules. A Composed Interval may be Bound, Partially Bound, or Unbound.
Composed Sequence	A Composed Sequence is the virtual Sequence specified by applying inheritance through the entire lineage and into the Sequence in accord with the inheritance rules. A Composed Sequence may be Bound, Partially Bound, or Unbound.
Comparable Sequences	Two Sequences are Comparable if and only if the Composed version of each defines the same schedule.

4 The Platform-Independent Model

238 In this section we define the PIM.

237

243

244

245

246

247

248

249250

252

253

- Each subsection has an introduction, a diagram, and discussion of the relationship of the components to the rest of the PIM.
- This Platform-Independent Model (PIM) **[MDA]** describes an abstraction from which the Platform-Specific Model (PSM) of **[WS-Calendar]** and other models can be derived. The intent is twofold:
 - (1) To define an abstraction for calendar and schedule more in the style of web services descriptions, which may be used directly, and
 - (2) To define the PIM as a model allowing easy transformation or adaptation between systems using the family of WS-Calendar specifications (such as [WS-Calendar], [xCal], [iCalendar]) as well as those addressing concepts of time intervals and Sequences (such as [IEC CIM], [EnergyInterop-v1.0], and [EMIX].
 - The following subsections each contain a description of the relevant portions of the model, addressing in turn
- Section 4.1 Overview of the PIM
 - Section 4.2 Classes for Date and Time, Duration, and Tolerance
 - Section 4.3 The Interval Class
- Section 4.4 Payload Attachment to an Interval
- Section 4.5 The Gluon Class
 - Section 4.6 Relationships among Gluons and Intervals
- Section 4.7 Recurrence and the PIM
- Section 4.8 Availability

4.1 Overview of the PIM

4.1.1 Model Diagram

259

260

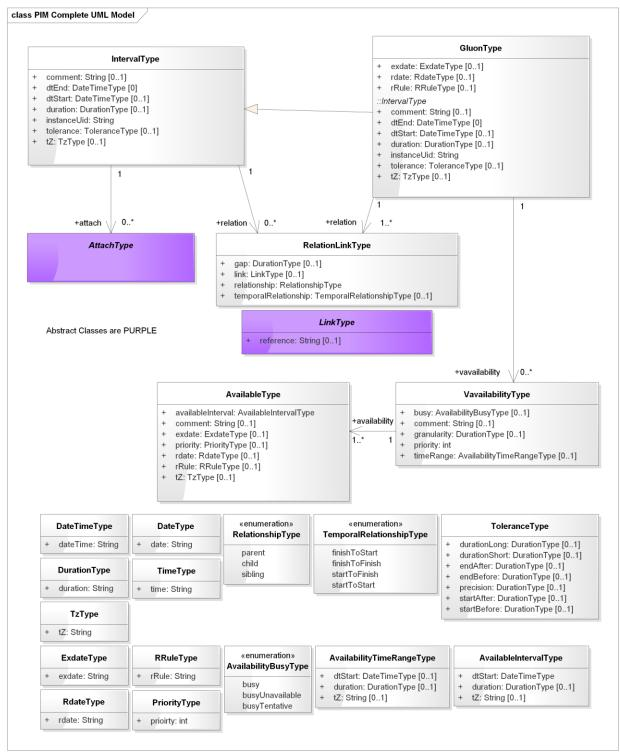


Figure 4-1 The Complete WS-Calendar PIM UML Model. Abstract classes have violet background. Classes changed since WD13 have yellow background.

261262

4.1.2 Discussion

- 265 Primitive types in the PIM express fundamental information related to date, time, and duration, follow
- [RFC5545] [ISO8601] [Vavailabiliity] and are a superset of those expressed in [iCalendar]. Many are
- conformed versions of the **[UML]** primitive type *String*.
- 268 Associations in the PIM are directional, but profiles and PSMs derived or derivable from the PIM MAY
- 269 have non-directional associations, or vary the direction of associations to fit their particular platform(s)
- and purposes.

264

279

280

290

- Note: non-directional associations present a barrier to serializability; we RECOMMEND that PSMs
- 272 typically would use directional associations unless their purpose is to derive further PSMs.
- 273 The cardinality for all attributes and associations is specified in the PIM. Profiles and PSMs with respect
- 274 to the PIM MAY have different cardinality.
- 275 Attachments are made via the abstract class *AttachType* as described in Section 4.4.
- We have used the [RFC5545] and [ISO8601] and [Vavailability] attribute, type, parameter, and value
- 277 names wherever possible for ease of mapping to and from that terminology.
- 278 Per [ISO8601] a fully bound Interval can be described by any two of
 - dtStart—the date & time for the start of the Interval
 - dtEnd—the date & time for the end of the Interval
- duration—the duration of the interval
- In the PIM UML model, the three key values for an interval, only two of which are required in fully bound
- 283 Intervals, are each optional. This permits a conforming PSM to have zero or more of the three key values.
- The PIM generally requires that at most dtStart and duration are used to allow relocatable schedules.
- The Rules in Section 5 describe how information for a bound interval is determined. GluonType is a
- subclass of *IntervalType* but has a more restrictive cardinality for *dtEnd* and for *relation*.
- 287 Classes related to [Vavailability] follow the semantics and cardinality in that specification.
- 288 NOTE: The referenced specification is an Internet Draft and is expected to be updated with a Standards
- 289 Track IETF RFC in the near future.

4.2 Classes for Date and Time, Duration, and Tolerance

- 291 In this section we introduce key concepts and expressions for time including
- 292 DateTime
- 293 DurationType
- ToleranceType
- 295DateType
- 296 ◆ TimeType
- 297 Relationships are described in Section 4.5.
- No timing of events, whether descriptive or prescriptive, can be perfectly accurate within the limits of
- 299 measurement of real systems. Tolerance is an optional attribute that applies to the duration, allowing full
- 300 flexibility in the description of permissible or expected variation in duration.
- The containing Interval might start early or late, end early or late, or have a duration that may be short or
- 302 long with respect to the nominal value. The precision in ToleranceType is a DurationType that expresses
- 303 the precision for tolerances.

_

⁶ This differs from *granularity* in *VavailabilityType*, which describes the availability interval length.

304 4.2.1 Model Diagram

305 306

307

308

309

310

311

312313

314

315 316

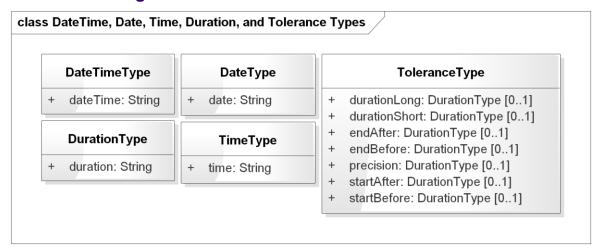


Figure 4-2 DateTimeType, DateType, TimeType, DurationType, and ToleranceType

All DateTime, Date, Time, and Duration values are expressed as conformed strings, that is, the type is *String* and the content of the string determines respectively the date, time, and the duration.

The values of the following SHALL be expressed as conformed strings as described in the normative reference [RFC5545] and as otherwise indicated below. The optional sign for *DurationValueType* MUST be available in PIM conformed strings for *DurationType*, and the allowable patterns excluding sign MUST conform to [ISO8601]. Other than conformed string grammar, the references are as follows:

- DateTime (Section 3.3.5, Date-Time)
- DurationValueType (Section 3.3.6, Duration)
- Date (Section 3.3.4, Date)
- Time ([ISO8601] Section 4.2, Time of Day, and [XMLSchema] Part 2, Section 3.2.8)

Conforming PSMs MUST describe the semantics applied to DateType and TimeType including the application of Time Zones.

NOTE: [XML Schema] has Date, Time, DateTime, and Duration as basic types but not all values (e.g. for Duration) are expressed. Likewise, [RFC5545] defines Date, DateTime, and Duration

321 The class *ToleranceType* is comprised of a set of optional attributes of *DurationType*. Tolerances can be expressed in any combination.

The String values for any attribute of *ToleranceType* SHALL be non-negative or a minus sign SHALL be ignored.

- 325 A PSM SHALL state rules for non-negative *ToleranceType* attributes in their conformance statement.
- 326 PSMs SHOULD specify that the cardinality of tolerance MUST be zero if tolerance is empty.
- Note: The complexity of rules addressing the relationships of tolerances in start, end, and duration will likely lead to implementation-specific rules limiting the concurrent uses of tolerance attributes.
- It is RECOMMENDED that a PSM include consistency requirements and limitations on the attributes of ToleranceType that might be used. It is RECOMMENDED that profiled sets of tolerances be specified by a PSM. PSMs MUST document in their conformance statement any consistency requirements, limitations
- on, and profiled sets of tolerances.
- For example, startAfter = PT5M and startBefore = PT10M indicates that the associated action or the
- interval to which *AttachType* applies may start in the range from ten minutes before the indicated *dtStart*
- 335 to five minutes after the indicated dtStart.
- 336 Tolerances can allow (e.g.) randomization of intervals to ensure that certain activities do not occur
- 337 "simultaneously." Continuing the example, additional deployment semantics for randomization might
- 338 apply to that 15-minute interval.

- 339 PSMs MAY include assumptions or explicit statement of e.g. probability density functions or other
- 340 indications of expected behavior. Such assumptions and/or explicit statements SHALL be included in the
- 341 conformance statement.

344

350

356

362

- 342 Tolerances also express information about schedules that enables the application of optimization
- 343 techniques both across and within schedules.

4.2.2 Discussion

- These concepts are based on [ISO8601] and are as expressed in [iCalendar] as conformed strings. It is
- important to note that *DurationType* is identical to *neither* the XML Schema Specification **[XMLSchema]**
- 347 Duration nor the [xCal] and [iCalendar] specification for duration.
- 348 PSMs MAY express DurationType differently; if so the differences MUST be described in their
- 349 conformance statement.

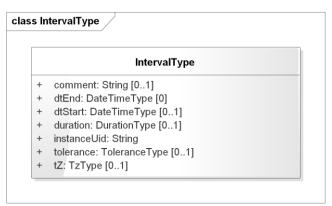
4.2.3 Relationship to other PIM Components

- 351 These concepts are pervasive in the WS-Calendar PIM. The fundamental understanding of time and
- duration must be consistent and identical to that in [iCalendar] for clean interoperation and
- 353 transformation. Documentation of any differences in expression MUST be included in the conformance
- 354 statement for any PSM claiming conformance to this PIM. Moreover, a mapping MUST be provided both
- directions between the types defined here and those in a PSM claiming conformance.

4.3 The Interval Class

- The Interval is fundamental—a bound interval starts at a particular time, runs for a specific duration, and ends at a particular time. This is reflected in Figure 4-3.
- But there are many possible standards-based expressions of a time interval, and significant differences in relocatability of schedules including Intervals depending on choices made in representation.
- We describe the PIM representation in this section.

4.3.1 Model Diagram



363 364

Figure 4-3 IntervalType

⁷ While **[iCalendar]**, **[WS-Calendar]**, and this PIM conform to **[ISO8601]**, only this PIM requires all standard notations from 8601 as well as sign for duration. Likewise **[XMLSchema]** does not include the full specification in **[ISO8601]**. There are duration strings included in **[XMLSchema]** that are not in **[iCalendar]** and *vice versa*.

4.3.2 Discussion

365

377

381 382

383

384

385

386 387

389

- Class IntervalType is the model for a time interval; while logically any two or three of the set {dtStart, dtEnd, and duration} can express an interval, there are significant advantages to adopting a single canonical form, particularly one where the semantics are cleanly expressed. Intervals may be, and are, expressed many ways [ISO8601] section 4.4 This PIM requires a specific expression that optionally includes start time and duration but not end time.
- Individual PSMs may use different expressions, but SHOULD recognize in their design that relocation and scheduling of sets of intervals is a very common operation; as we will show later, an entire schedule of
- 373 Intervals in this WS-Calendar PIM can be scheduled with a single operation, whereas in other
- 374 representations each dtStart and dtEnd might have to be modified when scheduling.
- PSMs SHALL describe their requirements and restrictions on Interval descriptions in their conformance statements.

4.3.3 Relationship to other PIM Components

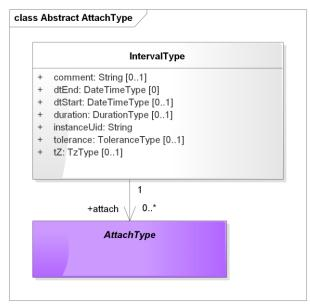
- The information in the *IntervalType* class is fundamental to expression of time interval. **[ISO8601]**.
- To maintain temporal structure while allowing correlated values, payload values are attached to an Interval (or its subclass *GluonType*), as described in the next section.

4.4 Payload Attachment to an Interval

A payload, which may be comprised of multiple subparts within a single class, or a reference, is attached to an Interval. This differs from other approaches that have been taken, such as

- (a) A class containing a value as well as a description of a relevant Interval (e.g. a measurement that applies to an included Interval)
- (b) Associating a particular measurement to an interval (the association is the wrong direction)
- The association is directional, and must be present for use of an Interval object in a concrete way.

388 4.4.1 Model Diagram



390 Figure 4-4 Attaching a Payload to an Interval

4.4.2 Discussion

391

398

403

424

425

- 392 **[WS-Calendar]** (line 219) requires that the Attachment Payload and Start Duration must be complete for
- 393 service performance. In contrast, the PIM defines the cardinality of *attach* to be 0..* to allow for abstract
- 394 schedules, including those to which payloads are bound before use. This mirrors the manner in which
- 395 attribute values are inherited by Intervals during Binding.
- 396 A PSM claiming conformance to this PIM SHALL document in its conformance statement any changes in
- 397 the definition of AttachType and/or the cardinality of associations used for payload attachment.

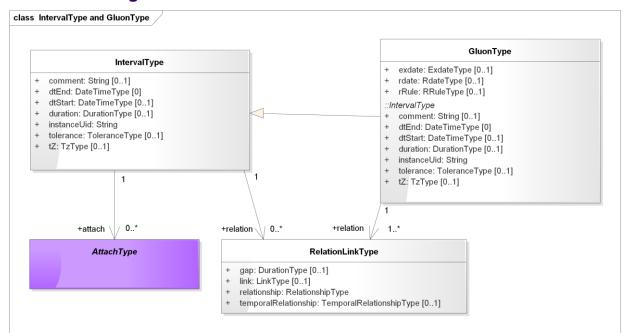
4.4.3 Relationship to other PIM Components

- 399 The *IntervalType* is fundamental; application information is attached to objects of class *IntervalType* by a
- 400 clear, directional association. This makes the temporal structure of schedules independent of associated
- 401 information, and of the nature of the associated information by judicious definition of concrete (non-
- 402 abstract) attachment types.

4.5 The Gluon Class

- A Gluon may be thought of as a reference to a Sequence (a set of temporally-related intervals), with the
- same attributes as an Interval for simplicity of inheritance.
- 406 A sequence MAY be referenced by zero or more gluons; the view of a sequence and the values as
- applied by the Rules in Section 5 are determined by attribute values in the referencing Gluon and values
- 408 that may be inherited from the referencing gluon such as start time and duration.
- 409 More formally, a *Gluon* references schedules comprised of temporally related Intervals and Gluons, while
- 410 providing that logical information such as the duration of Interval objects may be stated explicitly or be
- 411 determined by inheritance from the respective Lineages.
- 412 The structure defined enables the creation of directed graphs of Interval objects with reuse of
- 413 components. Those sub graphs may therefore act as reusable sub-schedules, or considered as sub-
- routines. See Section 7 Examples using the PIM (Non-Normative).
- 415 The Gluon acts as a reference into a graph of time-related Intervals or Gluons, allowing differing schedule
- views depending on the referenced Interval. For example, a room schedule that includes room
- 417 preparation, meetings, and room cleanup could have a gluon pointing to the preparation Interval for those
- interested in the preparation starting point and associated actions, and another Gluon pointing to the start
- 419 of the meetings.
- 420 GluonType has optional recurrence attributes. Recurrence Rules, Exception Dates, and Recurrence
- 421 Dates may be necessary to express recurrences, hence are optional. See also Section 4.8.
- RRuleType is an xCal recurrence rule as defined in [RFC5545] Section 3.8.5. The recurrence might be (e.g.) Yearly. The expression is in iCalendar syntax is a conformed string.
 - ExdateType expresses exception dates [RFC5545] Section 3.8.5.
 - RdateType expresses recurrence dates [RFC5545] Section 3.8.5
- 426 GluonType is a subclass of IntervalType with optional recurrence information, and the added requirement
- that at least one RelationLinkType is associated with a Gluon; IntervalType has zero or more associated
- 428 RelationLinkType.

429 4.5.1 Model Diagram



431 Figure 4-5 Gluons, Intervals, and Relationship Links

Note in Figure 4-5 that the minimum number of relations for a Gluon is 1; Intervals need have no relationships. Only Gluons may have an associated Vavailability.

4.5.2 Discussion

430

432

433

- Gluons are Intervals with at least one relation required. One could think of the Gluon as an optional container for values to "fill in" Interval attributes dynamically and depending on the relationships among the instances.
- Note: This technique is used in **[EMIX]** and **[EnergyInterop-v1.0]** to build energy schedules with varying values but consistent lengths.
- More generally, a Gluon can be thought of as a pointer into a Sequence, which is a time-related set of intervals. With Gluons and inheritance rules, missing scheduling information can be dynamically included in a Sequence.
- If one considers the unscheduled Sequence and referencing Gluons as a subroutine or template, than a Gluon defines an instance or invocation of that template.
- Several Gluons MAY exist (and be advertised) pointing into a given Sequence. When used in this manner, effectively each Gluon acts as a Service Entry Point for interacting with that template
- Each Gluon (service entry point) may in turn be associated with additional information: a different price, a different schedule of availability, and so on. Alternately, a Gluon makes the entire instance associated with each entry point actionable by scheduling that Sequence. (SeeTable 3-1).
- 450 If a Gluon includes Recurrence, that Recurrence is not inherited by the referenced Sequence. Rather the 451 sequence is invoked multiple times in accord with the rules of Recurrence. As an example, consider a 452 Sequence that lacks only a Start DateTime (*dtStart*) to be scheduled. Recurrence in the Gluon would 453 define an array of Start DateTimes. The result can be computed by Scheduling that Sequence N times,
- 454 once with each element in that array.
- Recurrence in Gluons MAY NOT be inherited; the recurrence closest to a referenced Sequence is applied as above.

- 457 PSMs that claim conformance to this PIM MAY permit inheritance rules for recurrence, in which case they
- 458 MUST specify those rules in their conformance statement.

459 4.5.3 Relationship to other PIM Components

460 Gluons contain values that may be inherited or overridden in its children in accordance with Section 5.

4.6 Relationships among Gluons and Intervals

- Relationships between objects of *IntervalType* are accomplished with *RelationLinkType*. It contains an abstract class *LinkType* that is a String.
- The Temporal Relationship and gap together determine the relationship of the referencing Interval and referenced Interval instances.
- Note: In **[WS-Calendar]**, **[RFC5545]**, and **[xCal]** the LinkType is a UID, a URI **[RFC3986]**, or a reference string. This supports both distributed schedules and local identifiers that need not be fully qualified as
- would be a UID or a URI. In the PIM, we use a string, without defining the precise type or uses of that reference—that is left to the PSMs.
- The gap SHALL be described by class *DurationType*, which has a conformed string to the pattern of
- duration [ISO8601] extended by [RFC5545] to add a "+" or "-" sign. For example, a gap of P-1H with
- Temporal Relationship *startToStart* means that the referenced Interval starts one hour before the
- 473 referencing Interval.

461

480

481

482

483

484

485

486

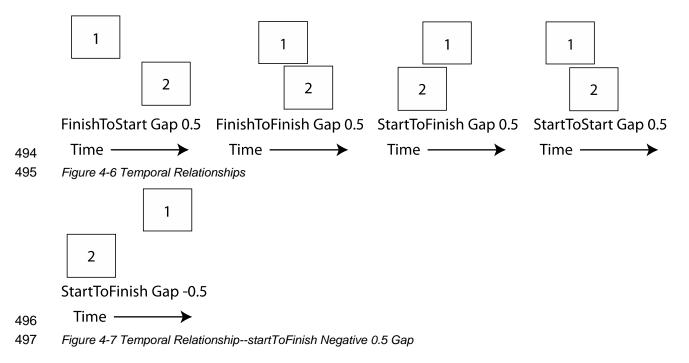
487

- The absence of a sign in the *duration* String SHALL specify a positive value, that is, be treated as if a "+" sign was present.
- The absence of a gap attribute in a PIM object SHALL specify a gap of zero duration. An explicit gap of zero duration may be expressed as e.g. P0H.
- The *TemporalRelationshipType* enumeration describes the relationship with respect to the referencing and referenced Interval:
 - finishToStart (the conventional, the referenced interval is after the Finish of the referencing Interval, with an optional gap)
 - *finishToFinish* (the end of the referencing Interval aligns with the end of the referenced Interval, with an optional gap)
 - startToFinish (the start of the referencing Interval aligns with the end of the referenced Interval, with an optional gap)
 - *startToStart* (the start of the referencing Interval aligns with the start of the referenced Interval, with an optional gap.
- 488 RelationshipType SHALL indicate that the linked Interval is a *child* of the linking object.⁹
- If Relationship Types beyond *child* are available in a PSM, that PSM SHALL describe any values other than *child* including syntax and semantics in its conformance statement.
- Note that the short forms for the temporal relationships listed in **[WS-Calendar]** are not used in the PIM.
- In Figure 4-6 we show two intervals with each of the temporal relationships. Figure 4-7 shows a gap of negative 0.5.

_

⁸ [ISO8601] duration is unsigned but otherwise more expressive than that in [RFC5545] or in [XMLSchema].

⁹ **[WS-Calendar]** and **[xCal]**, as do many IETF RFCs, also include in the relationship enumeration an extension point (x-name) and an IANA-registered xCal token (iana-token) **[IANA]**. These are not part of the PIM. **[Relationships]**, an Internet Draft, adds an additional relationship type.



4.6.1 Model Diagram

498




Figure 4-8 RelationLinkType and Relationship Types

4.6.2 Discussion

501

- The PIM supports a complete set of the common relationships between time intervals, as used by and
- expressed in facility, energy, and other schedules, project management tools, and business process
- definitions extending e.g. [BPEL] and [BPMN].
- The relationships are expressed using the (unsigned) temporal relationship, the (signed) temporal gap
- between intervals, and the *RelationshipType* between Gluons and Intervals.
- 507 A gap SHALL be treated as a signed Duration.
- ToleranceType attributes SHALL be treated as an unsigned Duration. If a minus sign is present in a
- 509 Duration expressing a Tolerance it SHALL be ignored.
- 510 The PIM SHALL permit only CHILD as *RelationshipType*. Note that other values in the *RelationshipType*
- enumeration match those in [RFC6321].
- 512 Complex structures can be built from primitive relationships, used in data structures, or passed in service
- 513 invocations, and interpreted unambiguously.
- Note: In contrast with the WS-Calendar PSM, *LinkType* contains only a string. The broader range of links
- in the WS-Calendar PSM includes a UID, a URI, or other kind of reference (implementation-defined).
- Since the abstract link is conceptually a pointer in the PIM, we define a single kind of reference there. It is
- maintained as a class to allow a diversity of PSM definitions including but not limited to [WS-Calendar].
- A PSM claiming conformance to the PIM SHALL document how it defines, manages, and maintains links.
- The conformance statement for a PSM SHALL describe uniqueness of references in that PSM.

4.6.3 Relationship to other PIM Components

- 521 The PIM allows the common and complete set of temporal relationships between time intervals to be
- 522 expressed with optional offsets (the optional *Gap*), while abstracting the details of the relationship into the
- 523 RelationLinkType class.
- The abstraction maps cleanly to (e.g.) project management schedules and business process descriptions.

525 4.7 Recurrence and the PIM

- Recurrence (see [RFC5545]) applies both in Availability and in Gluons. See the respective sections for
- 527 details.

528

539

541

4.8 Availability

- 529 Availability is a means for describing when an actor can be available, or its complement, not available.
- The WS-Calendar PIM includes the necessary classes to express Availability as in [Vavailability].
- Note: Historically in iCalendar ([RFC5545] and predecessors), FreeBusy values conveyed information
- that is more effectively conveyed by Vavailability. FreeBusy requested all information from a calendar;
- 533 Vavailability conveys information for a specific purpose known to the responder.
- The class VavailabilityType includes an interval, which may be partially specified or unspecified, in which
- all blocks of *granularity* size are busy per the *busy* attribute *busy*, *busy-unavailable*, *busy-tentative*.
- 536 The entire *timeRange* is *busy* for the purposes of a specific use.
- The class *AvailabilityTimeRangeType* MAY have a start time (optional), and if a start time is present MAY contain a duration (optional). It can accordingly apply to
 - (1) All time (no dtStart, no duration) (if timeRange is not present, all time is indicated)
- 540 (2) A half-infinite interval (dtStart, no duration)
 - (3) A bound interval (dtStart, duration)
- 542 The granularity MAY be present and describes the size of the time blocks used for expressing
- Availability—for example, for one-hour blocks, *granularity* would be the string P1H.
- An optional comment is in VavailabilityType and in AvailableType.

- 545 Against this backdrop, the associated Available Type objects indicate available times with an
- 546 AvailableIntervalType having dtStart and optionally duration and tZ (time zone).
- 547 Note: AvailableIntervalType describes a fully bound interval, while AvailabilityTimeRangeType describes
- an interval that may be partially or not bound.

4.8.1 Model Diagram

549

550 551

552553

554

555 556

557

558 559

560

561 562

563

564




Figure 4-9 Vavailability and Availability Recurrence Rules

4.8.2 Discussion

The purpose of the Vavailability classes shown in Figure 4-9 is to express the key platform-independent semantics for availability. This functionality is an Internet Draft and will be reissued as a Standards Track RFC in early 2015.

The following recurrence types are drawn from [RFC5545]:

- RRuleType is an xCal recurrence rule as defined in [RFC5545] Section 3.8.5. The recurrence might be (e.g.) Yearly. The expression is in iCalendar syntax is a conformed string.
- ExdateType expresses exception dates [RFC5545] Section 3.8.5.
- RdateType expresses recurrence dates [RFC5545] Section 3.8.5
- *PriorityType* expresses priority for the enclosing AvailableType object **[Vavailability]** and **[RFC5545]** Section 3.8.1.9.
- Comment is an optional string.

4.8.3 Relationship to other PIM Components

- The Availability Package uses recurrence relationships from **[Vavailability] [RFC5545] [RFC6321].** This allows consistent expression to express availability for (e.g.) Demand Response events in
- 567 **[EnergyInterop-v1.0].** Vavailability is not used by other parts of the PIM.

5 Rules for WS-Calendar PIM and Referencing Specifications

570 There are five kinds of conformance that must be addressed for WS-Calendar PIM and for specifications 571 that claim conformance to this PIM.

- Conformance to the *inheritance rules*, including the direction of inheritance
- **Specific attributes** for each type that MUST or MUST NOT be inherited
- Conformance rules that Referencing Specifications MUST follow
- Description of **Covarying attributes** with respect to the Reference Specification
- **Semantic Conformance** for the information within the artifacts exchanged
- We address each of these in the following sections

5.1 Inheritance in WS-Calendar PIM

- In this section we define rules that define inheritance including direction.
- 580 I1: Proximity Rule Within a given lineage, inheritance is evaluated though each Parent to the Child
- before what the Child bequeaths is evaluated.
- 582 I2: Direction Rule Intervals MAY inherit attributes from the nearest gluon subject to the Proximity Rule
- and Override Rule, provided those attributes are defined as Inheritable.
- 13: Override Rule If and only if there is no value for a given attribute of a Gluon or Interval, that Gluon or
- 585 Interval SHALL inherit the value for that attribute from its nearest Ancestor in conformance to the
- 586 Proximity Rule.

568

569

572

573

574

578

596

- 587 **I4: Comparison Rule** Two Sequences are equivalent if a comparison of the respective Intervals
- 588 succeeds as if each Sequence were fully Bound and redundant Gluons are removed.
- 589 **I5: Designated Interval Inheritance** [To facilitate composition of Sequences] the Designated Interval in
- 590 the ultimate Ancestor of a Gluon is the Designated Interval of the composed Sequence. Special
- conformance rules for Designated Intervals apply only to the Interval linked from the Designator Gluon.
- 592 **I6: Start Time Inheritance** When a start time is specified through inheritance, that start time is inherited
- only by the Designated Interval; the start time of all other Intervals are computed through the durations
- and temporal; relationships within the Sequence. The Designated Interval is the Interval whose parent is
- 595 at the end of the lineage.

5.2 Covarying Elements

- 597 Some attributes of PIM objects may be **covarying**, meaning that they change together. Such elements
- are treated as a single element for inheritance: they are either inherited together or the child keeps its
- 599 current values intact.
- Note: This becomes important if one or more of a covarying set have default values.
- 601 If any covarying attributes are present, then inheritance SHOULD deem they are all present, and
- SHOULD assign those without specific definition appropriate default values.
- A PSM SHALL describe definition and treatment of covarying elements in its conformance statement.

5.3 Specific Attribute Inheritance

- In PIM classes the following attributes MUST be inherited in conformance to the Rules (same for Gluons and Intervals):
- 607 dtStart
- 608 dtEnd
- 609 Duration

610 611	Designated Interval (Gluon, special upward inheritance rule)Tolerance
612	The following attributes MUST NOT be inherited
613	 instanceUid (Gluons and Intervals)
614	 Temporal Relationships (between Intervals)
615	Relationship Links

6 Conformance

616

618

619

625 626

627

628

629

630

631

632

633

634

635

636

637 638

639

640 641

642

643 644

645

646

647

This section specifies conformance related to the information model contained in this specification.

6.1 Conformance for Specifications Claiming Conformance to WS-Calendar PIM

- Specifications that claim conformance to the WS-Calendar PIM SHALL specify inheritance rules for use within their specification.
- These rules SHALL NOT modify the Proximity, Direction, or Override Rules. If the specification includes covarying attributes, those attributes and their default values SHALL be clearly designated in the specification and in the PSM conformance statement.

6.2 General Conformance Issues (Non-Normative)

Standards that claim conformance to this specification may need to restrict the variability inherent in the expressions of Date and Time to improve interoperation within their own interactions. Aspects of Date and Time that may reward attention and conformance statements include:

- Precision Does the conforming specification express time in Hours or in milliseconds? Fiveminute intervals? A PSM claiming conformance to this PIM SHOULD select a consistent precision.
- Time Zones and UTC Business interactions have a "natural" choice of local, time zone, or UTC based expression of time. Intents may be local, as they tie to the business processes that drive them. Tenders may be Time zone based, as they are driven by the local business process, but may require future action across changes in time and in time zone. Transaction recording may demand UTC, for complete unambiguity. The specification cannot require one or another, but particular business processes may require appropriate conformance statements. A PSM claiming conformance to this PIM SHALL detail Time Zone treatment as well as assumptions and implicit values.
- Business Purpose The PIM does not distinguish between different uses of objects that may have different purposes. For example, a general indication of capability and/or timeliness may be appropriate for a market tender, and an unanchored Sequence may be appropriate. In the same specification, performance execution could require merely that the Gluon Anchor the Interval. If the distinction between Unanchored and Anchored Interval is necessary for a particular use, the PSM claiming conformance SHALL indicate the proper form for each of its uses.

6.3 Conformance of Intervals

6.3.1 Intervals and Gluons

- Intervals SHALL have *duration* AND optionally *dtStart*. If a non-compliant Interval is received in a service operation or by reference with a value for *dtEnd*, then *dtEnd* SHALL be ignored.
- Within a Sequence, at most one Interval MAY have a dtStart or a dtEnd.
- Specifications that claim conformance SHALL define the business meaning of zero duration Intervals or prohibit zero duration intervals, and include that definition or prohibition in their conformance statement.

653 6.3.2 Other Attributes

654 A Gluon MAY have a dtStart value.

6.4 Conformance of Bound Intervals and Sequences

Actionable services require Bound Intervals as part of a Bound Sequence. Services may include Intervals that are not bound for informational or negotiation purposes. Some of these are modeled and described as constraints in the UML models that have been produced separately.

- Intervals SHALL have values assigned for dtStart and duration, either explicitly or through inheritance
- Intervals SHALL have no value assigned for dtEnd

655

656 657

658 659

660

661 662

663

664

665

666

667

668

669

670

671

672

- Within a Sequence at most the Designated Interval may have dtStart and duration with a value specified or inherited.
- If Sequences are composed to create other Sequences, then the Designated Intervals within the composing Sequence are ignored.
- Any specification claiming conformance to the WS-Calendar PIM MUST satisfy all of the following conditions:
 - Follow the same style of inheritance (per the Rules)
 - Specify attribute inheritability in the specification claiming conformance
 - Specify whether certain sets of elements must be inherited as a group or specify that all elements can be inherited or not on an individual basis

6.5 Security Considerations (Non-Normative)

- The WS-Calendar PIM describes an informational model. Specifications claiming conformance with the WS-Calendar PIM are likely to use the schedule and interval information as but a small part of their overall communications.
- Specifications involving communication and messages that claim conformance to this specification should select the communication and select from well-known methods to secure that communication appropriate to the information exchanged, while paying heed to the costs of both communication failure and of inappropriate disclosure. To the extent that iCalendar schedule servers are used, the capabilities of security of those systems should be considered as well. Those concerns are out of scope for this specification.

7 Examples using the PIM (Non-Normative)

- We include several examples drawn from a variety of sources. These examples were created to illustrate facility scheduling, energy scheduling, and related topics.
- The dashed lines in the Object Diagrams are not UML, but are a graphical depiction of the links, with the head of the arrow indicating the referenced (linked) Interval and the tail indicating the referencing (linking)
- A separate Committee Technical Note **[PIM Examples]** is in progress with examples including ones drawn from those in **[WS-Calendar]** and other specifications.

7.1 Related Intervals

682

689

691 692

693

694

This example is based on Example 3-05, line 483 in [WS-Calendar].

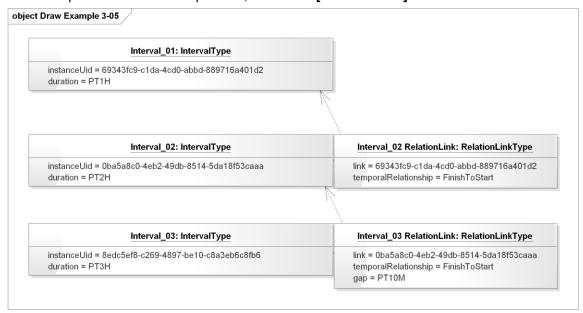


Figure 7-1 PIM Expression of WS-Calendar Examples 3-05

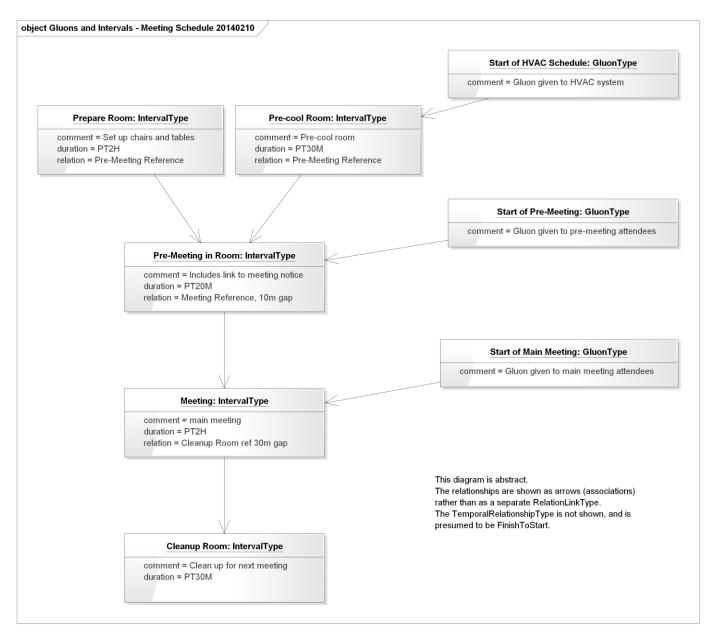
In this diagram, a Gluon could refer to the Sequence with a reference to Interval_03.

7.2 A Meeting Schedule

- 695 Consider a meeting scheduled for a specific time say 2pm and lasting two hours.
- The meeting itself can be represented (and scheduled with attendees) as a single interval with duration 2 hours.
- To carry out the meeting, there are other activities both before and after, and possibly during, the meeting time. See Figure 7-2 Simple Meeting Schedule below.
- First, the room needs to be set up for the meeting. The Heating, Ventilating, and Air Conditioning system (HVAC) may need to pre-cool the room for the scheduled number of attendees. And the room needs to be cleaned up before setup for the next meeting.
- Each of these activities can be scheduled separately, and done by different actors. But they need to be completed to set up and restore the room.
- Also consider a pre-meeting of the leaders in the room, starting 30 minutes before the main meeting, and lasting 20 minutes so the leaders can meet and greet attendees.
- The gluons on the right are references into the sequence of intervals; the respective sequences are *child* to the respective Gluons.

709 (1) The start of the HVAC pre-cooling is given to the HVAC control system

- (2) The start of the main meeting gluon is given to the meeting attendees
- Additional gluons could be given to (e.g.) the room set-up team, pointing to the Prepare Room interval, and to the Pre-Meeting interval for the meeting leaders.
- Additional elaboration might include the pre-purchase of energy for the pre-cooling (or committing in an energy schedule, which the HVAC control system uses to balance energy use through the day to avoid demand charges.
- Finally, the actions are all based on where you reference the schedule—working back from the start time (inherited from the start of main meeting gluon) the pre-meeting is 30 minutes earlier, and the setup is 2 hours and 30 minutes earlier.
- The HVAC schedule gluon might be all that the control system needs, combined with the knowledge from the schedule that the meeting is over in 2 hours 30 minutes after the 30-minute pre-cool period, and that cleanup takes another 30 minutes.
- We have not tried to show all possible schedules and variations perhaps the setup takes longer but is finished earlier, using an *endBefore* tolerance (and a zero *endAfter* tolerance).
- Note that this schedule may be used for any meeting the start time can be placed in a gluon that references the Meeting interval. Likewise, the length could also be inherited from that same gluon. The structure of the schedule would be determined by facility policy (e.g. "you must allow two hours for setup"), and the schedule itself is relocatable and reusable.
- The figure is informal, and does not reflect all the details of relationships (the arrows indicate the relationships which are not otherwise shown with relations and IDs).



731 Figure 7-2 Simple Meeting Schedule

732 Appendix A. Acknowledgments

733 The following individuals have participated in the creation of this specification and are gratefully

734 acknowledged:

735 Participants:

Bruce Bartell Southern California Edison

Chris Bogen US Department of Defense (DoD)

Edward Cazalet Individual

Toby Considine University of North Carolina at Chapel Hill

Robin Cover OASIS

William Cox Individual

Sharon Dinges Trane

Michael Douglass Rensselaer Polytechnic Institute

Craig Gemmill Tridium, Inc.

Dave Hardin EnerNOC

Gale Horst Electric Power Research Institute (EPRI)

Gershon Janssen Individual

Ed Koch Akuacom Inc.

Benoit Lepeuple LonMark International

Carl Mattocks Individual

Robert Old Siemens AG

Joshua Phillips ISO/RTO Council (IRC)

Jeremy Roberts LonMark International

David Thewlis CalConnect

Revision	Date	Editor	Changes Made
01	November 15 2012	William Cox	Initial Draft based on contributed models
02	December 20 2012	William Cox	First draft conformance section. Added explanatory text in individual model sections. GluonType is now a subclass of IntervalType, rather than GluonType having an association to IntervalType.
03	January 31, 2012	William Cox	Completed most sections; indicated questions for the TC as "EDITOR'S NOTE"s. Model is the same as for WD02. WD03 contains a quotation with modifications from the WS-Calendar conformance sections.
04	April 10, 2013	William Cox	Update with responses to questions from WD03; minor changes to the model and many clarifications based on meeting discussions. Included differences between the normative semantics and conformance sections and WS-Calendar 1.0 as non-normative Appendices.
05	April 24, 2013	William Cox	Addressed remaining Editor's Notes from previous Working Drafts. Changed cardinality for attachment from [11] to [01] in parallel with unbound attributes expressed in UML. Prepared text for public review.
06	16 January 2014	William Cox	Simplification of relations and LinkType. Addition of instance (object) diagrams to express examples. Includes PIM to WS- Calendar-as-PSM mapping.
07	17 January 2014	William Cox	Addresses comments from TC review of WD06. Eliminated unused DurationParameterEnum, corrected gap to DurationStringType (with no tolerance values), eliminated iana-token and x-name relationship types. Identified but did not correct the application of tolerance to dtStart, dtEnd, and duration. Clarified intended sources of examples. Eliminated unused classes and objects in the model.
08	13 March 2014	William Cox	Simplifies the DurationType, moves tolerance to IntervalType instead of the former DurationValueType. Completed PIM-PSM mapping, updated references, other editorial and technical clarity change. Updated diagrams to express updated model.

Revision	Date	Editor	Changes Made
09	21 April 2014	William Cox	First inclusion of mapping descriptions. Clarified DateTimeType and DurationType relationship to ISO 8601. Many minor edits; minor model changes.
10	08 May 2014	William Cox	Edits throughout based on meeting discussion. lowerCamelCase for ToleranceType, textual changes, and updated diagrams.
11	31 July 2014	William Cox	Address comments from second Public Review. Normative reference to and comparisons to WS-Calendar have largely been removed. Much text has been moved to non-normative sections or appendices. Diagrams and the model were updated.
12	03 August 2014	William Cox	Completed addressing comments from second Public review. Significant modifications to Availability, and simplification of DurationType. Deleted FreeBusy. Detailed corrections to attribute names to align with model. Model updated to reflect corrections, and all figures for PIM UML were updated.
13 and Committee Specification 01	14 August 2014	William Cox	Address one comment from TC members, changed all attributes including those in enumerations to lowerCamelCase (ToleranceType, BusyType, RelationshipType). Minor editorial corrections. Use of italic is more consistent except in Appendix C.
14	13 March 2015	William Cox	Addresses many comments subsequent to CS01/WD13. Changes include cardinality refinements, integration of Vavailability in the PIM, Recurrence classes including Rrules, Exdate, simplification of type naming, and NIEM-like separation of conformed string definitions from classes. DateType and TimeType were included (DateType from ISO8601, TimeType after XML Schema).
15	22 April 2015	William Cox	Changes to address Public Review and other comments. Corrected Vavailability classes, added recurrences to Gluons consistent with RFC5545. Editorial corrections. Defined recurrence inheritance as disallowed for Gluons.

740 Appendix C. PIM to WS-Calendar PSM Transformation

- 741 MDA instances include a Platform-Independent Model (PIM), defined in this specification, and a
- 742 transformation to one or more Platform-Dependent Model (PSM). In this section we briefly describe the
- mapping from this PIM to [WS-Calendar] (considered as a PSM).
- Largely the same data types and conformed strings for instance values are used in the PIM, to ensure
- that the transformation is straightforward.
- Diagrams with golden class backgrounds are from [WS-Calendar]; diagrams with light class backgrounds
- 747 are from this PIM.
- 748 A UML model for WS-Calendar is of a different style from this PIM. WS-Calendar expresses the
- 749 information for Intervals, Gluons, and other classes in terms of collections of Parameters, Properties, and
- Value Types, held in those collections with others that may not reflect the abstractions of WS-Calendar.

751 C.1 General Transformations

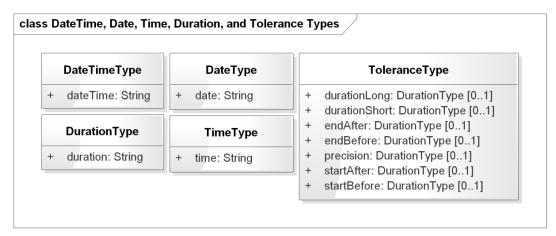
- 752 On inspection the transformations between the PIM model and the [XMLSchema] for [WS-Calendar] are
- 753 generally clear. The classes in the PIM are similar or identical to those in [WS-Calendar] including
- 754 attribute/element names, but are arranged as simple classes rather than collections of properties within a
- 755 potentially larger set of properties.

C.2 Specific Transformations

- 757 In the following subsections we describe transformations from the PIM to the WS-Calendar PSM.
- 758 In WS-Calendar an Interval or Gluon is a Vcalendar component, expressed as a subclass of
- 759 ICalendar::VcalendarContainedComponentType.
- That class informally contains sets of Properties, Values, and Parameters, based on the widely used
- 761 iCalendar definition. The PIM does not distinguish between parameters, values, and properties and the
- 762 differing types.
- 763 In the subsections below we describe the transformations for
- DateTime and Duration Types, the fundamental types for talking about time and schedule
- 765 ToleranceType
- Intervals and Gluons
- 767 Relationships
- 768 Vavailability

769 C.2.1 Transformation for DateTime and Duration Types

- DateTimeType and DurationType use [ISO8601] conformed strings. In transforming objects of these PIM
- 771 classes the values must be expressible in the target PSM. The following two figures show selected WS-
- 772 Calendar classes and the PIM classes DateTimeType, DurationType, and ToleranceType.
- There are different conformed strings for DurationType and DateTimeType. The PIM uses [ISO8601]
- duration and date time semantics; these are isolated in the PIM classes DateTimeType and DurationType
- to facilitate mapping to classes in PSMs including those based on [WS-Calendar] and [XMLSchema].



776

777

778

Figure 7-3 PIM Source Classes for DateTimeType and Duration Types

class Mapping Information - DateTime and Duration BasePropertyType BasePropertyType «XSDcomplexType» «XSDcomplexType» ICalendar-props::DatetimePropertyType ICalendar-props::DurationPropType «XSDelement» «XSDelement» ext_ref_9 :date-time duration :DurationValueType BaseParameterType «XSDcomplexType» ICalendar-wscal-extensions::DurationParameterType «XSDelement» duration :duration dateTime string

779

Figure 7-4 WS-Calendar Target Classes

780 781 782

Table 7-1 PIM to PSM Mapping for DateTimeType and Duration Types

«XSDsimpleType»

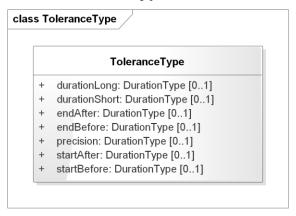
ICalendar-valtypes::DateTimeType

PIM Class Name	WS-Calendar Class Name	Notes
DateTimeType	ICalendar-valtypes::DateTimeType	Restrictions on ISO8601 strings when mapped to RFC5545 strings
DurationType	ICalendar-valtypes::DurationValueType	Restrictions on ISO8601 duration strings when mapped to RFC5545 strings; Gap is signed as in [WS-Calendar]. DurationType must be nonnegative for ToleranceType.

«XSDsimpleType»

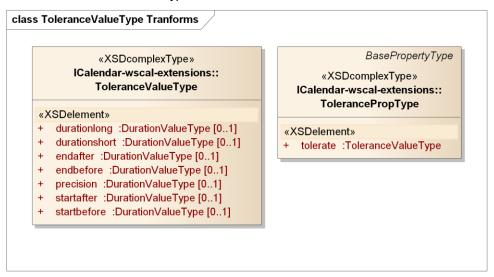
ICalendar-valtypes::DurationValueType

783 C.2.2 Transformation for Tolerance Type



784 785

Figure 7-5 PIM Source Class for ToleranceType



786 787

788

789

790

791

792

Figure 7-6 WS-Calendar Target Classes for Tolerance Type

The PIM ToleranceType is identical with minor differences in attribute names and types to the WS-Calendar class with the same function, as shown in Figure 7-5 and Figure 7-6 above.

The differences are

- The PIM uses DurationType rather than the WS-Calendar DurationValueType
- The PIM uses ToleranceType rather than the WS-Calendar ToleranceValueType
- The PIM attribute names are in lowerCamelCase rather than lower case.

Table 7-2 PIM to PSM Mapping for ToleranceType

PIM Class Name	WS-Calendar Class Name	Notes
ToleranceType	ICalendar-wscal-extensions:: ToleranceValueType	Attributes map respectively to attributes of the same name with lowerCamelCase in PIM ToleranceType. Types map per Section C.2.1.

C.2.3 Transformation for Interval and Gluon Types

We treat the Gluon and Interval together; GluonType is a subclass of IntervalType, and extends IntervalType as shown in Figure 7-7:

- Changing the cardinality of the attribute *relation* to require one or more *relation*s
- Optionally including Vavailability

796 797

798

799

800

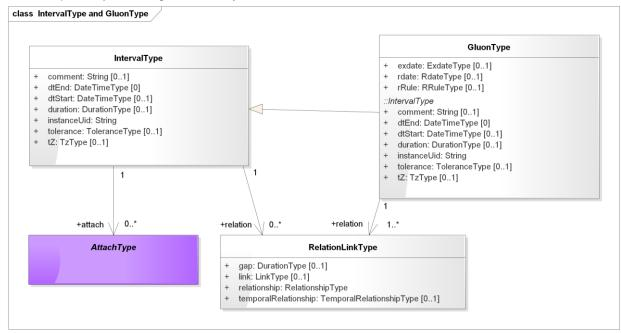


Figure 7-7 PIM IntervalType and GluonType

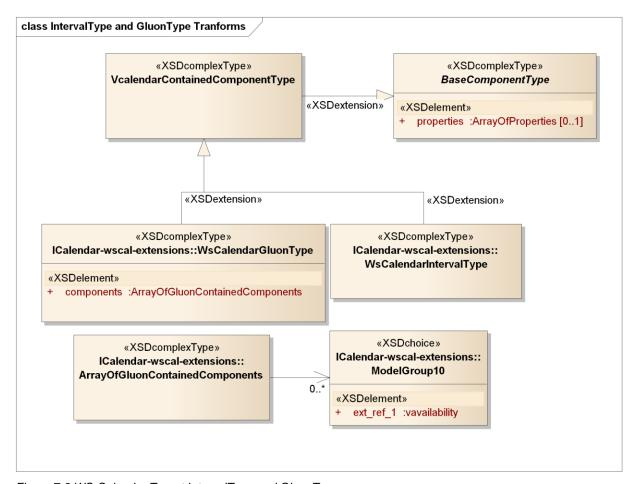


Figure 7-8 WS-Calendar Target IntervalType and GluonType

A WS-Calendar Interval (and its subclass Gluon) is a Vcalendar object, with a set of properties, values, and parameters optionally included. Among those are the attributes of the PIM IntervalType, essentially the same set of attributes of GluonType, and the additional VavailabilityType in GluonType.

Properties with the same semantics and value types exist in WS-Calendar as well as the PIM; the name and type transformations are described in the following table. RelationLinkType is addressed in the next section.

Table 7-3 PIM to PSM Mapping for IntervalType and GluonType

PIM Attribute and Type	WS-Calendar Target Type	Notes
comment: string	ICalendar-Props::CommentPropType	Target takes a text value.
dtEnd: DateTimeType	ICalendar-Props::DtendPropType	Constrained string per [RFC5545]
dtStart: DateTimeType	ICalendar-Props::DtstartPropType	Constrained string per [RFC5545]
duration: DurationType	ICalendar-wscal- extensions::DurationPropType	Constrained string per [RFC5545]
instanceUid: string	ICalendar-Props::UidPropType	

803 804

805

806

807 808

809

PIM Attribute and Type	WS-Calendar Target Type	Notes
tolerance: ToleranceType	ICalendar-wscal- extensions::ToleranceValueType	Attribute of TolerancePropType is tolerate
tZ: string	ICalendar-Props::TzidPropType	Constrained string per [RFC5545]
Relation: RelationLinkType	ICalendar-link-extension::LinkPropType	Target has possible UID, URI, Reference attributes

For the Recurrence attributes (Gluons only) the transformation is from the attribute value in GluonType to the appropriate ValueTypes in **[WS-Calendar]**.

C.2.4 Transformation for Relationships

- 815 In this section we detail transformations for *RelationLinkType* and for its attributes: *link*, *relationship*, and *temporalRelationship*.
- 817 Both **[WS-Calendar]** and the current draft extending iCalendar **[Relationships]** have a single ReltypeParamType which combines relationships (e.g. CHILD) and temporal relationships (e.g.
- 819 FinishToStart) in one.

814

820

821

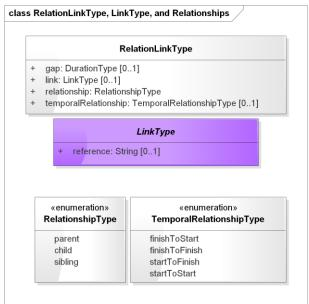
822

823

824 825

826

In the PIM we maintain separate attributes of RelationLinkType for those two classes of relationship, and separate enumerations, *RelationshipType* and *TemporalRelationshipType*, rather than multiple parameter values. This mirrors current programming practices favoring explicit unitary value enumerations rather than logically combining a set of values. Moreover, the use of text *reltypes* adds brackets around every string no matter how short. The implicit repetition of a parameter, each with its attendant brackets, may not be a correct interpretation.



827 Figure 7-9 PIM RelationLinkType, LinkType, RelationshipType, and TemporalRelationshipType

- The following table describes the transformation in detail for the classes and enumerations in Figure 7-9. The *related-to* property in WS-Calendar may include a *reltype* parameter.
- The "short form" in Temporal Relationships Table 3-2, line 423 in **[WS-Calendar]** is not used in the PIM; transformation should be to the "long form" in **[WS-Calendar]**.
- The values for RelationshipType and TemporalRelationshipType map to the same names in WS-
- Calendar, excepting only that TemporalRelationshipType in WS-Calendar is all lower case rather than
- 834 lowerCamelCase.

PIM Enumeration	WS-Calendar Target Type	Notes
RelationshipTypes:: PARENT, CHILD, SIBLING	ICalendar- props::RelatedToPropType	PIM uses only CHILD
TemporalRelationshipType:: FinishToStart, FinishToFinish, StartToFinish, StartToStart	ICalendar- props::RelatedToPropType	

836

PIM Attribute and Type	WS-Calendar Target Type	Notes
gap: DurationType	ICalendar- Params::DurationParameterType	Duration is an [ISO8601] conformed string that maps to a constrained string per [RFC5545] with optional sign.
Link: LinkType	ICalendar-props::RelatedToPropType	All of the RelatedToPropType extended choices are strings (<i>uri</i> , <i>uid</i> , and <i>text</i>). PIM <i>LinkType</i> is an abstract type with a <i>String</i> attribute.
Relationship: RelationshipType	iCalendar-params:: ReltypeParamType – iCalendar- props::related-to: RelatedToPropType	In the same set of RelatedToPropType as temporal relationships
temporalRelationship: TemporalRelationshipType	iCalendar-params:: ReltypeParamType – iCalendar- props::related-to: RelatedToPropType	In the same set of RelatedToPropType as relationships

Table 7-5 PIM to PSM Mapping for Enumeration Members

837 838

839 840

841

C.2.5 Transformation for Vavailability and FreeBusy

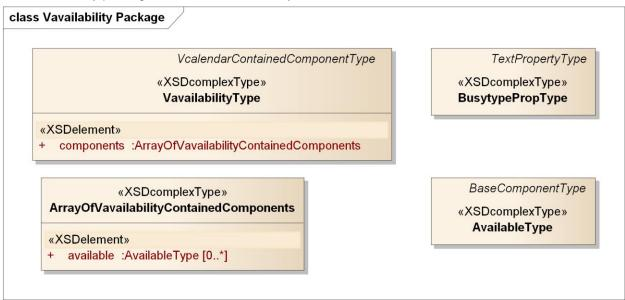
The Vavailability classes will be synchronized with the final Standards Track RFC after [Vavailability] completes the IETF process.



842 843

Figure 7-10 PIM Vavailability Package Classes

The Vavailability package in iCalendar-availability-extension.xsd is as follows:



845 846

Figure 7-11 Vavailability Package from iCalendar-availability-extension

847 848 849 The VavailabilityType has zero or more AvailableType objects inside. The *AvailableIntervalType* is implicit in the way components are defined in **[RFC5545]** and **[RFC6321]**. The Recurrence attributes map is from the attribute value in AvailabilityType to the appropriate ValueTypes in **[WS-Calendar]**.

Appendix D. PIM to IEC TC57 CIM Intervals and Sequences (Non-Normative Example)

The IEC TC57 Common Information Model **[IEC CIM]** uses time intervals in a variety of ways. We describe straightforward transformations in both directions between

- A fully bound PIM interval (which uses dtStart and duration and time zone) with an Attach
- To a CIM interval (which uses dtStart and dtEnd in UTC).

First we must understand that a time interval *per se* does not existing in **[IEC CIM]**. Instead, explicit *dtStart* and *dtEnd* attributes are included, often as a timestamp value. In some part of the CIM model the start and end are implicit. In short in the CIM model is a great variety of expression for time intervals, and all are expressed by including attributes in a class, not something that has a separate definition.

The mapping is from the appropriate calculated or explicit values in an object to an Interval, setting the dtStart, tZ, and duration in the PIM IntervalType.

The CIM also assumes UTC, which must be an explicit time zone in iCalendar.

- (1) The CIM class dtStart maps to dtStart and tZ with value UTC in the PIM Interval
- (2) The CIM class dtEnd is used with CIM dtStart to compute the PIM duration
- (3) The CIM class is mapped to an *AttachType* created in a PIM or PSM model

The other direction is also straightforward:

851

852

853 854

855

856 857

858

859 860

861

862

863 864

865

866 867

868

869 870 871

872

873

874

877

- 1. Determine the CIM class as target from the concrete *AttachType*
- The PIM dtStart and tZ is mapped to the appropriate UTC time, and placed in the CIM class dtStart
- 3. The PIM duration is added to the CIM dtStart and placed in CIM dtEnd

Because of the interval attributes inserted in each data item (or implicitly present), and because CIM intervals include *dtStart* and *dtEnd*, sequences of CIM intervals are not relocatable in the same way as PIM and **[WS-Calendar]** Intervals.

- 875 To relocate, a Sequence of CIM intervals must each be modified with the new dtStart and dtEnd.
- 876 In the PIM changing *dtStart* in the Designated Interval or in a referencing Gluon relocates a sequence.