

Telecom SOA Requirements Version 1.0

Committee Specification 01

16 June 2010

Specification URIs:

This Version:

http://docs.oasis-open.org/soa-tel/t-soa-req1.0/cs01/t-soa-req-01-cs-01.html http://docs.oasis-open.org/soa-tel/t-soa-req1.0/cs01/t-soa-req-01-cs-01.pdf (Authoritative) http://docs.oasis-open.org/soa-tel/t-soa-req1.0/cs01/t-soa-req-01-cs-01.doc

Previous Version:

http://docs.oasis-open.org/soa-tel/t-soa-req1.0/cd02/t-soa-req-01-cd-02.html http://docs.oasis-open.org/soa-tel/t-soa-req1.0/cd02/t-soa-req-01-cd-02.pdf (Authoritative) http://docs.oasis-open.org/soa-tel/t-soa-req1.0/cd02/t-soa-req-01-cd-02.doc

Latest Version:

http://docs.oasis-open.org/soa-tel/t-soa-req1.0/t-soa-req-01.html http://docs.oasis-open.org/soa-tel/t-soa-req1.0/t-soa-req-01.pdf (Authoritative) http://docs.oasis-open.org/soa-tel/t-soa-req1.0/t-soa-req-01.doc

Technical Committee:

OASIS SOA for Telecom (SOA-Tel) TC

Chair(s):

Enrico Ronco, enrico.ronco@telecomitalia.it

Editor(s):

Enrico Ronco, enrico.ronco@telecomitalia.it

Related work:

This specification replaces or supersedes:

N/A

This specification is related to:

OASIS Telecom Use Cases and Issues Version 1.0

Declared XML Namespace(s):

N/A

Abstract:

This document is the second deliverable produced within the OASIS SOA-TEL TC and has the objective of collecting requirements related to technical issues and gaps of SOA standards (specified by OASIS and other SDOs) utilized within the context of Telecoms. Such technical issues are documented in SOA-TEL's TC first deliverable "Telecom Use Cases and Issues, v.1.0".

For each of the issues within the "Telecom Use Cases and Issues, v.1.0", specific requirements are provided within this document. Where possible, non prescriptive solution proposals to the identified issues and requirements are also described, in order to possibly assist those Technical Committees (within OASIS and other SDOs) responsible for the development and maintenance of the SOA related standards.

Status:

This document was last revised or approved by the OASIS SOA for Telecom (SOA-Tel) TC on the above date. The level of approval is also listed above. Check the "Latest Version" or "Latest Approved Version" location noted above for possible later revisions of this document.

Technical Committee members should send comments on this specification to the Technical Committee's email list. Others should send comments to the Technical Committee by using the "Send A Comment" button on the Technical Committee's web page at http://www.oasis-open.org/committees/soa-tel/.

For information on whether any patents have been disclosed that may be essential to implementing this specification, and any offers of patent licensing terms, please refer to the Intellectual Property Rights section of the Technical Committee web page (http://www.oasis-open.org/committees/soa-tel/ipr.php).

The non-normative errata page for this specification is located at http://www.oasis-open.org/committees/soa-tel/.

Notices

Copyright © OASIS® 2009-2010. All Rights Reserved.

All capitalized terms in the following text have the meanings assigned to them in the OASIS Intellectual Property Rights Policy (the "OASIS IPR Policy"). The full Policy may be found at the OASIS website.

This document and translations of it may be copied and furnished to others, and derivative works that comment on or otherwise explain it or assist in its implementation may be prepared, copied, published, and distributed, in whole or in part, without restriction of any kind, provided that the above copyright notice and this section are included on all such copies and derivative works. However, this document itself may not be modified in any way, including by removing the copyright notice or references to OASIS, except as needed for the purpose of developing any document or deliverable produced by an OASIS Technical Committee (in which case the rules applicable to copyrights, as set forth in the OASIS IPR Policy, must be followed) or as required to translate it into languages other than English.

The limited permissions granted above are perpetual and will not be revoked by OASIS or its successors or assigns.

This document and the information contained herein is provided on an "AS IS" basis and OASIS DISCLAIMS ALL WARRANTIES, EXPRESS OR IMPLIED, INCLUDING BUT NOT LIMITED TO ANY WARRANTY THAT THE USE OF THE INFORMATION HEREIN WILL NOT INFRINGE ANY OWNERSHIP RIGHTS OR ANY IMPLIED WARRANTIES OF MERCHANTABILITY OR FITNESS FOR A PARTICULAR PURPOSE.

OASIS requests that any OASIS Party or any other party that believes it has patent claims that would necessarily be infringed by implementations of this OASIS Committee Specification or OASIS Standard, to notify OASIS TC Administrator and provide an indication of its willingness to grant patent licenses to such patent claims in a manner consistent with the IPR Mode of the OASIS Technical Committee that produced this specification.

OASIS invites any party to contact the OASIS TC Administrator if it is aware of a claim of ownership of any patent claims that would necessarily be infringed by implementations of this specification by a patent holder that is not willing to provide a license to such patent claims in a manner consistent with the IPR Mode of the OASIS Technical Committee that produced this specification. OASIS may include such claims on its website, but disclaims any obligation to do so.

OASIS takes no position regarding the validity or scope of any intellectual property or other rights that might be claimed to pertain to the implementation or use of the technology described in this document or the extent to which any license under such rights might or might not be available; neither does it represent that it has made any effort to identify any such rights. Information on OASIS' procedures with respect to rights in any document or deliverable produced by an OASIS Technical Committee can be found on the OASIS website. Copies of claims of rights made available for publication and any assurances of licenses to be made available, or the result of an attempt made to obtain a general license or permission for the use of such proprietary rights by implementers or users of this OASIS Committee Specification or OASIS Standard, can be obtained from the OASIS TC Administrator. OASIS makes no representation that any information or list of intellectual property rights will at any time be complete, or that any claims in such list are, in fact, Essential Claims.

The names "OASIS", "SOA-TEL" are trademarks of OASIS, the owner and developer of this specification, and should be used only to refer to the organization and its official outputs. OASIS welcomes reference to, and implementation and use of, specifications, while reserving the right to enforce its marks against misleading uses. Please see http://www.oasis-open.org/who/trademark.php for above guidance.

Table of Contents

1	Introduction	7
	1.1 Terminology	7
	1.2 Normative References	8
	1.3 Non Normative References	8
2	Requirements on Intermediaries	9
	2.1 Requirements on Transaction Endpoints Specification	9
	2.1.1 Identification of Use Case	9
	2.1.2 Requirement(s)	9
	2.1.3 Description	9
	2.1.4 Solution proposals	10
	2.2 Requirements on WS-Notification	13
	2.2.1 Identification of Use Case	13
	2.2.2 Requirement(s)	13
	2.2.3 Description	13
	2.2.4 Solution proposals	14
	2.3 Requirements on SOAP	20
	2.3.1 Identification of Use Case	20
	2.3.2 Requirement(s)	21
	2.3.3 Description	21
	2.3.4 Solution proposals	
3	Requirements on Security	24
	3.1 Requirements on Security Token Correlation	24
	3.1.1 Identification of Use Case	24
	3.1.2 Requirement(s)	24
	3.1.3 Description	
	3.1.4 Solution proposals	24
	3.2 SAML Name Identifier Request	27
	3.2.1 Identification of Use Case	27
	3.2.2 Requirement(s)	27
	3.2.3 Solution proposal	28
	3.3 SAML Attribute Management Request	
	3.3.1 Identification of Use Case	30
	3.3.2 Requirement(s)	30
	3.3.3 Description	31
	3.3.4 Solution proposal	31
	3.4 User ID Forwarding	34
	3.4.1 Scenario/context	34
	3.4.2 Identification of Use Case	34
	3.4.3 Requirement(s)	34
	3.4.4 Description	34
	3.4.5 Solution proposals	35
4	Requirements on Management	37
	4.1 Cardinality of a Service Interface	37

	4.1.1 Identification of Use Case	37
	4.1.2 Requirement(s)	37
	4.1.3 Description	
	4.1.4 Solution proposals	
	4.2 Requirements on Metadata	38
	4.2.1 Identification of Use Case	38
	4.2.2 Requirement(s)	39
	4.2.3 Description	39
	4.2.4 Solution proposals	
5	Requirements on SOA collective standards usage	40
	5.1 Common Patterns for Interoperable Service Based Communications	40
	5.1.1 Identification of Use Case	40
	5.1.2 Requirement(s)	40
	5.1.3 Description	40
6	Conformance	41
Αp	ppendix A. Acknowledgements	43
	opendix B. SOA-TEL Requirements	

Table of Figures

Figure 1: Example for SOAP nodes interaction (1)	11
Figure 2: Example for SOAP nodes interaction (2)	12
Figure 3: Example for SOAP nodes interaction (3)	13
Figure 4: SAML Name Identifier request-response use case: pictorial representation	27
Figure 5: SAML Attribute Management request-response use case: pictorial representation	31
Figure 6: TM Forum SDF Reference Model	38

1 Introduction

1 2

- 3 Part of the work being undertaken by the OASIS SOA-TEL TC is to understand how SOA-related
- 4 specifications and standards are used within the scope of the telecommunications environment and
- 5 determine if there are any issues when used in this manner.
- 6 This is the second deliverable of the SOA-TEL TC, and its objective is to collect requirements to address
- 7 technical issues and gaps of SOA standards (specified by OASIS and other SDOs) utilized within the
- 8 context of Telecoms. Such issues are documented in SOA-TEL's TC first deliverable "Telecom Use
- 9 Cases and Issues. v.1.0".
- 10 For each of the issues within such document, specific requirements are provided. Where possible, non-
- 11 prescriptive solution proposals to the identified issues and requirements are also described, in order to
- 12 possibly assist those Technical Committees (within OASIS and other SDOs) responsible for the
- 13 development and maintenance of the SOA related standards.

14

- 15 For each of the issues identified within "Telecom Use Cases and Issues, v.1.0", a section composed of
- 16 "References".
- 17 • "Requirement",
- 18 "Description",
- 19 and "Proposed solution"
- 20 is included in this Requirements document.
- 21 In order to facilitate future activities, each requirement is identified by means of a reference, with the 22 syntax [SOA-TEL Req. x.y].

23

- 24 The document is organized in the following sections:
- 25 Section 2, Issues on "Intermediaries";
- 26 Section 3, Issues on "Security"; •
- 27 Section 4, Issues on "Management";
- 28 Section 5, Issues on "SOA collective standards usage".
- 29 Moreover, Appendix B, SOA-TEL Requirements, groups all exposed requirements within one single view.

30

- The next steps related to this activity will be taken within the OASIS Telecom Member Section. Most 31
- 32 likely, issues and related requirements will be grouped according to categories, and sent and presented
- 33 to the TCs or Working Groups considered as "owners" of the affected specifications, in order to verify if
- 34 such groups will want to analyze them and provide their solution. Other alternatives may also be
- 35 evaluated on a case by case approach. Nevertheless the solution of identified issues and the addressing
- 36 of the requirements hereafter listed is not to be considered as part of SOA-TEL's TC Charter.

37

38

1.1 Terminology

- 39 The key words "MUST", "MUST NOT", "REQUIRED", "SHALL", "SHALL NOT", "SHOULD", "SHOULD
- NOT", "RECOMMENDED", "MAY", and "OPTIONAL" in this document are to be interpreted as described 40
- 41 in [RFC2119].

43	1.2 Normative References		
44 45 46	[RFC2119]	S. Bradner, Key words for use in RFCs to Indicate Requirement Levels, http://www.ietf.org/rfc/rfc2119.txt, IETF RFC 2119, March 1997.	
47 48	[WSDL 1.1]	W3C Note (15 March 2001): "Web Services Description Language (WSDL) 1.1". http://www.w3.org/TR/2001/NOTE-wsdl-20010315.	
49 50 51	[SOAP 1.2]	W3C SOAP v.1.2, available at http://www.w3.org/TR/soap12-part1/	
52 53 54	[SOA-TEL 1.0]	OASIS Committee Specification 01, "Telecom SOA Use Cases and Issues Version 1.0", March 2010. http://docs.oasis-open.org/soa-tel/t-soa-uci/v1.0/cs01/t-soa-uc-cs-01.html	
55 56 57 58	[WS-N 1.3]	OASIS Standard, "Web Services Base Notification 1.3 (WS-BaseNotification) Version 1.3", October 2006. http://docs.oasis-open.org/wsn/wsn-ws_base_notification-1.3-spec-os.htm.	
59 60 61	[WS-A 1.0]	W3C Web Services Addressing 1.0 – Core W3C Recommendation 9 May 2006, http://www.w3.org/TR/2006/REC-ws-addr-core-20060509/.	
62 63 64 65	[WS-S 1.1]	OASIS Standard, "Web Services Security Specification Version 1.1", February 2006. http://docs.oasis-open.org/wss/v1.1/wss-v1.1-spec-os-SOAPMessageSecurity.pdf	
66 67 68 69	[WSDM-MOWS]	OASIS Standard, "Web Services Distributed Management: Management of Web Services (WSDM-MOWS) Version 1.1", August 2006. http://docs.oasis-open.org/wsdm/wsdm-mows-1.1-spec-os-01.htm	
70 71 72 73	[SOA RM 1.0]	OASIS Standard, "OASIS Reference Model for Service Oriented Architecture 1.0", October 2006. http://docs.oasis-open.org/soa-rm/v1.0/soa-rm.pdf	
74 75 76	[SCA Assembly 1.1]	OASIS Committee Draft, "Service Component Architecture Assembly Model Specification Version 1.1", January 2010. http://docs.oasis-open.org/opencsa/sca-assembly/sca-assembly-1.1-spec.pdf	
77 78 79 80	[SOA RA 1.0]	OASIS Committee Draft 01 Public Review 01, "Reference Architecture for Service Oriented Architecture Version 1.0", April 2008. http://docs.oasis-open.org/soa-rm/soa-ra/v1.0/soa-ra-pr-01.pdf	
81 82 83 84	[WSDL 2.0]	W3C Web Services Description Language (WSDL) Version 2.0 Part 0: Primer, http://www.w3.org/TR/2007/REC-wsdl20-primer-20070626/, June 2007	
85 86 87 88	[SAML 2.0]	OASIS Standard, "Security Assertion Markup Language (SAML) Version 2.0", March 2005. http://docs.oasis-open.org/security/saml/v2.0/saml-profiles-2.0-os.pdf	
89	1.3 Non Normative	References	

N/A

90 91

t-soa-req-01-cs01 Copyright © OASIS® 2009-2010. All Rights Reserved.

2 Requirements on Intermediaries

Some existing specifications used by Service Oriented Architectures do not allow for the presence of intermediaries in message exchanges. The lack of standards for intermediaries has led to workarounds and proprietary solutions. This section develops the requirements for intermediaries in message exchanges.

OASIS SOA-TEL TC considers that addressing the specific requirements provided in this section may be the first step for a more general revision of the SOA specifications in order to extend their coverage to

include the management of intermediaries.

101

102

106

109

92

93

2.1 Requirements on Transaction Endpoints Specification

103 2.1.1 Identification of Use Case

There is no standard way to specify in a message that is subject to a process or transaction, the end point to which the message should be sent at the end of the process or transaction.

The lack of endpoint specification in messages is more fully documented in [SOA-TEL 1.0], 3.1

108 Transaction Endpoints Specification.

2.1.2 Requirement(s)

110 Req. 1

- The WS Addressing specifications, [WS-A 1.0], must include additional fields (in addition to the ones already present) containing remote destinations to which reply messages must be sent.
- The sender of a message must assign the fields when it wants to specify the destination for the reply message, but the node that has to use such destination information (i.e. the node that has to send the reply message) may not necessarily be the direct receiver of the request message.
- The receiver of a message, which needs of information on the endpoint destination to which send a
 reply message, can obtain the information by these additional fields.
- The receiver of a message has to forward to the next receiver all the additional destinations (present in these additional fields) that it does not use.

120 **2.1.3 Description**

- 121 The [WS-A 1.0] must include additional information to indicate nodes to which messages replies should
- be sent (in addition to the one already present).
- 123 Specific endpoints should be inserted when the message is part of a transaction involving more
- participants. Such endpoints must be forwarded, through the chain of invocations, to those nodes that will
- 125 need to use these endpoints.
- The generic node that starts a transaction should be able to specify endpoints for the nodes following in
- the transaction, in addition to the (already available) "reply_to" endpoint for the message's direct receiver.
- 128 In complex scenarios involving more than 3 nodes, the generic node N that receives a message may not
- be conscious of the specific transaction of which it is part of, or of other participant nodes, but could
- 130 obtain the endpoint to which it must send a reply message by fetching such new proposed endpoint
- 131 element.

132 Moreover, the current "reply to" element within the WS-A specification could not be utilized for this objective because even the direct sender to node N may not be aware of the final destination for the 133 134 message. 2.1.4 Solution proposals 135 The following text is provided in order to illustrate some possible ways to address the Requirement. They 136 are suggestions and are by no means to be considered as mandatory, as other possible options could be 137 138 identified which are not represented hereafter. 139 140 To the best knowledge within OASIS SOA-TEL TC, the requirements presented hereafter could be addressed by the W3C Web Services Addressing (WS-A) WG, which by the way is in status "Completed". 141 142 143 The WS-Addressing v1.0 specification [WS-A 1.0] defines the following elements: 144 145 wsa:To>xs:anyURI</wsa:To>? 146 <wsa:From>wsa:EndpointReferenceType</wsa:From> ? <wsa:ReplyTo>wsa:EndpointReferenceType</wsa:ReplyTo> ? 147 148 <wsa:FaultTo>wsa:EndpointReferenceType</wsa:FaultTo> ? 149 <wsa:Action>xs:anyURI</wsa:Action> <wsa:MessageID>xs:anyURI</wsa:MessageID> ? 150 151 <wsa:RelatesTo RelationshipType="xs:anyURI"?>xs:anyURI/wsa:RelatesTo> * 152 <wsa:ReferenceParameters>xs:any*</wsa:ReferenceParameters> ? 153 154 Another element could be added to contain a "remote" endpoint reference, named for example 155 <wsa:RemoteReplyTo> wsa:EndpointReferenceType</wsa:RemoteReplyTo> *. 156 157 It should be possible to add more RemoteReplyTo elements, in a LIFO (Last In First Out) criteria. 158 159 160 The generic receiver can use the last inserted endpoint and delete the element. 161 162 The following example is provided. 163 164 Suppose that node 1 calls node 2. 165 node_1 states that the endpoint for the response is node_n, but it doesn't know which node will be

sending the final response to *node* n at the end of the transaction, so it inserts the information (*node* n

endpoint) in the RemoteReply element, not in ReplyTo one. Figure 1 illustrates the example.

166

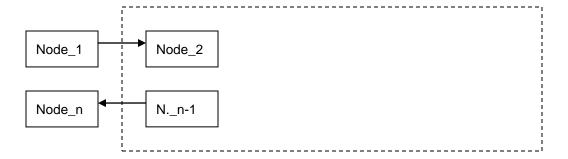


Figure 1: Example for SOAP nodes interaction (1)

171172173

The following is an example of the resulting message (in red color the proposed addition to the WS-A specification).

174175176

```
<soap:Envelope...>
<soap:Header>
<wsa:To> http://host_a/node_2 </wsa:To>
<wsa:RemoteReplyTo>
<wsa:Address>
    http://host_b/node_n
</wsa:Address>
</wsa:RemoteReplyTo>
...
</soap:Header>
<soap:Body>
...
</soap:Body>
</soap:Envelope>
```

177178

179180

181 182 Suppose now that *node_i* in the transaction, calling *node_i+1*, starts a nested transaction (with *node_j* as final destination) in the main transaction. Also in this case, *node_i* does not know which will produce the response for the *node_j*, so it adds a RemoteReply element, to the message. Figure 2 illustrates the example.

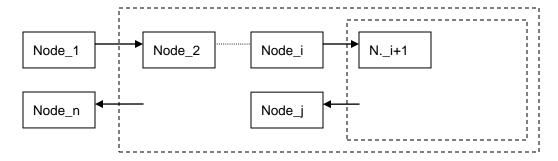


Figure 2: Example for SOAP nodes interaction (2)

187188

The resulting message should be the following.

189

```
<soap:Envelope...>
 <soap:Header>
  <wsa:To> http://host_c/node_i+1 </wsa:To>
  <wsa:RemoteReplyTo>
   <wsa:Address>
        http://host_d/node_j
   </wsa:Address>
        </wsa: RemoteReplyTo>
  <wsa:RemoteReplyTo>
   <wsa:Address>
        http://host_b/node_n
   </wsa:Address>
        </wsa:RemoteReplyTo>
 </soap:Header>
 <soap:Body>
 </soap:Body>
</soap:Envelope>
```

190 191

192

193

194 195

196

Suppose now that *node_j-1* ends the nested transaction.

node_j-1 needs a reply destination, so it fetches the endpoint by the first RemoteReplyTo element, obtaining the information "http:// host_d/node_j"; it then deletes the element in the header and replies to node_j.

node_n-1, last node of the main transaction, should perform in the same way with the remaining RemoteReplyTo element. Figure 3 illustrates the example.

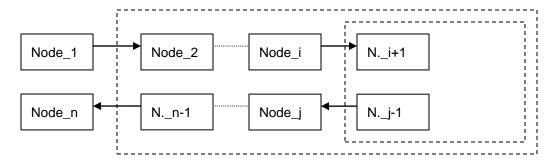


Figure 3: Example for SOAP nodes interaction (3)

201

202

203

2.2 Requirements on WS-Notification

2.2.1 Identification of Use Case

204 If adopting the WS-Notification [WS-N 1-3] specification, in presence of intermediaries, there is no formal 205 way for the Provider to specify the endpoint to which the final notification should be sent.

Refer to [SOA-TEL 1.0], 3.2 of the SOA-TEL "Telecom Use Cases and Issues" document, in which the technical issue is documented.

207208

209

206

2.2.2 Requirement(s)

210 Reg. 2

- The WS-Notification specification must provide a mechanism to describe and regulate a scenario in which one or more intermediaries are present; it must standardize the terminology, concepts, operations, WSDL
- 213 and XML needed to express the roles of the intermediaries (involved in publish and subscribe Web
- 214 services for notification message exchange).
- According to the WS-Notification terminology, the standard must be extended and modified so that:
- a Subscriber can require a Subscription to a NotificationProducer also in the case they do not
 communicate directly but do so by means of one or more intermediaries;
- likewise a NotificationProducer can send a Notification to a NotificationConsumer also in the case that
 they do not communicate directly, but by means of one or more intermediaries.

220 **2.2.3 Description**

- 221 The WS-Notification specification must provide a well specified mechanism whereby a Subscriber can
- interact (by means of "subscribe", "unsubscribe" and the other provided operations) with a
- 223 NotificationProducer also in presence of one or more intermediaries between itself and the
- 224 NotificationProducer.
- 225 Moreover the WS-Notification specification must provide a well specified mechanism by which a
- 226 NotificationProducer can send notifications to a given NotificationConsumer also via one or more
- 227 intermediaries.

- In the new context, the Subscriber must be able to send a subscription message (different from the ones allowed by the current specification) to an intermediary; the intermediary must be able to request the
- 231 subscription to the NotificationProducer or to send the request to the next intermediary. As a
- 232 consequence an intermediary can receive a subscription request from another intermediary.

Moreover the new subscription response message must be managed and forwarded by intermediaries in a similar way.

235236

237

238

Conversely, the NotificationProducer must able to send a notification addressed to a NotificationConsumer to an intermediary, and this intermediary must be able to forward the notification to the NotificationConsumer or to the next intermediary. In consequence of that an intermediary can receive a notification from another intermediary.

239240241

242

247

- This requirement is closely connected to the requirement over WS-Addressing, described in Section 2.1 of this document (Requirements on Transaction Endpoints Specification) for two reasons:
- the two requirements introduce and regulate "intermediaries management" in the WS-Addressing and WS-Notification specifications
- WS-Notification specification characterizes and identifies the actors (such as Subscriber and NotificationProducer) by means of the WS-Addressing standard.

2.2.4 Solution proposals

- The following text is provided in order to illustrate some possible ways to address the requirement. They are suggestions and are by no means to be considered as mandatory, as other possible options could be identified which are not represented hereafter.
- To the best knowledge within OASIS SOA-TEL TC, the requirements presented hereafter could be addressed by the OASIS WS-Notification Technical Committee (WSN TC), which by the way is in status "Completed", or possibly, by the W3C Web Services Addressing (WS-A) WG, which by the way is as well in status "Completed".
- Another Working Group potentially interested to receive this requirement is W3C Resource Access since the topic dealt by the specifications (WS-Transfer, WS-ResourceTransfer, WS-Enumeration, WS-MetadataExchange and WS-Eventing Member Submissions) for which this group is responsible may potentially solve the present issues with WS-N specification.

259260

261262

263

- There are several approaches to solve the requirement: the solution to adopt depends on the chosen perspective, on the use cases that are to be covered, and on the scope to assign to the new specification.
- Two different lines of solution, not antithetical, but complementary, are provided below. In the first proposal the intermediary plays an active part in the notification services, while the second proposal is more general, and is based on the fact that WS-Notification is supported by WS-Addressing.

264265266

270

271

272273

274275

- **First proposal** (intermediary plays an active part in the notification services)
- The WS-Notification specification should define a new role in addition to the ones already defined (NotificationConsumer, NotificationProducer, SubscriptionManager, Subscriber).
- 269 The new role could be named, for example, "Intermediary", and its description could be:
 - an entity acting on behalf of a Subscriber; it receives a subscription request and asks for the subscription to the NotificationConsumer specified in the request, or forwards the request the next Intermediary;
 - an entity acting on behalf of a NotificationProducer; it receives a notification and sends it to the NotificationConsumer specified in the notification message, or forwards the request to the next Intermediary.
- To be noted that an Intermediary node could contemporarily have both behaviours: acting on behalf of a Subscriber to request a subscription to a NotificationProducer, and acting on behalf of a Notification Producer to send a notification message to a Subscriber.

280 The protocol should be extended in such as way to define a new message exchange pattern in which 281 even the Intermediary behaviour is comprised. 282 283 The syntax of the subscription request and that of the notification should be extended so that it becomes 284 possible to specify, in the new messages, one or more intermediary destinations and the final destination. 285 286 For example, for the subscription operation, if the Subscriber knows the NotificationProvider location, it 287 can make a subscription request in which it inserts an endpoint reference element for the 288 NotificationProvider, and then sends the message to the Intermediary; the Intermediary consumes (reads 289 and deletes) the reference and so it is able to send a subscribe request to the NotificationProvider. 290 In the subscription request, the endpoint reference of the Intermediary to which notifications should be 291 sent, could be also included. 292 The subscribe message could be as the following:

```
<s:Envelope ... >
  <s:Header>
    <wsa:Action>
      http://docs.oasis-open.org/wsn/bw-2/Intermediary/SubscribeRequest
    </wsa:Action>
  </s:Header>
  <s:Body>
    <wsnt:Subscribe>
      <wsnt:ConsumerReference>
        <wsa:Address>
          http://www.example.org/NotificationConsumer
        </wsa:Address>
      </wsnt:ConsumerReference>
      <wsnt:ProducerReference>
        <wsa:Address>
          http://www.example.org/NotificationProducer
        </wsa:Address>
      </wsnt:ProducerReference>
      <wsnt: IntermediaryReference>
        <wsa:Address>
          http://www.example.org/Intermediary
        </wsa:Address>
      </wsnt: IntermediaryReference>
      <wsnt:Filter>
        <wsnt:TopicExpression Dialect=</pre>
     "http://docs.oasis-open.org/wsn/t-1/TopicExpression/Simple">
          npex:SomeTopic
        </wsnt:TopicExpression>
        <wsnt:MessageContent</pre>
            Dialect="http://www.w3.org/TR/1999/REC-xpath-19991116">
          boolean (ncex: Producer="15")
        </wsnt:MessageContent>
      </wsnt:Filter>
      <wsnt:InitialTerminationTime>
        2005-12-25T00:00:00.00000Z
      </wsnt:InitialTerminationTime>
    </wsnt:Subscribe>
  </s:Body>
</s:Envelope>
```

The Intermediary receives the above message and makes a subscription request to the notification consumer with the following message:

t-soa-req-01-cs01 Copyright © OASIS® 2009-2010. All Rights Reserved.

294295296297

298

```
<s:Envelope ... >
  <s:Header>
    <wsa:Action>
      http://docs.oasis-open.org/wsn/bw-
2/NotificationProducer/SubscribeRequest
    </wsa:Action>
  </s:Header>
  <s:Body>
    <wsnt:Subscribe>
      <wsnt:ConsumerReference>
        <wsa:Address>
          http://www.example.org/NotificationConsumer
        </wsa:Address>
      </wsnt:ConsumerReference>
      <wsnt: IntermediaryReference>
        <wsa:Address>
          http://www.example.org/Intermediary
        </wsa:Address>
      </wsnt: IntermediaryReference>
      <wsnt:Filter>
        <wsnt:TopicExpression Dialect=</pre>
     "http://docs.oasis-open.org/wsn/t-1/TopicExpression/Simple">
          npex:SomeTopic
        </wsnt:TopicExpression>
        <wsnt:MessageContent</pre>
            Dialect="http://www.w3.org/TR/1999/REC-xpath-19991116">
          boolean (ncex: Producer="15")
        </wsnt:MessageContent>
      </wsnt:Filter>
      <wsnt:InitialTerminationTime>
        2005-12-25T00:00:00.00000Z
      </wsnt:InitialTerminationTime>
    </wsnt:Subscribe>
  </s:Body>
</s:Envelope>
```

The notification message could be the similar to these defined with the current specification, but sent by the NotificationProducer to the Intermediary rather than directly to the NotificationConsumer, as showed in the next figure; in this message the final destination should be present.

300 301 302

303

```
<s:Envelope ... >
 <s:Header>
   <wsa:Action>
     http://docs.oasis-open.org/wsn/bw-2/Intermediary/Notify
    </wsa:Action>
 </s:Header>
 <s:Body>
   <wsnt:Notify>
     <wsnt:NotificationMessage>
        <wsnt:SubscriptionReference>
          <wsa:Address>
            http://www.example.org/SubscriptionManager
          </wsa:Address>
        </wsnt:SubscriptionReference>
        <wsnt:Topic Dialect=</pre>
     "http://docs.oasis-open.org/wsn/t-1/TopicExpression/Simple">
          npex:SomeTopic
        </wsnt:Topic>
     <wsnt:ConsumerReference>
        <wsa:Address>
         http://www.example.org/NotificationConsumer
        </wsa:Address>
      </wsnt:ConsumerReference>
        <wsnt:ProducerReference>
          <wsa:Address>
           http://www.example.org/NotificationProducer
          </wsa:Address>
        </wsnt:ProducerReference>
        <wsnt:Message>
          <npex:NotifyContent>exampleNotifyContent
        </wsnt:Message>
     <wsnt:NotificationMessage>
    </wsnt:Notify>
 </s:Body>
</s:Envelope>
```

308 309

310

Second proposal (more general proposal, is based on the fact that WS-Notification is supported by WS-Addressing)

The WS-Addressing specification should be extended so that it expresses the concept of "final destination" of the message, by adding a new element, named for example <was:FinalTo>, in addition to those already present.

311312313

314

In this way the subscriber could specify both the NotificationProducer and the NotificationConsumer as final destinations in the subscription message.

```
<s:Envelope ... >
  <s:Header>
    <wsa:Action>
      http://docs.oasis-open.org/wsn/bw-
2/NotificationProducer/SubscribeRequest
    </wsa:Action>
    <wsa:FinalTo>
      <wsa:Address> http://www.example.org/NotificationProducer
</wsa:Address>
    </wsa:FinalTo>
  </s:Header>
  <s:Body>
    <wsnt:Subscribe>
      <wsnt:ConsumerReference>
         <wsa:FinalTo>
          <wsa:Address>
            http://www.example.org/NotificationConsumer
          </wsa:Address>
         </wsa:FinalTo>
      </wsnt:ConsumerReference>
      <wsnt:Filter>
        <wsnt:TopicExpression Dialect=</pre>
     "http://docs.oasis-open.org/wsn/t-1/TopicExpression/Simple">
          npex:SomeTopic
        </wsnt:TopicExpression>
        <wsnt:MessageContent</pre>
            Dialect="http://www.w3.org/TR/1999/REC-xpath-19991116">
          boolean (ncex:Producer="15")
        </wsnt:MessageContent>
      </wsnt:Filter>
      <wsnt:InitialTerminationTime>
        2005-12-25T00:00:00.00000Z
      </wsnt:InitialTerminationTime>
    </wsnt:Subscribe>
  </s:Body>
</s:Envelope>
```

The intermediary can send the message to the NotificationProducer without the necessity to make any interpretation of the message.

319320321

322

As a consequence, the NotificationProducer knows the endpoints of the NotificationConsumer and of the intermediary to which reply to; so it can send a notification to the intermediary, specifying the NotificationConsumer as final destination.

```
<s:Envelope ... >
  <s:Header>
    <wsa:Action>
      http://docs.oasis-open.org/wsn/bw-2/NotificationConsumer/Notify
    </wsa:Action>
    <wsa:FinalTo>
      <wsa:Address> http://www.example.org/NotificationConsumer
</wsa:Address>
    </wsa:FinalTo>
 </s:Header>
 <s:Body>
   <wsnt:Notify>
      <wsnt:NotificationMessage>
        <wsnt:SubscriptionReference>
          <wsa:Address>
            http://www.example.org/SubscriptionManager
          </wsa:Address>
        </wsnt:SubscriptionReference>
        <wsnt:Topic Dialect=</pre>
     "http://docs.oasis-open.org/wsn/t-1/TopicExpression/Simple">
          npex:SomeTopic
        </wsnt:Topic>
        <wsnt:ProducerReference>
          <wsa:Address>
            http://www.example.org/NotificationProducer
          </wsa:Address>
        </wsnt:ProducerReference>
        <wsnt:Message>
          <npex:NotifyContent>exampleNotifyContent
        </wsnt:Message>
      <wsnt:NotificationMessage>
    </wsnt:Notify>
  </s:Body>
</s:Envelope>
```

2.3 Requirements on SOAP

2.3.1 Identification of Use Case

329 Extract from [SOA-TEL 1.0], section 4.1 (rows 405 to 414):

330 -----

325 326

327

328

The perceived technical gap suggested is that the SOAP specification should be modified in order to enable a SOAP Intermediary node to "forward" the SOAP Header in automatic mode (thus without the

- 333 Header reinsertion) even if such node performs some processing operation over the body of the SOAP
- 334 message.
- 335 Another way of expressing this perceived gap is to state that currently only 3 roles are allowed for a
- SOAP Node (i.e. initial SOAP Sender, SOAP intermediary, SOAP ultimate receiver section 2.1 of the 336
- 337 SOAP 1.2 specification), while a probable fourth role enabling the simultaneous body processing and
- header forwarding of a specific SOAP message may be needed. 338
- 339

340 2.3.2 Requirement(s)

Req. 3 341

- 342 A new "Message Sender and Receiver concept" must be added in [SOAP 1.2] to model SOAP nodes
- 343 which must forward the SOAP headers message, but also need to perform changes on the body of the
- 344
- 345 A new SOAP protocol must be added to manage the behavior of such nodes.

2.3.3 Description 346

- As documented in the SOA-TEL TC "Use Cases and Issues" document, some SOAP nodes can't be 347
- 348 classified as "Ultimate SOAP Receivers" because they aren't the real providers of the service, but can't be
- simple "SOAP Intermediaries", because they need to perform changes on the body of the message: such 349
- nodes aren't requestors or receivers, they need to process the SOAP header blocks, perform some 350
- 351 changes on the body, and forward the message to the following node.

352 353

354

355

356

357

358

Hereafter a proposal definition of the new "SOAP functional intermediary" (the name is provisional and could be different) concept is provided:

SOAP functional intermediary

- A SOAP functional intermediary is both a SOAP receiver and a SOAP sender and is targetable from within a SOAP message. It processes the SOAP header blocks targeted at it and acts to forward a SOAP message towards an ultimate SOAP receiver. Moreover a SOAP Functional Intermediary can process the contents of the SOAP body.

359 360 361

362

363

This new concept and its functionalities of both processing the body of a message and of forwarding headers as a usual "SOAP intermediary" are to be included in the SOAP specification.

2.3.4 Solution proposals

364 The following text is provided in order to illustrate some possible ways to address the Requirement. They are suggestions and are by no means to be considered as mandatory, as other possible options could be 365 identified which are not represented hereafter. 366

367

- 368 To the best knowledge within OASIS SOA-TEL TC, the requirements presented hereafter could be 369 addressed by the W3C "XML Protocol" Working Group, which produced the SOAP specification. Currently 370 such group is in status "Completed". For such reason, should the requirement be accepted, some 371 preliminary investigations with W3C representatives are suggested to identify if within this SDO there are
- 372 some WGs willing to consider and solve the issue.
- 373 Some modifications to [SOAP 1.2] are needed (but other parts of the specification may need to be revised 374 and changed):
- 375 Include the new concept definition in Section 1.5.3;
- 376 Modify paragraphs 2.2 and 2.7 of [SOAP 1.2]. In particular, 2 cases are suggested.

Case 1

The SOAP functional intermediary typology is covered by the role "next". In this case the SOAP intermediary and SOAP functional intermediary act in a very similar way.

In this case Table 2 in section 2.2 should be modified as follows, while no changes should be required for table 3 at section 2.7.1.

382 383

378

379

380 381

Table 2: SOAP Roles defined by this specification		
Short-name	Name	Description
next	"http://www.w3.org/2003/05/soap- envelope/role/next"	Each SOAP intermediary, SOAP functional intermediary, and the ultimate SOAP receiver MUST act in this role.
none	"http://www.w3.org/2003/05/soap- envelope/role/none"	SOAP nodes MUST NOT act in this role.
ultimateReceiver	"http://www.w3.org/2003/05/soap- envelope/role/ultimateReceiver"	The ultimate receiver MUST act in this role.

384 385

Case 2

The SOAP functional intermediary typology is covered by the role "ultimateReceiver". In this case Table 2 should be modified as follows:

387 388

386

Table 2: SOAP Roles defined by this specification		
Short-name	Name	Description
next	"http://www.w3.org/2003/05/soap- envelope/role/next"	Each SOAP intermediary, and the ultimate SOAP receiver MUST act in this role.
none	"http://www.w3.org/2003/05/soap- envelope/role/none"	SOAP nodes MUST NOT act in this role.
ultimateReceiver	"http://www.w3.org/2003/05/soap- envelope/role/ultimateReceiver"	The ultimate receiver and SOAP functional intermediary, MUST act in this role.

389 390

Moreover, table 3 in section 2.7.1 should be modified as follows:

Table 3: SOAP Nodes Forwarding behavior			
Role		Header block	
Short-name	Assumed	Understood & Processed	Forwarded
next.	Voc	Yes	No, unless reinserted
next	Yes	No	No, unless relay ="true"
user-defined	Yes	Yes	No, unless reinserted

		No	No, unless relay ="true"
	No	n/a	Yes
ultimateDegairres	Vaa	Yes	No, unless reinserted
ultimateReceiver	res	No	No, unless relay ="true"
none	No	n/a	Yes

3 Requirements on Security

393 394

395

3.1 Requirements on Security Token Correlation

396 3.1.1 Identification of Use Case

- 397 Currently it is not possible to correlate a security token with another one, previously created.
- 398 Refer section 5-1 of [SOA-TEL 1.0], in which the technical issue is documented.

399 **3.1.2 Requirement(s)**

400 Reg. 4

- The WS Security specifications must enable to express a relation between two security tokens, a "main"
- token (e.g. named "token2") and a "related" token (e.g. named "token1").
- The characteristics of the relation are that, when the token correlation is used,
- the "main" token can not be built without being in possession of the "related" token,
- the WS-Sec header should not be considered valid if the "related" token is not present.
- This token correlation requirement defines a new token security model, in which a "main" token is
- 407 syntactically and semantically meaningful if it is built and presented in relation with another "related"
- 408 token.

409 **SOA-TEL Req. 4.1**

410 It must be possible to express "token correlation" also into the SAML assertion.

411 3.1.3 Description

- This token correlation requirement extends the message security models and enforces the security
- 413 mechanism in environments where the message exchange pattern is more complex than the simple
- 414 "requestor provider" pattern.
- 415 This model should be useful when the definition and the use of a "simple" token doesn't guarantee a
- 416 sufficient level of security, since the authorization to access a specific service also depends on the fact
- 417 that a previous token was released.

418

424

- The possible "status" of the "related" token could be valid or expired (i.e. not valid anymore).
- 420 In the new token typology to be introduced, the "related" token is not a simple "attribute", inserted only for
- 421 traceability purposes into the header, but instead is an integral part of the token.
- The identity provider should release the security token directly made up of two parts: the "main" and the
- 423 "related" tokens.

3.1.4 Solution proposals

- The following text is provided in order to illustrate some possible ways to address the Requirement. They
- are suggestions and are by no means to be considered as mandatory, as other possible options could be
- identified which are not represented hereafter.
- 428 [WS-S 1.1] defines three types of security tokens and how they are attached to messages ("user name
- 429 token", "binary security token" and "XML token"), and furthermore the syntax provides 2 elements to
- 430 include tokens in the security header:

t-soa-req-01-cs01 Copyright © OASIS® 2009-2010. All Rights Reserved.

- 431 <wsse:UsernameToken>
- 432 <wsse:BinarySecurityToken>.

435

436

434 A new element should be added, named for example <wsse:AssociatedToken> to the previous ones.

The <wsse: AssociatedToken> could contain (in a recursive manner) a username token, or a binary token, or a XML token element, or again a related token, for the "main" token.

The same should be for the "related" token.

437 438 439

This could be the syntax of the element:

440

```
      441
      <msse: AssociatedToken>

      442
      <msse: MainToken>

      443
      <msse: MainToken>

      444
      <msse: RelatedToken>

      445
      <msse: RelatedToken>

      446
      <msse: RelatedToken>

      447
      <msse: AssociatedToken>
```

449 450

This is an example of associated token:

451

```
<?xml version="1.0" encoding="utf-8"?>
<S11:Envelope xmlns:S11="..." xmlns:wsse="..." xmlns:wsu="..." xmlns:ds="...">
<S11:Header>
  <wsse:Security xmlns:wsse="...">
     <wsse:AssociatedToken ValueType wsu:Id=" MyNewT">
      <wsse:MainToken>
        <wsse:UsernameToken wsu:Id="MyMainT">
                <wsse:Username>...</wsse:Username>
         </wsse:UsernameToken>
      </wsse:MainToken>
      <wsse:RelatedToken>
                <wsse:BinarySecurityToken ValueType=" http://fabrikam123#CustomToken "</p>
                        EncodingType="...#Base64Binary" wsu:Id=" MyID ">
                                FHUIORv...
                </wsse:BinarySecurityToken>
        </wsse:RelatedToken>
```

452 453

454

455

456

The <wsse:AssociatedToken> element could have other significant elements (other than the related token value) useful to the definition of the context in which the main token was built; for example it could include the timestamp value present in the security header from which the related token derive. Examples of other significant elements may also be (but not limited to) the ones currently defined within the three above mentioned security tokens types.

In other worlds if the related security token belonged to the following header:

460 461

```
<S11:Header>
462
463
       <wsse:Security>
              <wsu:Timestamp wsu:Id="T0">
464
465
                      <wsu:Created>
466
                             2001-09-13T08:42:00Z</wsu:Created>
467
              </wsu:Timestamp>
468
469
       <wsse:BinarySecurityToken</pre>
              ValueType="...#X509v3"
470
              wsu:Id="X509Token"
471
472
              EncodingType="...#Base64Binary">
                      MIIEZzCCA9CgAwlBAglQEmtJZc0rqrKh5i...
473
474
       </wsse:BinarySecurityToken>
```

475

The AssociatedToken in the new header should be the following:

476 477

```
<?xml version="1.0" encoding="utf-8"?>
<S11:Envelope xmlns:S11="..." xmlns:wsse="..." xmlns:wsu="..." xmlns:ds="...">
<S11:Header>
  <wsse:Security xmlns:wsse="...">
    <wsse:AssociatedToken ValueType wsu:Id=" MyNewT">
      <wsse:MainToken>
        <wsse:UsernameToken wsu:Id="MyMainT">
                <wsse:Username>...</wsse:Username>
         </wsse:UsernameToken>
      </ wsse:MainToken>
      <wsse:RelatedToken>
                <wsu:Timestamp wsu:Id="T0">
                        <wsu:Created>
                                2001-09-13T08:42:00Z</wsu:Created>
                </wsu:Timestamp>
                <wsse:BinarySecurityToken
```

478 479

480

481 482

483

484 485 Clearly this mechanism is particularly meaningful when the related token is a SAML assertion that supplies all the information to describe the context in which the main token was built, that is the objective of the requirement.

In a similar way the SAML protocol could be extended to support the requirement.

In this case a new AssociatedToken element could be added into the SAML syntax, so the related token could be included directly in the SAML assertion constituting the main token, without the necessity of express the relation to the Ws security header level.

3.2 SAML Name Identifier Request

3.2.1 Identification of Use Case

- 490 A user device, a Service Provider (SP) and an Identity Provider (IdP) are the actors of this use case. The
- 491 SP is new to the circle of trust of the IdP. The IdP does not know a name identifier of the user device. The
- 492 IdP requests a name identifier from the SP, who sends the desired name identifier to the IdP.
- 493 Section 5.2.2 in [SOA-TEL 1.0] describes a use case for the proposed SAML Name Identifier Request-
- 494 Response protocol.

3.2.2 Requirement(s)

496 **Req. 5**

488

489

495

501

502 503

504

505

506

507 508

509 510

- In order to make the [SAML 2.0] support name identifier use cases such as that described in section 3.2.1, the Security Services TC must specify a
- NameIdentifierRequest> message sent from an Identity Provider to a Service Provider to request a
 name identifier for a User, and a
 - <NameIdentifierResponse> message sent from the Service Provider to the Identity Provider to return such a name identifier to the Identity Provider.

This requires extensions to the existing [SAML 2.0] core specification (saml-core-2.0-os) including the SAML 2.0 protocol schema. No modification of the existing SAML 2.0 assertion schema is necessary.

Description

Figure 4 provides a high-level message flow illustrating the proposed SAML Name Identifier request-respone protocol. Messages 4 and 6 belong to the proposed SAML Name Identifier Request protocol. These messages are interlaced into the SAML Authentication Request and Response exchange between SP and IdP and are not specified in SAML V2.0 yet (therefore, marked in red):

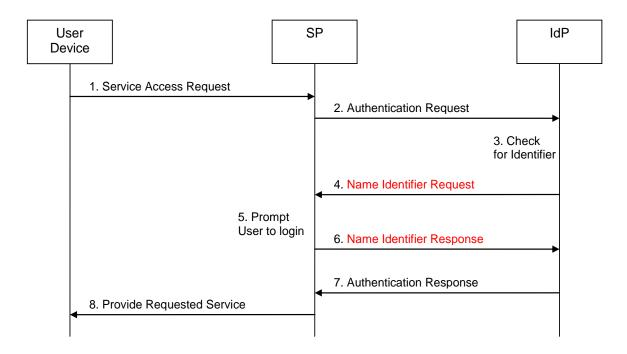


Figure 4: SAML Name Identifier request-response use case: pictorial representation

512513514

515 The single steps of this use case are as follows:

516 517

518

- 1) The user requests access to a service offered by a SP. The user device does not include any authentication credentials.
- 519 Since access to this service requires the User to be authenticated but the request in step 1 does not 520 include any authentication credentials, the SP sends an Authentication Request to the IdP. This 521 Authentication Request may be passed to the IdP via the user device using redirection.
- 522 3) The IdP checks the Authentication Request received in step 2, and - as the SP is new to the IdP's 523 circle of trust - the IdP determines that it does not have an identifier stored in its database for the User for the given SP. 524
- 525 4) This step is not defined in SAML V2.0: Since the IdP has realized in step 3 that it does not have an 526 identifier for the combination of the User and the SP, the IdP generates a message called Name 527 Identifier Request and sends it to the SP.
- 528 Upon receipt of the Name Identifier Request, the SP recognises that the IdP does not have an 529 identifier for the combination of SP and User. Therefore, the SP prompts the User to log in to the SP.
- 530 6) This step is also not defined in SAML V2.0: The SP sends a message called Name Identifier Response to the IdP. This response message includes the identifier for the combination of User and 531 SP that the IdP is to use in any further communication and authentication processes. 532
 - On receipt of the Name Identifier Response, the IdP stores the identifier contained in the Name Identifier Response in its database. The IdP sends an Authentication Response to the SP, which uses the identifier received in step 6.
- 8) The SP grants the User access to the requested service. 536

537 538

539 540

541

542 543

544

533

534 535

> In step 3 of the message exchange illustrating a SAML Name Identifier use case above, conventionally, the IdP would respond to the Authentication Request (step 2) by issuing an error message or a randomly generated identifier. This, however, is problematic: In the former case, the service access request in step 1 breaks down. In the latter case, the SP has to ask the user for his credentials and then send (usually via a backchannel) a message to the IdP indicating that from now on the IdP should use the "real identifier" instead of the random one for the given user (this could be done via the Nameldentifier Management Protocol).

545 These issues can be resolved on SAML protocol level by defining <NameIdentifierRequest> and 546 <NameIdentifierResponse> messages enabling the Identity Provider to request from a Service Provider a 547 name identifier for a User and the Service Provider to send such a name identifier back to the Identity

548 Provider.

3.2.3 Solution proposal

Extension of the SAML 2.0 protocol schema by <NameIdentifierRequest> and <NameIdentifierResponse> messages, instances of which are exemplified as follows:

552 553

549

550

551

Name Identifier Request:

554

```
555
       <samlp:NameIdentifierRequest</pre>
```

```
556
            xmlns:saml="urn:oasis:names:tc:SAML:2.0:assertion"
557
            xmlns:samlp="urn:oasis:names:tc:SAML:2.0:protocol"
            ID="aaf23196-1773-2113-474a-fe114412ab72"
558
559
            Version="2.0"
560
            IssueInstant="2006-07-17T20:31:40Z">
561
            <saml:Issuer
562
```

Format="urn:oasis:names:tc:SAML:1.1:nameid-format:unspecified">

```
563
                  http://idm.nsn.com
564
            </saml:Issuer>
565
      </samlp:NameIdentifierRequest>
566
567
      Name Identifier Response:
568
569
      <samlp:NameIdentifierResponse</pre>
570
            xmlns:saml="urn:oasis:names:tc:SAML:2.0:assertion"
571
            xmlns:samlp="urn:oasis:names:tc:SAML:2.0:protocol"
572
            ID="aaf23196-1773-2113-474a-fe114412ab72"
573
            Version="2.0"
574
            IssueInstant="2006-07-17T20:31:40Z">
575
576
            <saml:Assertion</pre>
577
                  MajorVersion="1" MinorVersion="0"
578
                  AssertionID="128.9.167.32.12345678"
579
                   Issuer="Smith Corporation">
                   <saml:Issuer
580
581
                         Format="urn:oasis:names:tc:SAML:1.1:nameid-
582
                         format:X509SubjectName">
583
                         C=US, O=NCSA-TEST, OU=User, CN=trscavo@uiuc.edu
584
                   </saml:Issuer>
585
                   <saml:Subject>
586
                         <saml:NameID
587
                                Format="urn:oasis:names:tc:SAML:1.1:nameid-
588
                                format:unspecified">
589
                                tom.smith
590
                         </saml:NameID>
591
                   </saml:Subject>
592
593
                   <saml:AttributeStatement>
594
                         <saml:Attribute</pre>
595
                                xmlns:x500="urn:oasis:names:tc:SAML:2.0:
596
                                profiles:attribute:X500"
597
                                x500:Encoding="LDAP"
598
                                NameFormat="urn:oasis:names:tc:SAML:2.0:
599
                                attrname-format:uri"
600
                                Name="urn:oid:2.5.4.42"
601
                                FriendlyName="givenName">
602
                                <saml:AttributeValue xsi:type="xs:string">
603
                                      Tom
604
                                </saml:AttributeValue>
605
                         </saml:Attribute>
606
607
                         <saml:Attribute</pre>
608
                                xmlns:x500="urn:oasis:names:tc:SAML:2.0:
```

```
609
                               profiles:attribute:X500"
610
                               x500:Encoding="LDAP"
                               NameFormat="urn:oasis:names:tc:SAML:2.0:
611
612
                               attrname-format:uri"
613
                               Name="urn:oid:1.3.6.1.4.1.1466.115.121.1.26"
614
                               FriendlyName="mail">
615
                               <saml:AttributeValue xsi:type="xs:string">
616
                                     trscavo@gmail.com
617
                               </saml:AttributeValue>
618
                         </saml:Attribute>
619
                  </saml:AttributeStatement>
620
            </saml:Assertion>
621
            <samlp:Status xmlns:samlp="urn:oasis:names:tc:SAML:2.0:protocol">
622
                  <samlp:StatusCode</pre>
                  xmlns:samlp="urn:oasis:names:tc:SAML:2.0:protocol"
623
624
                  Value="urn:oasis:names:tc:SAML:2.0:status:Success">
625
                  </samlp:StatusCode>
626
            </samlp:Status>
627
      </samlp:NameIdentifierResponse>
```

3.3 SAML Attribute Management Request

3.3.1 Identification of Use Case

A user wishes to use his attribute information across multiple service providers. Such attribute information can be layout, preferred email address, etc. Today, these attributes are stored locally at each service provider. Thus, the user will have to enter and change the same attributes multiple times in order to ensure they are consistent for each of the different service providers the user has an account with, resulting in a bad user experience.

The user creates a temporary or transient account. The service provider allows the user to set specific settings like coloring, text size, etc. But he/she does not want to set these setting again each time the user logs in because the service provider will not be able to link the attributes for a user's temporary account with the user's permanent account. This is because by the very nature of a temporary or transient account the next time the user logs on to the service provider the user will have a different user name and so the service provider will not be able to link the attributes for a user's temporary account with the user's permanent account.

Section 5.3.2 in [SOA-TEL 1.0] describes a use case for the proposed SAML Attribute Management Request-Response protocol.

646 3.3.2 Requirement(s)

647 **Req. 6**

628

629

630

636

637

638

639 640

641

642

645

650

651

In order to make the [SAML 2.0] support attribute management use cases such as that described in 3.3.1, the Security Services TC must specify a

• <ManageAttributeRequest> message sent from a Service Provider to an Identity Provider to request a modification or the storage of an attribute, and a

t-soa-req-01-cs01 Copyright © OASIS® 2009-2010. All Rights Reserved. <ManageAttributeResponse> message sent from the Identity Provider to the Service Provider to return to the Service Provider the result of processing the received <ManageAttributeRequest> message.

This requires extensions to the existing SAML 2.0 core specification (saml-core-2.0-os) including the SAML 2.0 protocol schema. No modification of the existing SAML 2.0 assertion schema is necessary.

3.3.3 Description

652

653

654

655

656 657

658 659

660

661 662

663 664

665

666

667 668

669 670 671

672

Figure 5 provides a high-level message flow outlining the proposed SAML Attribute Management protocol:

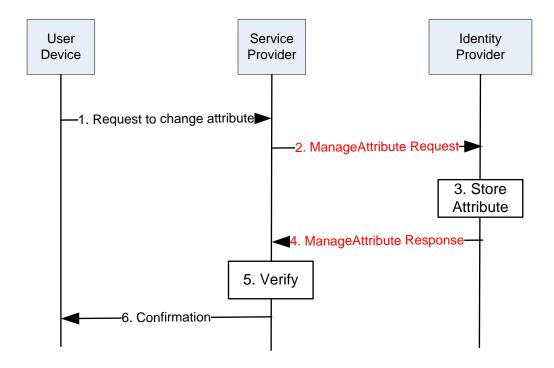


Figure 5: SAML Attribute Management request-response use case: pictorial representation

The Manage Attribute Request and Response messages are marked in red since the SAML 2.0 does not support such messages yet. The ManageAttribute Request allows the Service Provider to manage attributes stored on the Identity Provider side.

3.3.4 Solution proposal

Extension of the SAML 2.0 protocol schema by <ManageAttributeRequest> and <ManageAttributeResponse> messages, instances of which are exemplified as follows:

Manage Attribute Request:

```
677
            Version="2.0"
678
            IssueInstant="2006-07-17T20:31:40Z">
679
            <saml:Issuer</pre>
680
                   Format="urn:oasis:names:tc:SAML:1.1:nameidformat:
681
                   X509SubjectName">
682
                   C=US, O=NCSA-TEST, OU=User, CN=trscavo@uiuc.edu
683
            </saml:Issuer>
684
685
            <saml:Subject>
686
                   <saml:NameID
687
                         Format="urn:oasis:names:tc:SAML:1.1:nameidformat:X50
688
                         SubjectName">
689
                         C=US, O=NCSA-TEST, OU=User, CN=trscavo@uiuc.edu
690
                   </saml:NameID>
691
            </saml:Subject>
692
            <saml:AttributeStatement>
693
                   <saml:Attribute</pre>
694
                         xmlns:x500="urn:oasis:names:tc:SAML:2.0:profiles:
695
                         attribute: X5 00" x500: Encoding="LDAP"
696
                         NameFormat="urn:oasis:names:tc:SAML:2.0:
697
                         attrname-format:uri"
698
                         Name="urn:oid:2.5.4.42"
                         FriendlyName="givenName">
699
700
                         <saml:AttributeValue</pre>
701
                                xsi:type="xs:string">
702
                                John
703
                         </saml:AttributeValue>
704
                   </saml:Attribute>
705
                   <saml:Attribute</pre>
706
                         xmlns:x500="urn:oasis:names:tc:SAML:2.0:profiles:
707
                         attribute: X500" x500: Encoding="LDAP"
708
                         NameFormat="urn:oasis:names:tc:SAML:2.0:
709
                         attrname-format:uri"
710
                         Name="urn:oid:1.3.6.1.4.1.1466.115.121.1.26"
711
                         FriendlyName="mail">
712
                         <saml:AttributeValue</pre>
713
                                xsi:type="xs:string">
714
                                johndoe@gmail.com
715
                         </saml:AttributeValue>
716
                   </saml:Attribute>
717
            </saml:AttributeStatement>
718
      </samlp:ManageAttributeRequest>
719
```

```
720
721
      Manage Attribute Response:
722
723
      <samlp:ManageAttributeResponse</pre>
724
            xmlns:saml="urn:oasis:names:tc:SAML:2.0:assertion"
725
            xmlns:samlp="urn:oasis:names:tc:SAML:2.0:protocol"
726
            ID="aaf23196-1773-2113-474a-fe114412ab72"
727
            Version="2.0"
728
            IssueInstant="2006-07-17T20:31:40Z">
729
            <saml:Assertion</pre>
730
                   MajorVersion="1" MinorVersion="0"
731
                   AssertionID="128.9.167.32.12345678"
732
                   Issuer="Smith Corporation">
733
                   <saml:Issuer</pre>
734
                         Format="urn:oasis:names:tc:SAML:1.1:
735
                         nameid-format:unspecified">
736
                         http://idm.nsn.com
737
                   </saml:Issuer>
738
                   <saml:Subject>
739
                         <saml:NameID
740
                                Format="urn:oasis:names:tc:SAML:1.1:
741
                                nameid10format:X509SubjectName">
742
                                C=US, O=NCSA-TEST, OU=User, CN=trscavo@uiuc.edu
743
                         </saml:NameID>
744
                   </saml:Subject>
745
                   <saml:AttributeStatement>
746
                         <saml:Attribute</pre>
747
                                xmlns:x500="urn:oasis:names:tc:SAML:2.0:
748
                                profiles:attribute:X500"
749
                                x500:Encoding="LDAP"
750
                                NameFormat="urn:oasis:names:tc:SAML:2.0:
751
                                attrname-format:uri"
752
                                Name="urn:oid:2.5.4.42"
753
                                FriendlyName="givenName">
754
                                <saml:AttributeValue</pre>
755
                                      xsi:type="xs:string">
756
                                      John
757
                                </saml:AttributeValue>
                         </saml:Attribute>
758
759
                         <saml:Attribute</pre>
760
                                xmlns:x500="urn:oasis:names:tc:SAML:2.0:
761
                                profiles:attribute:X500"
762
                                x500:Encoding="LDAP"
```

```
763
                               NameFormat="urn:oasis:names:tc:SAML:2.0:
764
                               attrname-format:uri"
765
                               Name="urn:oid:1.3.6.1.4.1.1466.115.121.1.26"
766
                               FriendlyName="mail">
                               <saml:AttributeValue</pre>
767
768
                                      xsi:type="xs:string">
769
                                      trscavo@gmail.com
770
                               </saml:AttributeValue>
771
                         </saml:Attribute>
772
                   </saml:AttributeStatement>
773
            </saml:Assertion>
774
            <samlp:Status
775
                   xmlns:samlp="urn:oasis:names:tc:SAML:2.0:protocol">
776
                   <samlp:StatusCode</pre>
777
                         xmlns:samlp="urn:oasis:names:tc:SAML:2.0:protocol"
778
                         Value="urn:oasis:names:tc:SAML:2.0:status:Success">
779
                   </samlp:StatusCode>
780
            </samlp:Status>
      </samlp:ManageAttributeResponse>
781
```

782 3.4 User ID Forwarding

783 3.4.1 Scenario/context

784 3.4.2 Identification of Use Case

- Currently a standard way does not exist to add two (or more) credentials in one message.
- 786 Refer to section 5-4 of [SOA-TEL 1.0], in which the technical issue is documented.

787 3.4.3 Requirement(s)

788 **Reg. 7**

795

- The WS Security specifications must enable to bring two security credentials in the security header: the
- 790 "main" credential (e.g. named "credential2") and a "secondary" credential (e.g. named "credential1").
- The authentication and authorization process should be performed on the basis of the main credential;
- the secondary credential should be used to complete the security functionalities.

793 [SOA-TEL Req. 7.1]

794 It must be possible to express support two credentials also into the SAML assertion.

796 3.4.4 Description

The user-id forwarding requirement extends the message security models and enforces the security mechanism in environments where a second security credential is necessary to add functionalities to the basic security process.

t-soa-req-01-cs01 Copyright © OASIS® 2009-2010. All Rights Reserved. This model should be useful when the process of authentication and authorization on the base of the credential provided in the security header is not enough, and other security functionalities have to be executed on a second credential, for example to complete the authorization process or to profile the data.

3.4.5 Solution proposals

The following text is provided in order to illustrate some possible ways to address the Requirement. They are suggestions and are by no means to be considered as mandatory, as other possible options could be identified which are not represented hereafter.

To the best knowledge within OASIS SOA-TEL TC, the requirements presented hereafter could be addressed by the OASIS Web Services Security (WSS) TC, which by the way is in status "Completed", and possibly by the OASIS Security Services (SAML) TC.

- Hereafter some suggestions are proposed.
- The WS-Sec v1.1 specification defines the following elements:

```
/wsse:Security;
/wsse:Security/@S11:actor;
/wsse:Security/@S12:role;
/wsse:Security/@S11:mustUnderstand;
/wsse:Security/{any};
/wsse:Security/@{any};
```

- Another element should be added, named for example:
 - /wsse:SecondaryCredential. This element should contain a security token, in particular one of the tokens provided by the current WS Security specification.

This is an example of header with a secondary credential, when the main credential is represented by a binary token, and the secondary by a user name and password token:

In a similar way the SAML protocol could be extended to support the requirement.

In this case the "secondary credential" element could be added into the SAML syntax. In this way the related token could be included directly in the SAML assertion which constitutes the main token, without the necessity of express the relation to the WS security header level.

834 835 836

837

838

839

832

833

As an alternative path, the following hypothesis can be considered. This requirement (User-id forwarding requirement) is "intrinsically" similar to the "Security token correlation" requirement, presented elsewhere in the present document. Thus a common approach in modifying the WS-Security specifications could be adopted to address both the requirements and, more in general, similar security issues.

4 Requirements on Management

4.1 Cardinality of a Service Interface

842 4.1.1 Identification of Use Case

- 843 Extract from [SOA-TEL 1.0], section 6.3:
- 844 -----

840

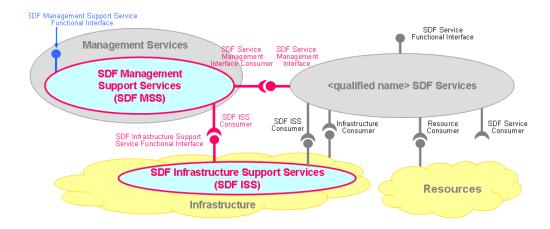
841

- [SOA-RM 1.0]: (Section 3.1) "A service is accessed by means of **a** service interface (see Section 3.3.1.4), where the interface comprises the specifics of how to access the underlying capabilities."
- [SOA-RM 1.0]: (Subsection 3.3.1.4) "**The** service interface is the means for interacting with a service."
- [SCA Assembly 1.1]: "A Service represents **an** addressable interface of the implementation."
- Note SCA definition for Service may be a consequence of the SOA-RM definition, we do not know
- 850 -----
- 851 -----
- [SOA-RA 1.0] (3137 3140) "In fact, managing a service has quite a few similarities to using a service: suggesting that we can use the service oriented model to manage SOA-based systems as well as provide them. A management service would be distinguished from a non-management service
- more by the nature of the capabilities involved (i.e., capabilities that relate to managing services) than by any intrinsic difference.
- 857 -----

858

4.1.2 Requirement(s)

- 859 **Req. 8**
- The SOA Reference Model and Architecture must explain how a service separates and exposes its manageability capabilities to allow other services to manage it.
- The Service Delivery Framework specified by TM Forum and depicted below sets such requirement at the
- 863 SDF Service Management Interface (indicated in red in
- 864 Figure 6).



868

869 870

871

872

873

874

Figure 6: TM Forum SDF Reference Model

4.1.3 Description

As documented in the SOA-TEL TC "Use Cases and Issues", interfaces are the ways to interact with and between services and interfaces are the way to expose capabilities. At the same time, TM Forum SDF requires that SDF Services expose both Functional and Management capabilities and recommends this exposure to be made at separate interfaces attached to the SDF Service.

4.1.4 Solution proposals

OASIS SCA Assembly Model specification v1.1 offers a solution to the multiple interfaces problem as well as to "marking" an interface as being a management interface.

Updates to this specification (Committee Draft 03 rev 1.1 June 2009) offer also support for dynamic wiring of "service references" with "services" at run time through "autowire", policy sets and SCA runtime reevaluation of targets.

These proposals will be tested through TM Forum's use case analysis and the results will be sent back to OASIS SCA Assembly team for further discussion.

881 882

884

885

886 887

889

890

880

883 Observations:

- SCA Assembly Model covers only design, deployment and runtime as manageable capabilities (or management operations) for software bundles that constitute SDF Services. Other aspects of service lifecycle management such as quality, charging are not part of OASIS charter and will be further investigated by TM Forum in collaboration with other industry organizations.
- 888 2. SCA Assembly Model is not yet mapped to the OASIS SOA RA/RM.

4.2 Requirements on Metadata

4.2.1 Identification of Use Case

891 Extract from [SOA-TEL 1.0], section 6-4:

892 -----

Specialization in supporting and managing a service during its whole lifecycle requires finer granularity knowledge about that service: properties, supported actions or operations, possible states as well as contracts that may govern interactions with the service (including pre and post conditions for these interactions), what is the "architectural" style for service "composability", what are its dependencies or what is the level of exposure for its functional capabilities.

898 The proposed model for the TMF SDF Service is complemented by additional data representation 899 (metadata) in support of SDF Service lifecycle management (ref. Section 6.4 – [SOA-TEL 1.0]). This new 900 data representation containing information about the service in various phases of its lifecycle, aims at 901 covering current gaps in the information available for the purpose of service management (e.g. what is 902 already covered by the SOA Service description) in the overall context of Service Provider's business and 903 operations. Moreover, this metadata is dynamic: it may change from one phase to another of the SDF Service lifecycle. 904

905 906

- The SDF Service Lifecycle Metadata consists at least of:
- 907 1. Additional information about the SMI of a SDF Service (properties, actions);
- 908 2. Management Dependencies of the SDF Service, including cross-domains dependencies;
- 909 3. Management State of the SDF Service.
- 910

911

918

930

936

938

939

940

4.2.2 Requirement(s)

912 Req. 9

- 913 A standardization body (most probable TM Forum) must normalize the meta-data of Service Management
- to address the needs of managing any service from a lifecycle perspective. The meta-data should evolve 914
- 915 into a meta-model that can be automatically instantiated into current and future management models
- 916 which are domain (network or IT), technology (enterprise Java, IP network) or lifecycle phase (service
- 917 creation, deployment, operation, etc).

4.2.3 Description

- 919 As documented in the SOA-TEL TC "Use Cases and Issues", paragraph 6.4, managing a service through
- 920 its entire lifecycle requires finer granularity information (about the service, its execution environment, its
- dependencies, etc) than it is available today through management applications and tools. Moreover, this 921 information, even when it is available (and most of it already exists) it comes in "bits and pieces", usually
- 922 923 uncorrelated, from many places (tools, interfaces, environments) following diverse data models (SID,
- 924 CIM, etc).
- 925 TM Forum SDF initiative believes that completing and unifying service management information through a
- 926 well defined meta-data that describes and evolves with the lifecycle of each service instance is key to
- 927 solving the issue of rapid service creation and launch.
- 928 The real problem to address is management across domains; the existence of different standards for
- 929 metadata is an obstacle to the achievement of such objective.

4.2.4 Solution proposals

- 931 TM Forum SDF initiative started to define elements of service lifecycle management meta-data and show how they can be used in a service oriented management framework such as SDF (see fig 23 in OASIS 932
- 933 UC document).
- 934 Nevertheless, TM Forum is not a data modeling or IT standards organization hence it raises the call to 935 contributions to such organizations through OASIS SOA-Tel in the following areas:
 - Representation of actions or state machines into meta-data (maybe OMG UML 2.x)
- 937 Support of versioning and compatibility of this meta-data
 - Support of cohesiveness across metadata elements when they are updated from different sources and along the phases in the lifecycle of a service.
 - Best design patterns for building and maintaining a repository for this meta-data
- 941 Today there is no clarity as to where to find such standards or if they exist and if they do not exist which 942 organization should take the responsibility of working on them

t-soa-reg-01-cs01 16 June 2010 Copyright © OASIS® 2009-2010. All Rights Reserved. Page 39 of 46

5 Requirements on SOA collective standards usage

5.1 Common Patterns for Interoperable Service Based

945 **Communications**

946 5.1.1 Identification of Use Case

This section is related to the specification of requirements related to the perceived technical issues identified in section 7, [SOA-TEL 1.0].

5.1.2 Requirement(s)

950 **Reg. 10**

943

944

949

955

956

957 958

959

960

961

962

963

964

965

966

967

968 969

970

971

972

973

974

A common communications profile should be defined such that all multi tier web/ mobile applications declaring support for the profile will be able to establish a converged sessions irrespective of the underlying protocols, network domains and access across one or more servers/ services within or across different respective domains.

Such a profile will need to define an agreed to approach to:

- 1. Establish a session id for the context of converged application.
- 2. Ability to set up event sync supporting a common set of set of bi-directional event classes (i.e. push, broadcast, pub/sub, etc.).
- 3. Universally agreed to means to access the meta-data to discover the interface, binding, events classes, capability of service and device.
- Common and agreed upon means/ nomenclature for an application in real-time to discover, advertise and negotiate device characteristics, codec's and communication modes with a peer or set of peers.
 - Device attributes, communication protocols and media negotiation achieved through two way services interaction.
 - This interaction can default to common underlying negotiation means if available/ discoverable at setup time.

5.1.3 Description

The Internet has been enormously successful as en environment allowing user centric viral application growth. Its success, among other things, is the result of passing control to the end user and abstracting the underlying network details out of the picture for the application. As the name denotes, The Internet was designed to allow networks to interoperate. Unfortunately, communication oriented application models are more often bound to specific network domains with dependencies across different underlying VoIP protocols, competing standards, discovery data models and session negotiation and establishment.

There are a growing set of application models that serve a general web and mobile market that can not

976 "build-in" assumptions of the underlying network or multi-modal connection establishment. The

977 communication profile is an attempt to mitigate this problem. It does not seek to enforce one standard

978 over the other but attempts to establish a general framework allowing converged applications to

979 interoperate thru normalized patterns of session establishment and discovery.

t-soa-req-01-cs01 Copyright © OASIS® 2009-2010. All Rights Reserved.

6 Conformance

The objective of this document is to collect requirements to address technical issues and gaps of SOA standards (specified by OASIS and other SDOs) utilized within the context of Telecoms. Such issues are documented in SOA-TEL's TC first deliverable "Telecom Use Cases and Issues, v.1.0".

For each requirement listed in this document, a specific conformance rule applies. In the following are listed

985 986 987

988

984

980

Conformance to Requirement 1

A future version of WS Addressing specification must include additional fields (in addition to the ones already present) containing remote destinations to which reply messages must be sent.

989 990 991

Conformance to Requirement 2

A future version of WS-Notification specification must provide a mechanism to describe and regulate a scenario in which one or more intermediaries are present.

993 994 995

996

997

992

Conformance to Requirement 3

A future version of SOAP specifications must include a new "Message Sender and Receiver concept" to model SOAP nodes which must forward the SOAP headers message, but also need to perform changes on the body of the message

998 999 1000

Conformance to Requirement 4

A future version of WS Security specifications must enable to express a relation between two security tokens, a "main" token (e.g. named "token2") and a "related" token (e.g. named "token1").

100210031004

1001

Conformance to Requirement 4.1

In a future version of the SAML Specification (or a new profile of this specification) it must be possible to express "token correlation" into the SAML assertion.

100610071008

1009

1010

1011 1012

1005

Conformance to Requirement 5

The SAML 2.0 protocol must support name identifier use cases by means of

- <NameIdentifierRequest> message sent from an Identity Provider to a Service Provider to request a name identifier for a User, and a
- <NameIdentifierResponse> message sent from the Service Provider to the Identity Provider to return such a name identifier to the Identity Provider.

101310141015

1017

1018

1019

1020

Conformance to Requirement 6

1016 The SAML 2.0 protocol must support attribute management use cases by means of

- <ManageAttributeRequest> message sent from a Service Provider to an Identity Provider to request a modification or the storage of an attribute, and a
- <ManageAttributeResponse> message sent from the Identity Provider to the Service Provider to return to the Service Provider the result of processing the received <ManageAttributeRequest> message.

102110221023

Conformance to Requirement 7

A future version of WS Security specifications must enable to bring two security credentials in the security header: the "main" credential (e.g. named "credential2") and a "secondary" credential (e.g. named "credential1") so that the authentication and authorization process could be performed on the basis of the main credential, while the secondary credential could be used to complete the security functionalities.

1028 1029

Conformance to Requirement 7.1

In a future version of the SAML Specification (or a new profile of this specification) it must be possible to support two credentials into the SAML assertion.

103110321033

1030

Conformance to Requirement 8

A future version of the OASIS SOA Reference Model and Architecture must explain how a service separates and exposes its manageability capabilities to allow other services to manage it.

103510361037

1034

Conformance to Requirement 9

A standardization body (most probable TM Forum) must have normalized the meta-data of Service Management to address the needs of managing any service from a lifecycle perspective.

103910401041

1038

Conformance to Requirement 10

A common communications profile should have been defined such that all multi tier web/ mobile applications declaring support for the profile will be able to establish a converged sessions irrespective of the underlying protocols, network domains and access across one or more servers/ services within or across different respective domains.

t-soa-req-01-cs01 Copyright © OASIS® 2009-2010. All Rights Reserved.

Appendix A. Acknowledgements

The following individuals have participated in the creation of this specification and are gratefully acknowledged:

1049 1050

1046

Participants:

1051		
1052	Mike Giordano	Individual
1053	lan Jones	BT
1054	Paul Knight	Individual
1055	Lucia Gradinariu	LGG Solutions
1056	Orit Levin	Microsoft
1057	Joerg.Abendroth	Nokia Siemens Networks
1058	Christian Guenter	Nokia Siemens Networks
1059	Thinn Nguyenphu	Nokia Siemens Networks
1060	Olaf Renner	Nokia Siemens Networks
1061	Abbie Barbir	Individual
1062	Vincenzo Amorino	Telecom Italia
1063	Luca Galeani	Telecom Italia
1064	Maria Jose Mollo	Telecom Italia
1065	Enrico Ronco	Telecom Italia
1066	Federico Rossini	Telecom Italia
1067	Luca Viale	Telecom Italia

Appendix B. SOA-TEL Requirements

Req. 1	The WS Addressing specifications, [WS-A 1.0], must include additional fields (in addition to the ones already present) containing remote destinations to which reply messages must be sent.
	 The sender of a message must assign the fields when it wants to specify the destination for the reply message, but the node that has to use such destination information (i.e. the node that has to send the reply message) may not necessarily be the direct receiver of the request message.
	 The receiver of a message, which needs of information on the endpoint destination to which send a reply message, can obtain the information by these additional fields.
	 The receiver of a message has to forward to the next receiver all the additional destinations (present in these additional fields) that it does not use.
Req. 2	The WS-Notification specification must provide a mechanism to describe and regulate a scenario in which one or more intermediaries are present; it must standardize the terminology, concepts, operations, WSDL and XML needed to express the roles of the intermediaries (involved in publish and subscribe Web services for notification message exchange).
	According to the WS-Notification terminology, the standard must be extended and modified so that:
	 a Subscriber can require a Subscription to a NotificationProducer also in the case they do not communicate directly but do so by means of one or more intermediaries;
	 likewise a NotificationProducer can send a Notification to a NotificationConsumer also in the case that they do not communicate directly, but by means of one or more intermediaries.
Req. 3	A new "Message Sender and Receiver concept" must be added in [SOAP 1.2] to model SOAP nodes which must forward the SOAP headers message, but also need to perform changes on the body of the message.
	A new SOAP protocol must be added to manage the behavior of such nodes.
Req. 4	The WS Security specifications must enable to express a relation between two security tokens, a "main" token (e.g. named "token2") and a "related" token (e.g. named "token1").
	The characteristics of the relation are that, when the token correlation is used,
	 the "main" token can not be built without being in possession of the "related" token,
	 the WS-Sec header should not be considered valid if the "related" token is not present.
	This token correlation requirement defines a new token security model, in which a "main" token is syntactically and semantically meaningful if it is built and presented in relation with another "related" token.
Req. 4.1	It must be possible to express "token correlation" also into the SAML assertion.
Req. 5	In order to make the [SAML 2.0] support name identifier use cases such as that described in section 3.2.1, the Security Services TC must specify a
	,,,,,,,,

	Provider to request a name identifier for a User, and a	
	 <nameidentifierresponse> message sent from the Service Provider to the Identity Provider to return such a name identifier to the Identity Provider.</nameidentifierresponse> 	
	This requires extensions to the existing [SAML 2.0] core specification (saml-core-2.0-os) including the SAML 2.0 protocol schema. No modification of the existing SAML 2.0 assertion schema is necessary.	
Req. 6	In order to make the [SAML 2.0] support attribute management use cases such as that described in 3.3.1, the Security Services TC must specify a	
	 <manageattributerequest> message sent from a Service Provider to an Identity Provider to request a modification or the storage of an attribute, and a</manageattributerequest> 	
	 <manageattributeresponse> message sent from the Identity Provider to the Service Provider to return to the Service Provider the result of processing the received <manageattributerequest> message.</manageattributerequest></manageattributeresponse> 	
	This requires extensions to the existing SAML 2.0 core specification (saml-core-2.0-os) including the SAML 2.0 protocol schema. No modification of the existing SAML 2.0 assertion schema is necessary.	
Req. 7	The WS Security specifications must enable to bring two security credentials in the security header: the "main" credential (e.g. named "credential2") and a "secondary" credential (e.g. named "credential1").	
	The authentication and authorization process should be performed on the basis of the main credential; the secondary credential should be used to complete the security functionalities.	
Req. 7.1	It must be possible to support two credentials also into the SAML assertion.	
Req. 8	The SOA Reference Model and Architecture must explain how a service separates and exposes its manageability capabilities to allow other services to manage it.	
	The Service Delivery Framework specified by TM Forum and depicted below sets such requirement at the SDF Service Management Interface.	
Req. 9	A standardization body (most probable TM Forum) must normalize the meta-data of Service Management to address the needs of managing any service from a lifecycle perspective. The meta-data should evolve into a meta-model that can be automatically instantiated into current and future management models which are domain (network or IT), technology (enterprise Java, IP network) or lifecycle phase (service creation, deployment, operation, etc).	
Req. 10	A common communications profile should be defined such that all multi tier web/ mobile applications declaring support for the profile will be able to establish a converged sessions irrespective of the underlying protocols, network domains and access across one or more servers/ services within or across different respective domains.	
	Such a profile will need to define an agreed to approach to:	
	 Establish a session id for the context of converged application. Ability to set up event sync supporting a common set of set of bi-directional event classes (i.e. push, broadcast, pub/sub, etc.). Universally agreed to means to access the meta-data to discover the interface, binding, events classes, capability of service and device. Common and agreed upon means/ nomenclature for an application in real-time to discover, advertise and negotiate device characteristics, codec's and communication modes with a peer or set of peers. Device attributes, communication protocols and media negotiation achieved through two way services interaction. 	

This interaction can default to common underlying negotiation means if available/discoverable at setup time.