OASIS 🕅

² Bindings for the OASIS Security

- **Assertion Markup Language (SAML)**
- 4 **V2.0**

1

5 OASIS Standard, 15 March 2005

Document identifier: 6 saml-bindings-2.0-os 7 Location: 8 9 http://docs.oasis-open.org/security/saml/v2.0/ **Editors:** 10 Scott Cantor, Internet2 11 Frederick Hirsch, Nokia 12 John Kemp, Nokia 13 Rob Philpott, RSA Security 14 Eve Maler, Sun Microsystems 15 SAML V2.0 Contributors: 16 Conor P. Cahill, AOL 17 18 John Hughes, Atos Origin Hal Lockhart, BEA Systems 19 Michael Beach, Boeing 20 Rebekah Metz. Booz Allen Hamilton 21 Rick Randall, Booz Allen Hamilton 22 Thomas Wisniewski, Entrust 23 Irving Reid, Hewlett-Packard 24 Paula Austel, IBM 25 Maryann Hondo, IBM 26 Michael McIntosh, IBM 27 Tony Nadalin, IBM 28 Nick Ragouzis, Individual 29 Scott Cantor, Internet2 30 RL 'Bob' Morgan, Internet2 31 Peter C Davis, Neustar 32 Jeff Hodges, Neustar 33 Frederick Hirsch, Nokia 34 35 John Kemp, Nokia 36 Paul Madsen, NTT Steve Anderson, OpenNetwork 37 Prateek Mishra, Principal Identity 38 39 John Linn, RSA Security Rob Philpott, RSA Security 40 Jahan Moreh, Sigaba 41 Anne Anderson, Sun Microsystems 42 Eve Maler, Sun Microsystems 43 Ron Monzillo, Sun Microsystems 44

Greg Whitehead, Trustgenix 45

Abstract: 46

This specification defines protocol bindings for the use of SAML assertions and request-response 47 messages in communications protocols and frameworks. 48

49 Status:

- 50 This is an OASIS Standard document produced by the Security Services Technical Committee. It was approved by the OASIS membership on 1 March 2005. 51
- 52 Committee members should submit comments and potential errata to the security-
- services@lists.oasis-open.org list. Others should submit them by filling out the web form located 53
- at http://www.oasis-open.org/committees/comments/form.php?wg_abbrev=security. The 54 committee will publish on its web page (http://www.oasis-open.org/committees/security) a catalog 55 of any changes made to this document as a result of comments. 56
- For information on whether any patents have been disclosed that may be essential to 57 58 implementing this specification, and any offers of patent licensing terms, please refer to the
- Intellectual Property Rights web page for the Security Services TC (http://www.oasis-59
- open.org/committees/security/ipr.php). 60

61 Table of Contents

62	1 Introduction	5
63	1.1 Protocol Binding Concepts	5
64	1.2 Notation	5
65	2 Guidelines for Specifying Additional Protocol Bindings	
66	3 Protocol Bindings	8
67	3.1 General Considerations	
68	3.1.1 Use of RelayState	
69	3.1.2 Security	
70	3.1.2.1 Use of SSL 3.0 or TLS 1.0	
71	3.1.2.2 Data Origin Authentication	
72	3.1.2.3 Message Integrity	
73	3.1.2.4 Message Confidentiality	
74	3.1.2.5 Security Considerations	9
75	3.2 SAML SOAP Binding	9
76	3.2.1 Required Information	9
77	3.2.2 Protocol-Independent Aspects of the SAML SOAP Binding	
78	3.2.2.1 Basic Operation	10
79	3.2.2.2 SOAP Headers	10
80	3.2.3 Use of SOAP over HTTP	11
81	3.2.3.1 HTTP Headers	11
82	3.2.3.2 Caching	11
83	3.2.3.3 Error Reporting	11
84	3.2.3.4 Metadata Considerations	12
85	3.2.3.5 Example SAML Message Exchange Using SOAP over HTTP	12
86	3.3 Reverse SOAP (PAOS) Binding	13
87	3.3.1 Required Information	13
88	3.3.2 Overview	13
89	3.3.3 Message Exchange	
90	3.3.3.1 HTTP Request, SAML Request in SOAP Response	
91	3.3.3.2 SAML Response in SOAP Request, HTTP Response	
92	3.3.4 Caching	
93	3.3.5 Security Considerations	
94	3.3.5.1 Error Reporting	
95	3.3.5.2 Metadata Considerations	
96	3.4 HTTP Redirect Binding	
97	3.4.1 Required Information	
98	3.4.2 Overview	
99	3.4.3 RelayState	
100	3.4.4 Message Encoding	
101	3.4.4.1 DEFLATE Encoding	
102	3.4.5 Message Exchange	
103	3.4.5.1 HTTP and Caching Considerations	
104	3.4.5.2 Security Considerations.	
105	3.4.6 Error Reporting	
106	3.4.7 Metadata Considerations	
107	3.4.8 Example SAML Message Exchange Using HTTP Redirect	20

108	3.5 HTTP POST Binding	21
109	3.5.1 Required Information	21
110	3.5.2 Overview	21
111	3.5.3 RelayState	22
112	3.5.4 Message Encoding	
113	3.5.5 Message Exchange	
114	3.5.5.1 HTTP and Caching Considerations	23
115	3.5.5.2 Security Considerations	
116	3.5.6 Error Reporting	
117	3.5.7 Metadata Considerations	
118	3.5.8 Example SAML Message Exchange Using HTTP POST	24
119	3.6 HTTP Artifact Binding	26
120	3.6.1 Required Information	
121	3.6.2 Overview	27
122	3.6.3 Message Encoding	27
123	3.6.3.1 RelayState	
124	3.6.3.2 URL Encoding	27
125	3.6.3.3 Form Encoding	
126	3.6.4 Artifact Format	
127	3.6.4.1 Required Information	
128	3.6.4.2 Format Details	29
129	3.6.5 Message Exchange	
130	3.6.5.1 HTTP and Caching Considerations	
131	3.6.5.2 Security Considerations	
132	3.6.6 Error Reporting	
133	3.6.7 Metadata Considerations	
134	3.6.8 Example SAML Message Exchange Using HTTP Artifact	32
135	3.7 SAML URI Binding	35
136	3.7.1 Required Information	35
137	3.7.2 Protocol-Independent Aspects of the SAML URI Binding	
138	3.7.2.1 Basic Operation	
139	3.7.3 Security Considerations	
140	3.7.4 MIME Encapsulation	
141	3.7.5 Use of HTTP URIs	
142	3.7.5.1 URI Syntax	
143	3.7.5.2 HTTP and Caching Considerations	
144	3.7.5.3 Security Considerations	
145	3.7.5.4 Error Reporting	
146	3.7.5.5 Metadata Considerations	
147	3.7.5.6 Example SAML Message Exchange Using an HTTP URI	37
148	4 References	
149	Appendix A. Registration of MIME media type application/samlassertion+xml	
150	Appendix B. Acknowledgments	
151	Appendix C. Notices	46

1 Introduction 152

This document specifies SAML protocol bindings for the use of SAML assertions and request-response 153 messages in communications protocols and frameworks. 154

The SAML assertions and protocols specification [SAMLCore] defines the SAML assertions and request-155 156 response messages themselves, and the SAML profiles specification [SAMLProfile] defines specific usage patterns that reference both [SAMLCore] and bindings defined in this specification or elsewhere. 157 The SAML conformance document [SAMLConform] lists all of the specifications that comprise SAML 158 V2.0. 159

1.1 Protocol Binding Concepts 160

Mappings of SAML request-response message exchanges onto standard messaging or communication 161

protocols are called SAML protocol bindings (or just bindings). An instance of mapping SAML request-162

163 response message exchanges into a specific communication protocol <FOO> is termed a <FOO> binding for SAML or a SAML <FOO> binding. 164

For example, a SAML SOAP binding describes how SAML request and response message exchanges 165 are mapped into SOAP message exchanges. 166

The intent of this specification is to specify a selected set of bindings in sufficient detail to ensure that 167 168 independently implemented SAML-conforming software can interoperate when using standard messaging or communication protocols. 169

170 Unless otherwise specified, a binding should be understood to support the transmission of any SAML

protocol message derived from the samlp:RequestAbstractType and samlp:StatusResponseType 171

types. Further, when a binding refers to "SAML requests and responses", it should be understood to mean 172

any protocol messages derived from those types. 173

174 For other terms and concepts that are specific to SAML, refer to the SAML glossary [SAMLGloss].

1.2 Notation 175

176

The key words "MUST", "MUST NOT", "REQUIRED", "SHALL", "SHALL NOT", "SHOULD", "SHOULD NOT", "RECOMMENDED", "MAY", and "OPTIONAL" in this specification are to be interpreted as 177

described in IETF RFC 2119 [RFC2119]. 178

Listings of productions or other normative code appear like this. 179

180 Example code listings appear like this.

Note: Notes like this are sometimes used to highlight non-normative commentary. 181

Conventional XML namespace prefixes are used throughout this specification to stand for their respective 182 namespaces as follows, whether or not a namespace declaration is present in the example: 183

	Prefix	XML Namespace	Comments
	saml:	urn:oasis:names:tc:SAML:2.0:assertion	This is the SAML V2.0 assertion namespace [SAMLCore].
ſ	samlp:	urn:oasis:names:tc:SAML:2.0:protocol	This is the SAML V2.0 protocol namespace [SAMLCore].

Prefix	XML Namespace	Comments
ds:	http://www.w3.org/2000/09/xmldsig#	This namespace is defined in the XML Signature Syntax and Processing specification [XMLSig] and its governing schema.
SOAP-ENV:	http://schemas.xmlsoap.org/soap/envelope	This namespace is defined in SOAP V1.1 [SOAP11].

184 This specification uses the following typographical conventions in text: <ns:Element>, XMLAttribute,

185 **Datatype**, OtherKeyword. In some cases, angle brackets are used to indicate non-terminals, rather than 186 XML elements; the intent will be clear from the context.

2 Guidelines for Specifying Additional Protocol Bindings

This specification defines a selected set of protocol bindings, but others will possibly be developed in the future. It is not possible for the OASIS Security Services Technical Committee (SSTC) to standardize all of these additional bindings for two reasons: it has limited resources and it does not own the standardization process for all of the technologies used. This section offers guidelines for third parties who wish to specify additional bindings.

The SSTC welcomes submission of proposals from OASIS members for new protocol bindings. OASIS members may wish to submit these proposals for consideration by the SSTC in a future version of this specification. Other members may simply wish to inform the committee of their work related to SAML. Please refer to the SSTC web site [SSTCWeb] for further details on how to submit such proposals to the SSTC.

- 199 Following is a checklist of issues that MUST be addressed by each protocol binding:
- Specify three pieces of identifying information: a URI that uniquely identifies the protocol binding, postal or electronic contact information for the author, and a reference to previously defined bindings or profiles that the new binding updates or obsoletes.
- Describe the set of interactions between parties involved in the binding. Any restrictions on
 applications used by each party and the protocols involved in each interaction must be explicitly
 called out.
- Identify the parties involved in each interaction, including how many parties are involved and
 whether intermediaries may be involved.
- 4. Specify the method of authentication of parties involved in each interaction, including whether
 authentication is required and acceptable authentication types.
- Identify the level of support for message integrity, including the mechanisms used to ensure
 message integrity.
- 6. Identify the level of support for confidentiality, including whether a third party may view the contents
 of SAML messages and assertions, whether the binding requires confidentiality, and the
 mechanisms recommended for achieving confidentiality.
- 7. Identify the error states, including the error states at each participant, especially those that receiveand process SAML assertions or messages.
- 8. Identify security considerations, including analysis of threats and description of countermeasures.
- 9. Identify metadata considerations, such that support for a binding involving a particular
 communications protocol or used in a particular profile can be advertised in an efficient and
 interoperable way.

221 **3 Protocol Bindings**

The following sections define the protocol bindings that are specified as part of the SAML standard.

223 3.1 General Considerations

The following sections describe normative characteristics of all protocol bindings defined for SAML.

225 3.1.1 Use of RelayState

Some bindings define a "RelayState" mechanism for preserving and conveying state information. When such a mechanism is used in conveying a request message as the initial step of a SAML protocol, it places requirements on the selection and use of the binding subsequently used to convey the response. Namely, if a SAML request message is accompanied by RelayState data, then the SAML responder MUST return its SAML protocol response using a binding that also supports a RelayState mechanism, and it MUST place the exact RelayState data it received with the request into the corresponding RelayState parameter in the response.

233 3.1.2 Security

Unless stated otherwise, these security statements apply to all bindings. Bindings may also make additional statements about these security features.

236 **3.1.2.1 Use of SSL 3.0 or TLS 1.0**

Unless otherwise specified, in any SAML binding's use of SSL 3.0 [SSL3] or TLS 1.0 [RFC2246], servers MUST authenticate to clients using a X.509 v3 certificate. The client MUST establish server identity based

on contents of the certificate (typically through examination of the certificate's subject DN field,

subjectAltName attribute, etc.).

241 3.1.2.2 Data Origin Authentication

Authentication of both the SAML requester and the SAML responder associated with a message is OPTIONAL and depends on the environment of use. Authentication mechanisms available at the SOAP message exchange layer or from the underlying substrate protocol (for example in many bindings the SSL/TLS or HTTP protocol) MAY be utilized to provide data origin authentication.

Transport authentication will not meet end-end origin-authentication requirements in bindings where the SAML protocol message passes through an intermediary – in this case message authentication is recommended.

Note that SAML itself offers mechanisms for parties to authenticate to one another, but in addition SAML may use other authentication mechanisms to provide security for SAML itself.

251 3.1.2.3 Message Integrity

Message integrity of both SAML requests and SAML responses is OPTIONAL and depends on the environment of use. The security layer in the underlying substrate protocol or a mechanism at the SOAP message exchange layer MAY be used to ensure message integrity.

Transport integrity will not meet end-end integrity requirements in bindings where the SAML protocol message passes through an intermediary – in this case message integrity is recommended.

257 3.1.2.4 Message Confidentiality

Message confidentiality of both SAML requests and SAML responses is OPTIONAL and depends on the environment of use. The security layer in the underlying substrate protocol or a mechanism at the SOAP message exchange layer MAY be used to ensure message confidentiality.

Transport confidentiality will not meet end-end confidentiality requirements in bindings where the SAML protocol message passes through an intermediary.

263 **3.1.2.5 Security Considerations**

Before deployment, each combination of authentication, message integrity, and confidentiality

- mechanisms SHOULD be analyzed for vulnerability in the context of the specific protocol exchange and
 the deployment environment. See specific protocol processing rules in [SAMLCore] and the SAML security
 considerations document [SAMLSecure] for a detailed discussion.
- ²⁶⁸ IETF RFC 2617 [RFC2617] describes possible attacks in the HTTP environment when basic or message-²⁶⁹ digest authentication schemes are used.
- 270 Special care should be given to the impact of possible caching on security.

271 3.2 SAML SOAP Binding

SOAP is a lightweight protocol intended for exchanging structured information in a decentralized,

distributed environment [SOAP11]. It uses XML technologies to define an extensible messaging

framework providing a message construct that can be exchanged over a variety of underlying protocols.

The framework has been designed to be independent of any particular programming model and other

276 implementation specific semantics. Two major design goals for SOAP are simplicity and extensibility.

SOAP attempts to meet these goals by omitting, from the messaging framework, features that are often found in distributed systems. Such features include but are not limited to "reliability", "security",

2/8 Iourio in distributed systems. Such reatures include but are not inflited to reliability

279 "correlation", "routing", and "Message Exchange Patterns" (MEPs).

A SOAP message is fundamentally a one-way transmission between SOAP nodes from a SOAP sender to a SOAP receiver, possibly routed through one or more SOAP intermediaries. SOAP messages are expected to be combined by applications to implement more complex interaction patterns ranging from request/response to multiple, back-and-forth "conversational" exchanges [SOAP-PRIMER].

SOAP defines an XML message envelope that includes header and body sections, allowing data and
 control information to be transmitted. SOAP also defines processing rules associated with this envelope
 and an HTTP binding for SOAP message transmission.

The SAML SOAP binding defines how to use SOAP to send and receive SAML requests and responses.

Like SAML, SOAP can be used over multiple underlying transports. This binding has protocol-independent aspects, but also calls out the use of SOAP over HTTP as REQUIRED (mandatory to implement).

290 3.2.1 Required Information

- 291 Identification: urn:oasis:names:tc:SAML:2.0:bindings:SOAP
- 292 **Contact information:** security-services-comment@lists.oasis-open.org
- 293 **Description:** Given below.
- 294 **Updates:** urn:oasis:names:tc:SAML:1.0:bindings:SOAP-binding

3.2.2 Protocol-Independent Aspects of the SAML SOAP Binding

The following sections define aspects of the SAML SOAP binding that are independent of the underlying protocol, such as HTTP, on which the SOAP messages are transported. Note this binding only supports the use of SOAP 1.1.

299 3.2.2.1 Basic Operation

SOAP 1.1 messages consist of three elements: an envelope, header data, and a message body. SAML
 request-response protocol elements MUST be enclosed within the SOAP message body.

SOAP 1.1 also defines an optional data encoding system. This system is not used within the SAML SOAP
 binding. This means that SAML messages can be transported using SOAP without re-encoding from the
 "standard" SAML schema to one based on the SOAP encoding.

- ³⁰⁵ The system model used for SAML conversations over SOAP is a simple request-response model.
- A system entity acting as a SAML requester transmits a SAML request element within the body of a SOAP message to a system entity acting as a SAML responder. The SAML requester MUST NOT include more than one SAML request per SOAP message or include any additional XML elements in the SOAP body.
- 2. The SAML responder MUST return either a SAML response element within the body of another 310 SOAP message or generate a SOAP fault. The SAML responder MUST NOT include more than 311 one SAML response per SOAP message or include any additional XML elements in the SOAP 312 body. If a SAML responder cannot, for some reason, process a SAML request, it MUST generate a 313 SOAP fault. SOAP fault codes MUST NOT be sent for errors within the SAML problem domain, for 314 315 example, inability to find an extension schema or as a signal that the subject is not authorized to 316 access a resource in an authorization guery. (SOAP 1.1 faults and fault codes are discussed in [SOAP11] Section 4.1.) 317
- On receiving a SAML response in a SOAP message, the SAML requester MUST NOT send a fault code or other error messages to the SAML responder. Since the format for the message interchange is a simple request-response pattern, adding additional items such as error conditions would needlessly complicate the protocol.

[SOAP11] references an early draft of the XML Schema specification including an obsolete namespace.
 SAML requesters SHOULD generate SOAP documents referencing only the final XML schema
 namespace. SAML responders MUST be able to process both the XML schema namespace used in
 [SOAP11] as well as the final XML schema namespace.

326 **3.2.2.2 SOAP Headers**

A SAML requester in a SAML conversation over SOAP MAY add arbitrary headers to the SOAP message. This binding does not define any additional SOAP headers.

- **Note:** The reason other headers need to be allowed is that some SOAP software and
- 330 libraries might add headers to a SOAP message that are out of the control of the SAML-
- aware process. Also, some headers might be needed for underlying protocols that require routing of messages or by message security mechanisms.

A SAML responder MUST NOT require any headers in the SOAP message in order to process the SAML message correctly itself, but MAY require additional headers that address underlying routing or message security requirements.

Note: The rationale is that requiring extra headers will cause fragmentation of the SAML
 standard and will hurt interoperability.

338 **3.2.3 Use of SOAP over HTTP**

A SAML processor that claims conformance to the SAML SOAP binding MUST implement SAML over SOAP over HTTP. This section describes certain specifics of using SOAP over HTTP, including HTTP headers, caching, and error reporting.

The HTTP binding for SOAP is described in [SOAP11] Section 6.0. It requires the use of a SOAPAction
 header as part of a SOAP HTTP request. A SAML responder MUST NOT depend on the value of this
 header. A SAML requester MAY set the value of the SOAPAction header as follows:
 http://www.oasis-open.org/committees/security

346 3.2.3.1 HTTP Headers

A SAML requester in a SAML conversation over SOAP over HTTP MAY add arbitrary headers to the HTTP request. This binding does not define any additional HTTP headers.

- Note: The reason other headers need to be allowed is that some HTTP software and libraries might add headers to an HTTP message that are out of the control of the SAMLaware process. Also, some headers might be needed for underlying protocols that require
- routing of messages or by message security mechanisms.

A SAML responder MUST NOT require any headers in the HTTP request to correctly process the SAML message itself, but MAY require additional headers that address underlying routing or message security requirements.

356 **Note:** The rationale is that requiring extra headers will cause fragmentation of the SAML 357 standard and will hurt interoperability.

358 **3.2.3.2 Caching**

HTTP proxies should not cache SAML protocol messages. To ensure this, the following rules SHOULD be
 followed.

- 361 When using HTTP 1.1 [RFC2616], requesters SHOULD:
- Include a Cache-Control header field set to "no-cache, no-store".
- Include a Pragma header field set to "no-cache".
- 364 When using HTTP 1.1, responders SHOULD:
- Include a Cache-Control header field set to "no-cache, no-store, must-revalidate,
 private".
- Include a Pragma header field set to "no-cache".
- NOT include a Validator, such as a Last-Modified or ETag header.

369 3.2.3.3 Error Reporting

A SAML responder that refuses to perform a message exchange with the SAML requester SHOULD return a "403 Forbidden" response. In this case, the content of the HTTP body is not significant.

As described in [SOAP11] Section 6.2, in the case of a SOAP error while processing a SOAP request, the SOAP HTTP server MUST return a "500 Internal Server Error" response and include a SOAP message in the response with a SOAP <SOAP-ENV:fault> element. This type of error SHOULD be returned for SOAP-related errors detected before control is passed to the SAML processor, or when the SOAP processor reports an internal error (for example, the SOAP XML namespace is incorrect, the SAML schema cannot be located, the SAML processor throws an exception, and so on).

- In the case of a SAML processing error, the SOAP HTTP server MUST respond with "200 OK" and
- include a SAML-specified <samlp:Status> element in the SAML response within the SOAP body. Note
- 381 response of some sort.
- For more information about the use of SAML status codes, see the SAML assertions and protocols specification [SAMLCore].

384 3.2.3.4 Metadata Considerations

Support for the SOAP binding SHOULD be reflected by indicating either a URL endpoint at which requests
 contained in SOAP messages for a particular protocol or profile are to be sent, or alternatively with a
 WSDL port/endpoint definition.

388 3.2.3.5 Example SAML Message Exchange Using SOAP over HTTP

Following is an example of a query that asks for an assertion containing an attribute statement from a SAML attribute authority.

391	POST /SamlService HTTP/1.1
392	Host: www.example.com
393	Content-Type: text/xml
394	Content-Length: nnn
395	SOAPAction: http://www.oasis-open.org/committees/security
396	<soap-env:envelope< th=""></soap-env:envelope<>
397	<pre>xmlns:SOAP-ENV="http://schemas.xmlsoap.org/soap/envelope/"></pre>
398	<soap-env:body></soap-env:body>
399	<samlp:attributequery <="" th="" xmlns:samlp:=""></samlp:attributequery>
400	<pre>xmlns:saml="" xmlns:ds="" ID=" 6c3a4f8b9c2d" Version="2.0"</pre>
401	IssueInstant="2004-03-27T08:41:00Z"
402	<ds:signature> </ds:signature>
403	<saml:subject></saml:subject>
404	
405	
406	
407	
408	

Following is an example of the corresponding response, which supplies an assertion containing the attribute statement as requested.

411	HTTP/1.1 200 OK			
412	Content-Type: text/xml			
413	Content-Length: nnnn			
414	<soap-env:envelope< th=""></soap-env:envelope<>			
415	<pre>xmlns:SOAP-ENV="http://schemas.xmlsoap.org/soap/envelope/"></pre>			
416	<soap-env:body></soap-env:body>			
417	<pre><samlp:response <="" pre="" xmlns:ds="" xmlns:saml="" xmlns:samlp=""></samlp:response></pre>			
418	ID=" 6c3a4f8b9c2d" Version="2.0" IssueInstant="2004-03-27T08:42:00Z">			
419	<pre>- <saml:issuer>https://www.example.com/SAML</saml:issuer></pre>			
420	<pre><ds:signature> </ds:signature></pre>			
421	<status></status>			
422	<statuscode value=""></statuscode>			
423				
424				
425	<saml:assertion></saml:assertion>			
426	<saml:subject></saml:subject>			
427				
428				
429	<saml:attributestatement></saml:attributestatement>			
430				
431				
432				
433				
434				

435 </SOAP-ENV:Envelope>

436 **3.3 Reverse SOAP (PAOS) Binding**

This binding leverages the Reverse HTTP Binding for SOAP specification [PAOS]. Implementers MUST comply with the general processing rules specified in [PAOS] in addition to those specified in this document. In case of conflict, [PAOS] is normative.

3.3.1 Required Information

- 441 Identification: urn:oasis:names:tc:SAML:2.0:bindings:PAOS
- 442 Contact information: security-services-comment@lists.oasis-open.org
- 443 **Description:** Given below.
- 444 **Updates:** None.

445 **3.3.2 Overview**

The reverse SOAP binding is a mechanism by which an HTTP requester can advertise the ability to act as a SOAP responder or a SOAP intermediary to a SAML requester. The HTTP requester is able to support a pattern where a SAML request is sent to it in a SOAP envelope in an HTTP response from the SAML requester, and the HTTP requester responds with a SAML response in a SOAP envelope in a subsequent HTTP request. This message exchange pattern supports the use case defined in the ECP SSO profile (described in the SAML profiles specification [SAMLProfile]), in which the HTTP requester is an intermediary in an authentication exchange.

453 **3.3.3 Message Exchange**

454 The PAOS binding includes two component message exchange patterns:

 The HTTP requester sends an HTTP request to a SAML requester. The SAML requester responds with an HTTP response containing a SOAP envelope containing a SAML request message.

Subsequently, the HTTP requester sends an HTTP request to the original SAML requester
 containing a SOAP envelope containing a SAML response message. The SAML requester
 responds with an HTTP response, possibly in response to the original service request in step 1.

- The ECP profile uses the PAOS binding to provide authentication of the client to the service provider before the service is provided. This occurs in the following steps, illustrated in Figure A:
- 1. The client requests a service using an HTTP request.
- 463
 2. The service provider responds with a SAML authentication request. This is sent using a SOAP
 464 request, carried in the HTTP response.
- The client returns a SOAP response carrying a SAML authentication response. This is sent using a
 new HTTP request.
- 467 4. Assuming the service provider authentication and authorization is successful, the service provider 468 may respond to the original service request in the HTTP response.

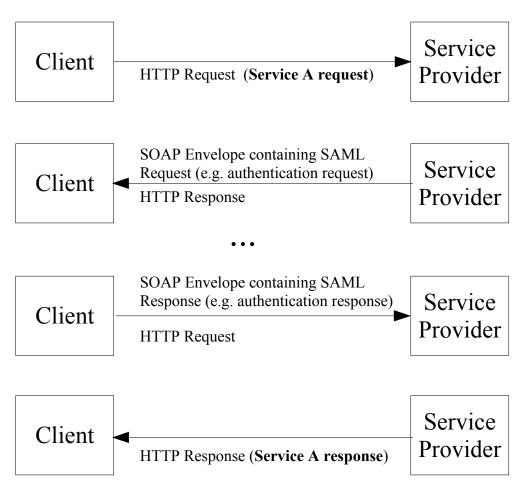


Figure 1: PAOS Binding Message Exchanges

- The HTTP requester advertises the ability to handle this reverse SOAP binding in its HTTP requests using the HTTP headers defined by the PAOS specification. Specifically:
- The HTTP Accept Header field MUST indicate an ability to accept the
 "application/vnd.paos+xml" content type.
- The HTTP PAOS Header field MUST be present and specify the PAOS version with "urn:liberty:paos:2003-08" at a minimum.
- Additional PAOS headers such as the service value MAY be specified by profiles that use the PAOS
 binding. The HTTP requester MAY add arbitrary headers to the HTTP request.

Note that this binding does not define a RelayState mechanism. Specific profiles that make use of this
binding must therefore define such a mechanism, if needed. The use of a SOAP header is suggested for
this purpose.

The following sections provide more detail on the two steps of the message exchange.

481 3.3.3.1 HTTP Request, SAML Request in SOAP Response

In response to an arbitrary HTTP request, the HTTP responder MAY return a SAML request message

using this binding by returning a SOAP 1.1 envelope in the HTTP response containing a single SAML

request message in the SOAP body, with no additional body content. The SOAP envelope MAY contain arbitrary SOAP headers defined by PAOS, SAML profiles, or additional specifications.

486 Note that while the SAML request message is delivered to the HTTP requester, the actual intended

recipient MAY be another system entity, with the HTTP requester acting as an intermediary, as defined by specific profiles.

489 **3.3.3.2 SAML Response in SOAP Request, HTTP Response**

When the HTTP requester delivers a SAML response message to the intended recipient using the PAOS
binding, it places it as the only element in the SOAP body in a SOAP envelope in an HTTP request. The
HTTP requester may or may not be the originator of the SAML response. The SOAP envelope MAY
contain arbitrary SOAP headers defined by PAOS, SAML profiles, or additional specifications. The SAML
exchange is considered complete and the HTTP response is unspecified by this binding.

Profiles MAY define additional constraints on the HTTP content of non-SOAP responses during the
 exchanges covered by this binding.

497 **3.3.4 Caching**

- 498 HTTP proxies should not cache SAML protocol messages. To ensure this, the following rules SHOULD be 499 followed.
- 500 When using HTTP 1.1, requesters sending SAML protocol messages SHOULD:
- Include a Cache-Control header field set to "no-cache, no-store".
- Include a Pragma header field set to "no-cache".
- 503 When using HTTP 1.1, responders returning SAML protocol messages SHOULD:
- Include a Cache-Control header field set to "no-cache, no-store, must-revalidate,
 private".
- Include a Pragma header field set to "no-cache".
- NOT include a Validator, such as a Last-Modified or ETag header.

3.3.5 Security Considerations

509 The HTTP requester in the PAOS binding may act as a SOAP intermediary and when it does, transport

- 510 layer security for origin authentication, integrity and confidentiality may not meet end-end security
- requirements. In this case security at the SOAP message layer is recommended.

512 3.3.5.1 Error Reporting

- 513 Standard HTTP and SOAP error conventions MUST be observed. Errors that occur during SAML
- 514 processing MUST NOT be signaled at the HTTP or SOAP layer and MUST be handled using SAML
- 515 response messages with an error < samlp:Status> element.

516 3.3.5.2 Metadata Considerations

Support for the PAOS binding SHOULD be reflected by indicating a URL endpoint at which HTTP
 requests and/or SAML protocol messages contained in SOAP envelopes for a particular protocol or profile
 are to be sent. Either a single endpoint or distinct request and response endpoints MAY be supplied.

520 **3.4 HTTP Redirect Binding**

- 521 The HTTP Redirect binding defines a mechanism by which SAML protocol messages can be transmitted
- within URL parameters. Permissible URL length is theoretically infinite, but unpredictably limited in
- practice. Therefore, specialized encodings are needed to carry XML messages on a URL, and larger or

- ⁵²⁴ more complex message content can be sent using the HTTP POST or Artifact bindings.
- 525 This binding MAY be composed with the HTTP POST binding (see Section 3.5) and the HTTP Artifact
- binding (see Section 3.6) to transmit request and response messages in a single protocol exchange using
 two different bindings.
- 528 This binding involves the use of a message encoding. While the definition of this binding includes the 529 definition of one particular message encoding, others MAY be defined and used.

530 **3.4.1 Required Information**

- 531 **Identification:** urn:oasis:names:tc:SAML:2.0:bindings:HTTP-Redirect
- 532 Contact information: security-services-comment@lists.oasis-open.org
- 533 **Description:** Given below.
- 534 Updates: None.

535 **3.4.2 Overview**

The HTTP Redirect binding is intended for cases in which the SAML requester and responder need to communicate using an HTTP user agent (as defined in HTTP 1.1 [RFC2616]) as an intermediary. This may be necessary, for example, if the communicating parties do not share a direct path of communication. It may also be needed if the responder requires an interaction with the user agent in order to fulfill the

request, such as when the user agent must authenticate to it.

Note that some HTTP user agents may have the capacity to play a more active role in the protocol

- 542 exchange and may support other bindings that use HTTP, such as the SOAP and Reverse SOAP
- ⁵⁴³ bindings. This binding assumes nothing apart from the capabilities of a common web browser.

544 **3.4.3 RelayState**

RelayState data MAY be included with a SAML protocol message transmitted with this binding. The value MUST NOT exceed 80 bytes in length and SHOULD be integrity protected by the entity creating the

message independent of any other protections that may or may not exist during message transmission.

548 Signing is not realistic given the space limitation, but because the value is exposed to third-party

tampering, the entity SHOULD ensure that the value has not been tampered with by using a checksum, a pseudo-random value, or similar means.

If a SAML request message is accompanied by RelayState data, then the SAML responder MUST return its SAML protocol response using a binding that also supports a RelayState mechanism, and it MUST place the exact data it received with the request into the corresponding RelayState parameter in the response.

If no such value is included with a SAML request message, or if the SAML response message is being generated without a corresponding request, then the SAML responder MAY include RelayState data to be interpreted by the recipient based on the use of a profile or prior agreement between the parties.

558 3.4.4 Message Encoding

Messages are encoded for use with this binding using a URL encoding technique, and transmitted using the HTTP GET method. There are many possible ways to encode XML into a URL, depending on the constraints in effect. This specification defines one such method without precluding others. Binding endpoints SHOULD indicate which encodings they support using metadata, when appropriate. Particular encodings MUST be uniquely identified with a URI when defined. It is not a requirement that all possible SAML messages be encodable with a particular set of rules, but the rules MUST clearly indicate which messages or content can or cannot be so encoded.

- A URL encoding MUST place the message entirely within the URL query string, and MUST reserve the rest of the URL for the endpoint of the message recipient.
- 568 A query string parameter named SAMLEncoding is reserved to identify the encoding mechanism used. If
- this parameter is omitted, then the value is assumed to be
- 570 urn:oasis:names:tc:SAML:2.0:bindings:URL-Encoding:DEFLATE.

571 All endpoints that support this binding MUST support the DEFLATE encoding described in the following 572 sub-section.

573 3.4.4.1 DEFLATE Encoding

- 574 Identification: urn:oasis:names:tc:SAML:2.0:bindings:URL-Encoding:DEFLATE
- 575 SAML protocol messages can be encoded into a URL via the DEFLATE compression method (see
- [RFC1951]). In such an encoding, the following procedure should be applied to the original SAML protocol
 message's XML serialization:
- Any signature on the SAML protocol message, including the <ds:Signature> XML element itself, MUST be removed. Note that if the content of the message includes another signature, such as a signed SAML assertion, this embedded signature is not removed. However, the length of such a message after encoding essentially precludes using this mechanism. Thus SAML protocol messages that contain signed content SHOULD NOT be encoded using this mechanism.
- The DEFLATE compression mechanism, as specified in [RFC1951] is then applied to the entire remaining XML content of the original SAML protocol message.
- The compressed data is subsequently base64-encoded according to the rules specified in IETF
 RFC 2045 [RFC2045]. Linefeeds or other whitespace MUST be removed from the result.
- 587
 4. The base-64 encoded data is then URL-encoded, and added to the URL as a query string parameter which MUST be named SAMLRequest (if the message is a SAML request) or SAMLResponse (if the message is a SAML response).
- 590 5. If RelayState data is to accompany the SAML protocol message, it MUST be URL-encoded and 591 placed in an additional query string parameter named RelayState.
- 592 6. If the original SAML protocol message was signed using an XML digital signature, a new signature 593 covering the encoded data as specified above MUST be attached using the rules stated below.
- 594 XML digital signatures are not directly URL-encoded according to the above rules, due to space concerns. 595 If the underlying SAML protocol message is signed with an XML signature [XMLSig], the URL-encoded 596 form of the message MUST be signed as follows:
- The signature algorithm identifier MUST be included as an additional query string parameter, named SigAlg. The value of this parameter MUST be a URI that identifies the algorithm used to sign the URL-encoded SAML protocol message, specified according to [XMLSig] or whatever specification governs the algorithm.
- Construct the signature, a string consisting of the concatenation of the RelayState (if present),
 SigAlg, and SAMLRequest (or SAMLResponse) query string parameters (each one URL encoded) is constructed in one of the following ways (ordered as below):
- 604SAMLRequest=value&RelayState=value&SigAlg=value605SAMLResponse=value&RelayState=value&SigAlg=value
- 3. The resulting string of bytes is the octet string to be fed into the signature algorithm. Any other
 content in the original query string is not included and not signed.
- 4. The signature value MUST be encoded using the base64 encoding (see RFC 2045 [RFC2045]) with any whitespace removed, and included as a query string parameter named Signature. Note that some characters in the base64-encoded signature value may themselves require URL-encoding before being added.

- 5. The following signature algorithms (see [XMLSig]) and their URI representations MUST be supported with this encoding mechanism:
- DSAwithSHA1 http://www.w3.org/2000/09/xmldsig#dsa-sha1
- RSAwithSHA1 http://www.w3.org/2000/09/xmldsig#rsa-sha1

Note that when verifying signatures, the order of the query string parameters on the resulting URL to be verified is not prescribed by this binding. The parameters may appear in any order. Before verifying a signature, if any, the relying party MUST ensure that the parameter values to be verified are ordered as required by the signing rules above.

Further, note that URL-encoding is not canonical; that is, there are multiple legal encodings for a given value. The relying party MUST therefore perform the verification step using the original URL-encoded values it received on the query string. It is not sufficient to re-encode the parameters after they have been processed by software because the resulting encoding may not match the signer's encoding.

Finally, note that if there is no RelayState value, the entire parameter should be omitted from the signature computation (and not included as an empty parameter name).

626 3.4.5 Message Exchange

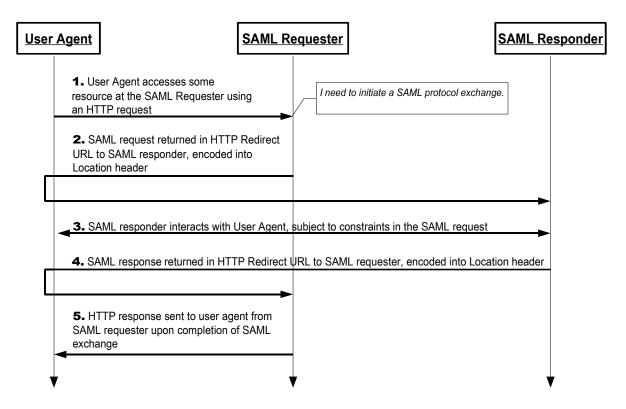
The system model used for SAML conversations via this binding is a request-response model, but these

messages are sent to the user agent in an HTTP response and delivered to the message recipient in an

629 HTTP request. The HTTP interactions before, between, and after these exchanges take place is

unspecified. Both the SAML requester and the SAML responder are assumed to be HTTP responders.

631 See the following sequence diagram illustrating the messages exchanged.



- 1. Initially, the user agent makes an arbitrary HTTP request to a system entity. In the course of processing the request, the system entity decides to initiate a SAML protocol exchange.
- 2. The system entity acting as a SAML requester responds to the HTTP request from the user agent in
 step 1 by returning a SAML request. The SAML request is returned encoded into the HTTP

- response's Location header, and the HTTP status MUST be either 303 or 302. The SAML requester
 MAY include additional presentation and content in the HTTP response to facilitate the user agent's
 transmission of the message, as defined in HTTP 1.1 [RFC2616]. The user agent delivers the
 SAML request by issuing an HTTP GET request to the SAML responder.
- In general, the SAML responder MAY respond to the SAML request by immediately returning a
 SAML response or MAY return arbitrary content to facilitate subsequent interaction with the user
 agent necessary to fulfill the request. Specific protocols and profiles may include mechanisms to
 indicate the requester's level of willingness to permit this kind of interaction (for example, the
 IsPassive attribute in <samlp:AuthnRequest>).
- Eventually the responder SHOULD return a SAML response to the user agent to be returned to the
 SAML requester. The SAML response is returned in the same fashion as described for the SAML
 request in step 2.
- 5. Upon receiving the SAML response, the SAML requester returns an arbitrary HTTP response to the user agent.

650 **3.4.5.1 HTTP and Caching Considerations**

- HTTP proxies and the user agent intermediary should not cache SAML protocol messages. To ensurethis, the following rules SHOULD be followed.
- ⁶⁵³ When returning SAML protocol messages using HTTP 1.1, HTTP responders SHOULD:
- Include a Cache-Control header field set to "no-cache, no-store".
- Include a Pragma header field set to "no-cache".
- ⁶⁵⁶ There are no other restrictions on the use of HTTP headers.

657 **3.4.5.2 Security Considerations**

The presence of the user agent intermediary means that the requester and responder cannot rely on the transport layer for end-end authentication, integrity and confidentiality. URL-encoded messages MAY be signed to provide origin authentication and integrity if the encoding method specifies a means for signing.

If the message is signed, the Destination XML attribute in the root SAML element of the protocol message MUST contain the URL to which the sender has instructed the user agent to deliver the message. The recipient MUST then verify that the value matches the location at which the message has been received.

This binding SHOULD NOT be used if the content of the request or response should not be exposed to
the user agent intermediary. Otherwise, confidentiality of both SAML requests and SAML responses is
OPTIONAL and depends on the environment of use. If confidentiality is necessary, SSL 3.0 [SSL3] or TLS
1.0 [RFC2246] SHOULD be used to protect the message in transit between the user agent and the SAML
requester and responder.

- Note also that URL-encoded messages may be exposed in a variety of HTTP logs as well as the HTTP "Referer" header.
- Before deployment, each combination of authentication, message integrity, and confidentiality
- 673 mechanisms SHOULD be analyzed for vulnerability in the context of the specific protocol exchange, and
- the deployment environment. See specific protocol processing rules in [SAMLCore], and the SAML
- security considerations document [SAMLSecure] for a detailed discussion.
- In general, this binding relies on message-level authentication and integrity protection via signing and does not support confidentiality of messages from the user agent intermediary.

678 3.4.6 Error Reporting

679 A SAML responder that refuses to perform a message exchange with the SAML requester SHOULD

return a SAML response message with a second-level <samlp:StatusCode> value of

681 urn:oasis:names:tc:SAML:2.0:status:RequestDenied.

HTTP interactions during the message exchange MUST NOT use HTTP error status codes to indicatefailures in SAML processing, since the user agent is not a full party to the SAML protocol exchange.

For more information about SAML status codes, see the SAML assertions and protocols specification[SAMLCore].

686 3.4.7 Metadata Considerations

Support for the HTTP Redirect binding SHOULD be reflected by indicating URL endpoints at which
 requests and responses for a particular protocol or profile should be sent. Either a single endpoint or
 distinct request and response endpoints MAY be supplied.

3.4.8 Example SAML Message Exchange Using HTTP Redirect

In this example, a <LogoutRequest> and <LogoutResponse> message pair is exchanged using the HTTP Redirect binding.

⁶⁹³ First, here are the actual SAML protocol messages being exchanged:

694 695 696 697 698 699 700 701 702	<pre><samlp:logoutrequest id="d2b7c388cec36fa7c39c28fd298644a8" issueinstant="2004-01- 21T19:00:49Z" version="2.0" xmlns="urn:oasis:names:tc:SAML:2.0:assertion" xmlns:samlp="urn:oasis:names:tc:SAML:2.0:protocol"> <issueinstant="2004-01- 21t19:00:49z"="" version="2.0"> <issueinstant="2004-01- 2005a06e0-ad82-110d-a556-004005b13a2b<=""></issueinstant="2004-01-> </issueinstant="2004-01-></issueinstant="2004-01-></issueinstant="2004-01-></issueinstant="2004-01-></issueinstant="2004-01-></issueinstant="2004-01-></issueinstant="2004-01-></issueinstant="2004-01-></issueinstant="2004-01-></issueinstant="2004-01-></issueinstant="2004-01-></issueinstant="2004-01-></issueinstant="2004-01-></issueinstant="2004-01-></issueinstant="2004-01-></issueinstant="2004-01-></issueinstant="2004-01-></issueinstant="2004-01-></issueinstant="2004-01-></samlp:logoutrequest></pre>
703 704 705 706 707 708 709 710 711 712 713	<pre><samlp:logoutresponse id="b0730d21b628110d8b7e004005b13a2b" inresponseto="d2b7c388cec36fa7c39c28fd298644a8" issueinstant="2004-01-21T19:00:492" version="2.0" xmlns="urn:oasis:names:tc:SAML:2.0:assertion" xmlns:samlp="urn:oasis:names:tc:SAML:2.0:protocol"> <issueinstant="2004-01-21t19:00:492" version="2.0"> <issueinstant="2004-01-21t19:00:492" version="2.0"> <issueinstant="2004-01-21t19:00:492" version="2.0"> </issueinstant="2004-01-21t19:00:492"> <issueinstant="2004-01-21t19:00:492" version="2.0"> <issueinstant="2004-01-21t19:00:492" version="2.0"> </issueinstant="2004-01-21t19:00:492"> </issueinstant="2004-01-21t19:00:492"> </issueinstant="2004-01-21t19:00:492"> </issueinstant="2004-01-21t19:00:492"> </samlp:logoutresponse></pre>

The initial HTTP request from the user agent in step 1 is not defined by this binding. To initiate the logout protocol exchange, the SAML requester returns the following HTTP response, containing a signed SAML request message. The SAMLRequest parameter value is actually derived from the request message above. The signature portion is only illustrative and not the result of an actual computation. Note that the line feeds in the HTTP Location header below are an artifact of the document, and there are no line feeds in the actual header value.

 720
 HTTP/1.1 302 Object Moved

 721
 Date: 21 Jan 2004 07:00:49 GMT

722 Location: 723 https://ServiceProvider.com/SAML/SLO/Browser?SAMLRequest=fVFdS8MwFH0f7D% 2BUvGdNsq62oSsIQyhMESc%2B%2BJY1mRbWpObeyvz3puv2IMjyFM7HPedyK1DdsZdb%2F% 724 2BEHfLFfgwVMTt3RgTwzazIEJ72CFqRTnQWJWu7uH7dSLJjsg0ev%2FZFMlttiBWADtt6R% 725 2BSyJr9msiRH7070sCm31Mj%2Bo%2BC% 726 2B1KA5G1EWeZaoqSOMw2MYBKodrIhjLKONU8FdeSsZkVr6T5M0GiHMjvWCknqZXZ2OoPxF7kG 727 728 naGOuwxZ%2Fn4L9bY8NC% 2By4du1XpRXnxPcXizSZ58KFTeHujEWkNPZylsh9bAMYYUj02Uiy3jCpTCMo5M1StVjmN9S01 729 730 50s191U6RV2Dp0vsLIv7NM7YU82r9B90PrvCf85W%2FwL8zSVQzAEAAA%3D% 3D&RelayState=0043bfc1bc45110dae17004005b13a2b&SigAlg=http%3A%2F% 731 732 2Fwww.w3.org%2F200%2F09%2Fxmldsig%23rsashal&Signature=NOTAREALSIGNATUREBUTTHEREALONEWOULDGOHERE 733 734 Content-Type: text/html; charset=iso-8859-1

After any unspecified interactions may have taken place, the SAML responder returns the HTTP response below containing the signed SAML response message. Again, the SAMLResponse parameter value is actually derived from the response message above. The signature portion is only illustrative and not the result of an actual computation.

739	HTTP/1.1 302 Object Moved
740	Date: 21 Jan 2004 07:00:49 GMT
741	Location:
742	https://IdentityProvider.com/SAML/SLO/Response?SAMLResponse=fVFNa4QwEL0X%
743	2Bh8k912TaDUGFUp7EbZQ6rKH3mKcbQVNJBOX%2FvxaXQ9tYec0vHlv3nzkqIZ%2BlAf7YSf%
744	2FBjhagxB8Db1BuZQKMjkjrcIOpVEDoPRa1o8vB8n3VI7OeqttT1bJbbJCBOc7a8j9XTBH9Vy
745	QhqYRbTlrEi4Yo61oUqA0pvShYZHiDQkqs411tAVpeZPqSAgNOkrOas4zzcW55ZlI4liJrTXi
746	BJVBr4wvCJ877ijbcXZkmaRUxtk7CU7gcB5mLu8pKVddvghd%
747	2Ben9iDIMa3CXTsOrs5euBbfXdgh%2F9snDK%2FEqW69Ye%2BUnvGL%2F8CfbQnBS%
748	2FQS3z4QLW9aT1oBIws0j%2FGOyAb9%2FV34Dw5k779IBAAA%
749	3D&RelayState=0043bfc1bc45110dae17004005b13a2b&SigAlg=http%3A%2F%
750	2Fwww.w3.org%2F200%2F09%2Fxmldsig%23rsa-
751	sha1&Signature=NOTAREALSIGNATUREBUTTHEREALONEWOULDGOHERE
752	Content-Type: text/html; charset=iso-8859-1

753 3.5 HTTP POST Binding

The HTTP POST binding defines a mechanism by which SAML protocol messages may be transmitted within the base64-encoded content of an HTML form control.

This binding MAY be composed with the HTTP Redirect binding (see Section 3.4) and the HTTP Artifact
 binding (see Section 3.6) to transmit request and response messages in a single protocol exchange using
 two different bindings.

759 3.5.1 Required Information

- 760 Identification: urn:oasis:names:tc:SAML:2.0:bindings:HTTP-POST
- 761 **Contact information:** security-services-comment@lists.oasis-open.org
- 762 **Description:** Given below.

Updates: Effectively replaces the binding aspects of the Browser/POST profile in SAML V1.1
 [SAML11Bind].

765 **3.5.2 Overview**

The HTTP POST binding is intended for cases in which the SAML requester and responder need to
communicate using an HTTP user agent (as defined in HTTP 1.1 [RFC2616]) as an intermediary. This
may be necessary, for example, if the communicating parties do not share a direct path of communication.
It may also be needed if the responder requires an interaction with the user agent in order to fulfill the
request, such as when the user agent must authenticate to it.

- Note that some HTTP user agents may have the capacity to play a more active role in the protocol
- exchange and may support other bindings that use HTTP, such as the SOAP and Reverse SOAP
- bindings. This binding assumes nothing apart from the capabilities of a common web browser.

774 **3.5.3 RelayState**

RelayState data MAY be included with a SAML protocol message transmitted with this binding. The value

776 MUST NOT exceed 80 bytes in length and SHOULD be integrity protected by the entity creating the

message independent of any other protections that may or may not exist during message transmission.

578 Signing is not realistic given the space limitation, but because the value is exposed to third-party

tampering, the entity SHOULD ensure that the value has not been tampered with by using a checksum, a

780 pseudo-random value, or similar means.

If a SAML request message is accompanied by RelayState data, then the SAML responder MUST return
 its SAML protocol response using a binding that also supports a RelayState mechanism, and it MUST
 place the exact data it received with the request into the corresponding RelayState parameter in the
 response.

If no such value is included with a SAML request message, or if the SAML response message is being generated without a corresponding request, then the SAML responder MAY include RelayState data to be interpreted by the recipient based on the use of a profile or prior agreement between the parties.

788 3.5.4 Message Encoding

Messages are encoded for use with this binding by encoding the XML into an HTML form control and are transmitted using the HTTP POST method. A SAML protocol message is form-encoded by applying the base-64 encoding rules to the XML representation of the message and placing the result in a hidden form control within a form as defined by [HTML401] Section 17. The HTML document MUST adhere to the XHTML specification, [XHTML]. The base64-encoded value MAY be line-wrapped at a reasonable length in accordance with common practice.

If the message is a SAML request, then the form control MUST be named SAMLRequest. If the message is a SAML response, then the form control MUST be named SAMLResponse. Any additional form controls or presentation MAY be included but MUST NOT be required in order for the recipient to process the message.

If a "RelayState" value is to accompany the SAML protocol message, it MUST be placed in an additional
 hidden form control named RelayState within the same form with the SAML message.

The action attribute of the form MUST be the recipient's HTTP endpoint for the protocol or profile using this binding to which the SAML message is to be delivered. The method attribute MUST be "POST".

Any technique supported by the user agent MAY be used to cause the submission of the form, and any form content necessary to support this MAY be included, such as submit controls and client-side scripting commands. However, the recipient MUST be able to process the message without regard for the mechanism by which the form submission is initiated.

Note that any form control values included MUST be transformed so as to be safe to include in the XHTML document. This includes transforming characters such as quotes into HTML entities, etc.

809 3.5.5 Message Exchange

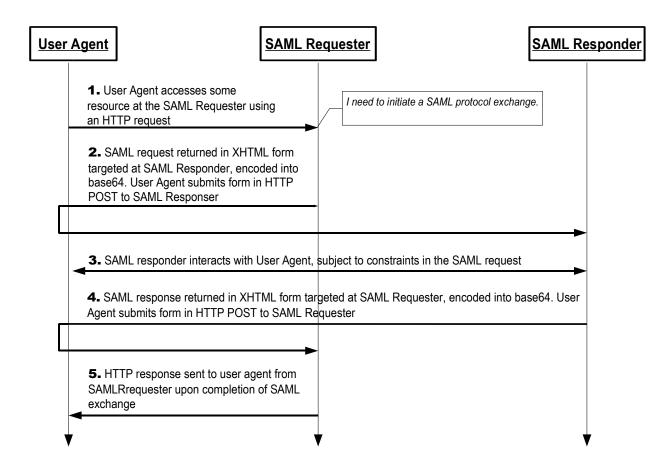
810 The system model used for SAML conversations via this binding is a request-response model, but these

messages are sent to the user agent in an HTTP response and delivered to the message recipient in an

812 HTTP request. The HTTP interactions before, between, and after these exchanges take place is

unspecified. Both the SAML requester and responder are assumed to be HTTP responders. See the

following diagram illustrating the messages exchanged.



- 1. Initially, the user agent makes an arbitrary HTTP request to a system entity. In the course of processing the request, the system entity decides to initiate a SAML protocol exchange.
- The system entity acting as a SAML requester responds to an HTTP request from the user agent by returning a SAML request. The request is returned in an XHTML document containing the form and content defined in Section 3.5.4. The user agent delivers the SAML request by issuing an HTTP POST request to the SAML responder.
- In general, the SAML responder MAY respond to the SAML request by immediately returning a
 SAML response or it MAY return arbitrary content to facilitate subsequent interaction with the user
 agent necessary to fulfill the request. Specific protocols and profiles may include mechanisms to
 indicate the requester's level of willingness to permit this kind of interaction (for example, the
 IsPassive attribute in <samlp:AuthnRequest>).
- Eventually the responder SHOULD return a SAML response to the user agent to be returned to the
 SAML requester. The SAML response is returned in the same fashion as described for the SAML
 request in step 2.
- 5. Upon receiving the SAML response, the SAML requester returns an arbitrary HTTP response to the user agent.

3.5.5.1 HTTP and Caching Considerations

- HTTP proxies and the user agent intermediary should not cache SAML protocol messages. To ensure
 this, the following rules SHOULD be followed.
- 834 When returning SAML protocol messages using HTTP 1.1, HTTP responders SHOULD:
- Include a Cache-Control header field set to "no-cache, no-store".

- Include a Pragma header field set to "no-cache".
- 837 There are no other restrictions on the use of HTTP headers.

838 3.5.5.2 Security Considerations

The presence of the user agent intermediary means that the requester and responder cannot rely on the transport layer for end-end authentication, integrity or confidentiality protection and must authenticate the messages received instead. SAML provides for a signature on protocol messages for authentication and integrity for such cases. Form-encoded messages MAY be signed before the base64 encoding is applied.

If the message is signed, the Destination XML attribute in the root SAML element of the protocol
message MUST contain the URL to which the sender has instructed the user agent to deliver the
message. The recipient MUST then verify that the value matches the location at which the message has
been received.

This binding SHOULD NOT be used if the content of the request or response should not be exposed to the user agent intermediary. Otherwise, confidentiality of both SAML requests and SAML responses is OPTIONAL and depends on the environment of use. If confidentiality is necessary, SSL 3.0 [SSL3] or TLS 1.0 [RFC2246] SHOULD be used to protect the message in transit between the user agent and the SAML requester and responder.

In general, this binding relies on message-level authentication and integrity protection via signing and does not support confidentiality of messages from the user agent intermediary.

Note also that there is no mechanism defined to protect the integrity of the relationship between the SAML protocol message and the "RelayState" value, if any. That is, an attacker can potentially recombine a pair of valid HTTP responses by switching the "RelayState" values associated with each SAML protocol message. The individual "RelayState" and SAML message values can be integrity protected, but not the combination. As a result, the producer and consumer of "RelayState" information MUST take care not to associate sensitive state information with the "RelayState" value without taking additional precautions (such as based on the information in the SAML message).

861 3.5.6 Error Reporting

A SAML responder that refuses to perform a message exchange with the SAML requester SHOULD return a response message with a second-level <samlp:StatusCode> value of

864 urn:oasis:names:tc:SAML:2.0:status:RequestDenied.

HTTP interactions during the message exchange MUST NOT use HTTP error status codes to indicate
 failures in SAML processing, since the user agent is not a full party to the SAML protocol exchange.

For more information about SAML status codes, see the SAML assertions and protocols specification [SAMLCore].

869 3.5.7 Metadata Considerations

870 Support for the HTTP POST binding SHOULD be reflected by indicating URL endpoints at which requests

and responses for a particular protocol or profile should be sent. Either a single endpoint or distinct request and response endpoints MAY be supplied.

3.5.8 Example SAML Message Exchange Using HTTP POST

874 In this example, a <LogoutRequest> and <LogoutResponse> message pair is exchanged using the 875 HTTP POST binding.

876 First, here are the actual SAML protocol messages being exchanged:

877 878	<samlp:logoutrequest <br="" xmlns:samlp="urn:oasis:names:tc:SAML:2.0:protocol">xmlns="urn:oasis:names:tc:SAML:2.0:assertion"</samlp:logoutrequest>
879	ID="d2b7c388cec36fa7c39c28fd298644a8" IssueInstant="2004-01-
880	21T19:00:49Z" Version="2.0">
881	<issuer>https://IdentityProvider.com/SAML</issuer>
882	<nameid format="urn:oasis:names:tc:SAML:2.0:nameid-</th></tr><tr><th>883</th><th>format:persistent">005a06e0-ad82-110d-a556-004005b13a2b</nameid>
884	<samlp:sessionindex>1</samlp:sessionindex>
885	
886	<samlp:loqoutresponse <="" th="" xmlns:samlp="urn:oasis:names:tc:SAML:2.0:protocol"></samlp:loqoutresponse>
887	xmlns="urn:oasis:names:tc:SAML:2.0:assertion"
888	ID="b0730d21b628110d8b7e004005b13a2b"
889	InResponseTo="d2b7c388cec36fa7c39c28fd298644a8"
890	IssueInstant="2004-01-21T19:00:49Z" Version="2.0">
891	<issuer>https://ServiceProvider.com/SAML</issuer>
892	<samlp:status></samlp:status>
893	<samlp:statuscode< th=""></samlp:statuscode<>
894	Value="urn:oasis:names:tc:SAML:2.0:status:Success"/>
895	
896	

The initial HTTP request from the user agent in step 1 is not defined by this binding. To initiate the logout protocol exchange, the SAML requester returns the following HTTP response, containing a SAML request message. The SAMLRequest parameter value is actually derived from the request message above.

```
900
            HTTP/1.1 200 OK
901
            Date: 21 Jan 2004 07:00:49 GMT
902
            Content-Type: text/html; charset=iso-8859-1
903
            <?xml version="1.0" encoding="UTF-8"?>
904
            <!DOCTYPE html PUBLIC "-//W3C//DTD XHTML 1.1//EN"
905
            "http://www.w3.org/TR/xhtml11/DTD/xhtml11.dtd">
906
            <html xmlns="http://www.w3.org/1999/xhtml" xml:lang="en">
907
            <body onload="document.forms[0].submit()">
908
            <noscript>
909
            910
            <strong>Note:</strong> Since your browser does not support JavaScript,
911
            you must press the Continue button once to proceed.
912
            </noscript>
913
914
            <form action="https://ServiceProvider.com/SAML/SLO/Browser"
915
            method="post">
916
            <div>
            <input type="hidden" name="RelayState"
917
            value="0043bfc1bc45110dae17004005b13a2b"/>
918
919
            <input type="hidden" name="SAMLRequest"
920
            value="PHNhbWxwOkxvZ291dFJlcXVlc3QgeG1sbnM6c2FtbHA9InVybjpvYXNpczpuYW11
921
            czp0YzpTQU1MOjIuMDpwcm90b2NvbCIgeG1sbnM9InVybjpvYXNpczpuYW11czp0
922
            YzpTQU1MOjIuMDphc3NlcnRpb24iDQogICAgSUQ9ImQyYjdjMzg4Y2VjMzZmYTdj
923
            MzljMjhmZDI5ODY0NGE4IiBJc3N1ZUluc3RhbnQ9IjIwMDQtMDEtMjFUMTk6MDA6
924
            NDlaIiBWZXJzaW9uPSIyLjAiPq0KICAqIDxJc3N1ZXI+aHR0cHM6Ly9JZGVudG10
925
            eVByb3ZpZGVyLmNvbS9TQU1MPC9Jc3N1ZXI+DQoqICAqPE5hbWVJRCBGb3JtYXQ9
926
            InVybjpvYXNpczpuYW1lczp0YzpTQU1M0jIuMDpuYW1laWQtZm9ybWF00nBlcnNp
927
            c3RlbnQiPjAwNWEwNmUwLWFkODItMTEwZC1hNTU2LTAwNDAwNWIxM2EyYjwvTmFt
928
            ZU1EPg0KICAgIDxzYW1scDpTZXNzaW9uSW5kZXg+MTwvc2FtbHA6U2Vzc21vbklu
929
            ZGV4Pg0KPC9zYW1scDpMb2dvdXRSZXF1ZXN0Pg=="/>
930
            </div>
931
            <noscript>
932
            <div>
933
            <input type="submit" value="Continue"/>
934
            </div>
935
            </noscript>
936
            </form>
937
            </body>
```

938	
939 940 941	After any unspecified interactions may have taken place, the SAML responder returns the HTTP response below containing the SAML response message. Again, the SAMLResponse parameter value is actually derived from the response message above.
942	HTTP/1.1 200 OK
943	Date: 21 Jan 2004 07:00:49 GMT
944	Content-Type: text/html; charset=iso-8859-1
945	xml version="1.0" encoding="UTF-8"?
946	html PUBLIC "-//W3C//DTD XHTML 1.1//EN"</td
947	"http://www.w3.org/TR/xhtml11/DTD/xhtml11.dtd">
948	<html xml:lang="en" xmlns="http://www.w3.org/1999/xhtml"></html>
949	<body onload="document.forms[0].submit()"></body>
950	<noscript></noscript>
951	
952	Note: Since your browser does not support JavaScript,
953	you must press the Continue button once to proceed.
954	
955	
956	<form <="" action="https://IdentityProvider.com/SAML/SLO/Response" td=""></form>
957	method="post">
958	<div></div>
959	value="hidden" name="RelayState"
960	value="0043bfclbc45110dae17004005b13a2b"/>
961	<input <="" name="SAMLResponse" td="" type="hidden"/>
962	value="PHNhbWw0kxv2291dFlc3BvbnN1HhttbG5zOnNhbWxwPSJ1cm46b2FzaXM6bmFt
963	ZXM6dGM6U0FNTDoyLjA6CHJvdG9jb2wiIHhtbG5zPSJ1cm46b2FzaXM6bmFtZXM6
964	dGM6U0FNTDoyLjA6CHJvdG9jb2wiIHhtbG5zPSJ1cm46b2FzaXM6bmFtZXM6
965	dGM6U0FNTDoyLjA6YXNzZXJ0aW9uIg0K1CAgIELEPSJiMDczMGQyMW12MjgxMTBk
966	OGI3ZTAwNDAwNWIxM2EyYiIgSW5SZXNwb25zZVRvPSJkMmI3YzM40GN1YzM2ZmE3
967	YzM5Yz14ZmQyOTg2NDRhOCINCIAgICBJ3N1ZULuc3RhbnQ91jIwMDQtMDEtMjFU
968	MTK6MDA6ND1aIiBWZXJzaW9uPSIYLjAiPg0KICAgIDxJc3N1ZXI+aHR0cHM6Ly9T
969	ZXJ2aWN1UHJvdmlkZXIuY29tL1NBTUw8L01zc3Vlcj4NCiAgICA8c2FtbHA6U3Rh
970	dHVzPg0KICAgICAgICA8c2FtbHA6U3RhdHVzQ29kZSBWYWx1ZT0idXJuOm9hc21z
971	Om5hbWVzOnRjOINBTUw6Mi4wOnN0YXR1czpTdWNjZXNzIi8+DQogICAgPC9zYW1s
972	cDpTdGF0dXM+DQo8L3NhbWxw0kxvZ291dFJ1c3BvbnN1Pg=="/>
973	
974	<noscript></noscript>
975	<div></div>
976	<input type="submit" value="Continue"/>
977	
978	
979	
980	

981 3.6 HTTP Artifact Binding

In the HTTP Artifact binding, the SAML request, the SAML response, or both are transmitted by reference
 using a small stand-in called an artifact. A separate, synchronous binding, such as the SAML SOAP
 binding, is used to exchange the artifact for the actual protocol message using the artifact resolution
 protocol defined in the SAML assertions and protocols specification [SAMLCore].

This binding MAY be composed with the HTTP Redirect binding (see Section 3.4) and the HTTP POST binding (see Section 3.5) to transmit request and response messages in a single protocol exchange using two different bindings.

989 **3.6.1 Required Information**

990 Identification: urn:oasis:names:tc:SAML:2.0:bindings:HTTP-Artifact

- 991 Contact information: security-services-comment@lists.oasis-open.org
- 992 **Description:** Given below.
- Updates: Effectively replaces the binding aspects of the Browser/Artifact profile in SAML V1.1
 [SAML11Bind].

995 **3.6.2 Overview**

The HTTP Artifact binding is intended for cases in which the SAML requester and responder need to communicate using an HTTP user agent as an intermediary, but the intermediary's limitations preclude or discourage the transmission of an entire message (or message exchange) through it. This may be for technical reasons or because of a reluctance to expose the message content to the intermediary (and if the use of encryption is not practical).

Note that because of the need to subsequently resolve the artifact using another synchronous binding,
 such as SOAP, a direct communication path must exist between the SAML message sender and recipient
 in the reverse direction of the artifact's transmission (the receiver of the message and artifact must be
 able to send a <samlp:ArtifactResolve> request back to the artifact issuer). The artifact issuer must
 also maintain state while the artifact is pending, which has implications for load-balanced environments.

1006 **3.6.3 Message Encoding**

There are two methods of encoding an artifact for use with this binding. One is to encode the artifact into a
 URL parameter and the other is to place the artifact in an HTML form control. When URL encoding is
 used, the HTTP GET method is used to deliver the message, while POST is used with form encoding. All
 endpoints that support this binding MUST support both techniques.

1011 3.6.3.1 RelayState

RelayState data MAY be included with a SAML artifact transmitted with this binding. The value MUST NOT exceed 80 bytes in length and SHOULD be integrity protected by the entity creating the message independent of any other protections that may or may not exist during message transmission. Signing is not realistic given the space limitation, but because the value is exposed to third-party tampering, the entity SHOULD ensure that the value has not been tampered with by using a checksum, a pseudorandom value, or similar means.

If an artifact that represents a SAML request is accompanied by RelayState data, then the SAML
 responder MUST return its SAML protocol response using a binding that also supports a RelayState
 mechanism, and it MUST place the exact data it received with the artifact into the corresponding
 RelayState parameter in the response.

If no such value is included with an artifact representing a SAML request, or if the SAML response
 message is being generated without a corresponding request, then the SAML responder MAY include
 RelayState data to be interpreted by the recipient based on the use of a profile or prior agreement
 between the parties.

1026 **3.6.3.2 URL Encoding**

1027 To encode an artifact into a URL, the artifact value is URL-encoded and placed in a query string 1028 parameter named SAMLart.

If a "RelayState" value is to accompany the SAML artifact, it MUST be URL-encoded and placed in an
 additional query string parameter named RelayState.

1031 **3.6.3.3 Form Encoding**

A SAML artifact is form-encoded by placing it in a hidden form control within a form as defined by [HTML401], chapter 17. The HTML document MUST adhere to the XHTML specification, [XHTML]. The form control MUST be named SAMLart. Any additional form controls or presentation MAY be included but MUST NOT be required in order for the recipient to process the artifact.

If a "RelayState" value is to accompany the SAML artifact, it MUST be placed in an additional hidden form
 control named RelayState, within the same form with the SAML message.

1038 The action attribute of the form MUST be the recipient's HTTP endpoint for the protocol or profile using 1039 this binding to which the artifact is to be delivered. The method attribute MUST be set to "POST".

Any technique supported by the user agent MAY be used to cause the submission of the form, and any form content necessary to support this MAY be included, such as submit controls and client-side scripting commands. However, the recipient MUST be able to process the artifact without regard for the mechanism by which the form submission is initiated.

1044 Note that any form control values included MUST be transformed so as to be safe to include in the 1045 XHTML document. This includes transforming characters such as quotes into HTML entities, etc.

1046 **3.6.4 Artifact Format**

1047 With respect to this binding, an artifact is a short, opaque string. Different types can be defined and used 1048 without affecting the binding. The important characteristics are the ability of an artifact receiver to identify 1049 the issuer of the artifact, resistance to tampering and forgery, uniqueness, and compactness.

1050 The general format of any artifact includes a mandatory two-byte artifact type code and a two-byte index 1051 value identifying a specific endpoint of the artifact resolution service of the issuer, as follows:

1052	SAML_artifact	:= B64(TypeCode EndpointIndex RemainingArtifact)
1053	TypeCode	:= Byte1Byte2
1054	EndpointIndex	:= Byte1Byte2

The notation B64 (TypeCode EndpointIndex RemainingArtifact) stands for the application of
 the base64 [RFC2045] transformation to the catenation of the TypeCode, EndpointIndex, and
 RemainingArtifact.

1058 The following practices are RECOMMENDED for the creation of SAML artifacts:

- Each issuer is assigned an identifying URI, also known as the issuer's entity (or provider) ID. See
 Section 8.3.6 of [SAMLCore] for a discussion of this kind of identifier.
- The issuer constructs the SourceID component of the artifact by taking the SHA-1 hash of the identification URL. The hash value is NOT encoded into hexadecimal.

 The MessageHandle value is constructed from a cryptographically strong random or pseudorandom number sequence [RFC1750] generated by the issuer. The sequence consists of values of at least 16 bytes in size. These values should be padded as needed to a total length of 20 bytes.

1067 The following describes the single artifact type defined by SAML V2.0.

1068 **3.6.4.1 Required Information**

- 1069 **Identification:** urn:oasis:names:tc:SAML:2.0:artifact-04
- 1070 Contact information: security-services-comment@lists.oasis-open.org
- 1071 **Description:** Given below.

1072 Updates: None.

1073 **3.6.4.2 Format Details**

1074 SAML V2.0 defines an artifact type of type code 0x0004. This artifact type is defined as follows:

TypeCode	:=	0x0004
RemainingArtifact	:=	SourceID MessageHandle
SourceID	:=	20-byte_sequence
MessageHandle	:=	20-byte_sequence
	SourceID	RemainingArtifact := SourceID :=

SourceID is a 20-byte sequence used by the artifact receiver to determine artifact issuer identity and the
 set of possible resolution endpoints.

It is assumed that the destination site will maintain a table of SourceID values as well as one or more
 indexed URL endpoints (or addresses) for the corresponding SAML responder. The SAML metadata
 specification [SAMLMeta] MAY be used for this purpose. On receiving the SAML artifact, the receiver
 determines if the SourceID belongs to a known artifact issuer and obtains the location of the SAML
 responder using the EndpointIndex before sending a SAML <samlp:ArtifactResolve> message
 to it.

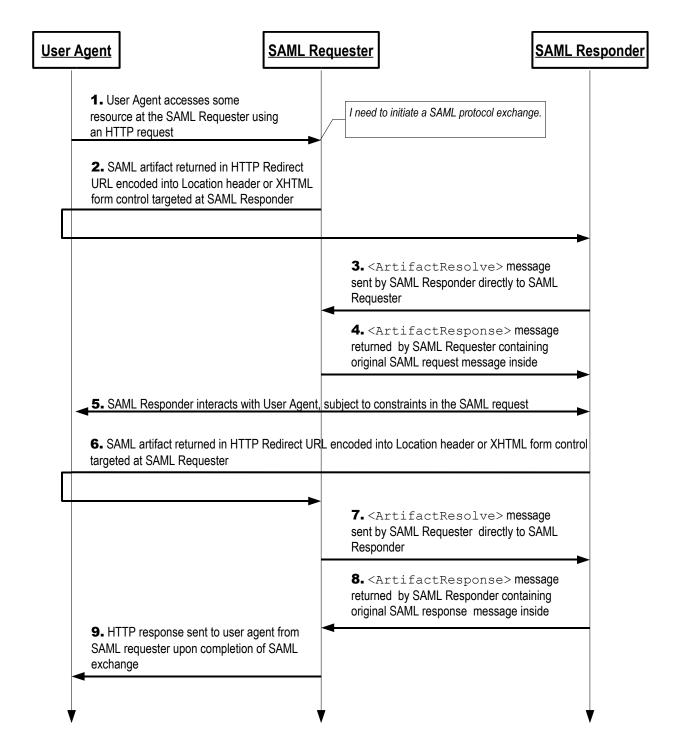
Any two artifact issuers with a common receiver MUST use distinct SourceID values. Construction of MessageHandle values is governed by the principle that they SHOULD have no predictable relationship to the contents of the referenced message at the issuing site and it MUST be infeasible to construct or guess the value of a valid, outstanding message handle.

1091 **3.6.5 Message Exchange**

The system model used for SAML conversations by means of this binding is a request-response model in which an artifact reference takes the place of the actual message content, and the artifact reference is sent to the user agent in an HTTP response and delivered to the message recipient in an HTTP request. The HTTP interactions before, between, and after these exchanges take place is unspecified. Both the SAML requester and responder are assumed to be HTTP responders.

Additionally, it is assumed that on receipt of an artifact by way of the user agent, the recipient invokes a separate, direct exchange with the artifact issuer using the Artifact Resolution Protocol defined in [SAMLCore]. This exchange MUST use a binding that does not use the HTTP user agent as an intermediary, such as the SOAP binding. On the successful acquisition of a SAML protocol message, the artifact is discarded and the processing of the primary SAML protocol exchange resumes (or ends, if the message is a response).

Issuing and delivering an artifact, along with the subsequent resolution step, constitutes half of the overall
SAML protocol exchange. This binding can be used to deliver either or both halves of a SAML protocol
exchange. A binding composable with it, such as the HTTP Redirect (see Section 3.4) or POST (see
Section 3.5) binding, MAY be used to carry the other half of the exchange. The following sequence
assumes that the artifact binding is used for both halves. See the diagram below illustrating the messages
exchanged.



1109 **1.** Initially, the user agent makes an arbitrary HTTP request to a system entity. In the course of 1110 processing the request, the system entity decides to initiate a SAML protocol exchange.

2. The system entity acting as a SAML requester responds to an HTTP request from the user agent by
 returning an artifact representing a SAML request.

 If URL-encoded, the artifact is returned encoded into the HTTP response's Location header, and the HTTP status MUST be either 303 or 302. The SAML requester MAY include additional presentation and content in the HTTP response to facilitate the user agent's transmission of the message, as defined in HTTP 1.1 [RFC2616]. The user

- agent delivers the artifact by issuing an HTTP GET request to the SAML responder.
- If form-encoded, then the artifact is returned in an XHTML document containing the form and content defined in Section 3.6.3.3. The user agent delivers the artifact by issuing an HTTP POST request to the SAML responder.
- 3. The SAML responder determines the SAML requester by examining the artifact (the exact process depends on the type of artifact), and issues a <samlp:ArtifactResolve> request containing the artifact to the SAML requester using a direct SAML binding, temporarily reversing roles.
- 4. Assuming the necessary conditions are met, the SAML requester returns a
 <samlp:ArtifactResponse> containing the original SAML request message it wishes the
 SAML responder to process.
- 5. In general, the SAML responder MAY respond to the SAML request by immediately returning a
 SAML artifact or MAY return arbitrary content to facilitate subsequent interaction with the user agent
 necessary to fulfill the request. Specific protocols and profiles may include mechanisms to indicate
 the requester's level of willingness to permit this kind of interaction (for example, the IsPassive
 attribute in <samlp:AuthnRequest>).
- 6. Eventually the responder SHOULD return a SAML artifact to the user agent to be returned to the SAML requester. The SAML response artifact is returned in the same fashion as described for the SAML request artifact in step 2. The SAML requester determines the SAML responder by examining the artifact, and issues a <samlp:ArtifactResolve> request containing the artifact to the SAML 136
 responder using a direct SAML binding, as in step 3.
- 7. Assuming the necessary conditions are met, the SAML responder returns a
 <samlp:ArtifactResponse> containing the SAML response message it wishes the requester to
 process, as in step 4.
- 1140 8. Upon receiving the SAML response, the SAML requester returns an arbitrary HTTP response to the 1141 user agent.

1142 **3.6.5.1 HTTP and Caching Considerations**

- HTTP proxies and the user agent intermediary should not cache SAML artifacts. To ensure this, the
 following rules SHOULD be followed.
- 1145 When returning SAML artifacts using HTTP 1.1, HTTP responders SHOULD:
- Include a Cache-Control header field set to "no-cache, no-store".
- 1147 Include a Pragma header field set to "no-cache".
- 1148 There are no other restrictions on the use of HTTP headers.

1149 **3.6.5.2 Security Considerations**

1150 This binding uses a combination of indirect transmission of a message reference followed by a direct

exchange to return the actual message. As a result, the message reference (artifact) need not itself be authenticated or integrity protected, but the callback request/response exchange that returns the actual

authenticated or integrity protected, but the callback request/response exchange that returns the actual message MAY be mutually authenticated and integrity protected, depending on the environment of use.

1154 If the actual SAML protocol message is intended for a specific recipient, then the artifact's issuer MUST 1155 authenticate the sender of the subsequent <samlp:ArtifactResolve> message before returning the 1156 actual message.

1157 The transmission of an artifact to and from the user agent SHOULD be protected with confidentiality; SSL

- 1158 3.0 [SSL3] or TLS 1.0 [RFC2246] SHOULD be used. The callback request/response exchange that
- returns the actual message MAY be protected, depending on the environment of use.

In general, this binding relies on the artifact as a hard-to-forge short-term reference and applies other
 security measures to the callback request/response that returns the actual message. All artifacts MUST
 have a single-use semantic enforced by the artifact issuer.

Furthermore, it is RECOMMENDED that artifact receivers also enforce a single-use semantic on the artifact values they receive, to prevent an attacker from interfering with the resolution of an artifact by a user agent and then resubmitting it to the artifact receiver. If an attempt to resolve an artifact does not complete successfully, the artifact SHOULD be placed into a blocked artifact list for a period of time that exceeds a reasonable acceptance period during which the artifact issuer would resolve the artifact.

Note also that there is no mechanism defined to protect the integrity of the relationship between the artifact and the "RelayState" value, if any. That is, an attacker can potentially recombine a pair of valid HTTP responses by switching the "RelayState" values associated with each artifact. As a result, the producer/consumer of "RelayState" information MUST take care not to associate sensitive state information with the "RelayState" value without taking additional precautions (such as based on the information in the SAML protocol message retrieved via artifact).

1174 3.6.6 Error Reporting

1175 A SAML responder that refuses to perform a message exchange with the SAML requester SHOULD

1176 return a response message with a second-level <samlp:StatusCode> value of

1177 urn:oasis:names:tc:SAML:2.0:status:RequestDenied.

1178 HTTP interactions during the message exchange MUST NOT use HTTP error status codes to indicate 1179 failures in SAML processing, since the user agent is not a full party to the SAML protocol exchange.

1180 If the issuer of an artifact receives a <samlp:ArtifactResolve> message that it can understand, it

1181 MUST return a <samlp:ArtifactResponse> with a <samlp:StatusCode> value of

1182 urn:oasis:names:tc:SAML:2.0:status:Success, even if it does not return the corresponding

1183 message (for example because the artifact requester is not authorized to receive the message or the

1184 artifact is no longer valid).

For more information about SAML status codes, see the SAML assertions and protocols specification [SAMLCore].

1187 **3.6.7 Metadata Considerations**

Support for the HTTP Artifact binding SHOULD be reflected by indicating URL endpoints at which
 requests and responses for a particular protocol or profile should be sent. Either a single endpoint or
 distinct request and response endpoints MAY be supplied. One or more indexed endpoints for processing
 <samlp:ArtifactResolve> messages SHOULD also be described.

1192 3.6.8 Example SAML Message Exchange Using HTTP Artifact

1193 In this example, a <LogoutRequest> and <LogoutResponse> message pair is exchanged using the 1194 HTTP Artifact binding, with the artifact resolution taking place using the SOAP binding bound to HTTP.

1195 First, here are the actual SAML protocol messages being exchanged:

```
1196
             <samlp:LogoutRequest xmlns:samlp="urn:oasis:names:tc:SAML:2.0:protocol"</pre>
1197
             xmlns="urn:oasis:names:tc:SAML:2.0:assertion"
                 ID="d2b7c388cec36fa7c39c28fd298644a8" IssueInstant="2004-01-
1198
             21T19:00:49Z" Version="2.0">
1199
1200
                 <Issuer>https://IdentityProvider.com/SAML</Issuer>
                 <NameID Format="urn:oasis:names:tc:SAML:2.0:nameid-
1201
             format:persistent">005a06e0-ad82-110d-a556-004005b13a2b</NameID>
1202
1203
                 <samlp:SessionIndex>1</samlp:SessionIndex>
1204
             </samlp:LogoutRequest>
```

1205	<samlp:logoutresponse <="" th="" xmlns:samlp="urn:oasis:names:tc:SAML:2.0:protocol"></samlp:logoutresponse>
1206	<pre>xmlns="urn:oasis:names:tc:SAML:2.0:assertion"</pre>
1207	ID="b0730d21b628110d8b7e004005b13a2b"
1208	InResponseTo="d2b7c388cec36fa7c39c28fd298644a8"
1209	IssueInstant="2004-01-21T19:00:49Z" Version="2.0">
1210	<pre><issuer>https://ServiceProvider.com/SAML</issuer></pre>
1211	<samlp:status></samlp:status>
1212	<samlp:statuscode< th=""></samlp:statuscode<>
1213	Value="urn:oasis:names:tc:SAML:2.0:status:Success"/>
1214	
1215	

The initial HTTP request from the user agent in step 1 is not defined by this binding. To initiate the logout protocol exchange, the SAML requester returns the following HTTP response, containing a SAML artifact. Note that the line feeds in the HTTP Location header below are a result of document formatting, and there are no line feeds in the actual header value.

- 1220
 HTTP/1.1 302 Object Moved

 1221
 Date: 21 Jan 2004 07:00:49 GMT

 1222
 Location:

 1223
 https://ServiceProvider.com/SAML/SLO/Browser?SAMLart=AAQAADWNEw5VT47wc04z

 1224
 X%2FiEzMmFQvGknDfws2ZtqSGdkNSbsW1cmVR0bzU%

 1225
 3D&RelayState=0043bfc1bc45110dae17004005b13a2b

 1226
 Content-Type: text/html; charset=iso-8859-1
- 1227 The SAML responder then resolves the artifact it received into the actual SAML request using the Artifact 1228 Resolution protocol and the SOAP binding in steps 3 and 4, as follows:

1229 Step 3:

1220	0.00 0.	
1230		POST /SAML/Artifact/Resolve HTTP/1.1
1231		Host: IdentityProvider.com
1232		Content-Type: text/xml
1233		Content-Length: nnn
1234		SOAPAction: http://www.oasis-open.org/committees/security
1235		<soap-env:envelope< th=""></soap-env:envelope<>
1236		<pre>xmlns:SOAP-ENV="http://schemas.xmlsoap.org/soap/envelope/"></pre>
1237		<soap-env:body></soap-env:body>
1238		<samlp:artifactresolve< th=""></samlp:artifactresolve<>
1239		xmlns:samlp="urn:oasis:names:tc:SAML:2.0:protocol"
1240		xmlns="urn:oasis:names:tc:SAML:2.0:assertion"
1241		ID=" 6c3a4f8b9c2d" Version="2.0"
1242		IssueInstant="2004-01-21T19:00:49Z">
1243		<pre><issuer>https://ServiceProvider.com/SAML</issuer></pre>
1244		<artifact></artifact>
1245		AAQAADWNEw5VT47wcO4zX/iEzMmFQvGknDfws2ZtqSGdkNSbsW1cmVR0bzU=
1246		
1247		
1248		
1249		
1250	Step 4:	
	0100	1 1 000 ov
1251		HTTP/1.1 200 OK
1252		Date: 21 Jan 2004 07:00:49 GMT
1253		Content-Type: text/xml
1254		Content-Length: nnnn
1055		
1255		<soap-env:envelope< th=""></soap-env:envelope<>
1256		<pre>xmlns:SOAP-ENV="http://schemas.xmlsoap.org/soap/envelope/"></pre>

1257 <SOAP-ENV:Body> 1258 <samlp:ArtifactResponse 1259 xmlns:samlp="urn:oasis:names:tc:SAML:2.0:protocol" xmlns="urn:oasis:names:tc:SAML:2.0:assertion" 1260 ID="_FQvGknDfws2Z" Version="2.0" 1261 1262 InResponseTo=" 6c3a4f8b9c2d" IssueInstant="2004-01-21T19:00:49Z"> 1263 1264 <Issuer>https://IdentityProvider.com/SAML</Issuer> 1265 <samlp:Status>

1266	<samlp:statuscode< th=""></samlp:statuscode<>
1267	Value="urn:oasis:names:tc:SAML:2.0:status:Success"/>
1268	
1269	<pre><samlp:logoutrequest <="" id="d2b7c388cec36fa7c39c28fd298644a8" pre=""></samlp:logoutrequest></pre>
1270	IssueInstant="2004-01-21T19:00:492"
1271	Version="2.0">
1272	<issuer>https://IdentityProvider.com/SAML</issuer>
1273	<nameid format="urn:oasis:names:tc:SAML:2.0:nameid-</th></tr><tr><th>1274</th><th>format:persistent">005a06e0-ad82-110d-a556-004005b13a2b</nameid>
1275	<pre>- <samlp:sessionindex>1</samlp:sessionindex></pre>
1276	
1277	
1278	
1279	

After any unspecified interactions may have taken place, the SAML responder returns a second SAML artifact in its HTTP response in step 6:

1282	HTTP/1.1 302 Object Moved
1283	Date: 21 Jan 2004 07:05:49 GMT
1284	Location:
1285	https://IdentityProvider.com/SAML/SLO/Response?SAMLart=AAQAAFGIZXv5%
1286	2BQaBaE5qYurHWJO1nAgLAsqfnyiDHIggbFU0mlSGFTyQiPc%
1287	3D&RelayState=0043bfc1bc45110dae17004005b13a2b
1288	Content-Type: text/html; charset=iso-8859-1

1289 The SAML responder then resolves the artifact it received into the actual SAML request using the Artifact 1290 Resolution protocol and the SOAP binding in steps 7 and 8, as follows:

1291	Step 7:	
1292 1293		POST /SAML/Artifact/Resolve HTTP/1.1 Host: ServiceProvider.com
1294		Content-Type: text/xml
1295		Content-Length: nnn
1296		SOAPAction: http://www.oasis-open.org/committees/security
1297		<soap-env:envelope< th=""></soap-env:envelope<>
1298		xmlns:SOAP-ENV="http://schemas.xmlsoap.org/soap/envelope/">
1299		<soap-env:body></soap-env:body>
1300		<pre><samlp:artifactresolve< pre=""></samlp:artifactresolve<></pre>
1301		<pre>xmlns:samlp="urn:oasis:names:tc:SAML:2.0:protocol"</pre>
1302		<pre>xmlns="urn:oasis:names:tc:SAML:2.0:assertion"</pre>
1303		ID="_ec36fa7c39" Version="2.0"
1304		IssueInstant="2004-01-21T19:05:49Z">
1305		<issuer>https://IdentityProvider.com/SAML</issuer>
1306		<pre><artifact> </artifact></pre>
1307 1308		AAQAAFGIZXv5+QaBaE5qYurHWJO1nAgLAsqfnyiDHIggbFU0mlSGFTyQiPc=
1308		
1309		
1310		
1311		V/SOAF ENVIRENCES
1312	Step 8:	
1313		HTTP/1.1 200 OK

1314	Date: 21 Jan 2004 07:05:49 GMT
1315	Content-Type: text/xml
1316	Content-Length: nnnn
1317	<soap-env:envelope< th=""></soap-env:envelope<>
1318	<pre>xmlns:SOAP-ENV="http://schemas.xmlsoap.org/soap/envelope/"></pre>
1319	<soap-env:body></soap-env:body>
1320	<samlp:artifactresponse< th=""></samlp:artifactresponse<>
1321	<pre>xmlns:samlp="urn:oasis:names:tc:SAML:2.0:protocol"</pre>
1322	xmlns="urn:oasis:names:tc:SAML:2.0:assertion"
1323	ID=" FQvGknDfws2Z" Version="2.0"
1324	InResponseTo=" ec36fa7c39"
1325	IssueInstant="2004-01-21T19:05:49Z">
1326	<issuer>https://ServiceProvider.com/SAML</issuer>

1327 1328	<samlp:status> <samlp:statuscode< th=""></samlp:statuscode<></samlp:status>
1329	Value="urn:oasis:names:tc:SAML:2.0:status:Success"/>
1330	
1331	<pre><samlp:logoutresponse <="" id="_b0730d21b628110d8b7e004005b13a2b" pre=""></samlp:logoutresponse></pre>
1332	InResponseTo=" d2b7c388cec36fa7c39c28fd298644a8"
1333	IssueInstant="2004-01-21T19:05:49Z"
1334	Version="2.0">
1335	<pre><issuer>https://ServiceProvider.com/SAML</issuer></pre>
1336	<samlp:status></samlp:status>
1337	<samlp:statuscode< th=""></samlp:statuscode<>
1338	Value="urn:oasis:names:tc:SAML:2.0:status:Success"/>
1339	
1340	
1341	
1342	
1343	

1344 **3.7 SAML URI Binding**

URIs are a protocol-independent means of referring to a resource. This binding is not a general SAML
 request/response binding, but rather supports the encapsulation of a <samlp:AssertionIDRequest>
 message with a single <saml:AssertionIDRef> into the resolution of a URI. The result of a successful
 request is a SAML <saml:Assertion> element (but not a complete SAML response).

Like SOAP, URI resolution can occur over multiple underlying transports. This binding has transportindependent aspects, but also calls out the use of HTTP with SSL 3.0 [SSL3] or TLS 1.0 [RFC2246] as REQUIRED (mandatory to implement).

1352 3.7.1 Required Information

- 1353 Identification: urn:oasis:names:tc:SAML:2.0:bindings:URI
- 1354 **Contact information:** security-services-comment@lists.oasis-open.org
- 1355 **Description:** Given below.
- 1356 Updates: None

1357 **3.7.2 Protocol-Independent Aspects of the SAML URI Binding**

1358 The following sections define aspects of the SAML URI binding that are independent of the underlying 1359 transport protocol of the URI resolution process.

1360 **3.7.2.1 Basic Operation**

A SAML URI reference identifies a specific SAML assertion. The result of resolving the URI MUST be a message containing the assertion, or a transport-specific error. The specific format of the message depends on the underlying transport protocol. If the transport protocol permits the returned content to be described, such as HTTP 1.1 [RFC2616], then the assertion MAY be encoded in whatever format is permitted. If not, the assertion MUST be returned in a form which can be unambiguously interpreted as or transformed into an XML serialization of the assertion.

1367 It MUST be the case that if the same URI reference is resolved in the future, then either the same SAML
 1368 assertion, or an error, is returned. That is, the reference MAY be persistent but MUST consistently
 1369 reference the same assertion, if any.

1370 **3.7.3 Security Considerations**

Indirect use of a SAML assertion presents dangers if the binding of the reference to the result is not secure. The particular threats and their severity depend on the use to which the assertion is being put. In general, the result of resolving a URI reference to a SAML assertion SHOULD only be trusted if the requester can be certain of the identity of the responder and that the contents have not been modified in transit.

1376 It is often not sufficient that the assertion itself be signed, because URI references are by their nature 1377 somewhat opaque to the requester. The requester SHOULD have independent means to ensure that the 1378 assertion returned is actually the one that is represented by the URI; this is accomplished by both 1379 authenticating the responder and relying on the integrity of the response.

1380 **3.7.4 MIME Encapsulation**

For resolution protocols that support MIME as a content description and packaging mechanism, the
 resulting assertion SHOULD be returned as a MIME entity of type application/samlassertion+xml,
 as defined by [SAMLmime].

1384 **3.7.5 Use of HTTP URIs**

A SAML authority that claims conformance to the SAML URI binding MUST implement support for HTTP. This section describes certain specifics of using HTTP URIs, including URI syntax, HTTP headers, and error reporting.

1388 **3.7.5.1 URI Syntax**

In general, there are no restrictions on the permissible syntax of a SAML URI reference as long as the
 SAML authority responsible for the reference creates the message containing it. However, authorities
 MUST support a URL endpoint at which an HTTP request can be sent with a single query string
 parameter named ID. There MUST be no query string in the endpoint URL itself independent of this
 parameter.

1394 For example, if the documented endpoint at an authority is "https://saml.example.edu/assertions", a

- 1395 request for an assertion with an ID of abcde can be sent to:
- 1396 https://saml.example.edu/assertions?ID=abcde
- 1397 Note that the use of wildcards is not allowed for such ID queries.

1398 **3.7.5.2 HTTP and Caching Considerations**

- HTTP proxies MUST NOT cache SAML assertions. To ensure this, the following rules SHOULD befollowed.
- 1401 When returning SAML assertions using HTTP 1.1, HTTP responders SHOULD:
- Include a Cache-Control header field set to "no-cache, no-store".
- 1403 Include a Pragma header field set to "no-cache".

1404 **3.7.5.3 Security Considerations**

1405 RFC 2617 [RFC2617] describes possible attacks in the HTTP environment when basic or message-digest 1406 authentication schemes are used.

Use of SSL 3.0 [SSL3] or TLS 1.0 [RFC2246] is STRONGLY RECOMMENDED as a means of
 authentication, integrity protection, and confidentiality.

1409 **3.7.5.4 Error Reporting**

As an HTTP protocol exchange, the appropriate HTTP status code SHOULD be used to indicate the result of a request. For example, a SAML responder that refuses to perform a message exchange with the SAML requester SHOULD return a "403 Forbidden" response. If the assertion specified is unknown to the responder, then a "404 Not Found" response SHOULD be returned. In these cases, the content of

1414 the HTTP body is not significant.

1415 3.7.5.5 Metadata Considerations

Support for the URI binding over HTTP SHOULD be reflected by indicating a URL endpoint at whichrequests for arbitrary assertions are to be sent.

1418 3.7.5.6 Example SAML Message Exchange Using an HTTP URI

- 1419 Following is an example of a request for an assertion.
- 1420GET /SamlService?ID=abcde HTTP/1.11421Host: www.example.com
- 1422 Following is an example of the corresponding response, which supplies the requested assertion.
- 1423HTTP/1.1 200 OK1424Content-Type: application/samlassertion+xml1425Cache-Control: no-cache, no-store1426Pragma: no-cache
- 1427 Content-Length: nnnn
- 1428 <saml:Assertion ID="abcde" ...>
- 1429 ... 1430 </saml:Assertion>

1431 **4 References**

1432 1433	[HTML401]	D. Raggett et al. <i>HTML 4.01 Specification.</i> World Wide Web Consortium Recommendation, December 1999. See http://www.w3.org/TR/html4.
1434	[Liberty]	The Liberty Alliance Project. See http://www.projectliberty.org.
1435 1436 1437	[PAOS]	R. Aarts. <i>Liberty Reverse HTTP Binding for SOAP Specification</i> Version 1.0. Liberty Alliance Project, 2003. See https://www.projectliberty.org/specs/liberty-paos-v1.0.pdf .
1438 1439	[RFC1750]	D. Eastlake et al. <i>Randomness Recommendations for Security</i> . IETF RFC 1750, December 1994. See http://www.ietf.org/rfc/rfc1750.txt.
1440 1441 1442	[RFC2045]	N. Freed et al. <i>Multipurpose Internet Mail Extensions (MIME) Part One: Format of Internet Message Bodies</i> , IETF RFC 2045, November 1996. See http://www.ietf.org/rfc/rfc2045.txt.
1443 1444	[RFC2119]	S. Bradner. Key words for use in RFCs to Indicate Requirement Levels. IETF RFC 2119, March 1997. See http://www.ietf.org/rfc/rfc2119.txt.
1445 1446	[RFC2246]	T. Dierks et al. <i>The TLS Protocol Version 1.0.</i> IETF RFC 2246, January 1999. See http://www.ietf.org/rfc/rfc2246.txt.
1447 1448	[RFC2279]	F. Yergeau. <i>UTF-8, a transformation format of ISO 10646</i> . IETF RFC 2279, January 1998. See http://www.ietf.org/rfc/rfc2279.txt.
1449 1450	[RFC2616]	R. Fielding et al. <i>Hypertext Transfer Protocol – HTTP/1.1</i> . IETF RFC 2616, June 1999. See http://www.ietf.org/rfc/rfc2616.txt.
1451 1452	[RFC2617]	J. Franks et al. <i>HTTP Authentication: Basic and Digest Access Authentication</i> . IETF RFC 2617, June 1999. See http://www.ietf.org/rfc/rfc2617.txt.
1453 1454 1455	[SAML11Bind]	E. Maler et al. <i>Bindings and Profiles for the OASIS Security Assertion Markup Language (SAML)</i> . OASIS, September 2003. Document ID oasis-sstc-saml-bindings-1.1. See http://www.oasis-open.org/committees/security/.
1456 1457 1458	[SAMLConform]	P. Mishra et al. <i>Conformance Requirements for the OASIS Security Assertion</i> <i>Markup Language (SAML) V2.0.</i> OASIS SSTC, March 2005. Document ID saml- conformance-2.0-os. See http://www.oasis-open.org/committees/security/.
1459 1460 1461	[SAMLCore]	S. Cantor et al. Assertions and Protocols for the OASIS Security Assertion Markup Language (SAML) V2.0. OASIS SSTC, March 2005. Document ID saml- core-2.0-os. See http://www.oasis-open.org/committees/security/.
1462 1463 1464	[SAMLGloss]	J. Hodges et al. <i>Glossary for the OASIS Security Assertion Markup Language</i> (SAML) V2.0. OASIS SSTC, March 2005. Document ID saml-glossary-2.0-os. See http://www.oasis-open.org/committees/security/.
1465 1466 1467	[SAMLMeta]	S. Cantor et al. <i>Metadata for the OASIS Security Assertion Markup Language</i> (SAML) V2.0. OASIS SSTC, March 2005. Document ID saml-metadata-2.0-os. See http://www.oasis-open.org/committees/security/.
1468 1469	[SAMLmime]	application/samI+xmI Media Type Registration, IETF Internet-Draft, http://www.ietf.org/internet-drafts/draft-hodges-samI-mediatype-01.txt.
1470 1471 1472	[SAMLProfile]	S. Cantor et al. <i>Profiles for the OASIS Security Assertion Markup Language</i> (SAML) V2.0. OASIS SSTC, March 2005. Document ID saml-profiles-2.0-os. See http://www.oasis-open.org/committees/security/.
1473 1474 1475 1476	[SAMLSecure]	F. Hirsch et al. Security and Privacy Considerations for the OASIS Security Assertion Markup Language (SAML) V2.0. OASIS SSTC, March 2005. Document ID saml-sec-consider-2.0-os. See http://www.oasis- open.org/committees/security/.
1477	[SOAP11]	D. Box et al. Simple Object Access Protocol (SOAP) 1.1. World Wide Web

1478 1479		Consortium Note, May 2000. See http://www.w3.org/TR/2000/NOTE-SOAP-20000508/.
1480 1481	[SOAP-PRIMER]	N. Mitra. SOAP Version 1.2 Part 0: Primer. World Wide Web Consortium Recommendation, June 2003. See http://www.w3.org/TR/soap12-part0/,
1482 1483	[SSL3]	A. Frier et al. <i>The SSL 3.0 Protocol</i> . Netscape Communications Corp, November 1996.
1484 1485	[SSTCWeb]	OASIS Security Services Technical Committee website, http://www.oasis- open.org/committees/security.
1486 1487 1488	[XHTML]	XHTML 1.0 The Extensible HyperText Markup Language (Second Edition). World Wide Web Consortium Recommendation, August 2002. See http://www.w3.org/TR/xhtml1/.
1489 1490 1491	[XMLSig]	D. Eastlake et al. <i>XML-Signature Syntax and Processing</i> . World Wide Web Consortium Recommendation, February 2002. See http://www.w3.org/TR/xmldsig-core/ .

Appendix A. Registration of MIME media type application/samlassertion+xml

1494 Introduction

1495This document defines a MIME media type -- application/samlassertion+xml -- for use1496with the XML serialization of SAML (Security Assertion Markup Language) assertions.

1497The SAML specification sets -- [SAMLv1.0], [SAMLv1.1], [SAMLv2.0] -- are work products of the1498OASIS Security Services Technical Committee [SSTC]. The SAML specifications define XML-1499based constructs with which one may make, and convey, security assertions. Using SAML, one1500can assert that an authentication event pertaining to some subject has occured and convey said1501assertion to a relying party, for example.

SAML assertions, which are explicitly versioned, are defined by [SAMLv1Core], [SAMLv11Core],
 and [SAMLv2Core].

1504 **MIME media type name**

- 1505 application
- 1506 MIME subtype name
- 1507 samlassertion+xml
- 1508 Required parameters
- 1509 None

1510 **Optional parameters**

1511 charset

1512 Same as charset parameter of application/xml [RFC3023].

1513 Encoding considerations

1514 Same as for application/xml [RFC3023].

1515 Security considerations

1516Per their specification, samlassertion+xml-typed objects do not contain executable content.1517However, SAML assertions are XML-based objects [XML]. As such, they have all of the general1518security considerations presented in Section 10 of [RFC3023], as well as additional ones, since1519they are explicit security objects. For example, samlassertion+xml-typed objects will often1520contain data that may identify or pertain to a natural person, and may be used as a basis for1521sessions and access control decisions.

1522To counter potential issues, samlassertion+xml-typed objects contain data that should be1523signed appropriately by the sender. Any such signature must be verified by the recipient of the1524data - both as a valid signature, and as being the signature of the sender. Issuers of1525samlassertion+xml-typed objects containing SAMLv2 assertions may also encrypt all, or1526portions of, the assertions (see [SAMLv2Core]).

- 1527 In addition, SAML profiles and protocol bindings specify use of secure channels as appropriate.
- 1528[SAMLv2.0] incorporates various privacy-protection techniques in its design. For example: opaque1529handles, specific to interactions between specific system entities, may be assigned to subjects.1530The handles are mappable to wider-context identifiers (e.g. email addresses, account identifiers,1531etc) by only the specific parties.
- For a more detailed discussion of SAML security considerations and specific security-related design techniques, please refer to the SAML specifications listed in the below bibliography. The specifications containing security-specific information have been explicitly listed for each version of SAML.

1536 Interoperability considerations

SAML assertions are explicitly versioned. Relying parties should ensure that they observe
 assertion version information and behave accordingly. See chapters on SAML Versioning in
 [SAMLv1Core], [SAMLv11Core], or [SAMLv2Core], as appropriate.

1540 **Published specification**

[SAMLv2Bind] explicitly specifies use of the application/samlassertion+xml MIME media
 type. However, it is conceivable that non-SAMLv2 assertions (i.e., SAMLv1 and/or SAMLv1.1)
 might in practice be conveyed using SAMLv2 bindings.

1544 Applications which use this media type

Potentially any application implementing SAML, as well as those applications implementing specifications based on SAML, e.g. those available from the Liberty Alliance [LAP].

1547 Additional information

1548 Magic number(s)

- In general, the same as for application/xml [RFC3023]. In particular, the XML root element of the returned object will have a namespace-qualified name with:
- 1551 a local name of: Assertion
- 1552–a namespace URI of:one of the version-specific SAML assertion XML1553namespace URIs, as defined by the appropriate version-specific SAML "core"1554specification (see bibliography).
- 1555With SAMLv2.0 specifically, the root element of the returned object may be either1556<saml:Assertion> or <saml:EncryptedAssertion>, where "saml" represents any XML1557namespace prefix that maps to the SAMLv2.0 assertion namespace URI:
- 1558 urn:oasis:names:tc:SAML:2.0:assertion

1559 File extension(s)

1560 None

1561 Macintosh File Type Code(s)

1562 None

1563 **Person & email address to contact for further information**

- 1564This registration is made on behalf of the OASIS Security Services Technical Committee (SSTC)1565Please refer to the SSTC website for current information on committee chairperson(s) and their1566contact addresses: http://www.oasis-open.org/committees/security/. Committee members should1567submit comments and potential errata to the security-services@lists.oasis-open.org list. Others1568should submit them by filling out the web form located at http://www.oasis-1569open.org/committees/comments/form.php?wg_abbrev=security.
- 1570Additionally, the SAML developer community email distribution list, saml-dev@lists.oasis-1571open.org, may be employed to discuss usage of the application/samlassertion+xml1572MIME media type. The "saml-dev" mailing list is publicly archived here: http://lists.oasis-1573open.org/archives/saml-dev/. To post to the "saml-dev" mailing list, one must subscribe to it. To1574subscribe, send a message with the single word "subscribe" in the message body, to: saml-dev-1575request@lists.oasis-open.org.

1576 Intended usage

1577 COMMON

1578 Author/Change controller

1579The SAML specification sets are a work product of the OASIS Security Services Technical1580Committee (SSTC). OASIS and the SSTC have change control over the SAML specification sets.

1581 Bibliography

1582	[LAP]	"Liberty Alliance Project". See http://www.projectliberty.org/
1583 1584	[OASIS]	"Organization for the Advancement of Structured Information Systems". See http://www.oasis-open.org/
1585 1586 1587	[RFC3023]	M. Murata, S. St.Laurent, D. Kohn, " <i>XML Media Types</i> ", IETF Request for Comments 3023, January 2001. Available as http://www.rfc-editor.org/rfc/rfc3023.txt
1588 1589 1590 1591	[SAMLv1.0]	OASIS Security Services Technical Committee, "Security Assertion Markup Language (SAML) Version 1.0 Specification Set". OASIS Standard 200205, November 2002. Available as http://www.oasis- open.org/committees/download.php/2290/oasis-sstc-saml-1.0.zip
1592 1593 1594 1595	[SAMLv1Bind]	Prateek Mishra et al., "Bindings and Profiles for the OASIS Security Assertion Markup Language (SAML)", OASIS, November 2002. Document ID oasis-sstc-saml-bindings-1.0. See http://www.oasis- open.org/committees/security/
1596 1597 1598 1599	[SAMLv1Core]	Phillip Hallam-Baker et al., "Assertions and Protocol for the OASIS Security Assertion Markup Language (SAML)", OASIS, November 2002. Document ID oasis-sstc-saml-core-1.0. See http://www.oasis- open.org/committees/security/
1600 1601 1602 1603	[SAMLv1Sec]	Chris McLaren et al., "Security Considerations for the OASIS Security Assertion Markup Language (SAML)", OASIS, November 2002. Document ID oasis-sstc-saml-sec-consider-1.0. See http://www.oasis- open.org/committees/security/
1604 1605 1606 1607	[SAMLv1.1]	OASIS Security Services Technical Committee, "Security Assertion Markup Language (SAML) Version 1.1 Specification Set". OASIS Standard 200308, August 2003. Available as http://www.oasis- open.org/committees/download.php/3400/oasis-sstc-saml-1.1-pdf-xsd.zip
1608 1609	[SAMLv11Bind]	E. Maler et al. "Bindings and Profiles for the OASIS Security Assertion Markup Language (SAML)". OASIS, September 2003. Document ID

1610 1611		oasis-sstc-saml-bindings-1.1. http://www.oasis- open.org/committees/security/
1612 1613 1614	[SAMLv11Core]	E. Maler et al. "Assertions and Protocol for the OASIS Security Assertion Markup Language (SAML)". OASIS, September 2003. Document ID oasis-sstc-saml-core-1.1. http://www.oasis-open.org/committees/security/
1615 1616 1617 1618	[SAMLv11Sec]	E. Maler et al. "Security Considerations for the OASIS Security Assertion Markup Language (SAML)". OASIS, September 2003. Document ID oasis-sstc-saml-sec-consider-1.1. http://www.oasis- open.org/committees/security/
1619 1620 1621 1622	[SAMLv2.0]	OASIS Security Services Technical Committee, "Security Assertion Markup Language (SAML) Version 2.0 Specification Set". OASIS Standard, 15-Mar-2005. Available at: http://docs.oasis- open.org/security/saml/v2.0/saml-2.0-os.zip
1623 1624 1625 1626	[SAMLv2Bind]	S. Cantor et al., "Bindings for the OASIS Security Assertion Markup Language (SAML) V2.0". OASIS, March 2005. Document ID saml- bindings-2.0-os. Available at: http://docs.oasis- open.org/security/saml/v2.0/saml-bindings-2.0-os.pdf
1627 1628 1629 1630	[SAMLv2Core]	S. Cantor et al., "Assertions and Protocols for the OASIS Security Assertion Markup Language (SAML) V2.0". OASIS, March 2005. Document ID saml-core-2.0-os. Available at: http://docs.oasis- open.org/security/saml/v2.0/saml-core-2.0-os.pdf
1631 1632 1633 1634	[SAMLv2Prof]	S. Cantor et al., "Profiles for the OASIS Security Assertion Markup Language (SAML) V2.0". OASIS, March 2005. Document ID saml- profiles-2.0-os. Available at: http://docs.oasis- open.org/security/saml/v2.0/saml-profiles-2.0-os.pdf
1635 1636 1637 1638	[SAMLv2Sec]	F. Hirsch et al., "Security and Privacy Considerations for the OASIS Security Assertion Markup Language (SAML) V2.0". OASIS, March 2005. Document ID saml-sec-consider-2.0-os. Available at: http://docs.oasis- open.org/security/saml/v2.0/saml-sec-consider-2.0-os.pdf
1639 1640	[SSTC]	"OASIS Security Services Technical Committee". See http://www.oasis- open.org/committees/security/
1641 1642 1643 1644	[XML]	Bray, T., Paoli, J., Sperberg-McQueen, C.M. and E. Maler, François Yergeau, " <i>Extensible Markup Language (XML) 1.0 (Third Edition)</i> ", World Wide Web Consortium Recommendation REC-xml, Feb 2004, Available as http://www.w3.org/TR/REC-xml/

1645 Appendix B. Acknowledgments

1646 The editors would like to acknowledge the contributions of the OASIS Security Services Technical 1647 Committee, whose voting members at the time of publication were:

1648	Conor Cahill, AOL
1649	 John Hughes, Atos Origin
1650	 Hal Lockhart, BEA Systems
1651	Mike Beach, Boeing
1652	Rebekah Metz, Booz Allen Hamilton
1653	Rick Randall, Booz Allen Hamilton
1654	Ronald Jacobson, Computer Associates
1655	Gavenraj Sodhi, Computer Associates
1656	 Thomas Wisniewski, Entrust
1657	Carolina Canales-Valenzuela, Ericsson
1658	 Dana Kaufman, Forum Systems
1659	 Irving Reid, Hewlett-Packard
1660	Guy Denton, IBM
1661	Heather Hinton, IBM
1662	Maryann Hondo, IBM
1663	 Michael McIntosh, IBM
1664	Anthony Nadalin, IBM
1665	 Nick Ragouzis, Individual
1666	Scott Cantor, Internet2
1667	Bob Morgan, Internet2
1668	Peter Davis, Neustar
1669	 Jeff Hodges, Neustar
1670	Frederick Hirsch, Nokia
1671	 Senthil Sengodan, Nokia
1672	Abbie Barbir, Nortel Networks
1673	Scott Kiester, Novell
1674	Cameron Morris, Novell
1675	Paul Madsen, NTT
1676	Steve Anderson, OpenNetwork
1677	Ari Kermaier, Oracle
1678	 Vamsi Motukuru, Oracle
1679	 Darren Platt, Ping Identity
1680	Prateek Mishra, Principal Identity
1681	 Jim Lien, RSA Security
1682	 John Linn, RSA Security
1683	Rob Philpott, RSA Security
1684	Dipak Chopra, SAP
1685	 Jahan Moreh, Sigaba
1686	Bhavna Bhatnagar, Sun Microsystems

• Bhavna Bhatnagar, Sun Microsystems

- Eve Maler, Sun Microsystems
- Ronald Monzillo, Sun Microsystems
- Emily Xu, Sun Microsystems
- Greg Whitehead, Trustgenix
- 1691 The editors also would like to acknowledge the following former SSTC members for their contributions to 1692 this or previous versions of the OASIS Security Assertions Markup Language Standard:
- Stephen Farrell, Baltimore Technologies 1693 • David Orchard, BEA Systems 1694 • Krishna Sankar, Cisco Systems 1695 • Zahid Ahmed, CommerceOne 1696 • Tim Alsop, CyberSafe Limited 1697 • Carlisle Adams. Entrust 1698 • Tim Moses, Entrust 1699 • Nigel Edwards, Hewlett-Packard 1700 • Joe Pato, Hewlett-Packard 1701 • Bob Blakley, IBM 1702 • Marlena Erdos, IBM 1703 • Marc Chanliau, Netegrity 1704 • Chris McLaren, Netegrity 1705 • Lynne Rosenthal, NIST 1706 • Mark Skall, NIST 1707 • Charles Knouse, Oblix 1708 • Simon Godik. Overxeer 1709 • Charles Norwood, SAIC 1710 • 1711 • Evan Prodromou, Securant Robert Griffin, RSA Security (former editor) • 1712 Sai Allarvarpu, Sun Microsystems 1713 • Gary Ellison, Sun Microsystems 1714 • Chris Ferris, Sun Microsystems • 1715 Mike Myers, Traceroute Security • 1716 Phillip Hallam-Baker, VeriSign (former editor) 1717 • James Vanderbeek, Vodafone 1718 • Mark O'Neill, Vordel 1719 •
- Tony Palmer, Vordel
- Finally, the editors wish to acknowledge the following people for their contributions of material used as input to the OASIS Security Assertions Markup Language specifications:
- Thomas Gross, IBM
- Birgit Pfitzmann, IBM

1725 Appendix C. Notices

OASIS takes no position regarding the validity or scope of any intellectual property or other rights that 1726 might be claimed to pertain to the implementation or use of the technology described in this document or 1727 the extent to which any license under such rights might or might not be available; neither does it represent 1728 1729 that it has made any effort to identify any such rights. Information on OASIS's procedures with respect to rights in OASIS specifications can be found at the OASIS website. Copies of claims of rights made 1730 available for publication and any assurances of licenses to be made available, or the result of an attempt 1731 1732 made to obtain a general license or permission for the use of such proprietary rights by implementors or users of this specification, can be obtained from the OASIS Executive Director. 1733

OASIS invites any interested party to bring to its attention any copyrights, patents or patent applications, or
 other proprietary rights which may cover technology that may be required to implement this specification.
 Please address the information to the OASIS Executive Director.

1737 Copyright © OASIS Open 2005. All Rights Reserved.

This document and translations of it may be copied and furnished to others, and derivative works that 1738 comment on or otherwise explain it or assist in its implementation may be prepared, copied, published and 1739 distributed, in whole or in part, without restriction of any kind, provided that the above copyright notice and 1740 this paragraph are included on all such copies and derivative works. However, this document itself may 1741 not be modified in any way, such as by removing the copyright notice or references to OASIS, except as 1742 needed for the purpose of developing OASIS specifications, in which case the procedures for copyrights 1743 defined in the OASIS Intellectual Property Rights document must be followed, or as required to translate it 1744 1745 into languages other than English.

The limited permissions granted above are perpetual and will not be revoked by OASIS or its successors or assigns.

1748 This document and the information contained herein is provided on an "AS IS" basis and OASIS

1749 DISCLAIMS ALL WARRANTIES, EXPRESS OR IMPLIED, INCLUDING BUT NOT LIMITED TO ANY

1750 WARRANTY THAT THE USE OF THE INFORMATION HEREIN WILL NOT INFRINGE ANY RIGHTS OR

1751 ANY IMPLIED WARRANTIES OF MERCHANTABILITY OR FITNESS FOR A PARTICULAR PURPOSE.