

PKCS #11 Cryptographic Token Interface Current Mechanisms Specification Version 2.40 Plus Errata 01

OASIS Standard Incorporating Approved Errata 01

13 May 2016

Specification URIs

This version:

http://docs.oasis-open.org/pkcs11/pkcs11-curr/v2.40/errata01/os/pkcs11-curr-v2.40-errata01-os-complete.doc (Authoritative)

http://docs.oasis-open.org/pkcs11/pkcs11-curr/v2.40/errata01/os/pkcs11-curr-v2.40-errata01-os-complete.html

http://docs.oasis-open.org/pkcs11/pkcs11-curr/v2.40/errata01/os/pkcs11-curr-v2.40-errata01-os-complete.pdf

Previous version:

http://docs.oasis-open.org/pkcs11/pkcs11-curr/v2.40/os/pkcs11-curr-v2.40-os.doc (Authoritative) http://docs.oasis-open.org/pkcs11/pkcs11-curr/v2.40/os/pkcs11-curr-v2.40-os.html http://docs.oasis-open.org/pkcs11/pkcs11-curr/v2.40/os/pkcs11-curr-v2.40-os.pdf

Latest version:

http://docs.oasis-open.org/pkcs11/pkcs11-curr/v2.40/pkcs11-curr-v2.40.doc (Authoritative) http://docs.oasis-open.org/pkcs11/pkcs11-curr/v2.40/pkcs11-curr-v2.40.html http://docs.oasis-open.org/pkcs11/pkcs11-curr/v2.40/pkcs11-curr-v2.40.pdf

Technical Committee:

OASIS PKCS 11 TC

Chairs:

Valerie Fenwick (valerie.fenwick@oracle.com), Oracle Robert Relyea (rrelyea@redhat.com), Red Hat

Editors:

Susan Gleeson (susan.gleeson@oracle.com), Oracle Chris Zimman (chris@wmpp.com), Individual Robert Griffin (robert.griffin@emc.com), EMC Corporation Tim Hudson (tih@cryptsoft.com), Cryptsoft Pty Ltd

Additional artifacts:

This prose specification is one component of a Work Product that also includes:

PKCS #11 Cryptographic Token Interface Current Mechanisms Specification Version 2.40
 Errata 01. Edited by Robert Griffin and Tim Hudson. 13 May 2016. OASIS Approved Errata.
 http://docs.oasis-open.org/pkcs11/pkcs11-curr/v2.40/errata01/os/pkcs11-curr-v2.40-errata01-os.html.

Related work:

This specification replaces or supersedes:

PKCS #11 Cryptographic Token Interface Current Mechanisms Specification Version 2.40.
 Edited by Susan Gleeson and Chris Zimman. 14 April 2015. OASIS Standard.
 http://docs.oasis-open.org/pkcs11/pkcs11-curr/v2.40/os/pkcs11-curr-v2.40-os.html.

This specification is related to:

- Normative computer language definition files for PKCS #11 v2.40:
 - http://docs.oasis-open.org/pkcs11/pkcs11-base/v2.40/errata01/os/include/pkcs11v2.40/pkcs11.h
 - http://docs.oasis-open.org/pkcs11/pkcs11-base/v2.40/errata01/os/include/pkcs11v2.40/pkcs11t.h
 - http://docs.oasis-open.org/pkcs11/pkcs11-base/v2.40/errata01/os/include/pkcs11v2.40/pkcs11f.h
- PKCS #11 Cryptographic Token Interface Profiles Version 2.40. Edited by Tim Hudson. Latest version: http://docs.oasis-open.org/pkcs11/pkcs11-profiles/v2.40/pkcs11-profiles-v2.40.html.
- PKCS #11 Cryptographic Token Interface Historical Mechanisms Specification Version 2.40
 Plus Errata 01. Edited by Susan Gleeson, Chris Zimman, Robert Griffin, and Tim Hudson.
 http://docs.oasis-open.org/pkcs11/pkcs11-hist/v2.40/errata01/os/pkcs11-hist-v2.40-errata01-os-complete.html.
- PKCS #11 Cryptographic Token Interface Historical Mechanisms Specification Version 2.40
 Errata 01. Edited by Robert Griffin and Tim Hudson. http://docs.oasisopen.org/pkcs11/pkcs11-hist/v2.40/errata01/os/pkcs11-hist-v2.40-errata01-os.html.
- PKCS #11 Cryptographic Token Interface Base Specification Version 2.40 Plus Errata 01.
 Edited by Susan Gleeson, Chris Zimman, Robert Griffin, and Tim Hudson. http://docs.oasis-open.org/pkcs11/pkcs11-base/v2.40/errata01/os/pkcs11-base-v2.40-errata01-os-complete.html.
- PKCS #11 Cryptographic Token Interface Base Specification Version 2.40 Errata01. Edited by Robert Griffin and Tim Hudson. http://docs.oasis-open.org/pkcs11/pkcs11base/v2.40/errata01/os/pkcs11-base-v2.40-errata01-os.html.
- PKCS #11 Cryptographic Token Interface Usage Guide Version 2.40. Edited by John Leiseboer and Robert Griffin. Latest version: http://docs.oasis-open.org/pkcs11/pkcs11-ug/v2.40/pkcs11-ug-v2.40.html.

Abstract:

This document defines mechanisms that are anticipated for use with the current version of PKCS #11

Status:

This document was last revised or approved by the OASIS PKCS 11 TC on the above date. The level of approval is also listed above. Check the "Latest version" location noted above for possible later revisions of this document. Any other numbered Versions and other technical work produced by the Technical Committee (TC) are listed at https://www.oasis-open.org/committees/tc_home.php?wg_abbrev=pkcs11#technical.

TC members should send comments on this specification to the TC's email list. Others should send comments to the TC's public comment list, after subscribing to it by following the instructions at the "Send A Comment" button on the TC's web page at https://www.oasis-open.org/committees/pkcs11/.

For information on whether any patents have been disclosed that may be essential to implementing this specification, and any offers of patent licensing terms, please refer to the Intellectual Property Rights section of the TC's web page (https://www.oasis-open.org/committees/pkcs11/ipr.php).

Citation format:

When referencing this specification the following citation format should be used:

[PKCS11-curr-v2.40]

PKCS #11 Cryptographic Token Interface Current Mechanisms Specification Version 2.40 Plus Errata 01. Edited by Susan Gleeson, Chris Zimman, Robert Griffin and Tim Hudson. 13 May

2016. OASIS Standard Incorporating Approved Errata 01. http://docs.oasis-open.org/pkcs11/pkcs11-curr/v2.40/errata01/os/pkcs11-curr-v2.40-errata01-os-complete.html. Latest version: http://docs.oasis-open.org/pkcs11/pkcs11-curr/v2.40/pkcs11-curr-v2.40.pdf.

Notices

Copyright © OASIS Open 2016. All Rights Reserved.

All capitalized terms in the following text have the meanings assigned to them in the OASIS Intellectual Property Rights Policy (the "OASIS IPR Policy"). The full Policy may be found at the OASIS website.

This document and translations of it may be copied and furnished to others, and derivative works that comment on or otherwise explain it or assist in its implementation may be prepared, copied, published, and distributed, in whole or in part, without restriction of any kind, provided that the above copyright notice and this section are included on all such copies and derivative works. However, this document itself may not be modified in any way, including by removing the copyright notice or references to OASIS, except as needed for the purpose of developing any document or deliverable produced by an OASIS Technical Committee (in which case the rules applicable to copyrights, as set forth in the OASIS IPR Policy, must be followed) or as required to translate it into languages other than English.

The limited permissions granted above are perpetual and will not be revoked by OASIS or its successors or assigns.

This document and the information contained herein is provided on an "AS IS" basis and OASIS DISCLAIMS ALL WARRANTIES, EXPRESS OR IMPLIED, INCLUDING BUT NOT LIMITED TO ANY WARRANTY THAT THE USE OF THE INFORMATION HEREIN WILL NOT INFRINGE ANY OWNERSHIP RIGHTS OR ANY IMPLIED WARRANTIES OF MERCHANTABILITY OR FITNESS FOR A PARTICULAR PURPOSE.

OASIS requests that any OASIS Party or any other party that believes it has patent claims that would necessarily be infringed by implementations of this OASIS Committee Specification or OASIS Standard, to notify OASIS TC Administrator and provide an indication of its willingness to grant patent licenses to such patent claims in a manner consistent with the IPR Mode of the OASIS Technical Committee that produced this specification.

OASIS invites any party to contact the OASIS TC Administrator if it is aware of a claim of ownership of any patent claims that would necessarily be infringed by implementations of this specification by a patent holder that is not willing to provide a license to such patent claims in a manner consistent with the IPR Mode of the OASIS Technical Committee that produced this specification. OASIS may include such claims on its website, but disclaims any obligation to do so.

OASIS takes no position regarding the validity or scope of any intellectual property or other rights that might be claimed to pertain to the implementation or use of the technology described in this document or the extent to which any license under such rights might or might not be available; neither does it represent that it has made any effort to identify any such rights. Information on OASIS' procedures with respect to rights in any document or deliverable produced by an OASIS Technical Committee can be found on the OASIS website. Copies of claims of rights made available for publication and any assurances of licenses to be made available, or the result of an attempt made to obtain a general license or permission for the use of such proprietary rights by implementers or users of this OASIS Committee Specification or OASIS Standard, can be obtained from the OASIS TC Administrator. OASIS makes no representation that any information or list of intellectual property rights will at any time be complete, or that any claims in such list are, in fact, Essential Claims.

The name "OASIS" is a trademark of OASIS, the owner and developer of this specification, and should be used only to refer to the organization and its official outputs. OASIS welcomes reference to, and implementation and use of, specifications, while reserving the right to enforce its marks against misleading uses. Please see https://www.oasis-open.org/policies-guidelines/trademark for above guidance.

Table of Contents

1	Introduction	13
	1.1 Terminology	13
	1.2 Definitions	13
	1.3 Normative References	14
	1.4 Non-Normative References	16
2	Mechanisms	19
	2.1 RSA	19
	2.1.1 Definitions	20
	2.1.2 RSA public key objects	21
	2.1.3 RSA private key objects	21
	2.1.4 PKCS #1 RSA key pair generation	23
	2.1.5 X9.31 RSA key pair generation	24
	2.1.6 PKCS #1 v1.5 RSA	24
	2.1.7 PKCS #1 RSA OAEP mechanism parameters	25
	2.1.8 PKCS #1 RSA OAEP	26
	2.1.9 PKCS #1 RSA PSS mechanism parameters	
	2.1.10 PKCS #1 RSA PSS	27
	2.1.11 ISO/IEC 9796 RSA	28
	2.1.12 X.509 (raw) RSA	28
	2.1.13 ANSI X9.31 RSA	29
	2.1.14 PKCS #1 v1.5 RSA signature with MD2, MD5, SHA-1, SHA-256, SHA-384, SHA-51	
	MD 128 or RIPE-MD 160	
	2.1.15 PKCS #1 v1.5 RSA signature with SHA-224	
	2.1.16 PKCS #1 RSA PSS signature with SHA-224	
	2.1.17 PKCS #1 RSA PSS signature with SHA-1, SHA-256, SHA-384 or SHA-512	
	2.1.18 ANSI X9.31 RSA signature with SHA-1	
	2.1.19 TPM 1.1b and TPM 1.2 PKCS #1 v1.5 RSA	
	2.1.20 TPM 1.1b and TPM 1.2 PKCS #1 RSA OAEP	
	2.1.21 RSA AES KEY WRAP	
	2.1.22 RSA AES KEY WRAP mechanism parameters	
	2.1.23 FIPS 186-4	
	2.2 DSA	
	2.2.1 Definitions	
	2.2.2 DSA public key objects	
	2.2.3 DSA Key Restrictions	
	2.2.4 DSA private key objects	
	2.2.5 DSA domain parameter objects	
	2.2.6 DSA key pair generation	
	2.2.7 DSA domain parameter generation	
	2.2.8 DSA probabilistic domain parameter generation	
	2.2.9 DSA Shawe-Taylor domain parameter generation	
	2.2.10 DSA base domain parameter generation	
	2.2.11 DSA without hashing	40

2.2.12 DSA with SHA-1	41
2.2.13 FIPS 186-4	41
2.2.14 DSA with SHA-224	41
2.2.15 DSA with SHA-256	42
2.2.16 DSA with SHA-384	42
2.2.17 DSA with SHA-512	43
2.3 Elliptic Curve	43
2.3.1 EC Signatures	44
2.3.2 Definitions	
2.3.3 ECDSA public key objects	
2.3.4 Elliptic curve private key objects	46
2.3.5 Elliptic curve key pair generation	47
2.3.6 ECDSA without hashing	47
2.3.7 ECDSA with SHA-1	48
2.3.8 EC mechanism parameters	48
2.3.9 Elliptic curve Diffie-Hellman key derivation	51
2.3.10 Elliptic curve Diffie-Hellman with cofactor key derivation	51
2.3.11 Elliptic curve Menezes-Qu-Vanstone key derivation	
2.3.12 ECDH AES KEY WRAP	52
2.3.13 ECDH AES KEY WRAP mechanism parameters	54
2.3.14 FIPS 186-4	54
2.4 Diffie-Hellman	54
2.4.1 Definitions	
2.4.2 Diffie-Hellman public key objects	55
2.4.3 X9.42 Diffie-Hellman public key objects	
2.4.4 Diffie-Hellman private key objects	57
2.4.5 X9.42 Diffie-Hellman private key objects	58
2.4.6 Diffie-Hellman domain parameter objects	59
2.4.7 X9.42 Diffie-Hellman domain parameters objects	59
2.4.8 PKCS #3 Diffie-Hellman key pair generation	60
2.4.9 PKCS #3 Diffie-Hellman domain parameter generation	60
2.4.10 PKCS #3 Diffie-Hellman key derivation	61
2.4.11 X9.42 Diffie-Hellman mechanism parameters	61
2.4.12 X9.42 Diffie-Hellman key pair generation	
2.4.13 X9.42 Diffie-Hellman domain parameter generation	65
2.4.14 X9.42 Diffie-Hellman key derivation	65
2.4.15 X9.42 Diffie-Hellman hybrid key derivation	65
2.4.16 X9.42 Diffie-Hellman Menezes-Qu-Vanstone key derivation	66
2.5 Wrapping/unwrapping private keys	67
2.6 Generic secret key	69
2.6.1 Definitions	69
2.6.2 Generic secret key objects	69
2.6.3 Generic secret key generation	70
2.7 HMAC mechanisms	70
2.8 AFS	70

2.8.1 Definitions	71
2.8.2 AES secret key objects	71
2.8.3 AES key generation	72
2.8.4 AES-ECB	72
2.8.5 AES-CBC	73
2.8.6 AES-CBC with PKCS padding	74
2.8.7 AES-OFB	74
2.8.8 AES-CFB	75
2.8.9 General-length AES-MAC	75
2.8.10 AES-MAC	75
2.8.11 AES-XCBC-MAC	76
2.8.12 AES-XCBC-MAC-96	76
2.9 AES with Counter	76
2.9.1 Definitions	76
2.9.2 AES with Counter mechanism parameters	77
2.9.3 AES with Counter Encryption / Decryption	77
2.10 AES CBC with Cipher Text Stealing CTS	78
2.10.1 Definitions	78
2.10.2 AES CTS mechanism parameters	78
2.11 Additional AES Mechanisms	
2.11.1 Definitions	78
2.12 AES-GCM Authenticated Encryption / Decryption	
2.12.1 AES-CCM authenticated Encryption / Decryption	
2.12.2 AES-GMAC	
2.12.3 AES GCM and CCM Mechanism parameters	81
2.12.4 AES-GCM authenticated Encryption / Decryption	
2.12.5 AES-CCM authenticated Encryption / Decryption	
2.13 AES CMAC	
2.13.1 Definitions	
2.13.2 Mechanism parameters	
2.13.3 General-length AES-CMAC	
2.13.4 AES-CMAC	
2.14 AES Key Wrap	
2.14.1 Definitions	
2.14.2 AES Key Wrap Mechanism parameters	
2.14.3 AES Key Wrap	
2.15 Key derivation by data encryption – DES & AES	
2.15.1 Definitions	
2.15.2 Mechanism Parameters	
2.15.3 Mechanism Description	
2.16 Double and Triple-length DES	
2.16.1 Definitions	
2.16.2 DES2 secret key objects	
2.16.3 DES3 secret key objects	
2.16.4 Double-length DES key generation	89

2.16.5 Triple-length DES Order of Operations	89
2.16.6 Triple-length DES in CBC Mode	89
2.16.7 DES and Triple length DES in OFB Mode	89
2.16.8 DES and Triple length DES in CFB Mode	90
2.17 Double and Triple-length DES CMAC	90
2.17.1 Definitions	91
2.17.2 Mechanism parameters	91
2.17.3 General-length DES3-MAC	91
2.17.4 DES3-CMAC	91
2.18 SHA-1	92
2.18.1 Definitions	92
2.18.2 SHA-1 digest	92
2.18.3 General-length SHA-1-HMAC	93
2.18.4 SHA-1-HMAC	93
2.18.5 SHA-1 key derivation	93
2.19 SHA-224	94
2.19.1 Definitions	94
2.19.2 SHA-224 digest	94
2.19.3 General-length SHA-224-HMAC	94
2.19.4 SHA-224-HMAC	95
2.19.5 SHA-224 key derivation	95
2.20 SHA-256	95
2.20.1 Definitions	
2.20.2 SHA-256 digest	95
2.20.3 General-length SHA-256-HMAC	96
2.20.4 SHA-256-HMAC	96
2.20.5 SHA-256 key derivation	96
2.21 SHA-384	96
2.21.1 Definitions	96
2.21.2 SHA-384 digest	97
2.21.3 General-length SHA-384-HMAC	97
2.21.4 SHA-384-HMAC	97
2.21.5 SHA-384 key derivation	97
2.22 SHA-512	97
2.22.1 Definitions	97
2.22.2 SHA-512 digest	98
2.22.3 General-length SHA-512-HMAC	98
2.22.4 SHA-512-HMAC	98
2.22.5 SHA-512 key derivation	98
2.23 SHA-512/224	98
2.23.1 Definitions	98
2.23.2 SHA-512/224 digest	99
2.23.3 General-length SHA-512-HMAC	99
2.23.4 SHA-512/224-HMAC	99
2.23.5 SHA-512/224 key derivation	99

2.24 SHA-512/256	99
2.24.1 Definitions	100
2.24.2 SHA-512/256 digest	100
2.24.3 General-length SHA-512-HMAC	100
2.24.4 SHA-512/256-HMAC	100
2.24.5 SHA-512/256 key derivation	100
2.25 SHA-512/t	100
2.25.1 Definitions	101
2.25.2 SHA-512/t digest	
2.25.3 General-length SHA-512-HMAC	101
2.25.4 SHA-512/t-HMAC	101
2.25.5 SHA-512/t key derivation	102
2.26 PKCS #5 and PKCS #5-style password-based encryption (PBE)	102
2.26.1 Definitions	102
2.26.2 Password-based encryption/authentication mechanism parameters	102
2.26.3 PKCS #5 PBKDF2 key generation mechanism parameters	103
2.26.4 PKCS #5 PBKD2 key generation	105
2.27 PKCS #12 password-based encryption/authentication mechanisms	
2.27.1 SHA-1-PBE for 3-key triple-DES-CBC	106
2.27.2 SHA-1-PBE for 2-key triple-DES-CBC	106
2.27.3 SHA-1-PBA for SHA-1-HMAC	106
2.28 SSL	107
2.28.1 Definitions	
2.28.2 SSL mechanism parameters	107
2.28.3 Pre-master key generation	109
2.28.4 Master key derivation	110
2.28.5 Master key derivation for Diffie-Hellman	110
2.28.6 Key and MAC derivation	111
2.28.7 MD5 MACing in SSL 3.0	112
2.28.8 SHA-1 MACing in SSL 3.0	112
2.29 TLS 1.2 Mechanisms	112
2.29.1 Definitions	113
2.29.2 TLS 1.2 mechanism parameters	113
2.29.3 TLS MAC	116
2.29.4 Master key derivation	116
2.29.5 Master key derivation for Diffie-Hellman	117
2.29.6 Key and MAC derivation	118
2.29.7 CKM_TLS12_KEY_SAFE_DERIVE	119
2.29.8 Generic Key Derivation using the TLS PRF	119
2.30 WTLS	119
2.30.1 Definitions	120
2.30.2 WTLS mechanism parameters	
2.30.3 Pre master secret key generation for RSA key exchange suite	123
2.30.4 Master secret key derivation	123
2.30.5 Master secret key derivation for Diffie-Hellman and Elliptic Curve Cryptography	124

2.30.6 WTLS PRF (pseudorandom function)	125
2.30.7 Server Key and MAC derivation	125
2.30.8 Client key and MAC derivation	126
2.31 Miscellaneous simple key derivation mechanisms	127
2.31.1 Definitions	127
2.31.2 Parameters for miscellaneous simple key derivation mechanisms	127
2.31.3 Concatenation of a base key and another key	128
2.31.4 Concatenation of a base key and data	128
2.31.5 Concatenation of data and a base key	129
2.31.6 XORing of a key and data	130
2.31.7 Extraction of one key from another key	130
2.32 CMS	131
2.32.1 Definitions	132
2.32.2 CMS Signature Mechanism Objects	132
2.32.3 CMS mechanism parameters	132
2.32.4 CMS signatures	133
2.33 Blowfish	134
2.33.1 Definitions	135
2.33.2 BLOWFISH secret key objects	135
2.33.3 Blowfish key generation	135
2.33.4 Blowfish-CBC	
2.33.5 Blowfish-CBC with PKCS padding	136
2.34 Twofish	137
2.34.1 Definitions	
2.34.2 Twofish secret key objects	
2.34.3 Twofish key generation	
2.34.4 Twofish -CBC	
2.34.5 Twofish-CBC with PKCS padding	
2.35 CAMELLIA	
2.35.1 Definitions	
2.35.2 Camellia secret key objects	139
2.35.3 Camellia key generation	
2.35.4 Camellia-ECB	
2.35.5 Camellia-CBC	
2.35.6 Camellia-CBC with PKCS padding	
2.35.7 General-length Camellia-MAC	
2.35.8 Camellia-MAC	
2.36 Key derivation by data encryption - Camellia	
2.36.1 Definitions	
2.36.2 Mechanism Parameters	
2.37 ARIA	
2.37.1 Definitions	
2.37.2 Aria secret key objects	
2.37.3 ARIA key generation	
2.37.4 ARIA-ECB	144

2.37.5 ARIA-CBC	145
2.37.6 ARIA-CBC with PKCS padding	146
2.37.7 General-length ARIA-MAC	146
2.37.8 ARIA-MAC	146
2.38 Key derivation by data encryption - ARIA	147
2.38.1 Definitions	147
2.38.2 Mechanism Parameters	147
2.39 SEED	147
2.39.1 Definitions	148
2.39.2 SEED secret key objects	149
2.39.3 SEED key generation	149
2.39.4 SEED-ECB	149
2.39.5 SEED-CBC	150
2.39.6 SEED-CBC with PKCS padding	150
2.39.7 General-length SEED-MAC	150
2.39.8 SEED-MAC	
2.40 Key derivation by data encryption - SEED	150
2.40.1 Definitions	150
2.40.2 Mechanism Parameters	150
2.41 OTP	
2.41.1 Usage overview	
2.41.2 Case 1: Generation of OTP values	151
2.41.3 Case 2: Verification of provided OTP values	
2.41.4 Case 3: Generation of OTP keys	152
2.41.5 OTP objects	153
2.41.6 OTP-related notifications	156
2.41.7 OTP mechanisms	156
2.41.8 RSA SecurID	
2.41.9 RSA SecurID key generation	
2.41.10 RSA SecurID OTP generation and validation	
2.41.11 Return values	
2.41.12 OATH HOTP	
2.41.13 ActivIdentity ACTI	
2.41.14 ACTI OTP generation and validation	
2.42 CT-KIP	
2.42.1 Principles of Operation	
2.42.2 Mechanisms	
2.42.3 Definitions	
2.42.4 CT-KIP Mechanism parameters	
2.42.5 CT-KIP key derivation	
2.42.6 CT-KIP key wrap and key unwrap	
2.42.7 CT-KIP signature generation	
2.43 GOST	
2.44 GOST 28147-89	
2.44.1 Definitions	

2.44.2 GO	ST 28147-89 secret key objects	168
2.44.3 GO	ST 28147-89 domain parameter objects	169
2.44.4 GO	ST 28147-89 key generation	170
2.44.5 GO	ST 28147-89-ECB	170
2.44.6 GO	ST 28147-89 encryption mode except ECB	171
2.44.7 GO	ST 28147-89-MAC	172
2.44.8 Def	finitions	173
2.44.9 GO	ST R 34.11-94 domain parameter objects	173
2.44.10 G	OST R 34.11-94 digest	174
2.44.11 G	OST R 34.11-94 HMAC	174
2.45 GOST F	R 34.10-2001	174
2.45.1 Def	finitions	174
2.45.2 GO	ST R 34.10-2001 public key objects	175
2.45.3 GO	ST R 34.10-2001 private key objects	176
2.45.4 GO	ST R 34.10-2001 domain parameter objects	178
2.45.5 GO	ST R 34.10-2001 mechanism parameters	179
2.45.6 GO	ST R 34.10-2001 key pair generation	181
2.45.7 GO	ST R 34.10-2001 without hashing	181
2.45.8 GO	ST R 34.10-2001 with GOST R 34.11-94	182
2.45.9 GO	ST 28147-89 keys wrapping/unwrapping with GOST R 34.10-2001	182
3 PKCS #11	Implementation Conformance	183
Appendix A.	Acknowledgments	184
Appendix B.	Manifest Constants	187
Appendix C.	Revision History	201

1 Introduction

This document defines mechanisms that are anticipated to be used with the current version of PKCS #11. All text is normative unless otherwise labeled.

1.1 Terminology

The key words "MUST", "MUST NOT", "REQUIRED", "SHALL", "SHALL NOT", "SHOULD", "SHOULD NOT", "RECOMMENDED", "MAY", and "OPTIONAL" in this document are to be interpreted as described in [RFC2119]

1.2 Definitions

For the purposes of this standard, the following definitions apply. Please refer to the [PKCS#11-Base] for further definitions:

AES	Advanced Encryption Standard, as defined in FIPS PUB 197.
CAMELLIA	The Camellia encryption algorithm, as defined in RFC 3713.
BLOWFISH	The Blowfish Encryption Algorithm of Bruce Schneier, www.schneier.com.
CBC	Cipher-Block Chaining mode, as defined in FIPS PUB 81.
CDMF	Commercial Data Masking Facility, a block encipherment method specified by International Business Machines Corporation and based on DES.
CMAC	Cipher-based Message Authenticate Code as defined in [NIST sp800-38b] and [RFC 4493].
CMS	Cryptographic Message Syntax (see RFC 2630)
CT-KIP	Cryptographic Token Key Initialization Protocol (as defined in [[CT-KIP])
DES	Data Encryption Standard, as defined in FIPS PUB 46-3.
DSA	Digital Signature Algorithm, as defined in FIPS PUB 186-2.
EC	Elliptic Curve
ECB	Electronic Codebook mode, as defined in FIPS PUB 81.
ECDH	Elliptic Curve Diffie-Hellman.
ECDSA	Elliptic Curve DSA, as in ANSI X9.62.
ECMQV	Elliptic Curve Menezes-Qu-Vanstone

The encryption algorithm, as defined in Part 2 [GOST 28147-89]

and [RFC 4357] [RFC 4490], and RFC [4491].

GOST 28147-89

GOST R 34.11-94 Hash algorithm, as defined in [GOST R 34.11-94] and [RFC 4357], [RFC 4490], and [RFC 4491].

GOST R 34.10-2001 The digital signature algorithm, as defined in [GOST R 34.10-2001] and [RFC 4357], [RFC 4490], and [RFC 4491].

IV Initialization Vector.

MAC Message Authentication Code.

MQV Menezes-Qu-Vanstone

OAEP Optimal Asymmetric Encryption Padding for RSA.

PKCS Public-Key Cryptography Standards.

PRF Pseudo random function.

PTD Personal Trusted Device, as defined in MeT-PTD

RSA The RSA public-key cryptosystem.

SHA-1 The (revised) Secure Hash Algorithm with a 160-bit message digest, as defined in FIPS PUB 180-2.

SHA-224 The Secure Hash Algorithm with a 224-bit message digest, as defined in RFC 3874. Also defined in FIPS PUB 180-2 with Change Notice 1.

SHA-256 The Secure Hash Algorithm with a 256-bit message digest, as defined in FIPS PUB 180-2.

SHA-384 The Secure Hash Algorithm with a 384-bit message digest, as defined in FIPS PUB 180-2.

SHA-512 The Secure Hash Algorithm with a 512-bit message digest, as defined in FIPS PUB 180-2.

SSL The Secure Sockets Layer 3.0 protocol.

SO A Security Officer user.

TLS Transport Layer Security.

WIM Wireless Identification Module.

WTLS Wireless Transport Layer Security.

1.3 Normative References

[ARIA] National Security Research Institute, Korea, "Block Cipher Algorithm ARIA",

URL: http://tools.ietf.org/html/rfc5794

[BLOWFISH] B. Schneier. Description of a New Variable-Length Key, 64-Bit Block Cipher

(Blowfish), December 1993.

URL: https://www.schneier.com/paper-blowfish-fse.html

[CAMELLIA] M. Matsui, J. Nakajima, S. Moriai. A Description of the Camellia Encryption

Algorithm, April 2004.

URL: http://www.ietf.org/rfc/rfc3713.txt

[CDMF] Johnson, D.B The Commercial Data Masking Facility (CDMF) data privacy

algorithm, March 1994.

URL: http://ieeexplore.ieee.org/xpl/articleDetails.jsp?arnumber=5389557

[DH] W. Diffie, M. Hellman. New Directions in Cryptography. Nov, 1976.

URL: http://www-ee.stanford.edu/~hellman/publications/24.pdf

[FIPS PUB 81] NIST. FIPS 81: DES Modes of Operation. December 1980.

URL: http://csrc.nist.gov/publications/fips/fips81/fips81.htm

[FIPS PUB 186-4] NIST. FIPS 186-4: Digital Signature Standard. July 2013.

URL: http://nvlpubs.nist.gov/nistpubs/FIPS/NIST.FIPS.186-4.pdf

[FIPS PUB 197] NIST. FIPS 197: Advanced Encryption Standard. November 26, 2001.

URL: http://csrc.nist.gov/publications/fips/fips197/fips-197.pdf

[GOST] V. Dolmatov, A. Degtyarev. GOST R. 34.11-2012: Hash Function. August 2013.

URL: http://tools.ietf.org/html/rfc6986

[MD2] B. Kaliski. RSA Laboratories. The MD2 Message-Digest Algorithm. April, 1992.

URL: http://tools.ietf.org/html/rfc1319

[MD5] RSA Data Security. R. Rivest. The MD5 Message-Digest Algorithm. April, 1992.

URL: http://tools.ietf.org/html/rfc1319

[OAEP] M. Bellare, P. Rogaway. Optimal Asymmetric Encryption – How to Encrypt with

RSA. Nov 19, 1995.

URL: http://cseweb.ucsd.edu/users/mihir/papers/oae.pdf

[PKCS #11-Base] PKCS #11 Cryptographic Token Interface Base Specification Version 2.40.

Edited by Susan Gleeson and Chris Zimman. 14 April 2015. OASIS Standard. http://docs.oasis-open.org/pkcs11/pkcs11-base/v2.40/os/pkcs11-base-v2.40-

os.html. Latest version: http://docs.oasis-open.org/pkcs11/pkcs11-

base/v2.40/pkcs11-base-v2.40.html.

[PKCS #11-Hist] PKCS #11 Cryptographic Token Interface Historical Mechanisms Specification

Version 2.40. Edited by Susan Gleeson and Chris Zimman. 14 April 2015. OASIS Standard. http://docs.oasis-open.org/pkcs11/pkcs11-hist/v2.40/os/pkcs11-hist-v2.40-os.html. Latest version: http://docs.oasis-open.org/pkcs11/pkcs11-

hist/v2.40/pkcs11-hist-v2.40.html.

[PKCS #11-Prof] PKCS #11 Cryptographic Token Interface Profiles Version 2.40. Edited by Tim

Hudson. 14 April 2015. OASIS Standard. http://docs.oasis-

 $open.org/pkcs11/pkcs11-profiles/v2.40/os/pkcs11-profiles-v2.40-os.html.\ Latest\ version:\ http://docs.oasis-open.org/pkcs11/pkcs11-profiles/v2.40/pkcs11-profiles-v2.40/pkcs1$

v2.40.html.

[RFC2119] Bradner, S., "Key words for use in RFCs to Indicate Requirement Levels", BCP

14, RFC 2119, March 1997.

URL: http://www.ietf.org/rfc/rfc2119.txt.

[RIPEMD] H. Dobbertin, A. Bosselaers, B. Preneel. The hash function RIPEMD-160, Feb

13, 2012.

URL: http://homes.esat.kuleuven.be/~bosselae/ripemd160.html

[SEED] KISA. SEED 128 Algorithm Specification. Sep 2003.

URL: http://seed.kisa.or.kr/html/egovframework/iwt/ds/ko/ref/%5B2%5D_SEED+1

28_Specification_english_M.pdf

[SHA-1] NIST. FIPS 180-4: Secure Hash Standard. March 2012.

URL: http://csrc.nist.gov/publications/fips/fips180-4/fips-180-4.pdf

[SHA-2] NIST. FIPS 180-4: Secure Hash Standard. March 2012.

URL: http://csrc.nist.gov/publications/fips/fips180-4/fips-180-4.pdf

[TWOFISH] B. Schneier, J. Kelsey, D. Whiting, C. Hall, N. Ferguson. Twofish: A 128-Bit Block

Cipher. June 15, 1998.

URL: https://www.schneier.com/paper-twofish-paper.pdf

1.4 Non-Normative References

[CAP-1.2] Common Alerting Protocol Version 1.2. 01 July 2010. OASIS Standard.

URL: http://docs.oasis-open.org/emergency/cap/v1.2/CAP-v1.2-os.html

[AES KEYWRAP] AES Key Wrap Specification (Draft)

URL: http://csrc.nist.gov/groups/ST/toolkit/documents/kms/key-wrap.pdf.

[ANSI C] ANSI/ISO. American National Standard for Programming Languages – C. 1990. [ANSI X9.31] Accredited Standards Committee X9. Digital Signatures Using Reversible Public

Key Cryptography for the Financial Services Industry (rDSA). 1998.

[ANSI X9.42] Accredited Standards Committee X9. Public Key Cryptography for the Financial

Services Industry: Agreement of Symmetric Keys Using Discrete Logarithm

Cryptography. 2003.

[ANSI X9.62] Accredited Standards Committee X9. Public Key Cryptography for the Financial

Services Industry: The Elliptic Curve Digital Signature Algorithm (ECDSA). 1998.

[ANSI X9.63] Accredited Standards Committee X9. Public Key Cryptography for the Financial

Services Industry: Key Agreement and Key Transport Using Elliptic Curve

Cryptography. 2001.

URL: http://webstore.ansi.org/RecordDetail.aspx?sku=X9.63-2011

[CT-KIP] RSA Laboratories. Cryptographic Token Key Initialization Protocol. Version 1.0,

December 2005.

URL: ftp://ftp.rsasecurity.com/pub/otps/ct-kip/ct-kip-v1-0.pdf.

[CC/PP] CCPP-STRUCT-VOCAB, G. Klyne, F. Reynolds, C., H. Ohto, J. Hjelm, M. H.

Butler, L. Tran, Editors, W3C Recommendation, 15 January 2004, URL: http://www.w3.org/TR/2004/REC-CCPP-struct-vocab-20040115/ Latest version available at http://www.w3.org/TR/CCPP-struct-vocab/

[NIST AES CTS] National Institute of Standards and Technology, Addendum to NIST Special

Publication 800-38A, "Recommendation for Block Cipher Modes of Operation:

Three Variants of Ciphertext Stealing for CBC Mode"

URL: http://csrc.nist.gov/publications/nistpubs/800-38a/addendum-to-nist_sp800-

38A.pdf

[PKCS #11-UG] PKCS #11 Cryptographic Token Interface Usage Guide Version 2.40. Edited by

John Leiseboer and Robert Griffin. 16 November 2014. OASIS Committee Note 02. http://docs.oasis-open.org/pkcs11/pkcs11-ug/v2.40/cn02/pkcs11-ug-v2.40-

cn02.html. Latest version: http://docs.oasis-open.org/pkcs11/pkcs11-

ug/v2.40/pkcs11-ug-v2.40.html.

[RFC 2865] Rigney et al, "Remote Authentication Dial In User Service (RADIUS)", IETF

RFC2865, June 2000.

URL: http://www.ietf.org/rfc/rfc2865.txt.

[RFC 3394] J. Schaad, R. Housley, Advanced Encryption Standard (AES) Key Wrap

Algorithm, September 2002.

URL: http://www.ietf.org/rfc/rfc3394.txt.

[RFC 3686] Housley, "Using Advanced Encryption Standard (AES) Counter Mode With IPsec

Encapsulating Security Payload (ESP)," IETF RFC 3686, January 2004.

URL: http://www.ietf.org/rfc/rfc3686.txt.

[RFC 3717] Matsui, et al, "A Description of the Camellia Encryption Algorithm," IETF RFC

3717, April 2004.

URL: http://www.ietf.org/rfc/rfc3713.txt.

[RFC 3610] Whiting, D., Housley, R., and N. Ferguson, "Counter with CBC-MAC (CCM)",

IETF RFC 3610, September 2003. URL: http://www.ietf.org/rfc/rfc3610.txt

[RFC 3874]	Smit et al, "A 224-bit One-way Hash Function: SHA-224," IETF RFC 3874, June 2004.
[RFC 3748]	URL: http://www.ietf.org/rfc/rfc3874.txt. Aboba et al, "Extensible Authentication Protocol (EAP)", IETF RFC 3748, June 2004. URL: http://www.ietf.org/rfc/rfc3748.txt.
[RFC 4269]	South Korean Information Security Agency (KISA) "The SEED Encryption Algorithm", December 2005. URL: ftp://ftp.rfc-editor.org/in-notes/rfc4269.txt
[RFC 4309]	Housley, R., "Using Advanced Encryption Standard (AES) CCM Mode with IPsec Encapsulating Security Payload (ESP)," IETF RFC 4309, December 2005. URL: http://www.ietf.org/rfc/rfc4309.txt
[RFC 4357]	V. Popov, I. Kurepkin, S. Leontiev "Additional Cryptographic Algorithms for Use with GOST 28147-89, GOST R 34.10-94, GOST R 34.10-2001, and GOST R 34.11-94 Algorithms", January 2006.
[RFC 4490]	S. Leontiev, Ed. G. Chudov, Ed. "Using the GOST 28147-89, GOST R 34.11-94,GOST R 34.10-94, and GOST R 34.10-2001 Algorithms with Cryptographic Message Syntax (CMS)", May 2006.
[RFC 4491]	S. Leontiev, Ed., D. Shefanovski, Ed., "Using the GOST R 34.10-94, GOST R 34.10-2001, and GOST R 34.11-94 Algorithms with the Internet X.509 Public Key Infrastructure Certificate and CRL Profile", May 2006.
[RFC 4493]	J. Song et al. RFC 4493: The AES-CMAC Algorithm. June 2006. URL: http://www.ietf.org/rfc/rfc4493.txt
[SEC 1]	Standards for Efficient Cryptography Group (SECG). Standards for Efficient Cryptography (SEC) 1: Elliptic Curve Cryptography. Version 1.0, September 20, 2000.
[SEC 2]	Standards for Efficient Cryptography Group (SECG). Standards for Efficient Cryptography (SEC) 2: Recommended Elliptic Curve Domain Parameters. Version 1.0, September 20, 2000.
[TLS]	[RFC2246] Dierks, T. and C. Allen, "The TLS Protocol Version 1.0", RFC 2246, January 1999. http://www.ietf.org/rfc/rfc2246.txt, superseded by [RFC4346] Dierks, T. and E. Rescorla, "The Transport Layer Security (TLS) Protocol Version 1.1", RFC 4346, April 2006. http://www.ietf.org/rfc/rfc4346.txt, which was superseded by [5246] Dierks, T. and E. Rescorla, "The Transport Layer Security (TLS) Protocol Version 1.2", RFC 5246, August 2008. URL: http://www.ietf.org/rfc/rfc5246.txt
[WIM]	WAP. Wireless Identity Module. — WAP-260-WIM-20010712-a. July 2001. URL: http://technical.openmobilealliance.org/tech/affiliates/LicenseAgreement.as p?DocName=/wap/wap-260-wim-20010712-a.pdf
[WPKI]	Wireless Application Protocol: Public Key Infrastructure Definition. — WAP-217-WPKI-20010424-a. April 2001. URL: http://technical.openmobilealliance.org/tech/affiliates/LicenseAgreement.asp?DocName=/wap/wap-217-wpki-20010424-a.pdf
[WTLS]	WAP. Wireless Transport Layer Security Version — WAP-261-WTLS-20010406- a. April 2001. URL: http://technical.openmobilealliance.org/tech/affiliates/LicenseAgreement.as p?DocName=/wap/wap-261-wtls-20010406-a.pdf
[X.500]	ITU-T. Information Technology — Open Systems Interconnection — The Directory: Overview of Concepts, Models and Services. February 2001. Identical to ISO/IEC 9594-1
[X.509]	ITU-T. Information Technology — Open Systems Interconnection — The Directory: Public-key and Attribute Certificate Frameworks. March 2000. Identical to ISO/IEC 9594-8

[X.680]	ITU-T. Information Technology — Abstract Syntax Notation One (ASN.1):
	Specification of Basic Notation. July 2002. Identical to ISO/IEC 8824-1
[X.690]	ITU-T. Information Technology — ASN.1 Encoding Rules: Specification of Basic Encoding Rules (BER), Canonical Encoding Rules (CER), and Distinguished Encoding Rules (DER). July 2002. Identical to ISO/IEC 8825-1

2 Mechanisms

A mechanism specifies precisely how a certain cryptographic process is to be performed. PKCS #11 implementations MAY use one of more mechanisms defined in this document.

The following table shows which Cryptoki mechanisms are supported by different cryptographic operations. For any particular token, of course, a particular operation may well support only a subset of the mechanisms listed. There is also no guarantee that a token which supports one mechanism for some operations supports any other mechanism for any other operation (or even supports that same mechanism for any other operation). For example, even if a token is able to create RSA digital signatures with the **CKM_RSA_PKCS** mechanism, it may or may not be the case that the same token can also perform RSA encryption with **CKM_RSA_PKCS**.

Each mechanism description is be preceded by a table, of the following format, mapping mechanisms to API functions.

	Functions						
Mechanism	Encrypt & Decrypt	Sign & Verify	SR & VR ¹	Digest	Gen. Key/ Key Pair	Wrap & Unwrap	Derive

¹ SR = SignRecover, VR = VerifyRecover.

The remainder of this section will present in detail the mechanisms supported by Cryptoki and the parameters which are supplied to them.

In general, if a mechanism makes no mention of the ulMinKeyLen and ulMaxKeyLen fields of the CK_MECHANISM_INFO structure, then those fields have no meaning for that particular mechanism.

2.1 RSA

Table 1, Mechanisms vs. Functions

	Functions						
	Encrypt	Sign	SR		Gen.	Wrap	
Mechanism	&	&	&	Digest		&	Derive
	Decrypt	Verify	VR		Key/	Unwrap	
			1		Key		
					Pair		
CKM_RSA_PKCS_KEY_PAIR_GEN					✓		
CKM_RSA_X9_31_KEY_PAIR_GEN					✓		
CKM_RSA_PKCS	√2	√2	✓			✓	
CKM_RSA_PKCS_OAEP	√2					✓	
CKM_RSA_PKCS_PSS		√2					
CKM_RSA_9796		√2	✓				
CKM_RSA_X_509	√2	√2	✓			✓	
CKM_RSA_X9_31		√2					
CKM_SHA1_RSA_PKCS		✓					
CKM_SHA256_RSA_PKCS		✓					
CKM_SHA384_RSA_PKCS		✓					

² Single-part operations only.

³ Mechanism can only be used for wrapping, not unwrapping.

	Functions						
	Encrypt	Sign	SR		Gen.	Wrap	
Mechanism	&	&	&	Digest		&	Derive
	Decrypt	Verify	۷R		Key/	Unwrap	
			'		Key Pair		
OVALOURS DO DIVO		-			Ган		
CKM_SHA512_RSA_PKCS		✓					
CKM_SHA1_RSA_PKCS_PSS		✓					
CKM_SHA256_RSA_PKCS_PSS		✓					
CKM_SHA384_RSA_PKCS_PSS		✓					
CKM_SHA512_RSA_PKCS_PSS		✓					
CKM_SHA1_RSA_X9_31		✓					
CKM_RSA_PKCS_TPM_1_1	√2					✓	
CKM_RSA_PKCS_OAEP_TPM_1_1	√2					✓	

2.1.1 Definitions

This section defines the RSA key type "CKK_RSA" for type CK_KEY_TYPE as used in the CKA_KEY_TYPE attribute of RSA key objects.

Mechanisms:

CKM_RSA_PKCS_KEY_PAIR_GEN

CKM_RSA_PKCS

CKM_RSA_9796

CKM_RSA_X_509

CKM_MD2_RSA_PKCS

CKM_MD5_RSA_PKCS

CKM SHA1 RSA PKCS

CKM_SHA224_RSA_PKCS

CKM_SHA256_RSA_PKCS

CKM_SHA384_RSA_PKCS

CKM_SHA512_RSA_PKCS

CKM_RIPEMD128_RSA_PKCS

CKM_RIPEMD160_RSA_PKCS

CKM_RSA_PKCS_OAEP

CKM_RSA_X9_31_KEY_PAIR_GEN

CKM_RSA_X9_31

CKM_SHA1_RSA_X9_31

CKM_RSA_PKCS_PSS

CKM_SHA1_RSA_PKCS_PSS

CKM_SHA224_RSA_PKCS_PSS

CKM_SHA256_RSA_PKCS_PSS

CKM_SHA512_RSA_PKCS_PSS

CKM SHA384 RSA PKCS PSS

CKM_RSA_PKCS_TPM_1_1

CKM_RSA_PKCS_OAEP_TPM_1_1

CKM_RSA_AES_KEY_WRAP

2.1.2 RSA public key objects

RSA public key objects (object class **CKO_PUBLIC_KEY**, key type **CKK_RSA**) hold RSA public keys. The following table defines the RSA public key object attributes, in addition to the common attributes defined for this object class:

Table 2, RSA Public Key Object Attributes

Attribute	Data type	Meaning
CKA_MODULUS ^{1,4}	Big integer	Modulus n
CKA_MODULUS_BITS ^{2,3}	CK_ULONG	Length in bits of modulus n
CKA_PUBLIC_EXPONENT1	Big integer	Public exponent e

⁻ Refer to [PKCS #11-Base] table 10 for footnotes

Depending on the token, there may be limits on the length of key components. See PKCS #1 for more information on RSA keys.

The following is a sample template for creating an RSA public key object:

```
CK OBJECT CLASS class = CKO PUBLIC KEY;
CK KEY TYPE keyType = CKK RSA;
CK UTF8CHAR label[] = "An RSA public key object";
CK BYTE modulus[] = \{...\};
CK BYTE exponent[] = \{...\};
CK BBOOL true = CK TRUE;
CK ATTRIBUTE template[] = {
   {CKA CLASS, &class, sizeof(class)},
   {CKA KEY TYPE, &keyType, sizeof(keyType)},
   {CKA TOKEN, &true, sizeof(true)},
   {CKA LABEL, label, sizeof(label)-1},
   {CKA WRAP, &true, sizeof(true)},
   {CKA ENCRYPT, &true, sizeof(true)},
   {CKA MODULUS, modulus, sizeof(modulus)},
   {CKA PUBLIC EXPONENT, exponent, sizeof(exponent)}
};
```

2.1.3 RSA private key objects

RSA private key objects (object class **CKO_PRIVATE_KEY**, key type **CKK_RSA**) hold RSA private keys. The following table defines the RSA private key object attributes, in addition to the common attributes defined for this object class:

Table 3, RSA Private Key Object Attributes

Attribute	Data type	Meaning
CKA_MODULUS ^{1,4,6}	Big integer	Modulus n
CKA_PUBLIC_EXPONENT ^{4,6}	Big integer	Public exponent e
CKA_PRIVATE_EXPONENT ^{1,4,6,7}	Big integer	Private exponent d
CKA_PRIME_1 ^{4,6,7}	Big integer	Prime p
CKA_PRIME_2 ^{4,6,7}	Big integer	Prime q
CKA_EXPONENT_14,6,7	Big integer	Private exponent d modulo p-1
CKA_EXPONENT_24,6,7	Big integer	Private exponent <i>d</i> modulo <i>q</i> -1
CKA_COEFFICIENT ^{4,6,7}	Big integer	CRT coefficient $q^1 \mod p$

⁻ Refer to [PKCS #11-Base] table 10 for footnotes

Depending on the token, there may be limits on the length of the key components. See PKCS #1 for more information on RSA keys.

Tokens vary in what they actually store for RSA private keys. Some tokens store all of the above attributes, which can assist in performing rapid RSA computations. Other tokens might store only the **CKA_MODULUS** and **CKA_PRIVATE_EXPONENT** values. Effective with version 2.40, tokens MUST also store CKA_PUBLIC_EXPONENT. This permits the retrieval of sufficient data to reconstitute the associated public key.

Because of this, Cryptoki is flexible in dealing with RSA private key objects. When a token generates an RSA private key, it stores whichever of the fields in Table 3 it keeps track of. Later, if an application asks for the values of the key's various attributes, Cryptoki supplies values only for attributes whose values it can obtain (*i.e.*, if Cryptoki is asked for the value of an attribute it cannot obtain, the request fails). Note that a Cryptoki implementation may or may not be able and/or willing to supply various attributes of RSA private keys which are not actually stored on the token. *E.g.*, if a particular token stores values only for the **CKA_PRIVATE_EXPONENT**, **CKA_PRIME_1**, and **CKA_PRIME_2** attributes, then Cryptoki is certainly *able* to report values for all the attributes above (since they can all be computed efficiently from these three values). However, a Cryptoki implementation may or may not actually do this extra computation. The only attributes from Table 3 for which a Cryptoki implementation is *required* to be able to return values are **CKA_MODULUS** and **CKA_PRIVATE_EXPONENT**.

If an RSA private key object is created on a token, and more attributes from Table 3 are supplied to the object creation call than are supported by the token, the extra attributes are likely to be thrown away. If an attempt is made to create an RSA private key object on a token with insufficient attributes for that particular token, then the object creation call fails and returns CKR_TEMPLATE_INCOMPLETE.

Note that when generating an RSA private key, there is no **CKA_MODULUS_BITS** attribute specified. This is because RSA private keys are only generated as part of an RSA key *pair*, and the **CKA MODULUS BITS** attribute for the pair is specified in the template for the RSA public key.

The following is a sample template for creating an RSA private key object:

```
CK_OBJECT_CLASS class = CKO_PRIVATE_KEY;
CK_KEY_TYPE keyType = CKK_RSA;
CK_UTF8CHAR label[] = "An RSA private key object";
CK_BYTE subject[] = {\ldots\rightarrow\rightarrow\rightarrow\rightarrow\rightarrow\rightarrow\rightarrow\rightarrow\rightarrow\rightarrow\rightarrow\rightarrow\rightarrow\rightarrow\rightarrow\rightarrow\rightarrow\rightarrow\rightarrow\rightarrow\rightarrow\rightarrow\rightarrow\rightarrow\rightarrow\rightarrow\rightarrow\rightarrow\rightarrow\rightarrow\rightarrow\rightarrow\rightarrow\rightarrow\rightarrow\rightarrow\rightarrow\rightarrow\rightarrow\rightarrow\rightarrow\rightarrow\rightarrow\rightarrow\rightarrow\rightarrow\rightarrow\rightarrow\rightarrow\rightarrow\rightarrow\rightarrow\rightarrow\rightarrow\rightarrow\rightarrow\rightarrow\rightarrow\rightarrow\rightarrow\rightarrow\rightarrow\rightarrow\rightarrow\rightarrow\rightarrow\rightarrow\rightarrow\rightarrow\rightarrow\rightarrow\rightarrow\rightarrow\rightarrow\rightarrow\rightarrow\rightarrow\rightarrow\rightarrow\rightarrow\rightarrow\rightarrow\rightarrow\rightarrow\rightarrow\rightarrow\rightarrow\rightarrow\rightarrow\rightarrow\rightarrow\rightarrow\rightarrow\rightarrow\rightarrow\rightarrow\rightarrow\rightarrow\rightarrow\rightarrow\rightarrow\rightarrow\rightarrow\rightarrow\rightarrow\rightarrow\rightarrow\rightarrow\rightarrow\rightarrow\rightarrow\rightarrow\rightarrow\rightarrow\rightarrow\rightarrow\rightarrow\rightarrow\rightarrow\rightarrow\rightarrow\rightarrow\rightarrow\rightarrow\rightarrow\rightarrow\rightarrow\rightarrow\rightarrow\rightarrow\rightarrow\rightarrow\rightarrow\rightarrow\rightarrow\rightarrow\rightarrow\rightarrow\rightarrow\rightarrow\rightarrow\rightarrow\rightarrow\rightarrow\rightarrow\rightarrow\rightarrow\rightarrow\rightarrow\rightarrow\rightarrow\rightarrow\rightarrow\rightarrow\rightarrow\rightarrow\rightarrow\rightarrow\rightarrow\rightarrow\rightarrow\rightarrow\rightarrow\rightarrow\rightarrow\rightarrow\rightarrow\rightarrow\rightarrow\rightarrow\rightarrow\rightarro
```

```
CK BBOOL true = CK TRUE;
CK ATTRIBUTE template[] = {
  {CKA CLASS, &class, sizeof(class)},
  {CKA KEY TYPE, &keyType, sizeof(keyType)},
  {CKA TOKEN, &true, sizeof(true)},
  {CKA LABEL, label, sizeof(label)-1},
  {CKA SUBJECT, subject, sizeof(subject)},
  {CKA ID, id, sizeof(id)},
  {CKA SENSITIVE, &true, sizeof(true)},
  {CKA DECRYPT, &true, sizeof(true)},
  {CKA SIGN, &true, sizeof(true)},
  {CKA MODULUS, modulus, sizeof(modulus)},
  {CKA PUBLIC EXPONENT, publicExponent,
        sizeof(publicExponent)},
  {CKA PRIVATE EXPONENT, privateExponent,
        sizeof(privateExponent) },
  {CKA PRIME 1, prime1, sizeof(prime1)},
  {CKA PRIME 2, prime2, sizeof(prime2)},
  {CKA EXPONENT 1, exponent1, sizeof(exponent1)},
  {CKA EXPONENT 2, exponent2, sizeof(exponent2)},
  {CKA COEFFICIENT, coefficient, sizeof(coefficient)}
};
```

2.1.4 PKCS #1 RSA key pair generation

The PKCS #1 RSA key pair generation mechanism, denoted **CKM_RSA_PKCS_KEY_PAIR_GEN**, is a key pair generation mechanism based on the RSA public-key cryptosystem, as defined in PKCS #1. It does not have a parameter.

The mechanism generates RSA public/private key pairs with a particular modulus length in bits and public exponent, as specified in the **CKA_MODULUS_BITS** and **CKA_PUBLIC_EXPONENT** attributes of the template for the public key. The **CKA_PUBLIC_EXPONENT** may be omitted in which case the mechanism shall supply the public exponent attribute using the default value of 0x10001 (65537). Specific implementations may use a random value or an alternative default if 0x10001 cannot be used by the token.

Note: Implementations strictly compliant with version 2.11 or prior versions may generate an error if this attribute is omitted from the template. Experience has shown that many implementations of 2.11 and prior did allow the **CKA_PUBLIC_EXPONENT** attribute to be omitted from the template, and behaved as described above. The mechanism contributes the **CKA_CLASS**, **CKA_KEY_TYPE**,

CKA_MODULUS, and **CKA_PUBLIC_EXPONENT** attributes to the new public key.

CKA_PUBLIC_EXPONENT will be copied from the template if supplied.

CKR_TEMPLATE_INCONSISTENT shall be returned if the implementation cannot use the supplied exponent value. It contributes the **CKA_CLASS** and **CKA_KEY_TYPE** attributes to the new private key; it may also contribute some of the following attributes to the new private key: **CKA_MODULUS**,

CKA_PUBLIC_EXPONENT, CKA_PRIVATE_EXPONENT, CKA_PRIME_1, CKA_PRIME_2, CKA_EXPONENT_1, CKA_EXPONENT_2, CKA_COEFFICIENT. Other attributes supported by the RSA public and private key types (specifically, the flags indicating which functions the keys support) may also be specified in the templates for the keys, or else are assigned default initial values.

For this mechanism, the *ulMinKeySize* and *ulMaxKeySize* fields of the **CK_MECHANISM_INFO** structure specify the supported range of RSA modulus sizes, in bits.

2.1.5 X9.31 RSA key pair generation

The X9.31 RSA key pair generation mechanism, denoted **CKM_RSA_X9_31_KEY_PAIR_GEN**, is a key pair generation mechanism based on the RSA public-key cryptosystem, as defined in X9.31.

It does not have a parameter.

The mechanism generates RSA public/private key pairs with a particular modulus length in bits and public exponent, as specified in the **CKA_MODULUS_BITS** and **CKA_PUBLIC_EXPONENT** attributes of the template for the public key.

The mechanism contributes the CKA_CLASS, CKA_KEY_TYPE, CKA_MODULUS, and CKA_PUBLIC_EXPONENT attributes to the new public key. It contributes the CKA_CLASS and CKA_KEY_TYPE attributes to the new private key; it may also contribute some of the following attributes to the new private key: CKA_MODULUS, CKA_PUBLIC_EXPONENT, CKA_PRIVATE_EXPONENT, CKA_PRIME_1, CKA_PRIME_2, CKA_EXPONENT_1, CKA_EXPONENT_2, CKA_COEFFICIENT. Other attributes supported by the RSA public and private key types (specifically, the flags indicating which functions the keys support) may also be specified in the templates for the keys, or else are assigned default initial values. Unlike the CKM_RSA_PKCS_KEY_PAIR_GEN mechanism, this mechanism is guaranteed to generate *p* and *q* values, CKA_PRIME_1 and CKA_PRIME_2 respectively, that meet the strong primes requirement of X9.31.

For this mechanism, the *ulMinKeySize* and *ulMaxKeySize* fields of the **CK_MECHANISM_INFO** structure specify the supported range of RSA modulus sizes, in bits.

2.1.6 PKCS #1 v1.5 RSA

The PKCS #1 v1.5 RSA mechanism, denoted **CKM_RSA_PKCS**, is a multi-purpose mechanism based on the RSA public-key cryptosystem and the block formats initially defined in PKCS #1 v1.5. It supports single-part encryption and decryption; single-part signatures and verification with and without message recovery; key wrapping; and key unwrapping. This mechanism corresponds only to the part of PKCS #1 v1.5 that involves RSA; it does not compute a message digest or a DigestInfo encoding as specified for the md2withRSAEncryption and md5withRSAEncryption algorithms in PKCS #1 v1.5.

This mechanism does not have a parameter.

This mechanism can wrap and unwrap any secret key of appropriate length. Of course, a particular token may not be able to wrap/unwrap every appropriate-length secret key that it supports. For wrapping, the "input" to the encryption operation is the value of the **CKA_VALUE** attribute of the key that is wrapped; similarly for unwrapping. The mechanism does not wrap the key type or any other information about the key, except the key length; the application must convey these separately. In particular, the mechanism contributes only the **CKA_CLASS** and **CKA_VALUE** (and **CKA_VALUE_LEN**, if the key has it) attributes to the recovered key during unwrapping; other attributes must be specified in the template.

Constraints on key types and the length of the data are summarized in the following table. For encryption, decryption, signatures and signature verification, the input and output data may begin at the same location in memory. In the table, *k* is the length in bytes of the RSA modulus.

Table 4, PKCS #1 v1.5 RSA: Key And Data Length

Function	Key type	Input length	Output length	Comments
C_Encrypt ¹	RSA public key	≤ <i>k</i> -11	k	block type 02
C_Decrypt ¹	RSA private key	k	≤ <i>k</i> -11	block type 02
C_Sign ¹	RSA private key	≤ <i>k</i> -11	k	block type 01
C_SignRecover	RSA private key	≤ <i>k</i> -11	k	block type 01
C_Verify ¹	RSA public key	$\leq k-11, k^2$	N/A	block type 01
C_VerifyRecover	RSA public key	k	≤ <i>k</i> -11	block type 01
C_WrapKey	RSA public key	≤ <i>k</i> -11	k	block type 02
C_UnwrapKey	RSA private key	k	≤ <i>k</i> -11	block type 02

¹ Single-part operations only.

For this mechanism, the *ulMinKeySize* and *ulMaxKeySize* fields of the **CK_MECHANISM_INFO** structure specify the supported range of RSA modulus sizes, in bits.

2.1.7 PKCS #1 RSA OAEP mechanism parameters

CK_RSA_PKCS_MGF_TYPE; CK_RSA_PKCS_MGF_TYPE_PTR

CK_RSA_PKCS_MGF_TYPE is used to indicate the Message Generation Function (MGF) applied to a message block when formatting a message block for the PKCS #1 OAEP encryption scheme or the PKCS #1 PSS signature scheme. It is defined as follows:

The following MGFs are defined in PKCS #1. The following table lists the defined functions.

Table 5, PKCS #1 Mask Generation Functions

Source Identifier	Value
CKG_MGF1_SHA1	0x0000001UL
CKG_MGF1_SHA224	0x00000005UL
CKG_MGF1_SHA256	0x00000002UL
CKG_MGF1_SHA384	0x00000003UL
CKG_MGF1_SHA512	0x00000004UL

CK_RSA_PKCS_MGF_TYPE_PTR is a pointer to a CK_RSA_PKCS_MGF_TYPE.

◆ CK_RSA_PKCS_OAEP_SOURCE_TYPE; CK_RSA_PKCS_OAEP_SOURCE_TYPE_PTR

CK_RSA_PKCS_OAEP_SOURCE_TYPE is used to indicate the source of the encoding parameter when formatting a message block for the PKCS #1 OAEP encryption scheme. It is defined as follows:

The following encoding parameter sources are defined in PKCS #1. The following table lists the defined sources along with the corresponding data type for the *pSourceData* field in the **CK RSA PKCS OAEP PARAMS** structure defined below.

Table 6, PKCS #1 RSA OAEP: Encoding parameter sources

² Data length, signature length.

Source Identifier	Value	Data Type
CKZ_DATA_SPECIFIED	0x0000001UL	Array of CK_BYTE containing the value of the encoding parameter. If the parameter is empty, pSourceData must be NULL and ulSourceDataLen must be zero.

CK_RSA_PKCS_OAEP_SOURCE_TYPE_PTR is a pointer to a CK_RSA_PKCS_OAEP_SOURCE_TYPE.

CK_RSA_PKCS_OAEP_PARAMS; CK_RSA_PKCS_OAEP_PARAMS_PTR

CK_RSA_PKCS_OAEP_PARAMS is a structure that provides the parameters to the **CKM RSA PKCS OAEP** mechanism. The structure is defined as follows:

```
typedef struct CK_RSA_PKCS_OAEP_PARAMS {
    CK_MECHANISM_TYPE hashAlg;
    CK_RSA_PKCS_MGF_TYPE mgf;
    CK_RSA_PKCS_OAEP_SOURCE_TYPE source;
    CK_VOID_PTR pSourceData;
    CK_ULONG ulSourceDataLen;
} CK_RSA_PKCS_OAEP_PARAMS;
```

The fields of the structure have the following meanings:

hashAlg mechanism ID of the message digest algorithm used to calculate

the digest of the encoding parameter

mgf mask generation function to use on the encoded block

source of the encoding parameter

pSourceData data used as the input for the encoding parameter source

ulSourceDataLen length of the encoding parameter source input

CK RSA PKCS OAEP PARAMS PTR is a pointer to a CK RSA PKCS OAEP PARAMS.

2.1.8 PKCS #1 RSA OAEP

The PKCS #1 RSA OAEP mechanism, denoted **CKM_RSA_PKCS_OAEP**, is a multi-purpose mechanism based on the RSA public-key cryptosystem and the OAEP block format defined in PKCS #1. It supports single-part encryption and decryption; key wrapping; and key unwrapping.

It has a parameter, a **CK RSA PKCS OAEP PARAMS** structure.

This mechanism can wrap and unwrap any secret key of appropriate length. Of course, a particular token may not be able to wrap/unwrap every appropriate-length secret key that it supports. For wrapping, the "input" to the encryption operation is the value of the **CKA_VALUE** attribute of the key that is wrapped; similarly for unwrapping. The mechanism does not wrap the key type or any other information about the key, except the key length; the application must convey these separately. In particular, the mechanism contributes only the **CKA_CLASS** and **CKA_VALUE** (and **CKA_VALUE_LEN**, if the key has it) attributes to the recovered key during unwrapping; other attributes must be specified in the template.

Constraints on key types and the length of the data are summarized in the following table. For encryption and decryption, the input and output data may begin at the same location in memory. In the table, *k* is the length in bytes of the RSA modulus, and *hLen* is the output length of the message digest algorithm specified by the *hashAlg* field of the **CK RSA PKCS OAEP PARAMS** structure.

Table 7, PKCS #1 RSA OAEP: Key And Data Length

Function	Key type	Input length	Output length
C_Encrypt ¹	RSA public key	≤ k-2-2 hLen	k
C_Decrypt ¹	RSA private key	k	≤ <i>k</i> -2-2 <i>h</i> Len
C_WrapKey	RSA public key	≤ k-2-2 hLen	k
C_UnwrapKey	RSA private key	k	≤ k-2-2 hLen

¹ Single-part operations only.

For this mechanism, the *ulMinKeySize* and *ulMaxKeySize* fields of the **CK_MECHANISM_INFO** structure specify the supported range of RSA modulus sizes, in bits.

2.1.9 PKCS #1 RSA PSS mechanism parameters

◆ CK RSA PKCS PSS PARAMS; CK RSA PKCS PSS PARAMS PTR

CK_RSA_PKCS_PSS_PARAMS is a structure that provides the parameters to the **CKM RSA PKCS PSS** mechanism. The structure is defined as follows:

```
typedef struct CK_RSA_PKCS_PSS_PARAMS {
    CK_MECHANISM_TYPE hashAlg;
    CK_RSA_PKCS_MGF_TYPE mgf;
    CK_ULONG sLen;
} CK_RSA_PKCS_PSS_PARAMS;
```

The fields of the structure have the following meanings:

hashAlg

hash algorithm used in the PSS encoding; if the signature mechanism does not include message hashing, then this value must be the mechanism used by the application to generate the message hash; if the signature mechanism includes hashing, then this value must match the hash algorithm indicated by the signature mechanism

mqf

mask generation function to use on the encoded block

sLen

length, in bytes, of the salt value used in the PSS encoding; typical values are the length of the message hash and zero

CK RSA PKCS PSS PARAMS PTR is a pointer to a CK RSA PKCS PSS PARAMS.

2.1.10 PKCS #1 RSA PSS

The PKCS #1 RSA PSS mechanism, denoted **CKM_RSA_PKCS_PSS**, is a mechanism based on the RSA public-key cryptosystem and the PSS block format defined in PKCS #1. It supports single-part signature generation and verification without message recovery. This mechanism corresponds only to the part of PKCS #1 that involves block formatting and RSA, given a hash value; it does not compute a hash value on the message to be signed.

It has a parameter, a **CK_RSA_PKCS_PSS_PARAMS** structure. The *sLen* field must be less than or equal to k^* -2-hLen and hLen is the length of the input to the C_Sign or C_Verify function. k^* is the length in bytes of the RSA modulus, except if the length in bits of the RSA modulus is one more than a multiple of 8, in which case k^* is one less than the length in bytes of the RSA modulus.

Constraints on key types and the length of the data are summarized in the following table. In the table, k is the length in bytes of the RSA.

Table 8, PKCS #1 RSA PSS: Key And Data Length

Function	Key type	Input length	Output length
C_Sign ¹	RSA private key	hLen	k
C_Verify ¹	RSA public key	hLen, k	N/A

¹ Single-part operations only.

For this mechanism, the *ulMinKeySize* and *ulMaxKeySize* fields of the **CK_MECHANISM_INFO** structure specify the supported range of RSA modulus sizes, in bits.

2.1.11 ISO/IEC 9796 RSA

The ISO/IEC 9796 RSA mechanism, denoted **CKM_RSA_9796**, is a mechanism for single-part signatures and verification with and without message recovery based on the RSA public-key cryptosystem and the block formats defined in ISO/IEC 9796 and its annex A.

This mechanism processes only byte strings, whereas ISO/IEC 9796 operates on bit strings. Accordingly, the following transformations are performed:

- Data is converted between byte and bit string formats by interpreting the most-significant bit of the leading byte of the byte string as the leftmost bit of the bit string, and the least-significant bit of the trailing byte of the byte string as the rightmost bit of the bit string (this assumes the length in bits of the data is a multiple of 8).
- A signature is converted from a bit string to a byte string by padding the bit string on the left with 0 to
 7 zero bits so that the resulting length in bits is a multiple of 8, and converting the resulting bit string
 as above; it is converted from a byte string to a bit string by converting the byte string as above, and
 removing bits from the left so that the resulting length in bits is the same as that of the RSA modulus.

This mechanism does not have a parameter.

Constraints on key types and the length of input and output data are summarized in the following table. In the table, k is the length in bytes of the RSA modulus.

Table 9, ISO/IEC 9796 RSA: Key And Data Length

Function	Key type	Input length	Output length
C_Sign ¹	RSA private key	≤ <i>k</i> /2	k
C_SignRecover	RSA private key	≤ _ <i>k</i> /2 _	k
C_Verify ¹	RSA public key	$\leq \lfloor k/2 \rfloor, k^2$	N/A
C_VerifyRecover	RSA public key	k	≤ k /2

¹ Single-part operations only.

For this mechanism, the *ulMinKeySize* and *ulMaxKeySize* fields of the **CK_MECHANISM_INFO** structure specify the supported range of RSA modulus sizes, in bits.

2.1.12 X.509 (raw) RSA

The X.509 (raw) RSA mechanism, denoted **CKM_RSA_X_509**, is a multi-purpose mechanism based on the RSA public-key cryptosystem. It supports single-part encryption and decryption; single-part signatures and verification with and without message recovery; key wrapping; and key unwrapping. All these operations are based on so-called "raw" RSA, as assumed in X.509.

"Raw" RSA as defined here encrypts a byte string by converting it to an integer, most-significant byte first, applying "raw" RSA exponentiation, and converting the result to a byte string, most-significant byte first. The input string, considered as an integer, must be less than the modulus; the output string is also less than the modulus.

² Data length, signature length.

² Data length, signature length.

This mechanism does not have a parameter.

This mechanism can wrap and unwrap any secret key of appropriate length. Of course, a particular token may not be able to wrap/unwrap every appropriate-length secret key that it supports. For wrapping, the "input" to the encryption operation is the value of the CKA_VALUE attribute of the key that is wrapped; similarly for unwrapping. The mechanism does not wrap the key type, key length, or any other information about the key; the application must convey these separately, and supply them when unwrapping the key.

Unfortunately, X.509 does not specify how to perform padding for RSA encryption. For this mechanism, padding should be performed by prepending plaintext data with 0-valued bytes. In effect, to encrypt the sequence of plaintext bytes b_1 b_2 ... b_n ($n \le k$). Cryptoki forms $P=2^{n-1}b_1+2^{n-2}b_2+...+b_n$. This number must be less than the RSA modulus. The k-byte ciphertext (k is the length in bytes of the RSA modulus) is produced by raising P to the RSA public exponent modulo the RSA modulus. Decryption of a k-byte ciphertext C is accomplished by raising C to the RSA private exponent modulo the RSA modulus, and returning the resulting value as a sequence of exactly k bytes. If the resulting plaintext is to be used to produce an unwrapped key, then however many bytes are specified in the template for the length of the key are taken from the end of this sequence of bytes.

Technically, the above procedures may differ very slightly from certain details of what is specified in X.509.

Executing cryptographic operations using this mechanism can result in the error returns CKR DATA INVALID (if plaintext is supplied which has the same length as the RSA modulus and is numerically at least as large as the modulus) and CKR ENCRYPTED DATA INVALID (if ciphertext is supplied which has the same length as the RSA modulus and is numerically at least as large as the modulus).

Constraints on key types and the length of input and output data are summarized in the following table. In the table, *k* is the length in bytes of the RSA modulus.

Function	Key type	Input length	Output length
C_Encrypt ¹	RSA public key	≤ k	k
C_Decrypt ¹	RSA private key	k	k
C_Sign ¹	RSA private key	≤ k	k

RSA private key

Table 10, X.509 (Raw) RSA: Key And Data Length

C_SignRecover	RSA private key	≤ k	k
C_Verify ¹	RSA public key	$\leq k, k^2$	N/A
C_VerifyRecover	RSA public key	k	k
C_WrapKey	RSA public key	≤ k	k

C_UnwrapKey 1 Single-part operations only.

For this mechanism, the ulMinKeySize and ulMaxKeySize fields of the CK MECHANISM INFO structure specify the supported range of RSA modulus sizes, in bits.

 $\leq k$ (specified in template)

k

This mechanism is intended for compatibility with applications that do not follow the PKCS #1 or ISO/IEC 9796 block formats.

2.1.13 ANSI X9.31 RSA

The ANSI X9.31 RSA mechanism, denoted CKM RSA X9 31, is a mechanism for single-part signatures and verification without message recovery based on the RSA public-key cryptosystem and the block formats defined in ANSI X9.31.

This mechanism applies the header and padding fields of the hash encapsulation. The trailer field must be applied by the application.

² Data length, signature length.

This mechanism processes only byte strings, whereas ANSI X9.31 operates on bit strings. Accordingly, the following transformations are performed:

- Data is converted between byte and bit string formats by interpreting the most-significant bit of the leading byte of the byte string as the leftmost bit of the bit string, and the least-significant bit of the trailing byte of the byte string as the rightmost bit of the bit string (this assumes the length in bits of the data is a multiple of 8).
- A signature is converted from a bit string to a byte string by padding the bit string on the left with 0 to
 7 zero bits so that the resulting length in bits is a multiple of 8, and converting the resulting bit string
 as above; it is converted from a byte string to a bit string by converting the byte string as above, and
 removing bits from the left so that the resulting length in bits is the same as that of the RSA modulus.

This mechanism does not have a parameter.

Constraints on key types and the length of input and output data are summarized in the following table. In the table, *k* is the length in bytes of the RSA modulus. For all operations, the *k* value must be at least 128 and a multiple of 32 as specified in ANSI X9.31.

Table 11.	, ANSI X9.31	RSA: Key	And Data	Length

Function	Key type	Input length	Output length	
C_Sign ¹	RSA private key	≤ <i>k</i> -2	k	
C_Verify ¹	RSA public key	\leq k -2, k ²	N/A	

¹ Single-part operations only.

For this mechanism, the *ulMinKeySize* and *ulMaxKeySize* fields of the **CK_MECHANISM_INFO** structure specify the supported range of RSA modulus sizes, in bits.

2.1.14 PKCS #1 v1.5 RSA signature with MD2, MD5, SHA-1, SHA-256, SHA-384, SHA-512, RIPE-MD 128 or RIPE-MD 160

The PKCS #1 v1.5 RSA signature with MD2 mechanism, denoted **CKM_MD2_RSA_PKCS**, performs single- and multiple-part digital signatures and verification operations without message recovery. The operations performed are as described initially in PKCS #1 v1.5 with the object identifier md2WithRSAEncryption, and as in the scheme RSASSA-PKCS1-v1_5 in the current version of PKCS #1, where the underlying hash function is MD2.

Similarly, the PKCS #1 v1.5 RSA signature with MD5 mechanism, denoted **CKM_MD5_RSA_PKCS**, performs the same operations described in PKCS #1 with the object identifier md5WithRSAEncryption. The PKCS #1 v1.5 RSA signature with SHA-1 mechanism, denoted **CKM_SHA1_RSA_PKCS**, performs the same operations, except that it uses the hash function SHA-1 with object identifier sha1WithRSAEncryption.

Likewise, the PKCS #1 v1.5 RSA signature with SHA-256, SHA-384, and SHA-512 mechanisms, denoted CKM_SHA256_RSA_PKCS, CKM_SHA384_RSA_PKCS, and CKM_SHA512_RSA_PKCS respectively, perform the same operations using the SHA-256, SHA-384 and SHA-512 hash functions with the object identifiers sha256WithRSAEncryption, sha384WithRSAEncryption and sha512WithRSAEncryption respectively.

The PKCS #1 v1.5 RSA signature with RIPEMD-128 or RIPEMD-160, denoted **CKM_RIPEMD128_RSA_PKCS** and **CKM_RIPEMD160_RSA_PKCS** respectively, perform the same operations using the RIPE-MD 128 and RIPE-MD 160 hash functions.

None of these mechanisms has a parameter.

Constraints on key types and the length of the data for these mechanisms are summarized in the following table. In the table, k is the length in bytes of the RSA modulus. For the PKCS #1 v1.5 RSA signature with MD2 and PKCS #1 v1.5 RSA signature with MD5 mechanisms, k must be at least 27; for the PKCS #1 v1.5 RSA signature with SHA-1 mechanism, k must be at least 31, and so on for other underlying hash functions, where the minimum is always 11 bytes more than the length of the hash value.

² Data length, signature length.

Table 12, PKCS #1 v1.5 RSA Signatures with Various Hash Functions: Key And Data Length

Function	Key type	Input length	Output length	Comments
C_Sign	RSA private key	any	k	block type 01
C_Verify	RSA public key	any, <i>k</i> ²	N/A	block type 01

² Data length, signature length.

For these mechanisms, the *ulMinKeySize* and *ulMaxKeySize* fields of the **CK_MECHANISM_INFO** structure specify the supported range of RSA modulus sizes, in bits.

2.1.15 PKCS #1 v1.5 RSA signature with SHA-224

The PKCS #1 v1.5 RSA signature with SHA-224 mechanism, denoted **CKM_SHA224_RSA_PKCS**, performs similarly as the other **CKM_SHAX_RSA_PKCS** mechanisms but uses the SHA-224 hash function.

2.1.16 PKCS #1 RSA PSS signature with SHA-224

The PKCS #1 RSA PSS signature with SHA-224 mechanism, denoted **CKM_SHA224_RSA_PKCS_PSS**, performs similarly as the other **CKM_SHAX_RSA_PSS** mechanisms but uses the SHA-224 hash function.

2.1.17 PKCS #1 RSA PSS signature with SHA-1, SHA-256, SHA-384 or SHA-512

The PKCS #1 RSA PSS signature with SHA-1 mechanism, denoted **CKM_SHA1_RSA_PKCS_PSS**, performs single- and multiple-part digital signatures and verification operations without message recovery. The operations performed are as described in PKCS #1 with the object identifier id-RSASSA-PSS, i.e., as in the scheme RSASSA-PSS in PKCS #1 where the underlying hash function is SHA-1.

The PKCS #1 RSA PSS signature with SHA-256, SHA-384, and SHA-512 mechanisms, denoted CKM_SHA256_RSA_PKCS_PSS, CKM_SHA384_RSA_PKCS_PSS, and CKM_SHA512_RSA_PKCS_PSS respectively, perform the same operations using the SHA-256, SHA-384 and SHA-512 hash functions.

The mechanisms have a parameter, a $CK_RSA_PKCS_PSS_PARAMS$ structure. The *sLen* field must be less than or equal to k^* -2-*hLen* where *hLen* is the length in bytes of the hash value. k^* is the length in bytes of the RSA modulus, except if the length in bits of the RSA modulus is one more than a multiple of 8, in which case k^* is one less than the length in bytes of the RSA modulus.

Constraints on key types and the length of the data are summarized in the following table. In the table, *k* is the length in bytes of the RSA modulus.

Table 13, PKCS #1 RSA PSS Signatures with Various Hash Functions: Key And Data Length

Function	Key type	Input length	Output length
C_Sign	RSA private key	any	k
C_Verify	RSA public key	any, <i>k</i> ²	N/A

² Data length, signature length.

For this mechanism, the *ulMinKeySize* and *ulMaxKeySize* fields of the **CK_MECHANISM_INFO** structure specify the supported range of RSA modulus sizes, in bits.

2.1.18 ANSI X9.31 RSA signature with SHA-1

The ANSI X9.31 RSA signature with SHA-1 mechanism, denoted **CKM_SHA1_RSA_X9_31**, performs single- and multiple-part digital signatures and verification operations without message recovery. The operations performed are as described in ANSI X9.31.

This mechanism does not have a parameter.

Constraints on key types and the length of the data for these mechanisms are summarized in the following table. In the table, *k* is the length in bytes of the RSA modulus. For all operations, the *k* value must be at least 128 and a multiple of 32 as specified in ANSI X9.31.

Table 14, ANSI X9.31 RSA Signatures with SHA-1: Key And Data Length

Function	Key type	Input length	Output length
C_Sign	RSA private key	any	k
C_Verify	RSA public key	any, <i>k</i> ²	N/A

² Data length, signature length.

For these mechanisms, the *ulMinKeySize* and *ulMaxKeySize* fields of the **CK_MECHANISM_INFO** structure specify the supported range of RSA modulus sizes, in bits.

2.1.19 TPM 1.1b and TPM 1.2 PKCS #1 v1.5 RSA

The TPM 1.1b and TPM 1.2 PKCS #1 v1.5 RSA mechanism, denoted **CKM_RSA_PKCS_TPM_1_1**, is a multi-use mechanism based on the RSA public-key cryptosystem and the block formats initially defined in PKCS #1 v1.5, with additional formatting rules defined in TCPA TPM Specification Version 1.1b. Additional formatting rules remained the same in TCG TPM Specification 1.2 The mechanism supports single-part encryption and decryption; key wrapping; and key unwrapping.

This mechanism does not have a parameter. It differs from the standard PKCS#1 v1.5 RSA encryption mechanism in that the plaintext is wrapped in a TCPA_BOUND_DATA (TPM_BOUND_DATA for TPM 1.2) structure before being submitted to the PKCS#1 v1.5 encryption process. On encryption, the version field of the TCPA_BOUND_DATA (TPM_BOUND_DATA for TPM 1.2) structure must contain 0x01, 0x01, 0x00, 0x00. On decryption, any structure of the form 0x01, 0x01, 0xXX, 0xYY may be accepted.

This mechanism can wrap and unwrap any secret key of appropriate length. Of course, a particular token may not be able to wrap/unwrap every appropriate-length secret key that it supports. For wrapping, the "input" to the encryption operation is the value of the **CKA_VALUE** attribute of the key that is wrapped; similarly for unwrapping. The mechanism does not wrap the key type or any other information about the key, except the key length; the application must convey these separately. In particular, the mechanism contributes only the **CKA_CLASS** and **CKA_VALUE** (and **CKA_VALUE_LEN**, if the key has it) attributes to the recovered key during unwrapping; other attributes must be specified in the template.

Constraints on key types and the length of the data are summarized in the following table. For encryption and decryption, the input and output data may begin at the same location in memory. In the table, k is the length in bytes of the RSA modulus.

Table 15, TPM 1.1b and TPM 1.2 PKCS #1 v1.5 RSA: Key And Data Length

Function	Key type	Input length	Output length	
C_Encrypt ¹	RSA public key	≤ <i>k</i> -11-5	k	
C_Decrypt ¹	RSA private key	k	≤ <i>k</i> -11-5	
C_WrapKey	RSA public key	≤ <i>k</i> -11-5	k	
C_UnwrapKey	RSA private key	k	≤ <i>k</i> -11-5	

¹ Single-part operations only.

For this mechanism, the *ulMinKeySize* and *ulMaxKeySize* fields of the **CK_MECHANISM_INFO** structure specify the supported range of RSA modulus sizes, in bits.

2.1.20 TPM 1.1b and TPM 1.2 PKCS #1 RSA OAEP

The TPM 1.1b and TPM 1.2 PKCS #1 RSA OAEP mechanism, denoted **CKM_RSA_PKCS_OAEP_TPM_1_1**, is a multi-purpose mechanism based on the RSA public-key cryptosystem and the OAEP block format defined in PKCS #1, with additional formatting defined in TCPA

TPM Specification Version 1.1b. Additional formatting rules remained the same in TCG TPM Specification 1.2. The mechanism supports single-part encryption and decryption; key wrapping; and key unwrapping.

This mechanism does not have a parameter. It differs from the standard PKCS#1 OAEP RSA encryption mechanism in that the plaintext is wrapped in a TCPA_BOUND_DATA (TPM_BOUND_DATA for TPM 1.2) structure before being submitted to the encryption process and that all of the values of the parameters that are passed to a standard CKM_RSA_PKCS_OAEP operation are fixed. On encryption, the version field of the TCPA_BOUND_DATA (TPM_BOUND_DATA for TPM 1.2) structure must contain 0x01, 0x01, 0x00, 0x00. On decryption, any structure of the form 0x01, 0x01, 0xXX, 0xYY may be accepted.

This mechanism can wrap and unwrap any secret key of appropriate length. Of course, a particular token may not be able to wrap/unwrap every appropriate-length secret key that it supports. For wrapping, the "input" to the encryption operation is the value of the **CKA_VALUE** attribute of the key that is wrapped; similarly for unwrapping. The mechanism does not wrap the key type or any other information about the key, except the key length; the application must convey these separately. In particular, the mechanism contributes only the **CKA_CLASS** and **CKA_VALUE** (and **CKA_VALUE_LEN**, if the key has it) attributes to the recovered key during unwrapping; other attributes must be specified in the template.

Constraints on key types and the length of the data are summarized in the following table. For encryption and decryption, the input and output data may begin at the same location in memory. In the table, k is the length in bytes of the RSA modulus.

Table 16, TPM 1.1b and TPM 1.2 PKCS #1 RSA OAEP: K	ey And Data Length
--	--------------------

Function	Key type	Input length	Output length	
C_Encrypt ¹	RSA public key	≤ <i>k</i> -2-40-5	k	
C_Decrypt ¹	RSA private key	k	≤ <i>k</i> -2-40-5	
C_WrapKey	RSA public key	≤ <i>k</i> -2-40-5	k	
C_UnwrapKey	RSA private key	k	≤ <i>k</i> -2-40-5	

¹ Single-part operations only.

For this mechanism, the *ulMinKeySize* and *ulMaxKeySize* fields of the **CK_MECHANISM_INFO** structure specify the supported range of RSA modulus sizes, in bits.

2.1.21 RSA AES KEY WRAP

The RSA AES key wrap mechanism, denoted **CKM_RSA_AES_KEY_WRAP**, is a mechanism based on the RSA public-key cryptosystem and the AES key wrap mechanism. It supports single-part key wrapping; and key unwrapping.

It has a parameter, a CK RSA AES KEY WRAP PARAMS structure.

The mechanism can wrap and unwrap a target asymmetric key of any length and type using an RSA key.

- A temporary AES key is used for wrapping the target key using CKM_AES_KEY_WRAP_PAD mechanism.
- The temporary AES key is wrapped with the wrapping RSA key using CKM_RSA_PKCS_OAEP mechanism.

For wrapping, the mechanism -

- Generates temporary random AES key of *ulAESKeyBits* length. This key is not accessible to the user no handle is returned.
- Wraps the AES key with the wrapping RSA key using CKM_RSA_PKCS_OAEP with parameters of OAEPParams.

- Wraps the target key with the temporary AES key using CKM_AES_KEY_WRAP_PAD (RFC5649).
- Zeroizes the temporary AES key
- Concatenates two wrapped keys and outputs the concatenated blob.

The recommended format for an asymmetric target key being wrapped is as a PKCS8 PrivateKeyInfo

The use of Attributes in the PrivateKeyInfo structure is OPTIONAL. In case of conflicts between the object attribute template, and Attributes in the PrivateKeyInfo structure, an error should be thrown

For unwrapping, the mechanism -

- Splits the input into two parts. The first is the wrapped AES key, and the second is the wrapped target key. The length of the first part is equal to the length of the unwrapping RSA key.
- Un-wraps the temporary AES key from the first part with the private RSA key using **CKM_RSA_PKCS_OAEP** with parameters of *OAEPParams*.
- Un-wraps the target key from the second part with the temporary AES key using CKM AES KEY WRAP PAD (RFC5649).
- Zeroizes the temporary AES key.
- Returns the handle to the newly unwrapped target key.

Table 17, CKM_RSA_AES_KEY_WRAP Mechanisms vs. Functions

	Functions						
Mechanism	Encrypt & Decrypt	Sign & Verify	SR & VR ¹	Digest	Gen. Key/ Key Pair	Wrap & Unwrap	Derive
CKM_RSA_AES_KEY_WRAP						√	
¹ SR = SignRecover, VR = VerifyRecover		•	•		•	•	

2.1.22 RSA AES KEY WRAP mechanism parameters

◆ CK RSA AES KEY WRAP PARAMS; CK RSA AES KEY WRAP PARAMS PTR

CK_RSA_AES_KEY_WRAP_PARAMS is a structure that provides the parameters to the **CKM_RSA_AES_KEY_WRAP** mechanism. It is defined as follows:

The fields of the structure have the following meanings:

ulAESKeyBits length of the temporary AES key in bits. Can be only 128, 192 or 256.

pOAEPParams pointer to the parameters of the temporary AES key wrapping. See also the description of PKCS #1 RSA OAEP mechanism parameters.

CK_RSA_AES_KEY_WRAP_PARAMS_PTR is a pointer to a CK_RSA_AES_KEY_WRAP_PARAMS.

2.1.23 FIPS 186-4

When CKM_RSA_PKCS is operated in FIPS mode, the length of the modulus SHALL only be 1024, 2048, or 3072 bits.

2.2 DSA

Table 18, DSA Mechanisms vs. Functions

				Func	tions		
Mechanism	Encrypt & Decrypt	Sign & Verif y	SR & VR ¹	Digest	Gen. Key/ Key Pair	Wrap & Unwrap	Derive
CKM_DSA_KEY_PAIR_GEN					✓		
CKM_DSA_PARAMETER_GEN					✓		
CKM_DSA_ PROBABALISTICP <u>ROBAALISTIC</u> _PARAMETER_ GEN					√		
CKM_DSA_SHAWE_TAYLOR_ PARAMETER_GEN					√		
CKM_DSA_FIPS_G_GEN					✓		
CKM_DSA		√2					
CKM_DSA_SHA1		✓					
CKM_DSA_SHA224		✓					
CKM_DSA_SHA256		✓					
CKM_DSA_SHA384		✓					
CKM_DSA_SHA512		✓					

2.2.1 Definitions

This section defines the key type "CKK_DSA" for type CK_KEY_TYPE as used in the CKA_KEY_TYPE attribute of DSA key objects.

Mechanisms:

CKM_DSA_KEY_PAIR_GEN

CKM DSA

CKM_DSA_SHA1

CKM DSA SHA224

CKM_DSA_SHA256

CKM_DSA_SHA384

CKM DSA SHA512

CKM_DSA_PARAMETER_GEN

CKM_DSA_PROBABLISTIC_PARAMETER_GEN

CKM_DSA_SHAWE_TAYLOR_PARAMETER_GEN

CKM DSA FIPS G GEN

CK DSA PARAMETER GEN PARAM

CK_DSA_PARAMETER_GEN_PARAM is a structure which provides and returns parameters for the NIST FIPS 186-4 parameter generating algorithms.

CK DSA PARAMETER GEN PARAM PTR is a pointer to a CK DSA PARAMETER GEN PARAM.

The fields of the structure have the following meanings:

hash Mechanism value for the base hash used in PQG generation, Valid

values are CKM_SHA1SHA_1, CKM_SHA224, CKM_SHA256,

CKM_SHA384, CKM_SHA512.

pSeed Seed value used to generate PQ and G. This value is returned by

CKM_DSA_PROBABLISTIC_PARAMETER_GEN,

CKM_DSA_SHAWE_TAYLOR_PARAMETER_GEN, and passed into

CKM_DSA_FIPS_G_GEN.

ulSeedLen Length of seed value.

ullndex Index value for generating G. Input for CKM_DSA_FIPS_G_GEN.

Ignored by

CKM_DSA_PROBABALISTICPROBAALISTIC_PARAMETER_GEN and

CKM_DSA_SHAWE_TAYLOR_PARAMETER_GEN.

2.2.2 DSA public key objects

DSA public key objects (object class **CKO_PUBLIC_KEY**, key type **CKK_DSA**) hold DSA public keys. The following table defines the DSA public key object attributes, in addition to the common attributes defined for this object class:

Table 19, DSA Public Key Object Attributes

Attribute	Data type	Meaning
CKA_PRIME ^{1,3}	Big integer	Prime <i>p</i> (512 to 3072 bits, in steps of 64 bits)
CKA_SUBPRIME ^{1,3}	Big integer	Subprime <i>q</i> (160, 224 bits, or 256 bits)
CKA_BASE ^{1,3}	Big integer	Base g
CKA_VALUE ^{1,4}	Big integer	Public value y

⁻ Refer to [PKCS #11-Base] table 10 for footnotes

The **CKA_PRIME**, **CKA_SUBPRIME** and **CKA_BASE** attribute values are collectively the "DSA domain parameters". See FIPS PUB 186-4 for more information on DSA keys.

The following is a sample template for creating a DSA public key object:

```
{CKA_KEY_TYPE, &keyType, sizeof(keyType)},
{CKA_TOKEN, &true, sizeof(true)},
{CKA_LABEL, label, sizeof(label)-1},
{CKA_PRIME, prime, sizeof(prime)},
{CKA_SUBPRIME, subprime, sizeof(subprime)},
{CKA_BASE, base, sizeof(base)},
{CKA_VALUE, value, sizeof(value)}
};
```

2.2.3 DSA Key Restrictions

FIPS PUB 186-4 specifies permitted combinations of prime and sub-prime lengths. They are:

Prime: 1024 bits, Subprime: 160
Prime: 2048 bits, Subprime: 224
Prime: 2048 bits, Subprime: 256
Prime: 3072 bits, Subprime: 256

Earlier versions of FIPS 186 permitted smaller prime lengths, and those are included here for backwards compatibility. An implementation that is compliant to FIPS 186-4 does not permit the use of primes of any length less than 1024 bits.

2.2.4 DSA private key objects

DSA private key objects (object class **CKO_PRIVATE_KEY**, key type **CKK_DSA**) hold DSA private keys. The following table defines the DSA private key object attributes, in addition to the common attributes defined for this object class:

Table 20, DSA Private Key Object Attributes

Attribute	Data type	Meaning
CKA_PRIME ^{1,4,6}	Big integer	Prime <i>p</i> (512 to 1024 bits, in steps of 64 bits)
CKA_SUBPRIME ^{1,4,6}	Big integer	Subprime <i>q</i> (160 bits, 224 bits, or 256 bits)
CKA_BASE ^{1,4,6}	Big integer	Base g
CKA_VALUE ^{1,4,6,7}	Big integer	Private value x

⁻ Refer to [PKCS #11-Base] table 10 for footnotes

The **CKA_PRIME**, **CKA_SUBPRIME** and **CKA_BASE** attribute values are collectively the "DSA domain parameters". See FIPS PUB 186-4 for more information on DSA keys.

Note that when generating a DSA private key, the DSA domain parameters are *not* specified in the key's template. This is because DSA private keys are only generated as part of a DSA key *pair*, and the DSA domain parameters for the pair are specified in the template for the DSA public key.

The following is a sample template for creating a DSA private key object:

```
CK_OBJECT_CLASS class = CKO_PRIVATE_KEY;
CK_KEY_TYPE keyType = CKK_DSA;
CK_UTF8CHAR label[] = "A DSA private key object";
CK_BYTE subject[] = {...};
CK_BYTE id[] = {123};
CK_BYTE prime[] = {...};
CK_BYTE subprime[] = {...};
CK_BYTE subprime[] = {...};
CK_BYTE base[] = {...};
```

```
CK_BBOOL true = CK_TRUE;
CK_ATTRIBUTE template[] = {
    {CKA_CLASS, &class, sizeof(class)},
    {CKA_KEY_TYPE, &keyType, sizeof(keyType)},
    {CKA_TOKEN, &true, sizeof(true)},
    {CKA_LABEL, label, sizeof(label)-1},
    {CKA_SUBJECT, subject, sizeof(subject)},
    {CKA_ID, id, sizeof(id)},
    {CKA_SENSITIVE, &true, sizeof(true)},
    {CKA_SIGN, &true, sizeof(true)},
    {CKA_PRIME, prime, sizeof(prime)},
    {CKA_SUBPRIME, subprime, sizeof(subprime)},
    {CKA_BASE, base, sizeof(base)},
    {CKA_VALUE, value, sizeof(value)}
};
```

2.2.5 DSA domain parameter objects

DSA domain parameter objects (object class **CKO_DOMAIN_PARAMETERS**, key type **CKK_DSA**) hold DSA domain parameters. The following table defines the DSA domain parameter object attributes, in addition to the common attributes defined for this object class:

Table 21, DSA Domain Parameter Object Attributes

Attribute	Data type	Meaning
CKA_PRIME ^{1,4}	Big integer	Prime <i>p</i> (512 to 1024 bits, in steps of 64 bits)
CKA_SUBPRIME ^{1,4}	Big integer	Subprime q (160 bits, 224 bits, or 256 bits)
CKA_BASE ^{1,4}	Big integer	Base g
CKA_PRIME_BITS ^{2,3}	CK_ULONG	Length of the prime value.

⁻ Refer to [PKCS #11-Base] table 10 for footnotes

The **CKA_PRIME**, **CKA_SUBPRIME** and **CKA_BASE** attribute values are collectively the "DSA domain parameters". See FIPS PUB 186-4 for more information on DSA domain parameters.

To ensure backwards compatibility, if **CKA_SUBPRIME_BITS** is not specified for a call to **C_GenerateKey**, it takes on a default based on the value of **CKA_PRIME_BITS** as follows:

- If CKA_PRIME_BITS is less than or equal to 1024 then CKA_SUBPRIME_BITS shall be 160 bits
- If CKA PRIME BITS equals 2048 then CKA SUBPRIME BITS shall be 224 bits
- If CKA PRIME BITS equals 3072 then CKA SUBPRIME BITS shall be 256 bits

The following is a sample template for creating a DSA domain parameter object:

```
CK_OBJECT_CLASS class = CKO_DOMAIN_PARAMETERS;
CK_KEY_TYPE keyType = CKK_DSA;
CK_UTF8CHAR label[] = "A DSA domain parameter object";
CK_BYTE prime[] = {...};
CK_BYTE subprime[] = {...};
CK_BYTE base[] = {...};
CK_BBOOL true = CK_TRUE;
CK_ATTRIBUTE template[] = {
    {CKA_CLASS, &class, sizeof(class)},
    {CKA_KEY_TYPE, &keyType, sizeof(keyType)},
```

```
{CKA_TOKEN, &true, sizeof(true)},
{CKA_LABEL, label, sizeof(label)-1},
{CKA_PRIME, prime, sizeof(prime)},
{CKA_SUBPRIME, subprime, sizeof(subprime)},
{CKA_BASE, base, sizeof(base)},
};
```

2.2.6 DSA key pair generation

The DSA key pair generation mechanism, denoted **CKM_DSA_KEY_PAIR_GEN**, is a key pair generation mechanism based on the Digital Signature Algorithm defined in FIPS PUB 186-2.

This mechanism does not have a parameter.

The mechanism generates DSA public/private key pairs with a particular prime, subprime and base, as specified in the **CKA_PRIME**, **CKA_SUBPRIME**, and **CKA_BASE** attributes of the template for the public key.

The mechanism contributes the CKA_CLASS, CKA_KEY_TYPE, and CKA_VALUE attributes to the new public key and the CKA_CLASS, CKA_KEY_TYPE, CKA_PRIME, CKA_SUBPRIME, CKA_BASE, and CKA_VALUE attributes to the new private key. Other attributes supported by the DSA public and private key types (specifically, the flags indicating which functions the keys support) may also be specified in the templates for the keys, or else are assigned default initial values.

For this mechanism, the *ulMinKeySize* and *ulMaxKeySize* fields of the **CK_MECHANISM_INFO** structure specify the supported range of DSA prime sizes, in bits.

2.2.7 DSA domain parameter generation

The DSA domain parameter generation mechanism, denoted **CKM_DSA_PARAMETER_GEN**, is a domain parameter generation mechanism based on the Digital Signature Algorithm defined in FIPS PUB 186-2.

This mechanism does not have a parameter.

The mechanism generates DSA domain parameters with a particular prime length in bits, as specified in the **CKA_PRIME_BITS** attribute of the template.

The mechanism contributes the CKA_CLASS, CKA_KEY_TYPE, CKA_PRIME, CKA_SUBPRIME, CKA_BASE and CKA_PRIME_BITS attributes to the new object. Other attributes supported by the DSA domain parameter types may also be specified in the template, or else are assigned default initial values.

For this mechanism, the *ulMinKeySize* and *ulMaxKeySize* fields of the **CK_MECHANISM_INFO** structure specify the supported range of DSA prime sizes, in bits.

2.2.8 DSA probabilistic domain parameter generation

The DSA probabilistic domain parameter generation mechanism, denoted

CKM_DSA_PROBABLISTIC_PARAMETER_GEN, is a domain parameter generation mechanism based on the Digital Signature Algorithm defined in FIPS PUB 186-4, section Appendix A.1.1 Generation and Validation of Probable Primes..

This mechanism takes a **CK_DSA_PARAMETER_GEN_PARAM** which supplies the base hash and returns the seed (pSeed) and the length (ulSeedLen).

The mechanism generates DSA the prime and subprime domain parameters with a particular prime length in bits, as specified in the **CKA_PRIME_BITS** attribute of the template and the subprime length as specified in the **CKA_SUBPRIME_BITS** attribute of the template.

The mechanism contributes the CKA_CLASS, CKA_KEY_TYPE, CKA_PRIME, CKA_SUBPRIME, CKA_PRIME_BITS, and CKA_SUBPRIME_BITS attributes to the new object. CKA_BASE is not set by this call. Other attributes supported by the DSA domain parameter types may also be specified in the template, or else are assigned default initial values.

For this mechanism, the *ulMinKeySize* and *ulMaxKeySize* fields of the **CK_MECHANISM_INFO** structure specify the supported range of DSA prime sizes, in bits.

2.2.9 DSA Shawe-Taylor domain parameter generation

The DSA Shawe-Taylor domain parameter generation mechanism, denoted **CKM_DSA_SHAWE_TAYLOR_PARAMETER_GEN**, is a domain parameter generation mechanism based on the Digital Signature Algorithm defined in FIPS PUB 186-4, section Appendix A.1.2 Construction and Validation of Provable Primes p and q.

This mechanism takes a **CK_DSA_PARAMETER_GEN_PARAM** which supplies the base hash and returns the seed (pSeed) and the length (ulSeedLen).

The mechanism generates DSA the prime and subprime domain parameters with a particular prime length in bits, as specified in the CKA_PRIME_BITS attribute of the template and the subprime length as specified in the **CKA_SUBPRIME_BITS** attribute of the template.

The mechanism contributes the CKA_CLASS, CKA_KEY_TYPE, CKA_PRIME, CKA_SUBPRIME, CKA_PRIME_BITS, and CKA_SUBPRIME_BITS attributes to the new object. CKA_BASE is not set by this call. Other attributes supported by the DSA domain parameter types may also be specified in the template, or else are assigned default initial values.

For this mechanism, the *ulMinKeySize* and *ulMaxKeySize* fields of the **CK_MECHANISM_INFO** structure specify the supported range of DSA prime sizes, in bits.

2.2.10 DSA base domain parameter generation

The DSA base domain parameter generation mechanism, denoted **CKM_DSA_FIPS_G_GEN**, is a base parameter generation mechanism based on the Digital Signature Algorithm defined in FIPS PUB 186-4, section Appendix A.2 Generation of Generator G.

This mechanism takes a **CK_DSA_PARAMETER_GEN_PARAM** which supplies the base hash the seed (pSeed) and the length (ulSeedLen) and the index value.

The mechanism generates the DSA base with the domain parameter specified in the **CKA_PRIME** and **CKA_SUBPRIME** attributes of the template.

The mechanism contributes the **CKA_CLASS**, **CKA_KEY_TYPE**, and **CKA_BASE** attributes to the new object. Other attributes supported by the DSA domain parameter types may also be specified in the template, or else are assigned default initial values.

For this mechanism, the *ulMinKeySize* and *ulMaxKeySize* fields of the **CK_MECHANISM_INFO** structure specify the supported range of DSA prime sizes, in bits.

2.2.11 DSA without hashing

The DSA without hashing mechanism, denoted **CKM_DSA**, is a mechanism for single-part signatures and verification based on the Digital Signature Algorithm defined in FIPS PUB 186-2. (This mechanism corresponds only to the part of DSA that processes the 20-byte hash value; it does not compute the hash value.)

For the purposes of this mechanism, a DSA signature is a 40-byte string, corresponding to the concatenation of the DSA values *r* and *s*, each represented most-significant byte first.

It does not have a parameter.

Constraints on key types and the length of data are summarized in the following table:

Table 22, DSA: Key And Data Length

Function	Key type	Input length	Output length
C_Sign ¹	DSA private key	20, 28, 32, 48, or 64 bits	2*length of subprime
C_Verify ¹	DSA public key	(20, 28, 32, 48, or 64 bits), (2*length of subprime) ²	N/A

¹ Single-part operations only.

For this mechanism, the *ulMinKeySize* and *ulMaxKeySize* fields of the **CK_MECHANISM_INFO** structure specify the supported range of DSA prime sizes, in bits.

2.2.12 DSA with SHA-1

The DSA with SHA-1 mechanism, denoted **CKM_DSA_SHA1**, is a mechanism for single- and multiple-part signatures and verification based on the Digital Signature Algorithm defined in FIPS PUB 186-2. This mechanism computes the entire DSA specification, including the hashing with SHA-1.

For the purposes of this mechanism, a DSA signature is a 40-byte string, corresponding to the concatenation of the DSA values *r* and *s*, each represented most-significant byte first.

This mechanism does not have a parameter.

Constraints on key types and the length of data are summarized in the following table:

Table 23, DSA with SHA-1: Key And Data Length

Function	Key type	Input length	Output length
C_Sign	DSA private key	any	2*subprime length
C_Verify	DSA public key	any, 2*subprime length²	N/A

² Data length, signature length.

For this mechanism, the *ulMinKeySize* and *ulMaxKeySize* fields of the **CK_MECHANISM_INFO** structure specify the supported range of DSA prime sizes, in bits.

2.2.13 FIPS 186-4

When CKM_DSA is operated in FIPS mode, only the following bit lengths of p and q, represented by L and N, SHALL be used:

L = 1024. N = 160

L = 2048, N = 224

L = 2048, N = 256

L = 3072, N = 256

2.2.14 DSA with SHA-224

The DSA with SHA-1 mechanism, denoted **CKM_DSA_SHA224**, is a mechanism for single- and multiple-part signatures and verification based on the Digital Signature Algorithm defined in FIPS PUB 186-4. This mechanism computes the entire DSA specification, including the hashing with SHA-224.

For the purposes of this mechanism, a DSA signature is a string of length 2* subprime, corresponding to the concatenation of the DSA values r and s, each represented most-significant byte first.

² Data length, signature length.

This mechanism does not have a parameter.

Constraints on key types and the length of data are summarized in the following table:

Table 24, DSA with SHA-244: Key And Data Length

Function	Key type	Input length	Output length
C_Sign	DSA private key	any	2*subprime length
C_Verify	DSA public key	any, 2*subprime length²	N/A

² Data length, signature length.

For this mechanism, the *ulMinKeySize* and *ulMaxKeySize* fields of the **CK_MECHANISM_INFO** structure specify the supported range of DSA prime sizes, in bits.

2.2.15 DSA with SHA-256

The DSA with SHA-1 mechanism, denoted **CKM_DSA_SHA256**, is a mechanism for single- and multiple-part signatures and verification based on the Digital Signature Algorithm defined in FIPS PUB 186-4. This mechanism computes the entire DSA specification, including the hashing with SHA-256.

For the purposes of this mechanism, a DSA signature is a string of length 2*subprime, corresponding to the concatenation of the DSA values *r* and *s*, each represented most-significant byte first.

This mechanism does not have a parameter.

Constraints on key types and the length of data are summarized in the following table:

Table 25, DSA with SHA-256: Key And Data Length

Function	Key type	Input length	Output length
C_Sign	DSA private key	any	2*subprime length
C_Verify	DSA public key	any, 2*subprime length ²	N/A

² Data length, signature length.

2.2.16 DSA with SHA-384

The DSA with SHA-1 mechanism, denoted **CKM_DSA_SHA384**, is a mechanism for single- and multiple-part signatures and verification based on the Digital Signature Algorithm defined in FIPS PUB 186-4. This mechanism computes the entire DSA specification, including the hashing with SHA-384.

For the purposes of this mechanism, a DSA signature is a string of length 2*subprime, corresponding to the concatenation of the DSA values *r* and *s*, each represented most-significant byte first.

This mechanism does not have a parameter.

Constraints on key types and the length of data are summarized in the following table:

Table 26, DSA with SHA-384: Key And Data Length

Function	Key type	Input length	Output length
C_Sign	DSA private key	any	2*subprime length
C_Verify	DSA public key	any, 2*subprime length²	N/A

² Data length, signature length.

2.2.17 DSA with SHA-512

The DSA with SHA-1 mechanism, denoted **CKM_DSA_SHA512**, is a mechanism for single- and multiple-part signatures and verification based on the Digital Signature Algorithm defined in FIPS PUB 186-4. This mechanism computes the entire DSA specification, including the hashing with SHA-512.

For the purposes of this mechanism, a DSA signature is a string of length 2*subprime, corresponding to the concatenation of the DSA values *r* and *s*, each represented most-significant byte first.

This mechanism does not have a parameter.

Constraints on key types and the length of data are summarized in the following table:

Table 27, DSA with SHA-512: Key And Data Length

Function	Key type	Input length	Output length
C_Sign	DSA private key	any	2*subprime length
C_Verify	DSA public key	any, 2*subprime length²	N/A

² Data length, signature length.

2.3 Elliptic Curve

The Elliptic Curve (EC) cryptosystem (also related to ECDSA) in this document is the one described in the ANSI X9.62 and X9.63 standards developed by the ANSI X9F1 working group.

Table 28, Elliptic Curve Mechanisms vs. Functions

	Functions						
Mechanism	Encrypt & Decrypt	Sign & Verify	SR & VR ¹	Digest	Gen. Key/ Key Pair	Wrap & Unwrap	Derive
CKM_EC_KEY_PAIR_GEN (CKM_ECDSA_KEY_PAIR_GE N)					✓		
CKM_ECDSA		√2					
CKM_ECDSA_SHA1		✓					
CKM_ECDH1_DERIVE							✓
CKM_ECDH1_COFACTOR_DE RIVE							√
CKM_ECMQV_DERIVE							✓
CKM_ECDH_AES_KEY_WRAP						√	

Table 29, Mechanism Information Flags

CKF_EC_F_P	0x00100000UL	True if the mechanism can be used with EC domain parameters over F_p
CKF_EC_F_2M	0x00200000UL	True if the mechanism can be used with EC domain parameters over F_{2m}
CKF_EC_ECPARAMETERS	0x00400000UL	True if the mechanism can be used with EC domain parameters of the choice ecParameters
CKF_EC_NAMEDCURVE	0x0080000UL	True if the mechanism can be used with EC domain parameters of the choice namedCurve
CKF_EC_UNCOMPRESS	0x01000000UL	True if the mechanism can be used with elliptic curve point uncompressed
CKF_EC_COMPRESS	0x02000000UL	True if the mechanism can be used with elliptic curve point compressed

In these standards, there are two different varieties of EC defined:

- 1. EC using a field with an odd prime number of elements (i.e. the finite field F_{ρ}).
- 2. EC using a field of characteristic two (i.e. the finite field F_{2m}).

An EC key in Cryptoki contains information about which variety of EC it is suited for. It is preferable that a Cryptoki library, which can perform EC mechanisms, be capable of performing operations with the two varieties of EC, however this is not required. The **CK_MECHANISM_INFO** structure **CKF_EC_F_P** flag identifies a Cryptoki library supporting EC keys over F_p whereas the **CKF_EC_F_2M** flag identifies a Cryptoki library supporting EC keys over F_{2^m} . A Cryptoki library that can perform EC mechanisms must set either or both of these flags for each EC mechanisms.

In these specifications there are also three representation methods to define the domain parameters for an EC key. Only the **ecParameters** and the **namedCurve** choices are supported in Cryptoki. The **CK_MECHANISM_INFO** structure **CKF_EC_ECPARAMETERS** flag identifies a Cryptoki library supporting the **ecParameters** choice whereas the **CKF_EC_NAMEDCURVE** flag identifies a Cryptoki library supporting the **namedCurve** choice. A Cryptoki library that can perform EC mechanisms must set either or both of these flags for each EC mechanism.

In these specifications, an EC public key (i.e. EC point *Q*) or the base point *G* when the **ecParameters** choice is used can be represented as an octet string of the uncompressed form or the compressed form. The **CK_MECHANISM_INFO** structure **CKF_EC_UNCOMPRESS** flag identifies a Cryptoki library supporting the uncompressed form whereas the **CKF_EC_COMPRESS** flag identifies a Cryptoki library supporting the compressed form. A Cryptoki library that can perform EC mechanisms must set either or both of these flags for each EC mechanism.

Note that an implementation of a Cryptoki library supporting EC with only one variety, one representation of domain parameters or one form may encounter difficulties achieving interoperability with other implementations.

If an attempt to create, generate, derive or unwrap an EC key of an unsupported curve is made, the attempt should fail with the error code CKR_CURVE_NOT_SUPPORTED. If an attempt to create, generate, derive, or unwrap an EC key with invalid or of an unsupported representation of domain parameters is made, that attempt should fail with the error code CKR_DOMAIN_PARAMS_INVALID. If an attempt to create, generate, derive, or unwrap an EC key of an unsupported form is made, that attempt should fail with the error code CKR_TEMPLATE_INCONSISTENT.

2.3.1 EC Signatures

For the purposes of these mechanisms, an ECDSA signature is an octet string of even length which is at most two times nLen octets, where nLen is the length in octets of the base point order n. The signature octets correspond to the concatenation of the ECDSA values r and s, both represented as an octet string of equal length of at most nLen with the most significant byte first. If r and s have different octet length,

the shorter of both must be padded with leading zero octets such that both have the same octet length. Loosely spoken, the first half of the signature is *r* and the second half is *s*. For signatures created by a token, the resulting signature is always of length 2*nLen*. For signatures passed to a token for verification, the signature may have a shorter length but must be composed as specified before.

If the length of the hash value is larger than the bit length of n, only the leftmost bits of the hash up to the length of n will be used. Any truncation is done by the token.

Note: For applications, it is recommended to encode the signature as an octet string of length two times nLen if possible. This ensures that the application works with PKCS#11 modules which have been implemented based on an older version of this document. Older versions required all signatures to have length two times nLen. It may be impossible to encode the signature with the maximum length of two times nLen if the application just gets the integer values of r and s (i.e. without leading zeros), but does not know the base point order n, because r and s can have any value between zero and the base point order n.

2.3.2 Definitions

This section defines the key type "CKK_ECDSA" and "CKK_EC" for type CK_KEY_TYPE as used in the CKA_KEY_TYPE attribute of key objects.

Mechanisms:

```
Note: CKM_ECDSA_KEY_PAIR_GEN is deprecated in v2.11
CKM_ECDSA_KEY_PAIR_GEN
CKM_EC_KEY_PAIR_GEN
CKM_ECDSA
CKM_ECDSA_SHA1
CKM_ECDH1_DERIVE
CKM_ECDH1_COFACTOR_DERIVE
CKM_ECMQV_DERIVE
CKM_ECDH_AES_KEY_WRAP
CKD_NULL
CKD_SHA1_KDF
```

2.3.3 ECDSA public key objects

EC (also related to ECDSA) public key objects (object class **CKO_PUBLIC_KEY**, key type **CKK_EC** or **CKK_ECDSA**) hold EC public keys. The following table defines the EC public key object attributes, in addition to the common attributes defined for this object class:

Table 30, Elliptic Curve Public Key Object Attributes

Attribute	Data type	Meaning
CKA_EC_PARAMS ^{1,3} (CKA_ECDSA_PARAMS)	Byte array	DER-encoding of an ANSI X9.62 Parameters value
CKA_EC_POINT ^{1,4}	Byte array	DER-encoding of ANSI X9.62 ECPoint value Q

⁻ Refer to [PKCS #11-Base] table 10 for footnotes

The **CKA_EC_PARAMS** or **CKA_ECDSA_PARAMS** attribute value is known as the "EC domain parameters" and is defined in ANSI X9.62 as a choice of three parameter representation methods with the following syntax:

This allows detailed specification of all required values using choice **ecParameters**, the use of a **namedCurve** as an object identifier substitute for a particular set of elliptic curve domain parameters, or **implicitlyCA** to indicate that the domain parameters are explicitly defined elsewhere. The use of a **namedCurve** is recommended over the choice **ecParameters**. The choice **implicitlyCA** must not be used in Cryptoki.

The following is a sample template for creating an EC (ECDSA) public key object:

```
CK_OBJECT_CLASS class = CKO_PUBLIC_KEY;
CK_KEY_TYPE keyType = CKK_EC;
CK_UTF8CHAR label[] = "An EC public key object";
CK_BYTE ecParams[] = {...};
CK_BYTE ecPoint[] = {...};
CK_BBOOL true = CK_TRUE;
CK_ATTRIBUTE template[] = {
    {CKA_CLASS, &class, sizeof(class)},
    {CKA_KEY_TYPE, &keyType, sizeof(keyType)},
    {CKA_TOKEN, &true, sizeof(true)},
    {CKA_LABEL, label, sizeof(label)-1},
    {CKA_EC_PARAMS, ecParams, sizeof(ecParams)},
    {CKA_EC_POINT, ecPoint, sizeof(ecPoint)}
};
```

2.3.4 Elliptic curve private key objects

EC (also related to ECDSA) private key objects (object class **CKO_PRIVATE_KEY**, key type **CKK_EC** or **CKK_ECDSA**) hold EC private keys. See Section 2.3 for more information about EC. The following table defines the EC private key object attributes, in addition to the common attributes defined for this object class:

Table 31, Elliptic Curve Private Key Object Attributes

Attribute	Data type	Meaning
CKA_EC_PARAMS ^{1,4,6} (CKA ECDSA PARAMS)	Byte array	DER-encoding of an ANSI X9.62 Parameters value
CKA_VALUE ^{1,4,6,7}	Big integer	ANSI X9.62 private value d

⁻ Refer to [PKCS #11-Base] table 10 for footnotes

The **CKA_EC_PARAMS** or **CKA_ECDSA_PARAMS** attribute value is known as the "EC domain parameters" and is defined in ANSI X9.62 as a choice of three parameter representation methods with the following syntax:

This allows detailed specification of all required values using choice **ecParameters**, the use of a **namedCurve** as an object identifier substitute for a particular set of elliptic curve domain parameters, or

implicitlyCA to indicate that the domain parameters are explicitly defined elsewhere. The use of a **namedCurve** is recommended over the choice **ecParameters**. The choice **implicitlyCA** must not be used in Cryptoki.

Note that when generating an EC private key, the EC domain parameters are *not* specified in the key's template. This is because EC private keys are only generated as part of an EC key *pair*, and the EC domain parameters for the pair are specified in the template for the EC public key.

The following is a sample template for creating an EC (ECDSA) private key object:

```
CK OBJECT CLASS class = CKO PRIVATE KEY;
CK KEY TYPE keyType = CKK EC;
CK UTF8CHAR label[] = "An EC private key object";
CK BYTE subject[] = \{...\};
CK BYTE id[] = \{123\};
CK BYTE ecParams[] = \{...\};
CK BYTE value[] = \{...\};
CK BBOOL true = CK TRUE;
CK ATTRIBUTE template[] = {
  {CKA CLASS, &class, sizeof(class)},
  {CKA KEY TYPE, &keyType, sizeof(keyType)},
  {CKA TOKEN, &true, sizeof(true)},
  {CKA LABEL, label, sizeof(label)-1},
  {CKA SUBJECT, subject, sizeof(subject)},
  {CKA ID, id, sizeof(id)},
  {CKA SENSITIVE, &true, sizeof(true)},
  {CKA DERIVE, &true, sizeof(true)},
  {CKA EC PARAMS, ecParams, sizeof(ecParams)},
  {CKA VALUE, value, sizeof(value)}
};
```

2.3.5 Elliptic curve key pair generation

The EC (also related to ECDSA) key pair generation mechanism, denoted **CKM_EC_KEY_PAIR_GEN** or **CKM_ECDSA_KEY_PAIR_GEN**, is a key pair generation mechanism for EC.

This mechanism does not have a parameter.

The mechanism generates EC public/private key pairs with particular EC domain parameters, as specified in the **CKA_EC_PARAMS** or **CKA_ECDSA_PARAMS** attribute of the template for the public key. Note that this version of Cryptoki does not include a mechanism for generating these EC domain parameters.

The mechanism contributes the CKA_CLASS, CKA_KEY_TYPE, and CKA_EC_POINT attributes to the new public key and the CKA_CLASS, CKA_KEY_TYPE, CKA_EC_PARAMS or

CKA_ECDSA_PARAMS and **CKA_VALUE** attributes to the new private key. Other attributes supported by the EC public and private key types (specifically, the flags indicating which functions the keys support) may also be specified in the templates for the keys, or else are assigned default initial values.

For this mechanism, the *ulMinKeySize* and *ulMaxKeySize* fields of the **CK_MECHANISM_INFO** structure specify the minimum and maximum supported number of bits in the field sizes, respectively. For example, if a Cryptoki library supports only ECDSA using a field of characteristic 2 which has between 2²⁰⁰ and 2³⁰⁰ elements, then *ulMinKeySize* = 201 and *ulMaxKeySize* = 301 (when written in binary notation, the number 2²⁰⁰ consists of a 1 bit followed by 200 0 bits. It is therefore a 201-bit number. Similarly, 2³⁰⁰ is a 301-bit number).

2.3.6 ECDSA without hashing

Refer section 2.3.1 for signature encoding.

The ECDSA without hashing mechanism, denoted **CKM_ECDSA**, is a mechanism for single-part signatures and verification for ECDSA. (This mechanism corresponds only to the part of ECDSA that processes the hash value, which should not be longer than 1024 bits; it does not compute the hash value.)

This mechanism does not have a parameter.

Constraints on key types and the length of data are summarized in the following table:

Table 32, ECDSA: Key and Data Length

Function	Key type	Input length	Output length
C_Sign ¹	ECDSA private key	any ³	2nLen
C_Verify ¹	ECDSA public key	any³, ≤2 <i>nLen</i> ²	N/A

¹ Single-part operations only.

For this mechanism, the *ulMinKeySize* and *ulMaxKeySize* fields of the **CK_MECHANISM_INFO** structure specify the minimum and maximum supported number of bits in the field sizes, respectively. For example, if a Cryptoki library supports only ECDSA using a field of characteristic 2 which has between 2²⁰⁰ and 2³⁰⁰ elements (inclusive), then *ulMinKeySize* = 201 and *ulMaxKeySize* = 301 (when written in binary notation, the number 2²⁰⁰ consists of a 1 bit followed by 200 0 bits. It is therefore a 201-bit number. Similarly, 2³⁰⁰ is a 301-bit number).

2.3.7 ECDSA with SHA-1

Refer to section 2.3.1 for signature encoding.

The ECDSA with SHA-1 mechanism, denoted **CKM_ECDSA_SHA1**, is a mechanism for single- and multiple-part signatures and verification for ECDSA. This mechanism computes the entire ECDSA specification, including the hashing with SHA-1.

This mechanism does not have a parameter.

Constraints on key types and the length of data are summarized in the following table:

Table 33, ECDSA with SHA-1: Key and Data Length

Function	Key type	Input length	Output length	
C_Sign	ECDSA private key	any	2nLen	
C_Verify	ECDSA public key	any, ≤2 <i>nLen</i> ²	N/A	

² Data length, signature length.

For this mechanism, the ulMinKeySize and ulMaxKeySize fields of the $CK_MECHANISM_INFO$ structure specify the minimum and maximum supported number of bits in the field sizes, respectively. For example, if a Cryptoki library supports only ECDSA using a field of characteristic 2 which has between 2^{200} and 2^{300} elements, then ulMinKeySize = 201 and ulMaxKeySize = 301 (when written in binary notation, the number 2^{200} consists of a 1 bit followed by 200 0 bits. It is therefore a 201-bit number. Similarly, 2^{300} is a 301-bit number).

2.3.8 EC mechanism parameters

♦ CK EC KDF TYPE, CK EC KDF TYPE PTR

CK_EC_KDF_TYPE is used to indicate the Key Derivation Function (KDF) applied to derive keying data from a shared secret. The key derivation function will be used by the EC key agreement schemes. It is defined as follows:

² Data length, signature length.

³ Input the entire raw digest. Internally, this will be truncated to the appropriate number of bits.

The following table lists the defined functions.

Table 34, EC: Key Derivation Functions

Source Identifier
CKD_NULL
CKD_SHA1_KDF
CKD_SHA224_KDF
CKD_SHA256_KDF
CKD_SHA384_KDF
CKD_SHA512_KDF

The key derivation function **CKD_NULL** produces a raw shared secret value without applying any key derivation function whereas the key derivation function **CKD_SHA1_KDF**, which is based on SHA-1, derives keying data from the shared secret value as defined in ANSI X9.63.

CK_EC_KDF_TYPE_PTR is a pointer to a CK_EC_KDF_TYPE.

◆ CK_ECDH1_DERIVE_PARAMS, CK_ECDH1_DERIVE_PARAMS_PTR

CK_ECDH1_DERIVE_PARAMS is a structure that provides the parameters for the **CKM_ECDH1_DERIVE** and **CKM_ECDH1_COFACTOR_DERIVE** key derivation mechanisms, where each party contributes one key pair. The structure is defined as follows:

```
typedef struct CK_ECDH1_DERIVE_PARAMS {
    CK_EC_KDF_TYPE kdf;
    CK_ULONG ulSharedDataLen;
    CK_BYTE_PTR pSharedData;
    CK_ULONG ulPublicDataLen;
    CK_BYTE_PTR pPublicData;
} CK_ECDH1 DERIVE PARAMS;
```

The fields of the structure have the following meanings:

kdf key derivation function used on the shared secret value

ulSharedDataLen the length in bytes of the shared info

pSharedData some data shared between the two parties

ulPublicDataLen the length in bytes of the other party's EC public key

pPublicData¹ pointer to other party's EC public key value. A token MUST be able

to accept this value encoded as a raw octet string (as per section A.5.2 of [ANSI X9.62]). A token MAY, in addition, support accepting this value as a DER-encoded ECPoint (as per section E.6 of [ANSI X9.62]) i.e. the same as a CKA_EC_POINT encoding. The calling application is responsible for converting the offered public key to the

¹ The encoding in V2.20 was not specified and resulted in different implementations choosing different encodings. Applications relying only on a V2.20 encoding (e.g. the DER variant) other than the one specified now (raw) may not work with all V2.30 compliant tokens.

compressed or uncompressed forms of these encodings if the token does not support the offered form.

With the key derivation function **CKD_NULL**, *pSharedData* must be NULL and *ulSharedDataLen* must be zero. With the key derivation function **CKD_SHA1_KDF**, an optional *pSharedData* may be supplied, which consists of some data shared by the two parties intending to share the shared secret. Otherwise, *pSharedData* must be NULL and *ulSharedDataLen* must be zero.

CK_ECDH1_DERIVE_PARAMS_PTR is a pointer to a CK_ECDH1_DERIVE_PARAMS.

♦ CK_ECMQV-_DERIVE_PARAMS, CK_ECMQV_DERIVE_PARAMS_PTR

CK_ECMQV_DERIVE_PARAMS is a structure that provides the parameters to the **CKM_ECMQV_DERIVE** key derivation mechanism, where each party contributes two key pairs. The structure is defined as follows:

```
typedef struct CK_ECMQV_DERIVE_PARAMS {
    CK_EC_KDF_TYPE kdf;
    CK_ULONG ulSharedDataLen;
    CK_BYTE_PTR pSharedData;
    CK_ULONG ulPublicDataLen;
    CK_BYTE_PTR pPublicData;
    CK_ULONG ulPrivateDataLen;
    CK_ULONG ulPrivateDataLen;
    CK_OBJECT_HANDLE hPrivateData;
    CK_ULONG ulPublicDataLen2;
    CK_BYTE_PTR pPublicData2;
    CK_OBJECT_HANDLE publicKey;
} CK_ECMQV_DERIVE_PARAMS;
```

The fields of the structure have the following meanings:

kdf	key derivation function used on the shared secret value
ulSharedDataLen	the length in bytes of the shared info
pSharedData	some data shared between the two parties
ulPublicDataLen	the length in bytes of the other party's first EC public key
pPublicData	pointer to other party's first EC public key value. Encoding rules are as per pPublicData of CK_ECDH1_DERIVE_PARAMS
ulPrivateDataLen	the length in bytes of the second EC private key
hPrivateData	key handle for second EC private key value
ulPublicDataLen2	the length in bytes of the other party's second EC public key
pPublicData2	pointer to other party's second EC public key value. Encoding rules are as per pPublicData of CK_ECDH1_DERIVE_PARAMS
publicKey	Handle to the first party's ephemeral public key

With the key derivation function **CKD_NULL**, *pSharedData* must be NULL and *ulSharedDataLen* must be zero. With the key derivation function **CKD_SHA1_KDF**, an optional *pSharedData* may be supplied,

which consists of some data shared by the two parties intending to share the shared secret. Otherwise, *pSharedData* must be NULL and *ulSharedDataLen* must be zero.

CK_ECMQV_DERIVE_PARAMS_PTR is a pointer to a CK_ECMQV_DERIVE_PARAMS.

2.3.9 Elliptic curve Diffie-Hellman key derivation

The elliptic curve Diffie-Hellman (ECDH) key derivation mechanism, denoted **CKM_ECDH1_DERIVE**, is a mechanism for key derivation based on the Diffie-Hellman version of the elliptic curve key agreement scheme, as defined in ANSI X9.63, where each party contributes one key pair all using the same EC domain parameters.

It has a parameter, a CK ECDH1 DERIVE PARAMS structure.

This mechanism derives a secret value, and truncates the result according to the **CKA_KEY_TYPE** attribute of the template and, if it has one and the key type supports it, the **CKA_VALUE_LEN** attribute of the template. (The truncation removes bytes from the leading end of the secret value.) The mechanism contributes the result as the **CKA_VALUE** attribute of the new key; other attributes required by the key type must be specified in the template.

This mechanism has the following rules about key sensitivity and extractability:

- The CKA_SENSITIVE and CKA_EXTRACTABLE attributes in the template for the new key can both
 be specified to be either CK_TRUE or CK_FALSE. If omitted, these attributes each take on some
 default value.
- If the base key has its CKA_ALWAYS_SENSITIVE attribute set to CK_FALSE, then the derived key
 will as well. If the base key has its CKA_ALWAYS_SENSITIVE attribute set to CK_TRUE, then the
 derived key has its CKA_ALWAYS_SENSITIVE attribute set to the same value as its
 CKA_SENSITIVE attribute.
- Similarly, if the base key has its CKA_NEVER_EXTRACTABLE attribute set to CK_FALSE, then the
 derived key will, too. If the base key has its CKA_NEVER_EXTRACTABLE attribute set to
 CK_TRUE, then the derived key has its CKA_NEVER_EXTRACTABLE attribute set to the opposite
 value from its CKA_EXTRACTABLE attribute.

For this mechanism, the *ulMinKeySize* and *ulMaxKeySize* fields of the **CK_MECHANISM_INFO** structure specify the minimum and maximum supported number of bits in the field sizes, respectively. For example, if a Cryptoki library supports only EC using a field of characteristic 2 which has between 2^{200} and 2^{300} elements, then *ulMinKeySize* = 201 and *ulMaxKeySize* = 301 (when written in binary notation, the number 2^{200} consists of a 1 bit followed by 200 0 bits. It is therefore a 201-bit number. Similarly, 2^{300} is a 301-bit number).

2.3.10 Elliptic curve Diffie-Hellman with cofactor key derivation

The elliptic curve Diffie-Hellman (ECDH) with cofactor key derivation mechanism, denoted **CKM_ECDH1_COFACTOR_DERIVE**, is a mechanism for key derivation based on the cofactor Diffie-Hellman version of the elliptic curve key agreement scheme, as defined in ANSI X9.63, where each party contributes one key pair all using the same EC domain parameters. Cofactor multiplication is computationally efficient and helps to prevent security problems like small group attacks.

It has a parameter, a **CK_ECDH1_DERIVE_PARAMS** structure.

This mechanism derives a secret value, and truncates the result according to the **CKA_KEY_TYPE** attribute of the template and, if it has one and the key type supports it, the **CKA_VALUE_LEN** attribute of the template. (The truncation removes bytes from the leading end of the secret value.) The mechanism contributes the result as the **CKA_VALUE** attribute of the new key; other attributes required by the key type must be specified in the template.

This mechanism has the following rules about key sensitivity and extractability:

The CKA_SENSITIVE and CKA_EXTRACTABLE attributes in the template for the new key can both
be specified to be either CK_TRUE or CK_FALSE. If omitted, these attributes each take on some
default value.

- If the base key has its CKA_ALWAYS_SENSITIVE attribute set to CK_FALSE, then the derived key
 will as well. If the base key has its CKA_ALWAYS_SENSITIVE attribute set to CK_TRUE, then the
 derived key has its CKA_ALWAYS_SENSITIVE attribute set to the same value as its
 CKA_SENSITIVE attribute.
- Similarly, if the base key has its CKA_NEVER_EXTRACTABLE attribute set to CK_FALSE, then the
 derived key will, too. If the base key has its CKA_NEVER_EXTRACTABLE attribute set to
 CK_TRUE, then the derived key has its CKA_NEVER_EXTRACTABLE attribute set to the opposite
 value from its CKA_EXTRACTABLE attribute.

For this mechanism, the ulMinKeySize and ulMaxKeySize fields of the $CK_MECHANISM_INFO$ structure specify the minimum and maximum supported number of bits in the field sizes, respectively. For example, if a Cryptoki library supports only EC using a field of characteristic 2 which has between 2^{200} and 2^{300} elements, then ulMinKeySize = 201 and ulMaxKeySize = 301 (when written in binary notation, the number 2^{200} consists of a 1 bit followed by 200 0 bits. It is therefore a 201-bit number. Similarly, 2^{300} is a 301-bit number).

2.3.11 Elliptic curve Menezes-Qu-Vanstone key derivation

The elliptic curve Menezes-Qu-Vanstone (ECMQV) key derivation mechanism, denoted **CKM_ECMQV_DERIVE**, is a mechanism for key derivation based the MQV version of the elliptic curve key agreement scheme, as defined in ANSI X9.63, where each party contributes two key pairs all using the same EC domain parameters.

It has a parameter, a **CK_ECMQV_DERIVE_PARAMS** structure.

This mechanism derives a secret value, and truncates the result according to the **CKA_KEY_TYPE** attribute of the template and, if it has one and the key type supports it, the **CKA_VALUE_LEN** attribute of the template. (The truncation removes bytes from the leading end of the secret value.) The mechanism contributes the result as the **CKA_VALUE** attribute of the new key; other attributes required by the key type must be specified in the template.

This mechanism has the following rules about key sensitivity and extractability:

- The CKA_SENSITIVE and CKA_EXTRACTABLE attributes in the template for the new key can both be specified to be either CK_TRUE or CK_FALSE. If omitted, these attributes each take on some default value.
- If the base key has its CKA_ALWAYS_SENSITIVE attribute set to CK_FALSE, then the derived key
 will as well. If the base key has its CKA_ALWAYS_SENSITIVE attribute set to CK_TRUE, then the
 derived key has its CKA_ALWAYS_SENSITIVE attribute set to the same value as its
 CKA_SENSITIVE attribute.
- Similarly, if the base key has its **CKA_NEVER_EXTRACTABLE** attribute set to **CK_FALSE**, then the derived key will, too. If the base key has its **CKA_NEVER_EXTRACTABLE** attribute set to **CK_TRUE**, then the derived key has its **CKA_NEVER_EXTRACTABLE** attribute set to the *opposite* value from its **CKA_EXTRACTABLE** attribute.

For this mechanism, the *ulMinKeySize* and *ulMaxKeySize* fields of the **CK_MECHANISM_INFO** structure specify the minimum and maximum supported number of bits in the field sizes, respectively. For example, if a Cryptoki library supports only EC using a field of characteristic 2 which has between 2^{200} and 2^{300} elements, then *ulMinKeySize* = 201 and *ulMaxKeySize* = 301 (when written in binary notation, the number 2^{200} consists of a 1 bit followed by 200 0 bits. It is therefore a 201-bit number. Similarly, 2^{300} is a 301-bit number).

2.3.12 ECDH AES KEY WRAP

The ECDH AES KEY WRAP mechanism, denoted **CKM_ECDH_AES_KEY_WRAP**, is a mechanism based on elliptic curve public-key crypto-system and the AES key wrap mechanism. It supports single-part key wrapping; and key unwrapping.

It has a parameter, a **CK_ECDH_AES_KEY_WRAP_PARAMS** structure.

The mechanism can wrap and un-wrap an asymmetric target key of any length and type using an EC key.

- A temporary AES key is derived from a temporary EC key and the wrapping EC key using the **CKM ECDH1 DERIVE** mechanism.
- The derived AES key is used for wrapping the target key using the CKM_AES_KEY_WRAP_PAD mechanism.

For wrapping, the mechanism -

- Generates a temporary random EC key (transport key) having the same parameters as the wrapping EC key (and domain parameters). Saves the transport key public key material.
- Performs ECDH operation using CKM_ECDH1_DERIVE with parameters of kdf, ulSharedDataLen and pSharedData using the private key of the transport EC key and the public key of wrapping EC key and gets the first ulAESKeyBits bits of the derived key to be the temporary AES key
- Wraps the target key with the temporary AES key using CKM_AES_KEY_WRAP_PAD (RFC5649).
- Zeroizes the temporary AES key and EC transport private key
- Concatenates public key material of the transport key and output the concatenated blob.

The recommended format for an asymmetric target key being wrapped is as a PKCS8 PrivateKeyInfo

The use of Attributes in the PrivateKeyInfo structure is OPTIONAL. In case of conflicts between the object attribute template, and Attributes in the PrivateKeyInfo structure, an error should be thrown.

For unwrapping, the mechanism -

- Splits the input into two parts. The first part is the public key material of the transport key and the second part is the wrapped target key. The length of the first part is equal to the length of the public key material of the unwrapping EC key
 - Note: since the transport key and the wrapping EC key share the same domain, the length of the public key material of the transport key is the same length of the public key material of the unwrapping EC key.
- Performs ECDH operation using CKM_ECDH1_DERIVE with parameters of kdf, ulSharedDataLen and pSharedData using the private part of unwrapping EC key and the public part of the transport EC key and gets first ulAESKeyBits bits of the derived key to be the temporary AES key
- Un-wraps the target key from the second part with the temporary AES key using CKM_AES_KEY_WRAP_PAD (RFC5649).
- Zeroizes the temporary AES key

Table 35, CKM_ECDH_AES_KEY_WRAP Mechanisms vs. Functions

	Functions						
Mechanism	Encrypt & Decrypt	Sign & Verify	SR & VR ¹	Digest	Gen. Key/ Key Pair	Wrap & Unwrap	Derive
CKM_ECDH_AES_KEY_WRAP						✓	
¹ SR = SignRecover, VR = VerifyRecover							

2.3.13 ECDH AES KEY WRAP mechanism parameters

◆ CK ECDH AES KEY WRAP PARAMS; CK ECDH AES KEY WRAP PARAMS PTR

CK_ECDH_AES_KEY_WRAP_PARAMS is a structure that provides the parameters to the **CKM_ECDH_AES_KEY_WRAP** mechanism. It is defined as follows:

```
typedef struct CK_ECDH_AES_KEY_WRAP_PARAMS {
    CK_ULONG ulAESKeyBits;
    CK_EC_KDF_TYPE kdf;
    CK_ULONG ulSharedDataLen;
    CK_BYTE_PTR pSharedData;
} CK_ECDH_AES_KEY_WRAP_PARAMS;
```

The fields of the structure have the following meanings:

ulAESKeyBitslength of the temporary AES key in bits. Can be only 128, 192 or 256.

Kdf key derivation function used on the shared secret value to generate AES key.

ulSharedDataLenthe length in bytes of the shared info

pSharedDataSome data shared between the two parties

CK_ECDH_AES_KEY_WRAP_PARAMS_PTR is a pointer to a **CK_ECDH_AES_KEY_WRAP_PARAMS**.

2.3.14 FIPS 186-4

When CKM_ECDSA is operated in FIPS mode, the curves SHALL either be NIST recommended curves (with a fixed set of domain parameters) or curves with domain parameters generated as specified by ANSI X9.64. The NIST recommended curves are:

```
P-192, P-224, P-256, P-384, P-521
K-163, B-163, K-233, B-233
K-283, B-283, K-409, B-409
K-571, B-571
```

2.4 Diffie-Hellman

Table 36, Diffie-Hellman Mechanisms vs. Functions

	Functions	3					
Mechanism	Encryp t & Decryp t	Sign & Verif y	SR & VR	Diges t	Gen . Key/ Key Pair	Wrap & Unwra p	Deriv e
CKM_DH_PKCS_KEY_PAIR_GEN					✓		
CKM_DH_PKCS_PARAMETER_GEN					✓		
CKM_DH_PKCS_DERIVE							✓
CKM_X9_42_DH_KEY_PAIR_GEN					✓		
CKM_X9_42_DH_ PKCS_ PARAMETER_GE N					√		
CKM_X9_42_DH_DERIVE							✓
CKM_X9_42_DH_HYBRID_DERIVE							✓
CKM_X9_42_MQV_DERIVE							✓

2.4.1 Definitions

This section defines the key type "CKK_DH" for type CK_KEY_TYPE as used in the CKA_KEY_TYPE attribute of [DH] key objects.

Mechanisms:

CKM_DH_PKCS_KEY_PAIR_GEN
CKM_DH_PKCS_DERIVE
CKM_X9_42_DH_KEY_PAIR_GEN
CKM_X9_42_DH_DERIVE
CKM_X9_42_DH_HYBRID_DERIVE
CKM_X9_42_MQV_DERIVE
CKM_DH_PKCS_PARAMETER_GEN
CKM_X9_42_DH_PARAMETER_GEN

2.4.2 Diffie-Hellman public key objects

Diffie-Hellman public key objects (object class **CKO_PUBLIC_KEY**, key type **CKK_DH**) hold Diffie-Hellman public keys. The following table defines the Diffie-Hellman public key object attributes, in addition to the common attributes defined for this object class:

Table 37, Diffie-Hellman Public Key Object Attributes

Attribute	Data type	Meaning
CKA_PRIME ^{1,3}	Big integer	Prime p
CKA_BASE ^{1,3}	Big integer	Base g
CKA_VALUE ^{1,4}	Big integer	Public value y

⁻ Refer to [PKCS #11-Base] table 10 for footnotes

The **CKA_PRIME** and **CKA_BASE** attribute values are collectively the "Diffie-Hellman domain parameters". Depending on the token, there may be limits on the length of the key components. See PKCS #3 for more information on Diffie-Hellman keys.

The following is a sample template for creating a Diffie-Hellman public key object:

```
CK OBJECT CLASS class = CKO PUBLIC KEY;
CK KEY TYPE keyType = CKK DH;
CK UTF8CHAR label[] = "A Diffie-Hellman public key object";
CK BYTE prime[] = \{...\};
CK BYTE base[] = \{...\};
CK BYTE value[] = \{...\};
CK BBOOL true = CK TRUE;
CK ATTRIBUTE template[] = {
  {CKA CLASS, &class, sizeof(class)},
  {CKA KEY TYPE, &keyType, sizeof(keyType)},
  {CKA TOKEN, &true, sizeof(true)},
  {CKA LABEL, label, sizeof(label)-1},
  {CKA PRIME, prime, sizeof(prime)},
  {CKA BASE, base, sizeof(base)},
  {CKA VALUE, value, sizeof(value)}
};
```

2.4.3 X9.42 Diffie-Hellman public key objects

X9.42 Diffie-Hellman public key objects (object class **CKO_PUBLIC_KEY**, key type **CKK_X9_42_DH**) hold X9.42 Diffie-Hellman public keys. The following table defines the X9.42 Diffie-Hellman public key object attributes, in addition to the common attributes defined for this object class:

Table 38, X9.42 Diffie-Hellman Public Key Object Attributes

Attribute	Data type	Meaning
CKA_PRIME ^{1,3}	Big integer	Prime $p \ge 1024$ bits, in steps of 256 bits)
CKA_BASE ^{1,3}	Big integer	Base g
CKA_SUBPRIME ^{1,3}	Big integer	Subprime <i>q</i> (≥ 160 bits)
CKA_VALUE ^{1,4}	Big integer	Public value y

⁻ Refer to [PKCS #11-Base] table 10 for footnotes

The **CKA_PRIME**, **CKA_BASE** and **CKA_SUBPRIME** attribute values are collectively the "X9.42 Diffie-Hellman domain parameters". See the ANSI X9.42 standard for more information on X9.42 Diffie-Hellman keys.

The following is a sample template for creating a X9.42 Diffie-Hellman public key object:

```
CK_OBJECT_CLASS class = CKO_PUBLIC_KEY;
CK_KEY_TYPE keyType = CKK_X9_42_DH;
CK_UTF8CHAR label[] = "A X9.42 Diffie-Hellman public key object";
CK_BYTE prime[] = {...};
CK_BYTE base[] = {...};
CK_BYTE subprime[] = {...};
CK_BYTE value[] = {...};
CK_BYTE value[] = {...};
CK_BBOOL true = CK_TRUE;
CK_ATTRIBUTE template[] = {
    {CKA_CLASS, &class, sizeof(class)},
    {CKA_KEY_TYPE, &keyType, sizeof(keyType)},
    {CKA_TOKEN, &true, sizeof(true)},
    {CKA_LABEL, label, sizeof(prime)},
```

```
{CKA_BASE, base, sizeof(base)},
{CKA_SUBPRIME, subprime, sizeof(subprime)},
{CKA_VALUE, value, sizeof(value)}
};
```

2.4.4 Diffie-Hellman private key objects

Diffie-Hellman private key objects (object class **CKO_PRIVATE_KEY**, key type **CKK_DH**) hold Diffie-Hellman private keys. The following table defines the Diffie-Hellman private key object attributes, in addition to the common attributes defined for this object class:

Table 39, Diffie-Hellman Private Key Object Attributes

Attribute	Data type	Meaning
CKA_PRIME ^{1,4,6}	Big integer	Prime p
CKA_BASE ^{1,4,6}	Big integer	Base g
CKA_VALUE ^{1,4,6,7}	Big integer	Private value x
CKA_VALUE_BITS ^{2,6}	CK_ULONG	Length in bits of private value x

⁻ Refer to [PKCS #11-Base] table 10 for footnotes

The **CKA_PRIME** and **CKA_BASE** attribute values are collectively the "Diffie-Hellman domain parameters". Depending on the token, there may be limits on the length of the key components. See PKCS #3 for more information on Diffie-Hellman keys.

Note that when generating a Diffie-Hellman private key, the Diffie-Hellman parameters are *not* specified in the key's template. This is because Diffie-Hellman private keys are only generated as part of a Diffie-Hellman key *pair*, and the Diffie-Hellman parameters for the pair are specified in the template for the Diffie-Hellman public key.

The following is a sample template for creating a Diffie-Hellman private key object:

```
CK OBJECT CLASS class = CKO PRIVATE KEY;
CK KEY TYPE keyType = CKK DH;
CK UTF8CHAR label[] = "A Diffie-Hellman private key object";
CK BYTE subject[] = \{...\};
CK BYTE id[] = \{123\};
CK BYTE prime[] = \{...\};
CK BYTE base[] = \{...\};
CK BYTE value[] = \{...\};
CK BBOOL true = CK TRUE;
CK ATTRIBUTE template[] = {
  {CKA CLASS, &class, sizeof(class)},
  {CKA KEY TYPE, &keyType, sizeof(keyType)},
  {CKA TOKEN, &true, sizeof(true)},
  {CKA LABEL, label, sizeof(label)-1},
  {CKA SUBJECT, subject, sizeof(subject)},
  {CKA ID, id, sizeof(id)},
  {CKA SENSITIVE, &true, sizeof(true)},
  {CKA DERIVE, &true, sizeof(true)},
  {CKA PRIME, prime, sizeof(prime)},
  {CKA BASE, base, sizeof(base)},
  {CKA VALUE, value, sizeof(value)}
};
```

2.4.5 X9.42 Diffie-Hellman private key objects

X9.42 Diffie-Hellman private key objects (object class **CKO_PRIVATE_KEY**, key type **CKK_X9_42_DH**) hold X9.42 Diffie-Hellman private keys. The following table defines the X9.42 Diffie-Hellman private key object attributes, in addition to the common attributes defined for this object class:

Table 40, X9.42 Diffie-Hellman Private Key Object Attributes

Attribute	Data type	Meaning
CKA_PRIME ^{1,4,6}	Big integer	Prime $p \ge 1024$ bits, in steps of 256 bits)
CKA_BASE ^{1,4,6}	Big integer	Base g
CKA_SUBPRIME ^{1,4,6}	Big integer	Subprime <i>q</i> (≥ 160 bits)
CKA_VALUE ^{1,4,6,7}	Big integer	Private value x

⁻ Refer to [PKCS #11-Base] table 10 for footnotes

The **CKA_PRIME**, **CKA_BASE** and **CKA_SUBPRIME** attribute values are collectively the "X9.42 Diffie-Hellman domain parameters". Depending on the token, there may be limits on the length of the key components. See the ANSI X9.42 standard for more information on X9.42 Diffie-Hellman keys.

Note that when generating a X9.42 Diffie-Hellman private key, the X9.42 Diffie-Hellman domain parameters are *not* specified in the key's template. This is because X9.42 Diffie-Hellman private keys are only generated as part of a X9.42 Diffie-Hellman key *pair*, and the X9.42 Diffie-Hellman domain parameters for the pair are specified in the template for the X9.42 Diffie-Hellman public key.

The following is a sample template for creating a X9.42 Diffie-Hellman private key object:

```
CK OBJECT CLASS class = CKO PRIVATE KEY;
CK KEY TYPE keyType = CKK X9 42 DH;
CK UTF8CHAR label[] = "A X9.42 Diffie-Hellman private key object";
CK BYTE subject[] = \{...\};
CK BYTE id[] = \{123\};
CK BYTE prime[] = \{...\};
CK BYTE base[] = \{...\};
CK BYTE subprime[] = \{...\};
CK BYTE value[] = \{...\};
CK BBOOL true = CK TRUE;
CK ATTRIBUTE template[] = {
  {CKA CLASS, &class, sizeof(class)},
  {CKA KEY TYPE, &keyType, sizeof(keyType)},
  {CKA TOKEN, &true, sizeof(true)},
  {CKA LABEL, label, sizeof(label)-1},
  {CKA SUBJECT, subject, sizeof(subject)},
  {CKA ID, id, sizeof(id)},
  {CKA SENSITIVE, &true, sizeof(true)},
  {CKA DERIVE, &true, sizeof(true)},
  {CKA PRIME, prime, sizeof(prime)},
  {CKA BASE, base, sizeof(base)},
  {CKA SUBPRIME, subprime, sizeof(subprime)},
  {CKA VALUE, value, sizeof(value)}
};
```

2.4.6 Diffie-Hellman domain parameter objects

Diffie-Hellman domain parameter objects (object class **CKO_DOMAIN_PARAMETERS**, key type **CKK_DH**) hold Diffie-Hellman domain parameters. The following table defines the Diffie-Hellman domain parameter object attributes, in addition to the common attributes defined for this object class:

Table 41, Diffie-Hellman Domain Parameter Object Attributes

Attribute	Data type	Meaning
CKA_PRIME ^{1,4}	Big integer	Prime p
CKA_BASE ^{1,4}	Big integer	Base g
CKA_PRIME_BITS ^{2,3}	CK_ULONG	Length of the prime value.

⁻ Refer to [PKCS #11-Base] table 10 for footnotes

The **CKA_PRIME** and **CKA_BASE** attribute values are collectively the "Diffie-Hellman domain parameters". Depending on the token, there may be limits on the length of the key components. See PKCS #3 for more information on Diffie-Hellman domain parameters.

The following is a sample template for creating a Diffie-Hellman domain parameter object:

```
CK_OBJECT_CLASS class = CKO_DOMAIN_PARAMETERS;
CK_KEY_TYPE keyType = CKK_DH;
CK_UTF8CHAR label[] = "A Diffie-Hellman domain parameters object";
CK_BYTE prime[] = {...};
CK_BYTE base[] = {...};
CK_BBOOL true = CK_TRUE;
CK_ATTRIBUTE template[] = {
    {CKA_CLASS, &class, sizeof(class)},
    {CKA_KEY_TYPE, &keyType, sizeof(keyType)},
    {CKA_TOKEN, &true, sizeof(true)},
    {CKA_LABEL, label, sizeof(label)-1},
    {CKA_PRIME, prime, sizeof(prime)},
    {CKA_BASE, base, sizeof(base)},
};
```

2.4.7 X9.42 Diffie-Hellman domain parameters objects

X9.42 Diffie-Hellman domain parameters objects (object class **CKO_DOMAIN_PARAMETERS**, key type **CKK_X9_42_DH**) hold X9.42 Diffie-Hellman domain parameters. The following table defines the X9.42 Diffie-Hellman domain parameters object attributes, in addition to the common attributes defined for this object class:

Table 42, X9.42 Diffie-Hellman Domain Parameters Object Attributes

Attribute	Data type	Meaning
CKA_PRIME ^{1,4}	Big integer	Prime $p \ge 1024$ bits, in steps of 256 bits)
CKA_BASE ^{1,4}	Big integer	Base g
CKA_SUBPRIME ^{1,4}	Big integer	Subprime $q \ge 160$ bits)
CKA_PRIME_BITS ^{2,3}	CK_ULONG	Length of the prime value.
CKA_SUBPRIME_BITS ^{2,3}	CK_ULONG	Length of the subprime value.

⁻ Refer to [PKCS #11-Base] table 10 for footnotes

The **CKA_PRIME**, **CKA_BASE** and **CKA_SUBPRIME** attribute values are collectively the "X9.42 Diffie-Hellman domain parameters". Depending on the token, there may be limits on the length of the domain

parameters components. See the ANSI X9.42 standard for more information on X9.42 Diffie-Hellman domain parameters.

The following is a sample template for creating a X9.42 Diffie-Hellman domain parameters object:

```
CK OBJECT CLASS class = CKO DOMAIN PARAMETERS;
CK KEY TYPE keyType = CKK \overline{X9} 42 DH;
CK UTF8CHAR label[] = "A X9.42 Diffie-Hellman domain
        parameters object";
CK BYTE prime[] = \{...\};
CK BYTE base[] = \{...\};
CK BYTE subprime[] = \{...\};
CK BBOOL true = CK TRUE;
CK ATTRIBUTE template[] = {
  {CKA CLASS, &class, sizeof(class)},
  {CKA KEY TYPE, &keyType, sizeof(keyType)},
  {CKA TOKEN, &true, sizeof(true)},
  {CKA LABEL, label, sizeof(label)-1},
  {CKA PRIME, prime, sizeof(prime)},
  {CKA BASE, base, sizeof(base)},
  {CKA SUBPRIME, subprime, sizeof(subprime)},
};
```

2.4.8 PKCS #3 Diffie-Hellman key pair generation

The PKCS #3 Diffie-Hellman key pair generation mechanism, denoted

CKM_DH_PKCS_KEY_PAIR_GEN, is a key pair generation mechanism based on Diffie-Hellman key agreement, as defined in PKCS #3. This is what PKCS #3 calls "phase I". It does not have a parameter.

The mechanism generates Diffie-Hellman public/private key pairs with a particular prime and base, as specified in the **CKA_PRIME** and **CKA_BASE** attributes of the template for the public key. If the **CKA_VALUE_BITS** attribute of the private key is specified, the mechanism limits the length in bits of the private value, as described in PKCS #3.

The mechanism contributes the CKA_CLASS, CKA_KEY_TYPE, and CKA_VALUE attributes to the new public key and the CKA_CLASS, CKA_KEY_TYPE, CKA_PRIME, CKA_BASE, and CKA_VALUE (and the CKA_VALUE_BITS attribute, if it is not already provided in the template) attributes to the new private key; other attributes required by the Diffie-Hellman public and private key types must be specified in the templates.

For this mechanism, the *ulMinKeySize* and *ulMaxKeySize* fields of the **CK_MECHANISM_INFO** structure specify the supported range of Diffie-Hellman prime sizes, in bits.

2.4.9 PKCS #3 Diffie-Hellman domain parameter generation

The PKCS #3 Diffie-Hellman domain parameter generation mechanism, denoted **CKM_DH_PKCS_PARAMETER_GEN**, is a domain parameter generation mechanism based on Diffie-Hellman key agreement, as defined in PKCS #3.

It does not have a parameter.

The mechanism generates Diffie-Hellman domain parameters with a particular prime length in bits, as specified in the **CKA PRIME BITS** attribute of the template.

The mechanism contributes the **CKA_CLASS**, **CKA_KEY_TYPE**, **CKA_PRIME**, **CKA_BASE**, and **CKA_PRIME_BITS** attributes to the new object. Other attributes supported by the Diffie-Hellman domain parameter types may also be specified in the template, or else are assigned default initial values.

For this mechanism, the *ulMinKeySize* and *ulMaxKeySize* fields of the **CK_MECHANISM_INFO** structure specify the supported range of Diffie-Hellman prime sizes, in bits.

2.4.10 PKCS #3 Diffie-Hellman key derivation

The PKCS #3 Diffie-Hellman key derivation mechanism, denoted **CKM_DH_PKCS_DERIVE**, is a mechanism for key derivation based on Diffie-Hellman key agreement, as defined in PKCS #3. This is what PKCS #3 calls "phase II".

It has a parameter, which is the public value of the other party in the key agreement protocol, represented as a Cryptoki "Big integer" (*i.e.*, a sequence of bytes, most-significant byte first).

This mechanism derives a secret key from a Diffie-Hellman private key and the public value of the other party. It computes a Diffie-Hellman secret value from the public value and private key according to PKCS #3, and truncates the result according to the **CKA_KEY_TYPE** attribute of the template and, if it has one and the key type supports it, the **CKA_VALUE_LEN** attribute of the template. (The truncation removes bytes from the leading end of the secret value.) The mechanism contributes the result as the **CKA_VALUE** attribute of the new key; other attributes required by the key type must be specified in the template.

This mechanism has the following rules about key sensitivity and extractability²:

- The CKA_SENSITIVE and CKA_EXTRACTABLE attributes in the template for the new key can both be specified to be either CK_TRUE or CK_FALSE. If omitted, these attributes each take on some default value.
- If the base key has its CKA_ALWAYS_SENSITIVE attribute set to CK_FALSE, then the derived key
 will as well. If the base key has its CKA_ALWAYS_SENSITIVE attribute set to CK_TRUE, then the
 derived key has its CKA_ALWAYS_SENSITIVE attribute set to the same value as its
 CKA_SENSITIVE attribute.
- Similarly, if the base key has its CKA_NEVER_EXTRACTABLE attribute set to CK_FALSE, then the
 derived key will, too. If the base key has its CKA_NEVER_EXTRACTABLE attribute set to
 CK_TRUE, then the derived key has its CKA_NEVER_EXTRACTABLE attribute set to the opposite
 value from its CKA_EXTRACTABLE attribute.

For this mechanism, the *ulMinKeySize* and *ulMaxKeySize* fields of the **CK_MECHANISM_INFO** structure specify the supported range of Diffie-Hellman prime sizes, in bits.

2.4.11 X9.42 Diffie-Hellman mechanism parameters

♦ CK_X9_42_DH_KDF_TYPE, CK_X9_42_DH_KDF_TYPE_PTR

CK_X9_42_DH_KDF_TYPE is used to indicate the Key Derivation Function (KDF) applied to derive keying data from a shared secret. The key derivation function will be used by the X9.42 Diffie-Hellman key agreement schemes. It is defined as follows:

The following table lists the defined functions.

Table 43, X9.42 Diffie-Hellman Key Derivation Functions

Source Identifier
CKD_NULL
CKD_SHA1_KDF_ASN1
CKD_SHA1_KDF_CONCATENATE

² Note that the rules regarding the CKA_SENSITIVE, CKA_EXTRACTABLE, CKA_ALWAYS_SENSITIVE, and CKA_NEVER_EXTRACTABLE attributes have changed in version 2.11 to match the policy used by other key derivation mechanisms such as CKM_SSL3_MASTER_KEY_DERIVE.

The key derivation function **CKD_NULL** produces a raw shared secret value without applying any key derivation function whereas the key derivation functions **CKD_SHA1_KDF_ASN1** and **CKD_SHA1_KDF_CONCATENATE**, which are both based on SHA-1, derive keying data from the shared secret value as defined in the ANSI X9.42 standard.

CK_X9_42_DH_KDF_TYPE_PTR is a pointer to a CK_X9_42_DH_KDF_TYPE.

♦ CK X9 42 DH1 DERIVE PARAMS, CK X9 42 DH1 DERIVE PARAMS PTR

CK_X9_42_DH1_DERIVE_PARAMS is a structure that provides the parameters to the **CKM_X9_42_DH_DERIVE** key derivation mechanism, where each party contributes one key pair. The structure is defined as follows:

```
typedef struct CK_X9_42_DH1_DERIVE_PARAMS {
    CK_X9_42_DH_KDF_TYPE kdf;
    CK_ULONG ulOtherInfoLen;
    CK_BYTE_PTR pOtherInfo;
    CK_ULONG ulPublicDataLen;
    CK_BYTE_PTR pPublicData;
} CK_X9_42_DH1_DERIVE_PARAMS;
```

The fields of the structure have the following meanings:

kdf key derivation function used on the shared secret value

ulOtherInfoLen the length in bytes of the other info

pOtherInfo some data shared between the two parties

ulPublicDataLen the length in bytes of the other party's X9.42 Diffie-Hellman public

key

pPublicData pointer to other party's X9.42 Diffie-Hellman public key value

With the key derivation function **CKD_NULL**, *pOtherInfo* must be NULL and *ulOtherInfoLen* must be zero. With the key derivation function **CKD_SHA1_KDF_ASN1**, *pOtherInfo* must be supplied, which contains an octet string, specified in ASN.1 DER encoding, consisting of mandatory and optional data shared by the two parties intending to share the shared secret. With the key derivation function **CKD_SHA1_KDF_CONCATENATE**, an optional *pOtherInfo* may be supplied, which consists of some data shared by the two parties intending to share the shared secret. Otherwise, *pOtherInfo* must be NULL and *ulOtherInfoLen* must be zero.

CK X9 42 DH1 DERIVE PARAMS PTR is a pointer to a CK X9 42 DH1 DERIVE PARAMS.

CK_X9_42_DH2_DERIVE_PARAMS, CK_X9_42_DH2_DERIVE_PARAMS_PTR

CK_X9_42_DH2_DERIVE_PARAMS is a structure that provides the parameters to the CKM_X9_42_DH_HYBRID_DERIVE and CKM_X9_42_MQV_DERIVE key derivation mechanisms, where each party contributes two key pairs. The structure is defined as follows:

```
typedef struct CK_X9_42_DH2_DERIVE_PARAMS {
    CK_X9_42_DH_KDF_TYPE kdf;
    CK_ULONG ulOtherInfoLen;
    CK_BYTE_PTR pOtherInfo;
    CK_ULONG ulPublicDataLen;
    CK_BYTE_PTR pPublicData;
```

```
CK_ULONG ulPrivateDataLen;
CK_OBJECT_HANDLE hPrivateData;
CK_ULONG ulPublicDataLen2;
CK_BYTE_PTR pPublicData2;
} CK X9 42 DH2 DERIVE PARAMS;
```

The fields of the structure have the following meanings:

kdf	key derivation function used on the shared secret value			
ulOtherInfoLen	the length in bytes of the other info			
pOtherInfo	some data shared between the two parties			
ulPublicDataLen	the length in bytes of the other party's first X9.42 Diffie-Hellman public key			
pPublicData	pointer to other party's first X9.42 Diffie-Hellman public key value			
ulPrivateDataLen	the length in bytes of the second X9.42 Diffie-Hellman private key			
hPrivateData	key handle for second X9.42 Diffie-Hellman private key value			
ulPublicDataLen2	the length in bytes of the other party's second X9.42 Diffie-Hellman public key			
pPublicData2	pointer to other party's second X9.42 Diffie-Hellman public key value			

With the key derivation function **CKD_NULL**, *pOtherInfo* must be NULL and *ulOtherInfoLen* must be zero. With the key derivation function **CKD_SHA1_KDF_ASN1**, *pOtherInfo* must be supplied, which contains an octet string, specified in ASN.1 DER encoding, consisting of mandatory and optional data shared by the two parties intending to share the shared secret. With the key derivation function **CKD_SHA1_KDF_CONCATENATE**, an optional *pOtherInfo* may be supplied, which consists of some data shared by the two parties intending to share the shared secret. Otherwise, *pOtherInfo* must be NULL and *ulOtherInfoLen* must be zero.

CK X9 42 DH2 DERIVE PARAMS PTR is a pointer to a CK X9 42 DH2 DERIVE PARAMS.

• CK X9 42 MQV DERIVE PARAMS, CK X9 42 MQV DERIVE PARAMS PTR

CK_X9_42_MQV_DERIVE_PARAMS is a structure that provides the parameters to the CKM_X9_42_MQV_DERIVE key derivation mechanism, where each party contributes two key pairs. The structure is defined as follows:

```
typedef struct CK_X9_42_MQV_DERIVE_PARAMS {
    CK_X9_42_DH_KDF_TYPE kdf;
    CK_ULONG ulOtherInfoLen;
    CK_BYTE_PTR pOtherInfo;
    CK_ULONG ulPublicDataLen;
    CK_BYTE_PTR pPublicData;
    CK_ULONG ulPrivateDataLen;
    CK_ULONG ulPrivateDataLen;
    CK_OBJECT_HANDLE hPrivateData;
    CK_ULONG ulPublicDataLen2;
    CK_BYTE_PTR pPublicData2;
```

```
CK_OBJECT_HANDLE publicKey;
} CK X9 42 MQV DERIVE PARAMS;
```

The fields of the structure have the following meanings:

key derivation function used on the shared secret value kdf ulOtherInfoLen the length in bytes of the other info pOtherInfo some data shared between the two parties ulPublicDataLen the length in bytes of the other party's first X9.42 Diffie-Hellman public key pPublicData pointer to other party's first X9.42 Diffie-Hellman public key value ulPrivateDataLen the length in bytes of the second X9.42 Diffie-Hellman private key hPrivateData key handle for second X9.42 Diffie-Hellman private key value ulPublicDataLen2 the length in bytes of the other party's second X9.42 Diffie-Hellman public key pointer to other party's second X9.42 Diffie-Hellman public key pPublicData2 value

publicKey Handle to the first party's ephemeral public key

With the key derivation function **CKD_NULL**, *pOtherInfo* must be NULL and *ulOtherInfoLen* must be zero. With the key derivation function **CKD_SHA1_KDF_ASN1**, *pOtherInfo* must be supplied, which contains an octet string, specified in ASN.1 DER encoding, consisting of mandatory and optional data shared by the two parties intending to share the shared secret. With the key derivation function **CKD_SHA1_KDF_CONCATENATE**, an optional *pOtherInfo* may be supplied, which consists of some data shared by the two parties intending to share the shared secret. Otherwise, *pOtherInfo* must be NULL and *ulOtherInfoLen* must be zero.

CK_X9_42_MQV_DERIVE_PARAMS_PTR is a pointer to a CK_X9_42_MQV_DERIVE_PARAMS.

2.4.12 X9.42 Diffie-Hellman key pair generation

The X9.42 Diffie-Hellman key pair generation mechanism, denoted **CKM_X9_42_DH_KEY_PAIR_GEN**, is a key pair generation mechanism based on Diffie-Hellman key agreement, as defined in the ANSI X9.42 standard.

It does not have a parameter.

The mechanism generates X9.42 Diffie-Hellman public/private key pairs with a particular prime, base and subprime, as specified in the **CKA_PRIME**, **CKA_BASE** and **CKA_SUBPRIME** attributes of the template for the public key.

The mechanism contributes the CKA_CLASS, CKA_KEY_TYPE, and CKA_VALUE attributes to the new public key and the CKA_CLASS, CKA_KEY_TYPE, CKA_PRIME, CKA_BASE, CKA_SUBPRIME, and CKA_VALUE attributes to the new private key; other attributes required by the X9.42 Diffie-Hellman public and private key types must be specified in the templates.

For this mechanism, the *ulMinKeySize* and *ulMaxKeySize* fields of the **CK_MECHANISM_INFO** structure specify the supported range of X9.42 Diffie-Hellman prime sizes, in bits, for the **CKA_PRIME** attribute.

2.4.13 X9.42 Diffie-Hellman domain parameter generation

The X9.42 Diffie-Hellman domain parameter generation mechanism, denoted **CKM_X9_42_DH_PARAMETER_GEN**, is a domain parameters generation mechanism based on X9.42 Diffie-Hellman key agreement, as defined in the ANSI X9.42 standard.

It does not have a parameter.

The mechanism generates X9.42 Diffie-Hellman domain parameters with particular prime and subprime length in bits, as specified in the **CKA_PRIME_BITS** and **CKA_SUBPRIME_BITS** attributes of the template for the domain parameters.

The mechanism contributes the CKA_CLASS, CKA_KEY_TYPE, CKA_PRIME, CKA_BASE, CKA_SUBPRIME, CKA_PRIME_BITS and CKA_SUBPRIME_BITS attributes to the new object. Other attributes supported by the X9.42 Diffie-Hellman domain parameter types may also be specified in the template for the domain parameters, or else are assigned default initial values.

For this mechanism, the *ulMinKeySize* and *ulMaxKeySize* fields of the **CK_MECHANISM_INFO** structure specify the supported range of X9.42 Diffie-Hellman prime sizes, in bits.

2.4.14 X9.42 Diffie-Hellman key derivation

The X9.42 Diffie-Hellman key derivation mechanism, denoted **CKM_X9_42_DH_DERIVE**, is a mechanism for key derivation based on the Diffie-Hellman key agreement scheme, as defined in the ANSI X9.42 standard, where each party contributes one key pair, all using the same X9.42 Diffie-Hellman domain parameters.

It has a parameter, a CK_X9_42_DH1_DERIVE_PARAMS structure.

This mechanism derives a secret value, and truncates the result according to the CKA_KEY_TYPE attribute of the template and, if it has one and the key type supports it, the CKA_VALUE_LEN attribute of the template. (The truncation removes bytes from the leading end of the secret value.) The mechanism contributes the result as the CKA_VALUE attribute of the new key; other attributes required by the key type must be specified in the template. Note that in order to validate this mechanism it may be required to use the CKA_VALUE attribute as the key of a general-length MAC mechanism (e.g. CKM SHA 1 HMAC GENERAL) over some test data.

This mechanism has the following rules about key sensitivity and extractability:

- The CKA_SENSITIVE and CKA_EXTRACTABLE attributes in the template for the new key can both
 be specified to be either CK_TRUE or CK_FALSE. If omitted, these attributes each take on some
 default value.
- If the base key has its CKA_ALWAYS_SENSITIVE attribute set to CK_FALSE, then the derived key
 will as well. If the base key has its CKA_ALWAYS_SENSITIVE attribute set to CK_TRUE, then the
 derived key has its CKA_ALWAYS_SENSITIVE attribute set to the same value as its
 CKA_SENSITIVE attribute.
- Similarly, if the base key has its CKA_NEVER_EXTRACTABLE attribute set to CK_FALSE, then the
 derived key will, too. If the base key has its CKA_NEVER_EXTRACTABLE attribute set to
 CK_TRUE, then the derived key has its CKA_NEVER_EXTRACTABLE attribute set to the opposite
 value from its CKA_EXTRACTABLE attribute.

For this mechanism, the *ulMinKeySize* and *ulMaxKeySize* fields of the **CK_MECHANISM_INFO** structure specify the supported range of X9.42 Diffie-Hellman prime sizes, in bits, for the **CKA_PRIME** attribute.

2.4.15 X9.42 Diffie-Hellman hybrid key derivation

The X9.42 Diffie-Hellman hybrid key derivation mechanism, denoted

CKM_X9_42_DH_HYBRID_DERIVE, is a mechanism for key derivation based on the Diffie-Hellman hybrid key agreement scheme, as defined in the ANSI X9.42 standard, where each party contributes two key pair, all using the same X9.42 Diffie-Hellman domain parameters.

It has a parameter, a CK_X9_42_DH2_DERIVE_PARAMS structure.

This mechanism derives a secret value, and truncates the result according to the **CKA_KEY_TYPE** attribute of the template and, if it has one and the key type supports it, the **CKA_VALUE_LEN** attribute of the template. (The truncation removes bytes from the leading end of the secret value.) The mechanism contributes the result as the **CKA_VALUE** attribute of the new key; other attributes required by the key type must be specified in the template. Note that in order to validate this mechanism it may be required to use the **CKA_VALUE** attribute as the key of a general-length MAC mechanism (e.g. **CKM_SHA_1_HMAC_GENERAL**) over some test data.

This mechanism has the following rules about key sensitivity and extractability:

- The **CKA_SENSITIVE** and **CKA_EXTRACTABLE** attributes in the template for the new key can both be specified to be either CK_TRUE or CK_FALSE. If omitted, these attributes each take on some default value.
- If the base key has its CKA_ALWAYS_SENSITIVE attribute set to CK_FALSE, then the derived key
 will as well. If the base key has its CKA_ALWAYS_SENSITIVE attribute set to CK_TRUE, then the
 derived key has its CKA_ALWAYS_SENSITIVE attribute set to the same value as its
 CKA_SENSITIVE attribute.
- Similarly, if the base key has its CKA_NEVER_EXTRACTABLE attribute set to CK_FALSE, then the
 derived key will, too. If the base key has its CKA_NEVER_EXTRACTABLE attribute set to
 CK_TRUE, then the derived key has its CKA_NEVER_EXTRACTABLE attribute set to the opposite
 value from its CKA_EXTRACTABLE attribute.

For this mechanism, the *ulMinKeySize* and *ulMaxKeySize* fields of the **CK_MECHANISM_INFO** structure specify the supported range of X9.42 Diffie-Hellman prime sizes, in bits, for the **CKA PRIME** attribute.

2.4.16 X9.42 Diffie-Hellman Menezes-Qu-Vanstone key derivation

The X9.42 Diffie-Hellman Menezes-Qu-Vanstone (MQV) key derivation mechanism, denoted **CKM_X9_42_MQV_DERIVE**, is a mechanism for key derivation based the MQV scheme, as defined in the ANSI X9.42 standard, where each party contributes two key pairs, all using the same X9.42 Diffie-Hellman domain parameters.

It has a parameter, a CK_X9_42_MQV_DERIVE_PARAMS structure.

This mechanism derives a secret value, and truncates the result according to the **CKA_KEY_TYPE** attribute of the template and, if it has one and the key type supports it, the **CKA_VALUE_LEN** attribute of the template. (The truncation removes bytes from the leading end of the secret value.) The mechanism contributes the result as the **CKA_VALUE** attribute of the new key; other attributes required by the key type must be specified in the template. Note that in order to validate this mechanism it may be required to use the **CKA_VALUE** attribute as the key of a general-length MAC mechanism (e.g. **CKM SHA 1 HMAC GENERAL**) over some test data.

This mechanism has the following rules about key sensitivity and extractability:

- The CKA_SENSITIVE and CKA_EXTRACTABLE attributes in the template for the new key can both
 be specified to be either CK_TRUE or CK_FALSE. If omitted, these attributes each take on some
 default value.
- If the base key has its CKA_ALWAYS_SENSITIVE attribute set to CK_FALSE, then the derived key
 will as well. If the base key has its CKA_ALWAYS_SENSITIVE attribute set to CK_TRUE, then the
 derived key has its CKA_ALWAYS_SENSITIVE attribute set to the same value as its
 CKA_SENSITIVE attribute.
- Similarly, if the base key has its **CKA_NEVER_EXTRACTABLE** attribute set to CK_FALSE, then the derived key will, too. If the base key has its **CKA_NEVER_EXTRACTABLE** attribute set to CK_TRUE, then the derived key has its **CKA_NEVER_EXTRACTABLE** attribute set to the *opposite* value from its **CKA_EXTRACTABLE** attribute.

For this mechanism, the *ulMinKeySize* and *ulMaxKeySize* fields of the **CK_MECHANISM_INFO** structure specify the supported range of X9.42 Diffie-Hellman prime sizes, in bits, for the **CKA_PRIME** attribute.

2.5 Wrapping/unwrapping private keys

Cryptoki Versions 2.01 and up allow the use of secret keys for wrapping and unwrapping RSA private keys, Diffie-Hellman private keys, X9.42 Diffie-Hellman private keys, EC (also related to ECDSA) private keys and DSA private keys. For wrapping, a private key is BER-encoded according to PKCS #8's PrivateKeyInfo ASN.1 type. PKCS #8 requires an algorithm identifier for the type of the private key. The object identifiers for the required algorithm identifiers are as follows:

```
rsaEncryption OBJECT IDENTIFIER ::= { pkcs-1 1 }
dhKeyAgreement OBJECT IDENTIFIER ::= { pkcs-3 1 }
dhpublicnumber OBJECT IDENTIFIER ::= { iso(1) member-body(2)
        us(840) ansi-x942(10046) number-type(2) 1 }
id-ecPublicKey OBJECT IDENTIFIER ::= { iso(1) member-body(2)
        us(840) ansi-x9-62(10045) publicKeyType(2) 1 }
id-dsa OBJECT IDENTIFIER ::= {
  iso(1) member-body(2) us(840) x9-57(10040) x9cm(4) 1 }
where
pkcs-1 OBJECT IDENTIFIER ::= {
  iso(1) member-body(2) US(840) rsadsi(113549) pkcs(1) 1 }
pkcs-3 OBJECT IDENTIFIER ::= {
  iso(1) member-body(2) US(840) rsadsi(113549) pkcs(1) 3 }
These parameters for the algorithm identifiers have the
        following types, respectively:
NULL
DHParameter ::= SEQUENCE {
  prime
                      INTEGER,
  base
                      INTEGER,
  privateValueLength INTEGER OPTIONAL
DomainParameters ::= SEQUENCE {
  prime
                      INTEGER,
  base
                      INTEGER,
  subprime
                      INTEGER,
  cofactor
                      INTEGER OPTIONAL,
  validationParms
                      ValidationParms OPTIONAL
}
ValidationParms ::= SEQUENCE {
                 BIT STRING, -- seed
  Seed
  PGenCounter
                             -- parameter verification
                 INTEGER
}
```

```
Parameters ::= CHOICE {
  ecParameters
                 ECParameters,
  namedCurve
                 CURVES.&id({CurveNames}),
  implicitlyCA
                 NULL
Dss-Parms ::= SEQUENCE {
 p INTEGER,
  q INTEGER,
  q INTEGER
}
```

For the X9.42 Diffie-Hellman domain parameters, the cofactor and the validationParms optional fields should not be used when wrapping or unwrapping X9.42 Diffie-Hellman private keys since their values are not stored within the token.

For the EC domain parameters, the use of namedCurve is recommended over the choice ecParameters. The choice implicitlyCA must not be used in Cryptoki.

Within the PrivateKeyInfo type:

- RSA private keys are BER-encoded according to PKCS #1's RSAPrivateKey ASN.1 type. This type requires values to be present for all the attributes specific to Cryptoki's RSA private key objects. In other words, if a Cryptoki library does not have values for an RSA private key's CKA MODULUS, CKA PUBLIC EXPONENT, CKA PRIVATE EXPONENT, CKA_PRIME_1, CKA_PRIME_2, CKA_EXPONENT_1, CKA_EXPONENT2, and CKA_COEFFICIENT values, it must not create an RSAPrivateKey BER-encoding of the key, and so it must not prepare it for wrapping.
- Diffie-Hellman private kevs are represented as BER-encoded ASN.1 type INTEGER.
- X9.42 Diffie-Hellman private keys are represented as BER-encoded ASN.1 type INTEGER.
- EC (also related with ECDSA) private keys are BER-encoded according to SECG SEC 1 ECPrivateKey ASN.1 type:

```
ECPrivateKev ::= SEOUENCE {
                 INTEGER { ecPrivkeyVer1(1) }
        (ecPrivkeyVer1),
                OCTET STRING,
  privateKey
                 [0] Parameters OPTIONAL,
  parameters
                 [1] BIT STRING OPTIONAL
  publicKey
}
```

Since the EC domain parameters are placed in the PKCS #8's privateKeyAlgorithm field, the optional parameters field in an ECPrivateKey must be omitted. A Cryptoki application must be able to unwrap an ECPrivateKey that contains the optional publicKey field; however, what is done with this publicKey field is outside the scope of Cryptoki.

DSA private keys are represented as BER-encoded ASN.1 type INTEGER.

Once a private key has been BER-encoded as a PrivateKeyInfo type, the resulting string of bytes is encrypted with the secret key. This encryption must be done in CBC mode with PKCS padding.

Unwrapping a wrapped private key undoes the above procedure. The CBC-encrypted ciphertext is decrypted, and the PKCS padding is removed. The data thereby obtained are parsed as a PrivateKeyInfo type, and the wrapped key is produced. An error will result if the original wrapped key does not decrypt properly, or if the decrypted unpadded data does not parse properly, or its type does not match the key type specified in the template for the new key. The unwrapping mechanism contributes

only those attributes specified in the PrivateKeyInfo type to the newly-unwrapped key; other attributes must be specified in the template, or will take their default values.

Earlier drafts of PKCS #11 Version 2.0 and Version 2.01 used the object identifier

with associated parameters

```
DSAParameters ::= SEQUENCE {
  prime1 INTEGER, -- modulus p
  prime2 INTEGER, -- modulus q
  base INTEGER -- base g
}
```

for wrapping DSA private keys. Note that although the two structures for holding DSA domain parameters appear identical when instances of them are encoded, the two corresponding object identifiers are different.

2.6 Generic secret key

Table 44, Generic Secret Key Mechanisms vs. Functions

	Functions						
Mechanism	Encrypt & Decrypt	Sign & Verify	SR & VR ¹	Digest	Gen. Key/ Key Pair	Wrap & Unwrap	Derive
CKM_GENERIC _SECRET_KEY _GEN					√		

2.6.1 Definitions

This section defines the key type "CKK_GENERIC_SECRET" for type CK_KEY_TYPE as used in the CKA_KEY_TYPE attribute of key objects.

Mechanisms:

CKM_GENERIC_SECRET_KEY_GEN

2.6.2 Generic secret key objects

Generic secret key objects (object class **CKO_SECRET_KEY**, key type **CKK_GENERIC_SECRET**) hold generic secret keys. These keys do not support encryption or decryption; however, other keys can be derived from them and they can be used in HMAC operations. The following table defines the generic secret key object attributes, in addition to the common attributes defined for this object class:

These key types are used in several of the mechanisms described in this section.

Table 45, Generic Secret Key Object Attributes

Attribute	Data type	Meaning
CKA_VALUE ^{1,4,6,7}	Byte array	Key value (arbitrary length)
CKA_VALUE_LEN ^{2,3}	CK_ULONG	Length in bytes of key value

⁻ Refer to [PKCS #11-Base] table 10 for footnotes

The following is a sample template for creating a generic secret key object:

```
CK_OBJECT_CLASS class = CKO_SECRET_KEY;
CK_KEY_TYPE keyType = CKK_GENERIC_SECRET;
CK_UTF8CHAR label[] = "A generic secret key object";
CK_BYTE value[] = {...};
CK_BBOOL true = CK_TRUE;
CK_ATTRIBUTE template[] = {
    {CKA_CLASS, &class, sizeof(class)},
    {CKA_KEY_TYPE, &keyType, sizeof(keyType)},
    {CKA_TOKEN, &true, sizeof(true)},
    {CKA_LABEL, label, sizeof(label)-1},
    {CKA_DERIVE, &true, sizeof(true)},
    {CKA_VALUE, value, sizeof(value)}
};
```

CKA_CHECK_VALUE: The value of this attribute is derived from the key object by taking the first three bytes of the SHA-1 hash of the generic secret key object's CKA_VALUE attribute.

2.6.3 Generic secret key generation

The generic secret key generation mechanism, denoted **CKM_GENERIC_SECRET_KEY_GEN**, is used to generate generic secret keys. The generated keys take on any attributes provided in the template passed to the **C_GenerateKey** call, and the **CKA_VALUE_LEN** attribute specifies the length of the key to be generated.

It does not have a parameter.

The template supplied must specify a value for the **CKA_VALUE_LEN** attribute. If the template specifies an object type and a class, they must have the following values:

```
CK_OBJECT_CLASS = CKO_SECRET_KEY;
CK_KEY_TYPE = CKK_GENERIC_SECRET;
```

For this mechanism, the *ulMinKeySize* and *ulMaxKeySize* fields of the **CK_MECHANISM_INFO** structure specify the supported range of key sizes, in bits.

2.7 HMAC mechanisms

Refer to **RFC2104** and **FIPS 198** for HMAC algorithm description.. The HMAC secret key shall correspond to the PKCS11 generic secret key type or the mechanism specific key types (see mechanism definition). Such keys, for use with HMAC operations can be created using C_CreateObject or C_GenerateKey.

The RFC also specifies test vectors for the various hash function based HMAC mechanisms described in the respective hash mechanism descriptions. The RFC should be consulted to obtain these test vectors.

2.8 AES

For the Advanced Encryption Standard (AES) see [FIPS PUB 197].

Table 46, AES Mechanisms vs. Functions

	Functions						
	Encrypt	Sign	SR		Gen.	Wrap	
Mechanism	&	&	&	Digest		&	Derive
	Decrypt	Verify	VR ¹		Key/	Unwrap	
					Key		
					Pair		
CKM_AES_KEY_GEN					✓		
CKM_AES_ECB	✓					✓	
CKM_AES_CBC	✓					✓	
CKM_AES_CBC_PAD	✓					✓	
CKM_AES_MAC_GENERAL		✓					
CKM_AES_MAC		✓					
CKM_AES_OFB	✓					✓	
CKM_AES_CFB64	✓					✓	
CKM_AES_CFB8	✓					✓	
CKM_AES_CFB128	✓					✓	
CKM_AES_CFB1	✓					✓	
CKM_AES_XCBC_MAC		✓					
CKM_AES_XCBC_MAC_96		✓					

2.8.1 Definitions

This section defines the key type "CKK_AES" for type CK_KEY_TYPE as used in the CKA_KEY_TYPE attribute of key objects.

Mechanisms:

CKM_AES_KEY_GEN

CKM_AES_ECB

CKM_AES_CBC

CKM_AES_MAC

CKM_AES_MAC_GENERAL

CKM_AES_CBC_PAD

CKM_AES_OFB

CKM_AES_CFB64

CKM_AES_CFB8

CKM_AES_CFB128

CKM_AES_CFB1

CKM AES XCBC MAC

CKM_AES_XCBC_MAC_96

2.8.2 AES secret key objects

AES secret key objects (object class **CKO_SECRET_KEY**, key type **CKK_AES**) hold AES keys. The following table defines the AES secret key object attributes, in addition to the common attributes defined for this object class:

Table 47, AES Secret Key Object Attributes

Attribute	Data type	Meaning
CKA_VALUE ^{1,4,6,7}	Byte array	Key value (16, 24, or 32 bytes)
CKA_VALUE_LEN ^{2,3,6}	CK_ULONG	Length in bytes of key value

⁻ Refer to [PKCS #11-Base] table 10 for footnotes

The following is a sample template for creating an AES secret key object:

```
CK_OBJECT_CLASS class = CKO_SECRET_KEY;
CK_KEY_TYPE keyType = CKK_AES;
CK_UTF8CHAR label[] = "An AES secret key object";
CK_BYTE value[] = {...};
CK_BBOOL true = CK_TRUE;
CK_ATTRIBUTE template[] = {
    {CKA_CLASS, &class, sizeof(class)},
    {CKA_KEY_TYPE, &keyType, sizeof(keyType)},
    {CKA_TOKEN, &true, sizeof(true)},
    {CKA_LABEL, label, sizeof(label)-1},
    {CKA_ENCRYPT, &true, sizeof(true)},
    {CKA_VALUE, value, sizeof(value)}
};
```

CKA_CHECK_VALUE: The value of this attribute is derived from the key object by taking the first three bytes of the ECB encryption of a single block of null (0x00) bytes, using the default cipher associated with the key type of the secret key object.

2.8.3 AES key generation

The AES key generation mechanism, denoted **CKM_AES_KEY_GEN**, is a key generation mechanism for NIST's Advanced Encryption Standard.

It does not have a parameter.

The mechanism generates AES keys with a particular length in bytes, as specified in the **CKA VALUE LEN** attribute of the template for the key.

The mechanism contributes the **CKA_CLASS**, **CKA_KEY_TYPE**, and **CKA_VALUE** attributes to the new key. Other attributes supported by the AES key type (specifically, the flags indicating which functions the key supports) may be specified in the template for the key, or else are assigned default initial values.

For this mechanism, the *ulMinKeySize* and *ulMaxKeySize* fields of the **CK_MECHANISM_INFO** structure specify the supported range of AES key sizes, in bytes.

2.8.4 **AES-ECB**

AES-ECB, denoted **CKM_AES_ECB**, is a mechanism for single- and multiple-part encryption and decryption; key wrapping; and key unwrapping, based on NIST Advanced Encryption Standard and electronic codebook mode.

It does not have a parameter.

This mechanism can wrap and unwrap any secret key. Of course, a particular token may not be able to wrap/unwrap every secret key that it supports. For wrapping, the mechanism encrypts the value of the **CKA_VALUE** attribute of the key that is wrapped, padded on the trailing end with up to block size minus one null bytes so that the resulting length is a multiple of the block size. The output data is the same length as the padded input data. It does not wrap the key type, key length, or any other information about the key; the application must convey these separately.

For unwrapping, the mechanism decrypts the wrapped key, and truncates the result according to the **CKA_KEY_TYPE** attribute of the template and, if it has one, and the key type supports it, the **CKA_VALUE_LEN** attribute of the template. The mechanism contributes the result as the **CKA_VALUE** attribute of the new key; other attributes required by the key type must be specified in the template.

Constraints on key types and the length of data are summarized in the following table:

Table 48, AES-ECB: Key And Data Length

Function	Key type	Input length	Output length	Comments
C_Encrypt	AES	multiple of block size	same as input length	no final part
C_Decrypt	AES	multiple of block size	same as input length	no final part
C_WrapKey	AES	any	input length rounded up to multiple of block size	
C_UnwrapKey	AES	multiple of block size	determined by type of key being unwrapped or CKA_VALUE_LEN	

For this mechanism, the *ulMinKeySize* and *ulMaxKeySize* fields of the **CK_MECHANISM_INFO** structure specify the supported range of AES key sizes, in bytes.

2.8.5 **AES-CBC**

AES-CBC, denoted **CKM_AES_CBC**, is a mechanism for single- and multiple-part encryption and decryption; key wrapping; and key unwrapping, based on NIST's Advanced Encryption Standard and cipher-block chaining mode.

It has a parameter, a 16-byte initialization vector.

This mechanism can wrap and unwrap any secret key. Of course, a particular token may not be able to wrap/unwrap every secret key that it supports. For wrapping, the mechanism encrypts the value of the **CKA_VALUE** attribute of the key that is wrapped, padded on the trailing end with up to block size minus one null bytes so that the resulting length is a multiple of the block size. The output data is the same length as the padded input data. It does not wrap the key type, key length, or any other information about the key; the application must convey these separately.

For unwrapping, the mechanism decrypts the wrapped key, and truncates the result according to the **CKA_KEY_TYPE** attribute of the template and, if it has one, and the key type supports it, the **CKA_VALUE_LEN** attribute of the template. The mechanism contributes the result as the **CKA_VALUE** attribute of the new key; other attributes required by the key type must be specified in the template.

Constraints on key types and the length of data are summarized in the following table:

Table 49, AES-CBC: Key And Data Length

Function	Key type	Input length	Output length	Comments
C_Encrypt	AES	multiple of block size	same as input length	no final part
C_Decrypt	AES	multiple of block size	same as input length	no final part
C_WrapKey	AES	any	input length rounded up to multiple of the block size	
C_UnwrapKey	AES	multiple of block size	determined by type of key being unwrapped or CKA_VALUE_LEN	

For this mechanism, the *ulMinKeySize* and *ulMaxKeySize* fields of the **CK_MECHANISM_INFO** structure specify the supported range of AES key sizes, in bytes.

2.8.6 AES-CBC with PKCS padding

AES-CBC with PKCS padding, denoted **CKM_AES_CBC_PAD**, is a mechanism for single- and multiple-part encryption and decryption; key wrapping; and key unwrapping, based on NIST's Advanced Encryption Standard; cipher-block chaining mode; and the block cipher padding method detailed in PKCS #7

It has a parameter, a 16-byte initialization vector.

The PKCS padding in this mechanism allows the length of the plaintext value to be recovered from the ciphertext value. Therefore, when unwrapping keys with this mechanism, no value should be specified for the **CKA_VALUE_LEN** attribute.

In addition to being able to wrap and unwrap secret keys, this mechanism can wrap and unwrap RSA, Diffie-Hellman, X9.42 Diffie-Hellman, EC (also related to ECDSA) and DSA private keys (see Section 2.5 for details). The entries in the table below for data length constraints when wrapping and unwrapping keys do not apply to wrapping and unwrapping private keys.

Constraints on key types and the length of data are summarized in the following table:

Table 50, AES-CBC with PKCS Padding: Key And Data Length

Function	Key type	Input length	Output length
C_Encrypt	AES	any	input length rounded up to multiple of the block size
C_Decrypt	AES	multiple of block size	between 1 and block size bytes shorter than input length
C_WrapKey	AES	any	input length rounded up to multiple of the block size
C_UnwrapKey	AES	multiple of block size	between 1 and block length bytes shorter than input length

For this mechanism, the *ulMinKeySize* and *ulMaxKeySize* fields of the **CK_MECHANISM_INFO** structure specify the supported range of AES key sizes, in bytes.

2.8.7 **AES-OFB**

AES-OFB, denoted CKM_AES_OFB. It is a mechanism for single and multiple-part encryption and decryption with AES. AES-OFB mode is described in [NIST sp800-38a].

It has a parameter, an initialization vector for this mode. The initialization vector has the same length as the block size.

Constraints on key types and the length of data are summarized in the following table:

Table 51, AES-OFB: Key And Data Length

Function	Key type	Input length	Output length	Comments
C_Encrypt	AES	any	same as input length	no final part
C_Decrypt	AES	any	same as input length	no final part

For this mechanism the CK_MECHANISM_INFO structure is as specified for CBC mode.

2.8.8 **AES-CFB**

Cipher AES has a cipher feedback mode, AES-CFB, denoted CKM_AES_CFB8, CKM_AES_CFB64, and CKM_AES_CFB128. It is a mechanism for single and multiple-part encryption and decryption with AES. AES-OFB mode is described [NIST sp800-38a].

It has a parameter, an initialization vector for this mode. The initialization vector has the same length as the block size.

Constraints on key types and the length of data are summarized in the following table:

Table 52, AES-CFB: Key And Data Length

Function	Key type	Input length	Output length	Comments	
C_Encrypt	AES	any	same as input length	no final part	
C_Decrypt	AES	any	same as input length	no final part	

For this mechanism the CK_MECHANISM_INFO structure is as specified for CBC mode.

2.8.9 General-length AES-MAC

General-length AES-MAC, denoted **CKM_AES_MAC_GENERAL**, is a mechanism for single- and multiple-part signatures and verification, based on NIST Advanced Encryption Standard as defined in FIPS PUB 197 and data authentication as defined in FIPS PUB 113.

It has a parameter, a **CK_MAC_GENERAL_PARAMS** structure, which specifies the output length desired from the mechanism.

The output bytes from this mechanism are taken from the start of the final AES cipher block produced in the MACing process.

Constraints on key types and the length of data are summarized in the following table:

Table 53, General-length AES-MAC: Key And Data Length

Function	Key type	Data length	Signature length
C_Sign	AES	any	0-block size, as specified in parameters
C_Verify	AES	any	0-block size, as specified in parameters

For this mechanism, the *ulMinKeySize* and *ulMaxKeySize* fields of the **CK_MECHANISM_INFO** structure specify the supported range of AES key sizes, in bytes.

2.8.10 AES-MAC

AES-MAC, denoted by **CKM_AES_MAC**, is a special case of the general-length AES-MAC mechanism. AES-MAC always produces and verifies MACs that are half the block size in length.

It does not have a parameter.

Constraints on key types and the length of data are summarized in the following table:

Table 54, AES-MAC: Key And Data Length

Function	Key type	Data length	Signature length
C_Sign	AES	Any	½ block size (8 bytes)
C_Verify	AES	Any	½ block size (8 bytes)

For this mechanism, the *ulMinKeySize* and *ulMaxKeySize* fields of the **CK_MECHANISM_INFO** structure specify the supported range of AES key sizes, in bytes.

2.8.11 AES-XCBC-MAC

AES-XCBC-MAC, denoted **CKM_AES_XCBC_MAC**, is a mechanism for single and multiple part signatures and verification; based on NIST's Advanced Encryption Standard and [RFC 3566].

It does not have a parameter.

Constraints on key types and the length of data are summarized in the following table:

Table 55, AES-XCBC-MAC: Key And Data Length

Function	Key type	Data length	Signature length
C_Sign	AES	Any	16 bytes
C_Verify	AES	Any	16 bytes

For this mechanism, the *ulMinKeySize* and *ulMaxKeySize* fields of the **CK_MECHANISM_INFO** structure specify the supported range of AES key sizes, in bytes.

2.8.12 AES-XCBC-MAC-96

AES-XCBC-MAC-96, denoted **CKM_AES_XCBC_MAC-_96**, is a mechanism for single and multiple part signatures and verification; based on NIST's Advanced Encryption Standard and [RFC 3566].

It does not have a parameter.

Constraints on key types and the length of data are summarized in the following table:

Table 56, AES-XCBC-MAC: Key And Data Length

Function	Key type	Data length	Signature length
C_Sign	AES	Any	12 bytes
C_Verify	AES	Any	12 bytes

For this mechanism, the *ulMinKeySize* and *ulMaxKeySize* fields of the **CK_MECHANISM_INFO** structure specify the supported range of AES key sizes, in bytes.

2.9 AES with Counter

Table 57, AES with Counter Mechanisms vs. Functions

	Functions						
Mechanism	Encrypt & Decrypt	Sign & Verify	SR & VR ¹	Digest	Gen. Key/ Key Pair	Wrap & Unwrap	Derive
CKM_AES_CTR	√					✓	·

2.9.1 Definitions

Mechanisms:

2.9.2 AES with Counter mechanism parameters


◆ CK AES CTR PARAMS; CK AES CTR PARAMS PTR

CK_AES_CTR_PARAMS is a structure that provides the parameters to the **CKM_AES_CTR** mechanism. It is defined as follows:

ulCounterBits specifies the number of bits in the counter block (cb) that shall be incremented. This number shall be such that 0 < ulCounterBits <= 128. For any values outside this range the mechanism shall return **CKR MECHANISM PARAM INVALID**.

It's up to the caller to initialize all of the bits in the counter block including the counter bits. The counter bits are the least significant bits of the counter block (cb). They are a big-endian value usually starting with 1. The rest of 'cb' is for the nonce, and maybe an optional IV.

E.g. as defined in [RFC 3686]:



This construction permits each packet to consist of up to 2^{32} -1 blocks = 4,294,967,295 blocks = 68,719,476,720 octets.

CK_AES_CTR_PARAMS_PTR is a pointer to a CK_AES_CTR_PARAMS.

2.9.3 AES with Counter Encryption / Decryption

Generic AES counter mode is described in NIST Special Publication 800-38A and in RFC 3686. These describe encryption using a counter block which may include a nonce to guarantee uniqueness of the counter block. Since the nonce is not incremented, the mechanism parameter must specify the number of counter bits in the counter block.

The block counter is incremented by 1 after each block of plaintext is processed. There is no support for any other increment functions in this mechanism.

If an attempt to encrypt/decrypt is made which will cause an overflow of the counter block's counter bits, then the mechanism shall return **CKR_DATA_LEN_RANGE**. Note that the mechanism should allow the final post increment of the counter to overflow (if it implements it this way) but not allow any further processing after this point. E.g. if ulCounterBits = 2 and the counter bits start as 1 then only 3 blocks of data can be processed.

2.10 AES CBC with Cipher Text Stealing CTS

Ref [NIST AES CTS]

This mode allows unpadded data that has length that is not a multiple of the block size to be encrypted to the same length of cipher text.

Table 58, AES CBC with Cipher Text Stealing CTS Mechanisms vs. Functions

	Functions						
Mechanism	Encrypt & Decrypt	Sign & Verify	SR & VR ¹	Digest	Gen. Key/ Key Pair	Wrap & Unwrap	Derive
CKM_AES_CTS	✓					✓	

2.10.1 Definitions

Mechanisms:

CKM_AES_CTS

2.10.2 AES CTS mechanism parameters

It has a parameter, a 16-byte initialization vector.

Table 59, AES-CTS: Key And Data Length

Function	Key type	Input length	Output length	Comments
C_Encrypt	AES	Any, ≥ block size (16 bytes)	same as input length	no final part
C_Decrypt	AES	any, ≥ block size (16 bytes)	same as input length	no final part

2.11 Additional AES Mechanisms

Table 60, Additional AES Mechanisms vs. Functions

		Functions							
Mechanism	Encrypt & Decrypt	Sign & Verify	SR & VR ¹	Digest	Gen. Key/ Key Pair	Wrap & Unwrap	Derive		
CKM_AES_GCM	✓					✓			
CKM_AES_CCM	✓					✓			
CKM_AES_GMAC		√					✓		

2.11.1 Definitions

Mechanisms:

CKM_AES_GCM CKM_AES_CCM CKM_AES_GMAC

2.12 AES-GCM Authenticated Encryption / Decryption

Generic GCM mode is described in [GCM]. To set up for AES-GCM use the following process, where *K* (key) and *AAD* (additional authenticated data) are as described in [GCM].

Encrypt:

- Set the IV length *ullvLen* in the parameter block.
- Set the IV data plv in the parameter block. plV may be NULL if ullvLen is 0.
- Set the AAD data pAAD and size ulAADLen in the parameter block. pAAD may be NULL if ulAADLen is 0.
- Set the tag length *ulTagBits* in the parameter block.
- Call C_EncryptInit() for CKM_AES_GCM mechanism with parameters and key K.
- Call C_Encrypt(), or C_EncryptUpdate()*3 C_EncryptFinal(), for the plaintext obtaining ciphertext and authentication tag output.

Decrypt:

- . Set the IV length *ullvLen* in the parameter block.
- Set the IV data plv in the parameter block. plV may be NULL if ullvLen is 0.
- Set the AAD data *pAAD* and size *ulAADLen* in the parameter block. *pAAD may* be NULL if ulAADLen is 0.
- Set the tag length ulTagBits in the parameter block.
- Call C_DecryptInit() for CKM_AES_GCM mechanism with parameters and key K.
- Call C_Decrypt(), or C_DecryptUpdate()*1 C_DecryptFinal(), for the ciphertext, including the appended tag, obtaining plaintext output. Note: since **CKM_AES_GCM** is an AEAD cipher, no data should be returned until C_Decrypt() or C_DecryptFinal().

In *plv* the least significant bit of the initialization vector is the rightmost bit. *ullvLen* is the length of the initialization vector in bytes.

The tag is appended to the cipher text and the least significant bit of the tag is the rightmost bit and the tag bits are the rightmost *ulTagBits* bits.

The key type for K must be compatible with **CKM_AES_ECB** and the C_EncryptInit/C_DecryptInit calls shall behave, with respect to K, as if they were called directly with **CKM_AES_ECB**, K and NULL parameters.

2.12.1 AES-CCM authenticated Encryption / Decryption

For IPsec (RFC 4309) and also for use in ZFS encryption. Generic CCM mode is described in [RFC 3610].

To set up for AES-CCM use the following process, where K (key), nonce and additional authenticated data are as described in [RFC 3610].

Encrypt:

• Set the message/data length *ulDataLen* in the parameter block.

3

[&]quot;*" indicates 0 or more calls may be made as required

- Set the nonce length *ulNonceLen* and the nonce data *pNonce* in the parameter block. *pNonce* may be NULL *if ulNonceLen* is 0.
- Set the AAD data *pAAD* and size *ulAADLen* in the parameter block. *pAAD may* be NULL if *ulAADLen* is 0.
- Set the MAC length ulMACLen in the parameter block.
- Call C_EncryptInit() for CKM_AES_CCM mechanism with parameters and key K.
- Call C_Encrypt(),C_DecryptUpdate(), or C_EncryptFinal(), for the plaintext obtaining ciphertext output obtaining the final ciphertext output and the MAC. The total length of data processed must be ulDataLen. The output length will be ulDataLen + ulMACLen.

Decrypt:

- Set the message/data length *ulDataLen* in the parameter block. This length should not include the length of the MAC that is appended to the cipher text.
- Set the nonce length *ulNonceLen* and the nonce data *pNonce* in the parameter block. *pNonce* may be NULL *if ulNonceLen* is 0.
- Set the AAD data pAAD and size ulAADLen in the parameter block. pAAD may be NULL if ulAADLen is 0.
- Set the MAC length ulMACLen in the parameter block.
- Call C_DecryptInit() for CKM_AES_CCM mechanism with parameters and key K.
- Call C_Decrypt(), C_DecryptUpdate(), or C_DecryptFinal(), for the ciphertext, including the appended MAC, obtaining plaintext output. The total length of data processed must be ulDataLen + ulMACLen. Note: since CKM_AES_CCM is an AEAD cipher, no data should be returned until C_Decrypt() or C_DecryptFinal().

The key type for *K* must be compatible with **CKM_AES_ECB** and the C_EncryptInit/C_DecryptInit calls shall behave, with respect to K, as if they were called directly with **CKM_AES_ECB**, *K* and NULL parameters.

2.12.2 **AES-GMAC**

AES-GMAC, denoted **CKM_AES_GMAC**, is a mechanism for single and multiple-part signatures and verification. It is described in NIST Special Publication 800-38D [GMAC]. GMAC is a special case of GCM that authenticates only the Additional Authenticated Data (AAD) part of the GCM mechanism parameters. When HMAC is used with C_Sign or C_Verify, pData points to the AAD. HMAC does not use plaintext or ciphertext.

The signature produced by HMAC, also referred to as a Tag, is 16 bytes long.

Its single mechanism parameter is a 12 byte initialization vector (IV).

Constraints on key types and the length of data are summarized in the following table:

Table 61, AES-GMAC: Key And Data Length

Function	Key type	Data length	Signature length
C_Sign	CKK_AES	< 2^64	16 bytes
C_Verify	CKK_AES	< 2^64	16 bytes

For this mechanism, the ulMinKeySize and ulMaxKeySize fields of the **CK_MECHANISM_INFO** structure specify the supported range of AES key sizes, in bytes.

2.12.3 AES GCM and CCM Mechanism parameters

♦ CK GCM PARAMS; CK GCM PARAMS PTR

CK_GCM_PARAMS is a structure that provides the parameters to the CKM_AES_GCM mechanism. It is defined as follows:

```
typedef struct CK_GCM_PARAMS {
   CK_BYTE_PTR pIv;
   CK_ULONG ullvLen;
   CK_BYTE_PTR pAAD;
   CK_ULONG ulAADLen;
   CK_ULONG ulTagBits;
} CK_GCM_PARAMS;
```

The fields of the structure have the following meanings:

plv pointer to initialization vector

ullvLen length of initialization vector in bytes. The length of the initialization

vector can be any number between 1 and 256. 96-bit (12 byte) IV values can be processed more efficiently, so that length is recommended for situations in which efficiency is critical.

pAAD pointer to additional authentication data. This data is authenticated

but not encrypted.

ulAADLen length of pAAD in bytes.

ulTagBits length of authentication tag (output following cipher text) in bits. Can

be any value between 0 and 128.

CK_GCM_PARAMS_PTR is a pointer to a CK_GCM_PARAMS.

◆ CK CCM PARAMS; CK CCM PARAMS PTR

CK_CCM_PARAMS is a structure that provides the parameters to the **CKM_AES_CCM** mechanism. It is defined as follows:

```
typedef struct CK_CCM_PARAMS {
    CK_ULONG ulDataLen; /*plaintext or ciphertext*/
    CK_BYTE_PTR pNonce;
    CK_ULONG ulNonceLen;
    CK_BYTE_PTR pAAD;
    CK_ULONG ulAADLen;
    CK_ULONG ulMACLen;
} CK_CCM_PARAMS;
```

The fields of the structure have the following meanings, where L is the size in bytes of the data length's length (2 < L < 8):

ulDataLen length of the data where 0 <= ulDataLen < 28L.

pNonce the nonce.

ulNonceLen length of pNonce (<= 15-L) in bytes.

pAAD Additional authentication data. This data is authenticated but not

encrypted.

ulAADLen length of pAuthData in bytes.

ulMACLen length of the MAC (output following cipher text) in bytes. Valid

values are 4, 6, 8, 10, 12, 14, and 16.

CK CCM PARAMS PTR is a pointer to a CK CCM PARAMS.

2.12.4 AES-GCM authenticated Encryption / Decryption

Generic GCM mode is described in [GCM]. To set up for AES-GCM use the following process, where *K* (key) and *AAD* (additional authenticated data) are as described in [GCM].

Encrypt:

- Set the IV length ullvLen in the parameter block.
- Set the IV data plv in the parameter block. plV may be NULL if ullvLen is 0.
- Set the AAD data *pAAD* and size *ulAADLen* in the parameter block. *pAAD m*ay be NULL if *ulAADLen* is 0.
- Set the tag length ulTagBits in the parameter block.
- Call C_EncryptInit() for CKM_AES_GCM mechanism with parameters and key K.
- Call C_Encrypt(), or C_EncryptUpdate()*4 C_EncryptFinal(), for the plaintext obtaining ciphertext and authentication tag output.

Decrypt:

- . Set the IV length *ullvLen* in the parameter block.
- Set the IV data plv in the parameter block. plV may be NULL if ullvLen is 0.
- Set the AAD data pAAD and size ulAADLen in the parameter block. pAAD may be NULL if ulAADLen is 0.
- Set the tag length *ulTagBits* in the parameter block.
- Call C DecryptInit() for CKM AES GCM mechanism with parameters and key K.
- Call C_Decrypt(), or C_DecryptUpdate()*1 C_DecryptFinal(), for the ciphertext, including the appended tag, obtaining plaintext output.

In *plv* the least significant bit of the initialization vector is the rightmost bit. *ullvLen* is the length of the initialization vector in bytes.

The tag is appended to the cipher text and the least significant bit of the tag is the rightmost bit and the tag bits are the rightmost *ulTagBits* bits.

The key type for K must be compatible with **CKM_AES_ECB** and the C_EncryptInit/C_DecryptInit calls shall behave, with respect to K, as if they were called directly with **CKM_AES_ECB**, K and NULL parameters.

2.12.5 AES-CCM authenticated Encryption / Decryption

For IPsec (RFC 4309) and also for use in ZFS encryption. Generic CCM mode is described in [RFC 3610].

_

^{4 &}quot;*" indicates 0 or more calls may be made as required

To set up for AES-CCM use the following process, where K (key), nonce and additional authenticated data are as described in [RFC 3610].

Encrypt:

- Set the message/data length *ulDataLen* in the parameter block.
- Set the nonce length *ulNonceLen* and the nonce data *pNonce* in the parameter block. *pNonce* may be NULL *if ulNonceLen* is 0.
- Set the AAD data pAAD and size ulAADLen in the parameter block. pAAD may be NULL if ulAADLen is 0.
- Set the MAC length *ulMACLen* in the parameter block.
- Call C_EncryptInit() for **CKM_AES_CCM** mechanism with parameters and key *K*.
- Call C_Encrypt(), or C_DecryptUpdate()*4 C_EncryptFinal(), for the plaintext obtaining ciphertext output obtaining the final ciphertext output and the MAC. The total length of data processed must be *ulDataLen*. The output length will be *ulDataLen* + *ulMACLen*.

Decrypt:

- Set the message/data length *ulDataLen* in the parameter block. This length should not include the length of the MAC that is appended to the cipher text.
- Set the nonce length *ulNonceLen* and the nonce data *pNonce* in the parameter block. *pNonce* may be NULL *if ulNonceLen* is 0.
- Set the AAD data *pAAD* and size *ulAADLen* in the parameter block. *pAAD m*ay be NULL if *ulAADLen* is 0.
- Set the MAC length *ulMACLen* in the parameter block.
- Call C_DecryptInit() for CKM_AES_CCM mechanism with parameters and key K.
- Call C_Decrypt(), or C_DecryptUpdate()*4 C_DecryptFinal(), for the ciphertext, including the appended MAC, obtaining plaintext output. The total length of data processed must be *ulDataLen* + *ulMACLen*.

The key type for *K* must be compatible with **CKM_AES_ECB** and the C_EncryptInit/C_DecryptInit calls shall behave, with respect to K, as if they were called directly with **CKM_AES_ECB**, *K* and NULL parameters.

2.13 AES CMAC

Table 62, Mechanisms vs. Functions

	Functions						
Mechanism	Encrypt & Decrypt	Sign & Verify	SR & VR ¹	Digest	Gen. Key/ Key Pair	Wrap & Unwrap	Derive
CKM_AES_CMAC_GENERAL		✓					
CKM_AES_CMAC		✓					

¹ SR = SignRecover, VR = VerifyRecover

2.13.1 Definitions

Mechanisms:

CKM_AES_CMAC_GENERAL CKM_AES_CMAC

2.13.2 Mechanism parameters

CKM_AES_CMAC_GENERAL uses the existing **CK_MAC_GENERAL_PARAMS** structure. CKM_AES_CMAC does not use a mechanism parameter.

2.13.3 General-length AES-CMAC

General-length AES-CMAC, denoted **CKM_AES_CMAC_GENERAL**, is a mechanism for single- and multiple-part signatures and verification, based on [NIST SP800-38B] and [RFC 4493].

It has a parameter, a **CK_MAC_GENERAL_PARAMS** structure, which specifies the output length desired from the mechanism.

The output bytes from this mechanism are taken from the start of the final AES cipher block produced in the MACing process.

Constraints on key types and the length of data are summarized in the following table:

Table 63, General-length AES-CMAC: Key And Data Length

Function	Key type	Data length	Signature length
C_Sign	CKK_AES	any	0-block size, as specified in parameters
C_Verify	CKK_AES	any	0-block size, as specified in parameters

References [NIST SP800-38B] and [RFC 4493] recommend that the output MAC is not truncated to less than 64 bits. The MAC length must be specified before the communication starts, and must not be changed during the lifetime of the key. It is the caller's responsibility to follow these rules.

For this mechanism, the *ulMinKeySize* and *ulMaxKeySize* fields of the **CK_MECHANISM_INFO** structure specify the supported range of AES key sizes, in bytes.

2.13.4 **AES-CMAC**

AES-CMAC, denoted **CKM_AES_CMAC**, is a special case of the general-length AES-CMAC mechanism. AES-MAC always produces and verifies MACs that are a full block size in length, the default output length specified by [RFC 4493].

Constraints on key types and the length of data are summarized in the following table:

Table 64, AES-CMAC: Key And Data Length

Function	Key type	Data length	Signature length
C_Sign	CKK_AES	any	Block size (16 bytes)
C_Verify	CKK_AES	any	Block size (16 bytes)

References [NIST SP800-38B] and [RFC 4493] recommend that the output MAC is not truncated to less than 64 bits. The MAC length must be specified before the communication starts, and must not be changed during the lifetime of the key. It is the caller's responsibility to follow these rules.

For this mechanism, the *ulMinKeySize* and *ulMaxKeySize* fields of the **CK_MECHANISM_INFO** structure specify the supported range of AES key sizes, in bytes.

2.14 AES Key Wrap

Table 65, AES Key Wrap Mechanisms vs. Functions

		Functions						
Mechanism	Encrypt & Decrypt	&	SR & VR ¹	Digest	Gen. Key/ Key Pair	Wrap & Unwrap	Derive	
CKM_AES_KEY_WRAP						✓		
CKM_AES_KEY_WRAP_PAD	✓							
100 0: 0								

¹SR = SignRecover, VR = VerifyRecover

2.14.1 Definitions

Mechanisms:

CKM_AES_KEY_WRAP CKM AES KEY WRAP PAD

2.14.2 AES Key Wrap Mechanism parameters

The mechanisms will accept an optional mechanism parameter as the Initialization vector which, if present, must be a fixed size array of 8 bytes, and, if NULL, will use the default initial value defined in Section 2.2.3.1 of [AES KEYWRAP].

The type of this parameter is CK_BYTE_PTR and the pointer points to the array of 8 bytes to be used as the initial value. The length shall be either 0 and the pointer NULL, or 8, and the pointer non-NULL.

2.14.3 AES Key Wrap

The mechanisms support only single-part operations, single part wrapping and unwrapping, and single-part encryption and decryption.

The CKM_AES_KEY_WRAP mechanism can wrap a key of any length. A key whose length is not a multiple of the AES Key Wrap block size (8 bytes) will be zero padded to fit. The CKM_AES_KEY_WRAP mechanism can only encrypt a block of data whose size is an exact multiple of the AES Key Wrap algorithm block size.

The CKM_AES_KEY_WRAP_PAD mechanism can wrap a key or block of data of any length. It does the usual padding of inputs (keys or data blocks) that are not multiples of the AES Key Wrap algorithm block size, always producing wrapped output that is larger than the input key/data to be wrapped. This padding is done by the token before being passed to the AES key wrap algorithm, which adds an 8 byte AES Key Wrap algorithm block of data.

2.15 Key derivation by data encryption - DES & AES

These mechanisms allow derivation of keys using the result of an encryption operation as the key value. They are for use with the C_DeriveKey function.

Table 66, Key derivation by data encryption Mechanisms vs. Functions

	Functions							
Mechanism	Encrypt & Decrypt	Sign & Verify	SR & VR ¹	Digest	Gen. Key/	Wrap & Unwrap	Derive	
					Key Pair			
CKM_DES_ECB_ENCRYPT_DATA							✓	
CKM_DES_CBC_ENCRYPT_DATA							✓	
CKM_DES3_ECB_ENCRYPT_DATA							✓	

				Function	S		
	Encrypt	Sign	SR		Gen.	Wrap	
Mechanism	&	&	&	Digest		&	Derive
	Decrypt	Verify	VR ¹		Key/	Unwrap	
					Key		
					Pair		
CKM_DES3_CBC_ENCRYPT_DATA							✓
CKM_AES_ECB_ENCRYPT_DATA							✓
CKM_AES_CBC_ENCRYPT_DATA							✓

2.15.1 Definitions

CKM_DES_ECB_ENCRYPT_DATA
CKM_DES_CBC_ENCRYPT_DATA

Mechanisms:

```
CKM_DES3_ECB_ENCRYPT_DATA
  CKM_DES3_CBC_ENCRYPT_DATA
  CKM_AES_ECB_ENCRYPT_DATA
  CKM_AES_CBC_ENCRYPT_DATA
typedef struct CK_DES CBC ENCRYPT DATA PARAMS {
  CK BYTE
               iv[8];
  CK BYTE PTR pData;
  CK ULONG
               length;
} CK DES CBC ENCRYPT DATA PARAMS;
typedef CK DES CBC ENCRYPT DATA PARAMS CK PTR
        CK DES CBC ENCRYPT DATA PARAMS PTR;
typedef struct CK AES CBC ENCRYPT DATA PARAMS {
               iv[16];
  CK BYTE
  CK BYTE PTR
               pData;
  CK ULONG
               length;
} CK AES CBC ENCRYPT DATA PARAMS;
typedef CK AES CBC ENCRYPT DATA PARAMS CK PTR
CK AES CBC ENCRYPT DATA PARAMS PTR;
```

2.15.2 Mechanism Parameters

Uses CK_KEY_DERIVATION_STRING_DATA as defined in section 2.31.2

Table 67, Mechanism Parameters

CKM_DES_ECB_ENCRYPT_DATA CKM_DES3_ECB_ENCRYPT_DATA	Uses CK_KEY_DERIVATION_STRING_DATA structure. Parameter is the data to be encrypted and must be a multiple of 8 bytes long.
CKM_AES_ECB_ENCRYPT_DATA	Uses CK_KEY_DERIVATION_STRING_DATA structure. Parameter is the data to be encrypted and must be a multiple of 16 long.
CKM_DES_CBC_ENCRYPT_DATA CKM_DES3_CBC_ENCRYPT_DATA	Uses CK_DES_CBC_ENCRYPT_DATA_PARAMS. Parameter is an 8 byte IV value followed by the data.

	The data value part must be a multiple of 8 bytes long.
CKM_AES_CBC_ENCRYPT_DATA	Uses CK_AES_CBC_ENCRYPT_DATA_PARAMS. Parameter is an 16 byte IV value followed by the data. The data value part must be a multiple of 16 bytes long.

2.15.3 Mechanism Description

The mechanisms will function by performing the encryption over the data provided using the base key. The resulting cipher text shall be used to create the key value of the resulting key. If not all the cipher text is used then the part discarded will be from the trailing end (least significant bytes) of the cipher text data. The derived key shall be defined by the attribute template supplied but constrained by the length of cipher text available for the key value and other normal PKCS11 derivation constraints.

Attribute template handling, attribute defaulting and key value preparation will operate as per the SHA-1 Key Derivation mechanism in section 2.18.5.

If the data is too short to make the requested key then the mechanism returns CKR_DATA_LEN_RANGE.

2.16 Double and Triple-length DES

Table 68, Double and Triple-Length DES Mechanisms vs. Functions

	Functions								
	Encrypt	Sign	SR		Gen.	Wrap			
Mechanism	&	&	&	Digest		&	Derive		
	Decrypt	Verify	VR ¹		Key/	Unwrap			
					Key				
					Pair				
CKM_DES2_KEY_GEN					√				
CKM_DES3_KEY_GEN					✓				
CKM_DES3_ECB	√					✓			
CKM_DES3_CBC	✓					✓			
CKM_DES3_CBC_PAD	✓					✓			
CKM_DES3_MAC_GENERAL		✓							
CKM_DES3_MAC		✓							

2.16.1 Definitions

This section defines the key type "CKK_DES2" and "CKK_DES3" for type CK_KEY_TYPE as used in the CKA_KEY_TYPE attribute of key objects.

Mechanisms:

CKM_DES2_KEY_GEN

CKM DES3 KEY GEN

CKM_DES3_ECB

CKM_DES3_CBC

CKM DES3 MAC

CKM_DES3_MAC_GENERAL

CKM_DES3_CBC_PAD

2.16.2 DES2 secret key objects

DES2 secret key objects (object class **CKO_SECRET_KEY**, key type **CKK_DES2**) hold double-length DES keys. The following table defines the DES2 secret key object attributes, in addition to the common attributes defined for this object class:

Table 69, DES2 Secret Key Object Attributes

Attribute	Data type	Meaning
CKA_VALUE ^{1,4,6,7}	Byte array	Key value (always 16 bytes long)

⁻ Refer to [PKCS #11-Base] table 10 for footnotes

DES2 keys must always have their parity bits properly set as described in FIPS PUB 46-3 (*i.e.*, each of the DES keys comprising a DES2 key must have its parity bits properly set). Attempting to create or unwrap a DES2 key with incorrect parity will return an error.

The following is a sample template for creating a double-length DES secret key object:

```
CK_OBJECT_CLASS class = CKO_SECRET_KEY;
CK_KEY_TYPE keyType = CKK_DES2;
CK_UTF8CHAR label[] = "A DES2 secret key object";
CK_BYTE value[16] = {...};
CK_BBOOL true = CK_TRUE;
CK_ATTRIBUTE template[] = {
    {CKA_CLASS, &class, sizeof(class)},
    {CKA_KEY_TYPE, &keyType, sizeof(keyType)},
    {CKA_TOKEN, &true, sizeof(true)},
    {CKA_LABEL, label, sizeof(label)-1},
    {CKA_ENCRYPT, &true, sizeof(true)},
    {CKA_VALUE, value, sizeof(value)}
};
```

CKA_CHECK_VALUE: The value of this attribute is derived from the key object by taking the first three bytes of the ECB encryption of a single block of null (0x00) bytes, using the default cipher associated with the key type of the secret key object.

2.16.3 DES3 secret key objects

DES3 secret key objects (object class **CKO_SECRET_KEY**, key type **CKK_DES3**) hold triple-length DES keys. The following table defines the DES3 secret key object attributes, in addition to the common attributes defined for this object class:

Table 70, DES3 Secret Key Object Attributes

Attribute	Data type	Meaning
CKA_VALUE1,4,6,7	Byte array	Key value (always 24 bytes long)

⁻ Refer to [PKCS #11-Base] table 10 for footnotes

DES3 keys must always have their parity bits properly set as described in FIPS PUB 46-3 (*i.e.*, each of the DES keys comprising a DES3 key must have its parity bits properly set). Attempting to create or unwrap a DES3 key with incorrect parity will return an error.

The following is a sample template for creating a triple-length DES secret key object:

```
CK_OBJECT_CLASS class = CKO_SECRET_KEY;
CK_KEY_TYPE keyType = CKK_DES3;
CK_UTF8CHAR label[] = "A DES3 secret key object";
CK_BYTE value[24] = {...};
```

CKA_CHECK_VALUE: The value of this attribute is derived from the key object by taking the first three bytes of the ECB encryption of a single block of null (0x00) bytes, using the default cipher associated with the key type of the secret key object.

2.16.4 Double-length DES key generation

The double-length DES key generation mechanism, denoted **CKM_DES2_KEY_GEN**, is a key generation mechanism for double-length DES keys. The DES keys making up a double-length DES key both have their parity bits set properly, as specified in FIPS PUB 46-3.

It does not have a parameter.

The mechanism contributes the **CKA_CLASS**, **CKA_KEY_TYPE**, and **CKA_VALUE** attributes to the new key. Other attributes supported by the double-length DES key type (specifically, the flags indicating which functions the key supports) may be specified in the template for the key, or else are assigned default initial values.

Double-length DES keys can be used with all the same mechanisms as triple-DES keys: **CKM_DES3_ECB**, **CKM_DES3_CBC**, **CKM_DES3_CBC_PAD**, **CKM_DES3_MAC_GENERAL**, and **CKM_DES3_MAC**. Triple-DES encryption with a double-length DES key is equivalent to encryption with a triple-length DES key with K1=K3 as specified in FIPS PUB 46-3.

When double-length DES keys are generated, it is token-dependent whether or not it is possible for either of the component DES keys to be "weak" or "semi-weak" keys.

2.16.5 Triple-length DES Order of Operations

Triple-length DES encryptions are carried out as specified in FIPS PUB 46-3: encrypt, decrypt, encrypt. Decryptions are carried out with the opposite three steps: decrypt, encrypt, decrypt. The mathematical representations of the encrypt and decrypt operations are as follows:

```
DES3-E(\{K1, K2, K3\}, P) = E(K3, D(K2, E(K1, P)))
DES3-D(\{K1, K2, K3\}, C) = D(K1, E(K2, D(K3, P)))
```

2.16.6 Triple-length DES in CBC Mode

Triple-length DES operations in CBC mode, with double or triple-length keys, are performed using outer CBC as defined in X9.52. X9.52 describes this mode as TCBC. The mathematical representations of the CBC encrypt and decrypt operations are as follows:

```
DES3-CBC-E(\{K1, K2, K3\}, P) = E(K3, D(K2, E(K1, P + I)))
DES3-CBC-D(\{K1, K2, K3\}, C) = D(K1, E(K2, D(K3, P))) + I
```

The value *I* is either an 8-byte initialization vector or the previous block of cipher text that is added to the current input block. The addition operation is used is addition modulo-2 (XOR).

2.16.7 DES and Triple length DES in OFB Mode

Table 71, DES and Triple Length DES in OFB Mode Mechanisms vs. Functions

				Function	ıs		
Mechanism	Encrypt & Decrypt	Sign & Verify	SR & VR ¹	Digest	Gen. Key/ Key Pair	Wrap & Unwrap	Derive
CKM_DES_OFB64	✓						
CKM_DES_OFB8	✓						
CKM_DES_CFB64	✓						
CKM_DES_CFB8	✓						

Cipher DES has a output feedback mode, DES-OFB, denoted **CKM_DES_OFB8** and **CKM_DES_OFB64**. It is a mechanism for single and multiple-part encryption and decryption with DES.

It has a parameter, an initialization vector for this mode. The initialization vector has the same length as the block size.

Constraints on key types and the length of data are summarized in the following table:

Table 72, OFB: Key And Data Length

Function	Key type	Input length	Output length	Comments
C_Encrypt	CKK_DES, CKK_DES2, CKK_DES3	any	same as input length	no final part
C_Decrypt	CKK_DES, CKK_DES2, CKK_DES3	any	same as input length	no final part

For this mechanism the **CK_MECHANISM_INFO** structure is as specified for CBC mode.

2.16.8 DES and Triple length DES in CFB Mode

Cipher DES has a cipher feedback mode, DES-CFB, denoted **CKM_DES_CFB8** and **CKM_DES_CFB64**. It is a mechanism for single and multiple-part encryption and decryption with DES.

It has a parameter, an initialization vector for this mode. The initialization vector has the same length as the block size.

Constraints on key types and the length of data are summarized in the following table:

Table 73, CFB: Key And Data Length

Function	Key type	Input length	Output length	Comments
C_Encrypt	CKK_DES, CKK_DES2, CKK_DES3	any	same as input length	no final part
C_Decrypt	CKK_DES, CKK_DES2, CKK_DES3	any	same as input length	no final part

For this mechanism the **CK_MECHANISM_INFO** structure is as specified for CBC mode.

2.17 Double and Triple-length DES CMAC

Table 74, Double and Triple-length DES CMAC Mechanisms vs. Functions

	Functions						
Mechanism	Encrypt & Decrypt	Sign & Verify	SR & VR ¹	Digest	Gen. Key/ Key Pair	Wrap & Unwrap	Derive
CKM_DES3_CMAC_GENERAL		✓					
CKM_DES3_CMAC		✓					

¹ SR = SignRecover, VR = VerifyRecover.

The following additional DES3 mechanisms have been added.

2.17.1 Definitions

Mechanisms:

CKM_DES3_CMAC_GENERAL CKM DES3 CMAC

2.17.2 Mechanism parameters

CKM_DES3_CMAC_GENERAL uses the existing **CK_MAC_GENERAL_PARAMS** structure. CKM_DES3_CMAC does not use a mechanism parameter.

2.17.3 General-length DES3-MAC

General-length DES3-CMAC, denoted **CKM_DES3_CMAC_GENERAL**, is a mechanism for single- and multiple-part signatures and verification with DES3 or DES2 keys, based on [NIST sp800-38b].

It has a parameter, a **CK_MAC_GENERAL_PARAMS** structure, which specifies the output length desired from the mechanism.

The output bytes from this mechanism are taken from the start of the final DES3 cipher block produced in the MACing process.

Constraints on key types and the length of data are summarized in the following table:

Table 75, General-length DES3-CMAC: Key And Data Length

Function	Key type	Data length	Signature length
C_Sign	CKK_DES3 CKK_DES2	any	0-block size, as specified in parameters
C_Verify	CKK_DES3 CKK_DES2	any	0-block size, as specified in parameters

Reference [NIST sp800-38b] recommends that the output MAC is not truncated to less than 64 bits (which means using the entire block for DES). The MAC length must be specified before the communication starts, and must not be changed during the lifetime of the key. It is the caller's responsibility to follow these rules.

For this mechanism, the *ulMinKeySize* and *ulMaxKeySize* fields of the **CK_MECHANISM_INFO** structure are not used

2.17.4 DES3-CMAC

DES3-CMAC, denoted **CKM_DES3_CMAC**, is a special case of the general-length DES3-CMAC mechanism. DES3-MAC always produces and verifies MACs that are a full block size in length, since the DES3 block length is the minimum output length recommended by [NIST sp800-38b].

Constraints on key types and the length of data are summarized in the following table:

Table 76, DES3-CMAC: Key And Data Length

Function	Key type	Data length	Signature length
C_Sign	CKK_DES3 CKK_DES2	any	Block size (8 bytes)
C_Verify	CKK_DES3 CKK_DES2	any	Block size (8 bytes)

For this mechanism, the *ulMinKeySize* and *ulMaxKeySize* fields of the **CK_MECHANISM_INFO** structure are not used.

2.18 SHA-1

Table 77, SHA-1 Mechanisms vs. Functions

	Functions			ıs	3		
Mechanism	Encrypt & Decrypt	Sign & Verify	SR & VR ¹	Digest	Gen. Key/ Key Pair	Wrap & Unwrap	Derive
CKM_SHA_1				✓			
CKM_SHA_1_HMAC_GENERAL		✓					
CKM_SHA_1_HMAC		✓					
CKM_SHA1_KEY_DERIVATION							✓

2.18.1 Definitions

Mechanisms:

CKM SHA 1

CKM_SHA_1_HMAC

CKM SHA 1 HMAC GENERAL

CKM SHA1 KEY DERIVATION

CKK_SHA_1_HMAC

2.18.2 SHA-1 digest

The SHA-1 mechanism, denoted **CKM_SHA_1**, is a mechanism for message digesting, following the Secure Hash Algorithm with a 160-bit message digest defined in FIPS PUB 180-2.

It does not have a parameter.

Constraints on the length of input and output data are summarized in the following table. For single-part digesting, the data and the digest may begin at the same location in memory.

Table 78, SHA-1: Data Length

Function	Input length	Digest length
C_Digest	any	20

2.18.3 General-length SHA-1-HMAC

The general-length SHA-1-HMAC mechanism, denoted **CKM_SHA_1_HMAC_GENERAL**, is a mechanism for signatures and verification. It uses the HMAC construction, based on the SHA-1 hash function. The keys it uses are generic secret keys and CKK_SHA_1_HMAC.

It has a parameter, a **CK_MAC_GENERAL_PARAMS**, which holds the length in bytes of the desired output. This length should be in the range 0-20 (the output size of SHA-1 is 20 bytes). Signatures (MACs) produced by this mechanism will be taken from the start of the full 20-byte HMAC output.

Table 79, General-length SHA-1-HMAC: Key And Data Length

Function	Key type	Data length	Signature length
C_Sign	generic secret	any	0-20, depending on parameters
C_Verify	generic secret	any	0-20, depending on parameters

2.18.4 SHA-1-HMAC

The SHA-1-HMAC mechanism, denoted **CKM_SHA_1_HMAC**, is a special case of the general-length SHA-1-HMAC mechanism in Section 2.18.3.

It has no parameter, and always produces an output of length 20.

2.18.5 SHA-1 key derivation

SHA-1 key derivation, denoted **CKM_SHA1_KEY_DERIVATION**, is a mechanism which provides the capability of deriving a secret key by digesting the value of another secret key with SHA-1.

The value of the base key is digested once, and the result is used to make the value of derived secret key.

- If no length or key type is provided in the template, then the key produced by this mechanism will be a generic secret key. Its length will be 20 bytes (the output size of SHA-1).
- If no key type is provided in the template, but a length is, then the key produced by this mechanism will be a generic secret key of the specified length.
- If no length was provided in the template, but a key type is, then that key type must have a well-defined length. If it does, then the key produced by this mechanism will be of the type specified in the template. If it doesn't, an error will be returned.
- If both a key type and a length are provided in the template, the length must be compatible with that key type. The key produced by this mechanism will be of the specified type and length.

If a DES, DES2, or CDMF key is derived with this mechanism, the parity bits of the key will be set properly.

If the requested type of key requires more than 20 bytes, such as DES3, an error is generated.

This mechanism has the following rules about key sensitivity and extractability:

- The CKA_SENSITIVE and CKA_EXTRACTABLE attributes in the template for the new key can both
 be specified to be either CK_TRUE or CK_FALSE. If omitted, these attributes each take on some
 default value.
- If the base key has its CKA_ALWAYS_SENSITIVE attribute set to CK_FALSE, then the derived key
 will as well. If the base key has its CKA_ALWAYS_SENSITIVE attribute set to CK_TRUE, then the
 derived key has its CKA_ALWAYS_SENSITIVE attribute set to the same value as its
 CKA_SENSITIVE attribute.
- Similarly, if the base key has its **CKA_NEVER_EXTRACTABLE** attribute set to CK_FALSE, then the derived key will, too. If the base key has its **CKA_NEVER_EXTRACTABLE** attribute set to

CK_TRUE, then the derived key has its **CKA_NEVER_EXTRACTABLE** attribute set to the *opposite* value from its **CKA_EXTRACTABLE** attribute.

2.19 SHA-224

Table 80, SHA-224 Mechanisms vs. Functions

				Function	S		
Mechanism	Encrypt & Decrypt	Sign & Verify	SR & VR ¹	Digest	Gen. Key/ Key Pair	Wrap & Unwrap	Derive
CKM_SHA224				✓			
CKM_SHA224_HMAC		✓					
CKM_SHA224_HMAC_GENERAL		✓					
CKM_SHA224_RSA_PKCS		✓					
CKM_SHA224_RSA_PKCS_PSS		✓					
CKM_SHA224_KEY_DERIVATION							✓

2.19.1 Definitions

Mechanisms:

CKM SHA224

CKM_SHA224_HMAC

CKM SHA224 HMAC GENERAL

CKM_SHA224_KEY_DERIVATION

CKK_SHA224_HMAC

2.19.2 SHA-224 digest

The SHA-224 mechanism, denoted **CKM_SHA224**, is a mechanism for message digesting, following the Secure Hash Algorithm with a 224-bit message digest defined in 0.

It does not have a parameter.

Constraints on the length of input and output data are summarized in the following table. For single-part digesting, the data and the digest may begin at the same location in memory.

Table 81, SHA-224: Data Length

Function	Input length	Digest length
C_Digest	any	28

2.19.3 General-length SHA-224-HMAC

The general-length SHA-224-HMAC mechanism, denoted **CKM_SHA224_HMAC_GENERAL**, is the same as the general-length SHA-1-HMAC mechanism except that it uses the HMAC construction based on the SHA-224 hash function and length of the output should be in the range 0-28. The keys it uses are generic secret keys and CKK_SHA224_HMAC. FIPS-198 compliant tokens may require the key length to be at least 14 bytes; that is, half the size of the SHA-224 hash output.

It has a parameter, a **CK_MAC_GENERAL_PARAMS**, which holds the length in bytes of the desired output. This length should be in the range 0-28 (the output size of SHA-224 is 28 bytes). FIPS-198 compliant tokens may constrain the output length to be at least 4 or 14 (half the maximum length).

Signatures (MACs) produced by this mechanism will be taken from the start of the full 28-byte HMAC output.

Table 82, General-length SHA-224-HMAC: Key And Data Length

Function	Key type	Data length	Signature length
C_Sign	generic secret	Any	0-28, depending on parameters
C_Verify	generic secret	Any	0-28, depending on parameters

2.19.4 SHA-224-HMAC

The SHA-224-HMAC mechanism, denoted **CKM_SHA224_HMAC**, is a special case of the general-length SHA-224-HMAC mechanism.

It has no parameter, and always produces an output of length 28.

2.19.5 SHA-224 key derivation

SHA-224 key derivation, denoted **CKM_SHA224_KEY_DERIVATION**, is the same as the SHA-1 key derivation mechanism in Section 12.21.5 except that it uses the SHA-224 hash function and the relevant length is 28 bytes.

2.20 SHA-256

Table 83, SHA-256 Mechanisms vs. Functions

	Functions						
Mechanism	Encrypt & Decrypt	Sign & Verify	SR & VR ¹	Digest	Gen. Key/ Key Pair	Wrap & Unwrap	Derive
CKM_SHA256				✓			
CKM_SHA256_HMAC_GENERAL		✓					
CKM_SHA256_HMAC		✓					
CKM_SHA256_KEY_DERIVATION							✓

2.20.1 Definitions

Mechanisms:

CKM_SHA256

CKM_SHA256_HMAC

CKM_SHA256_HMAC_GENERAL

CKM_SHA256_KEY_DERIVATION

CKK_SHA256_HMAC

2.20.2 SHA-256 digest

The SHA-256 mechanism, denoted **CKM_SHA256**, is a mechanism for message digesting, following the Secure Hash Algorithm with a 256-bit message digest defined in FIPS PUB 180-2.

It does not have a parameter.

Constraints on the length of input and output data are summarized in the following table. For single-part digesting, the data and the digest may begin at the same location in memory.

Table 84, SHA-256: Data Length

Function	Input length	Digest length
C_Digest	any	32

2.20.3 General-length SHA-256-HMAC

The general-length SHA-256-HMAC mechanism, denoted **CKM_SHA256_HMAC_GENERAL**, is the same as the general-length SHA-1-HMAC mechanism in Section 2.18.3, except that it uses the HMAC construction based on the SHA-256 hash function and length of the output should be in the range 0-32. The keys it uses are generic secret keys and CKK_SHA256_HMAC. FIPS-198 compliant tokens may require the key length to be at least 16 bytes; that is, half the size of the SHA-256 hash output.

It has a parameter, a **CK_MAC_GENERAL_PARAMS**, which holds the length in bytes of the desired output. This length should be in the range 0-32 (the output size of SHA-256 is 32 bytes). FIPS-198 compliant tokens may constrain the output length to be at least 4 or 16 (half the maximum length). Signatures (MACs) produced by this mechanism will be taken from the start of the full 32-byte HMAC output.

Table 85, General-length SHA-256-HMAC: Key And Data Length

Function	Key type	Data length	Signature length
C_Sign	generic secret	Any	0-32, depending on parameters
C_Verify	generic secret	Any	0-32, depending on parameters

2.20.4 SHA-256-HMAC

The SHA-256-HMAC mechanism, denoted **CKM_SHA256_HMAC**, is a special case of the general-length SHA-256-HMAC mechanism in Section 2.20.3.

It has no parameter, and always produces an output of length 32.

2.20.5 SHA-256 key derivation

SHA-256 key derivation, denoted CKM_SHA256_KEY_DERIVATION, is the same as the SHA-1 key derivation mechanism in Section 2.18.5, except that it uses the SHA-256 hash function and the relevant length is 32 bytes.

2.21 SHA-384

Table 86, SHA-384 Mechanisms vs. Functions

	Functions						
Mechanism	Encrypt & Decrypt	Sign & Verify	SR & VR ¹	Digest	Gen. Key/ Key Pair	Wrap & Unwrap	Derive
CKM_SHA384				✓			
CKM_SHA384_HMAC_GENERAL		✓					
CKM_SHA384_HMAC		✓					
CKM_SHA384_KEY_DERIVATION							✓

2.21.1 Definitions

CKM_SHA384 CKM_SHA384_HMAC CKM_SHA384_HMAC_GENERAL CKK SHA384 HMAC

2.21.2 SHA-384 digest

The SHA-384 mechanism, denoted **CKM_SHA384**, is a mechanism for message digesting, following the Secure Hash Algorithm with a 384-bit message digest defined in FIPS PUB 180-2.

It does not have a parameter.

Constraints on the length of input and output data are summarized in the following table. For single-part digesting, the data and the digest may begin at the same location in memory.

Table 87, SHA-384: Data Length

Function	Input length	Digest length
C_Digest	any	48

2.21.3 General-length SHA-384-HMAC

The general-length SHA-384-HMAC mechanism, denoted **CKM_SHA384_HMAC_GENERAL**, is the same as the general-length SHA-1-HMAC mechanism in Section 2.18.3, except that it uses the HMAC construction based on the SHA-384 hash function and length of the output should be in the range 0-48.

2.21.4 SHA-384-HMAC

The SHA-384-HMAC mechanism, denoted **CKM_SHA384_HMAC**, is a special case of the general-length SHA-384-HMAC mechanism.

It has no parameter, and always produces an output of length 48.

2.21.5 SHA-384 key derivation

SHA-384 key derivation, denoted **CKM_SHA384_KEY_DERIVATION**, is the same as the SHA-1 key derivation mechanism in Section 2.18.5, except that it uses the SHA-384 hash function and the relevant length is 48 bytes.

2.22 SHA-512

Table 88, SHA-512 Mechanisms vs. Functions

		Functions					
Mechanism	Encrypt &	Sign &	SR &	Digest	Gen.	Wrap &	Derive
	Decrypt	Verify	VR ¹		Key/ Key Pair	Unwrap	
CKM_SHA512				√			
CKM_SHA512_HMAC_GENERAL		✓					
CKM_SHA512_HMAC		✓					
CKM_SHA512_KEY_DERIVATION							✓

2.22.1 Definitions

CKM_SHA512 CKM_SHA512_HMAC CKM_SHA512_HMAC_GENERAL CKM_SHA512_KEY_DERIVATION

CKK_SHA512_HMAC

2.22.2 SHA-512 digest

The SHA-512 mechanism, denoted **CKM_SHA512**, is a mechanism for message digesting, following the Secure Hash Algorithm with a 512-bit message digest defined in FIPS PUB 180-2.

It does not have a parameter.

Constraints on the length of input and output data are summarized in the following table. For single-part digesting, the data and the digest may begin at the same location in memory.

Table 89, SHA-512: Data Length

Function	Input length	Digest length
C_Digest	any	64

2.22.3 General-length SHA-512-HMAC

The general-length SHA-512-HMAC mechanism, denoted **CKM_SHA512_HMAC_GENERAL**, is the same as the general-length SHA-1-HMAC mechanism in Section 2.18.3, except that it uses the HMAC construction based on the SHA-512 hash function and length of the output should be in the range 0-64.

2.22.4 SHA-512-HMAC

The SHA-512-HMAC mechanism, denoted **CKM_SHA512_HMAC**, is a special case of the general-length SHA-512-HMAC mechanism.

It has no parameter, and always produces an output of length 64.

2.22.5 SHA-512 key derivation

SHA-512 key derivation, denoted **CKM_SHA512_KEY_DERIVATION**, is the same as the SHA-1 key derivation mechanism in Section 2.18.5, except that it uses the SHA-512 hash function and the relevant length is 64 bytes.

2.23 SHA-512/224

Table 90, SHA-512/224 Mechanisms vs. Functions

	Functions						
Mechanism	Encrypt & Decrypt	Sign & Verify	SR & VR ¹	Digest	Gen. Key/ Key Pair	Wrap & Unwrap	Derive
CKM_SHA512_224				✓			
CKM_SHA512_224_HMAC_GENERAL		√					
CKM_SHA512_224_HMAC		√					
CKM_SHA512_224_KEY_DERIVATION							✓

2.23.1 Definitions

CKM_SHA512_224

CKM_SHA512_224_HMAC CKM_SHA512_224_HMAC_GENERAL CKM_SHA512_224_KEY_DERIVATION

CKK_SHA512_224_HMAC

2.23.2 SHA-512/224 digest

The SHA-512/224 mechanism, denoted **CKM_SHA512_224**, is a mechanism for message digesting, following the Secure Hash Algorithm defined in FIPS PUB 180-4, section 5.3.6. It is based on a 512-bit message digest with a distinct initial hash value and truncated to 224 bits. **CKM_SHA512_224** is the same as **CKM_SHA512_T** with a parameter value of 224.

It does not have a parameter.

Constraints on the length of input and output data are summarized in the following table. For single-part digesting, the data and the digest may begin at the same location in memory.

Table 91, SHA-512/224: Data Length

Function	Input length	Digest length
C_Digest	any	28

2.23.3 General-length SHA-512-HMAC

The general-length SHA-512/224-HMAC mechanism, denoted **CKM_SHA512_224_HMAC_GENERAL**, is the same as the general-length SHA-1-HMAC mechanism in Section 2.18.3, except that it uses the HMAC construction based on the SHA-512/224 hash function and length of the output should be in the range 0-28.

2.23.4 SHA-512/224-HMAC

The SHA-512-HMAC mechanism, denoted **CKM_SHA512_224_HMAC**, is a special case of the general-length SHA-512/224-HMAC mechanism.

It has no parameter, and always produces an output of length 28.

2.23.5 SHA-512/224 key derivation

The SHA-512/224 key derivation, denoted **CKM_SHA512_224_KEY_DERIVATION**, is the same as the SHA-512 key derivation mechanism in section 2.25.5, except that it uses the SHA-512/224 hash function and the relevant length is 28 bytes.

2.24 SHA-512/256

Table 92, SHA-512/256 Mechanisms vs. Functions

	Functions						
Mechanism	Encrypt & Decrypt	Sign & Verify	SR & VR ¹	Digest	Gen. Key/ Key Pair	Wrap & Unwrap	Derive
CKM_SHA512_256				√			
CKM_SHA512_256_HMAC_GENERAL		✓					
CKM_SHA512_256_HMAC		✓					
CKM_SHA512_256_KEY_DERIVATION							✓

2.24.1 Definitions

CKM_SHA512_256

CKM_SHA512_256_HMAC

CKM SHA512 256 HMAC GENERAL

CKM_SHA512_256_KEY_DERIVATION

CKK_SHA512_256_HMAC

2.24.2 SHA-512/256 digest

The SHA-512/256 mechanism, denoted **CKM_SHA512_256**, is a mechanism for message digesting, following the Secure Hash Algorithm defined in FIPS PUB 180-4, section 5.3.6. It is based on a 512-bit message digest with a distinct initial hash value and truncated to 256 bits. **CKM_SHA512_256** is the same as **CKM_SHA512_T** with a parameter value of 256.

It does not have a parameter.

Constraints on the length of input and output data are summarized in the following table. For single-part digesting, the data and the digest may begin at the same location in memory.

Table 93, SHA-512/256: Data Length

Function	Input length	Digest length
C_Digest	any	32

2.24.3 General-length SHA-512-HMAC

The general-length SHA-512/256-HMAC mechanism, denoted **CKM_SHA512_256_HMAC_GENERAL**, is the same as the general-length SHA-1-HMAC mechanism in Section 2.18.3, except that it uses the HMAC construction based on the SHA-512/256 hash function and length of the output should be in the range 0-32.

2.24.4 SHA-512/256-HMAC

The SHA-512-HMAC mechanism, denoted **CKM_SHA512_256_HMAC**, is a special case of the general-length SHA-512/256-HMAC mechanism.

It has no parameter, and always produces an output of length 32.

2.24.5 SHA-512/256 key derivation

The SHA-512/256 key derivation, denoted **CKM_SHA512_256_KEY_DERIVATION**, is the same as the SHA-512 key derivation mechanism in section 2.25.5, except that it uses the SHA-512/256 hash function and the relevant length is 32 bytes.

2.25 SHA-512/t

Table 94, SHA-512 / t Mechanisms vs. Functions

	Functions							
Mechanism	Encrypt & Decrypt	Sign & Verify	SR & VR ¹	Digest	Gen. Key/ Key Pair	Wrap & Unwrap	Derive	
CKM_SHA512_T				✓				
CKM_SHA512_T_HMAC_GENERAL		✓						

	Functions							
Mechanism	Encrypt & Decrypt	Sign & Verify	SR & VR ¹	Digest	Gen. Key/ Key Pair	Wrap & Unwrap	Derive	
CKM_SHA512_T_HMAC		✓						
CKM_SHA512_T_KEY_DERIVATION							✓	

2.25.1 Definitions

CKM_SHA512_T CKM_SHA512_T_HMAC CKM_SHA512_T_HMAC_GENERAL CKM_SHA512_T_KEY_DERIVATION

CKK_SHA512_T_HMAC

2.25.2 SHA-512/t digest

The SHA-512/t mechanism, denoted **CKM_SHA512_T**, is a mechanism for message digesting, following the Secure Hash Algorithm defined in FIPS PUB 180-4, section 5.3.6. It is based on a 512-bit message digest with a distinct initial hash value and truncated to t bits.

It has a parameter, a **CK_MAC_GENERAL_PARAMS**, which holds the value of t in bits. The length in bytes of the desired output should be in the range of $0-\lceil t/8 \rceil$, where 0 < t < 512, and t < > 384.

Constraints on the length of input and output data are summarized in the following table. For single-part digesting, the data and the digest may begin at the same location in memory.

Table 95, SHA-512/256: Data Length

Function	Input length	Digest length
C_Digest	any	\[\tag{t/8}, where 0 < t < 512, and t <> 384 \]

2.25.3 General-length SHA-512-HMAC

The general-length SHA-512/256-HMAC mechanism, denoted **CKM_SHA512_T_HMAC_GENERAL**, is the same as the general-length SHA-1-HMAC mechanism in Section 2.18.3, except that it uses the HMAC construction based on the SHA-512/t hash function and length of the output should be in the range $0 - \lceil t/8 \rceil$, where 0 < t < 512, and t <> 384.

2.25.4 SHA-512/t-HMAC

The SHA-512-HMAC mechanism, denoted **CKM_SHA512_T_HMAC**, is a special case of the general-length SHA-512/256-HMAC mechanism.

It has a parameter, a **CK_MAC_GENERAL_PARAMS**, which holds the value of t in bits. The length in bytes of the desired output should be in the range of $0-\lceil t/8 \rceil$, where 0 < t < 512, and t <> 384.

2.25.5 SHA-512/t key derivation

The SHA-512/256 key derivation, denoted **CKM_SHA512_T_KEY_DERIVATION**, is the same as the SHA-512 key derivation mechanism in section 2.25.5, except that it uses the SHA-512/256 hash function and the relevant length is $\lceil t/8 \rceil$ bytes, where 0 < t < 512, and t <> 384.

2.26 PKCS #5 and PKCS #5-style password-based encryption (PBE)

The mechanisms in this section are for generating keys and IVs for performing password-based encryption. The method used to generate keys and IVs is specified in PKCS #5.

Table 96, PKCS 5 Mechanisms vs. Functions

	Functions							
Mechanism	Encrypt & Decrypt	Sign & Verify	SR & VR ¹	Digest	Gen. Key/ Key Pair	Wrap & Unwrap	Derive	
CKM_PBE_SHA1_DES3_EDE_CBC					√			
CKM_PBE_SHA1_DES2_EDE_CBC					✓			
CKM_PBA_SHA1_WITH_SHA1_HMAC					✓			
CKM_PKCS5_PBKD2					✓			

2.26.1 Definitions

Mechanisms:

CKM_PBE_SHA1_DES3_EDE_CBC
CKM_PBE_SHA1_DES2_EDE_CBC
CKM_PKCS5_PBKD2
CKM_PBA_SHA1_WITH_SHA1_HMAC

2.26.2 Password-based encryption/authentication mechanism parameters

◆ CK_PBE_PARAMS; CK_PBE_PARAMS_PTR

CK_PBE_PARAMS is a structure which provides all of the necessary information required by the CKM_PBE mechanisms (see PKCS #5 and PKCS #12 for information on the PBE generation mechanisms) and the CKM_PBA_SHA1_WITH_SHA1_HMAC mechanism. It is defined as follows:

```
typedef struct CK_PBE_PARAMS {
   CK_BYTE_PTR pInitVector;
   CK_UTF8CHAR_PTR pPassword;
   CK_ULONG ulPasswordLen;
   CK_BYTE_PTR pSalt;
   CK_ULONG ulSaltLen;
   CK_ULONG ulIteration;
} CK_PBE_PARAMS;
```

The fields of the structure have the following meanings:

plnitVector pointer to the location that receives the 8-byte initialization vector (IV), if an IV is required;

pPassword points to the password to be used in the PBE key generation;

ulPasswordLen length in bytes of the password information;

pSalt points to the salt to be used in the PBE key generation;

ulSaltLen length in bytes of the salt information;

ullteration number of iterations required for the generation.

CK_PBE_PARAMS_PTR is a pointer to a CK_PBE_PARAMS.

2.26.3 PKCS #5 PBKDF2 key generation mechanism parameters

◆ CK_PKCS5_PBKD2_PSEUDO_RANDOM_FUNCTION_TYPE;
CK PKCS5_PBKD2_PSEUDO_RANDOM_FUNCTION_TYPE_PTR

CK_PKCS5_PBKD2_PSEUDO_RANDOM_FUNCTION_TYPE is used to indicate the Pseudo-Random Function (PRF) used to generate key bits using PKCS #5 PBKDF2. It is defined as follows:

typedef CK_ULONG CK_PKCS5_PBKD2_PSEUDO_RANDOM_FUNCTION_TYPE;

The following PRFs are defined in PKCS #5 v2.1. The following table lists the defined functions.

Table 97, PKCS #5 PBKDF2 Key Generation: Pseudo-random functions

PRF Identifier	Value	Parameter Type
CKP_PKCS5_PBKD2_HMAC_SHA1	0x0000001UL	No Parameter. <i>pPrfData</i> must be NULL and <i>ulPrfDataLen</i> must be zero.
CKP_PKCS5_PBKD2_HMAC_GOSTR3411	0x00000002UL	This PRF uses GOST R34.11-94 hash to produce secret key value. pPrfData should point to DERencoded OID, indicating GOSTR34.11-94 parameters. uIPrfDataLen holds encoded OID length in bytes. If pPrfData is set to NULL_PTR, then id-GostR3411-94-CryptoProParamSet parameters will be used (RFC 4357, 11.2), and uIPrfDataLen must be 0.
CKP_PKCS5_PBKD2_HMAC_SHA224	0x00000003UL	No Parameter. <i>pPrfData</i> must be NULL and <i>ulPrfDataLen</i> must be zero.
CKP_PKCS5_PBKD2_HMAC_SHA256	0x00000004UL	No Parameter. <i>pPrfData</i> must be NULL and <i>ulPrfDataLen</i> must be zero.
CKP_PKCS5_PBKD2_HMAC_SHA384	0x0000005UL	No Parameter. <i>pPrfData</i> must be NULL and <i>ulPrfDataLen</i> must be zero.
CKP_PKCS5_PBKD2_HMAC_SHA512	0x00000006UL	No Parameter. <i>pPrfData</i> must be NULL and <i>ulPrfDataLen</i> must be zero.

CKP_PKCS5_PBKD2_HMAC_SHA512_224	0x00000007UL	No Parameter. <i>pPrfData</i> must be NULL and <i>ulPrfDataLen</i> must be zero.
CKP_PKCS5_PBKD2_HMAC_SHA512_256	0x00000008UL	No Parameter. <i>pPrfData</i> must be NULL and <i>ulPrfDataLen</i> must be zero.

CK_PKCS5_PBKD2_PSEUDO_RANDOM_FUNCTION_TYPE_PTR is a pointer to a CK_PKCS5_PBKD2_PSEUDO_RANDOM_FUNCTION_TYPE.

◆ CK_PKCS5_PBKDF2_SALT_SOURCE_TYPE; CK PKCS5 PBKDF2 SALT SOURCE TYPE PTR

CK_PKCS5_PBKDF2_SALT_SOURCE_TYPE is used to indicate the source of the salt value when deriving a key using PKCS #5 PBKDF2. It is defined as follows:

```
typedef CK ULONG CK PKCS5 PBKDF2 SALT SOURCE TYPE;
```

The following salt value sources are defined in PKCS #5 v2.1. The following table lists the defined sources along with the corresponding data type for the *pSaltSourceData* field in the **CK_PKCS5_PBKD2_PARAMPARAMS2** structure defined below.

Table 98, PKCS #5 PBKDF2 Key Generation: Salt sources

Source Identifier	Value	Data Type
CKZ_SALT_SPECIFIED	0x00000001	Array of CK_BYTE containing the value of the salt value.

CK_PKCS5_PBKDF2_SALT_SOURCE_TYPE_PTR is a pointer to a CK_PKCS5_PBKDF2_SALT_SOURCE_TYPE.

◆ CK_PKCS5_PBKD2_PARAMSPARAMS2; CK_PKCS5_PBKD2_PARAMSPARAMS2_PTR

CK_PKCS5_PBKD2_PARAMSPARAMS2 is a structure that provides the parameters to the **CKM PKCS5 PBKD2** mechanism. The structure is defined as follows:

The fields of the structure have the following meanings:

saltSource source of the salt value

pSaltSourceData data used as the input for the salt source

ulSaltSourceDataLen length of the salt source input

iterations number of iterations to perform when generating each block of

random data

prf pseudo-random function used to generate the key

pPrfData data used as the input for PRF in addition to the salt value

ulPrfDataLen length of the input data for the PRF

pPassword points to the password to be used in the PBE key generation

ulPasswordLen length in bytes of the password information

CK_PKCS5_PBKD2_PARAMSPARAMS2_PTR is a pointer to a CK_PKCS5_PBKD2_PARAMSPARAMS2.

2.26.4 PKCS #5 PBKD2 key generation

PKCS #5 PBKDF2 key generation, denoted **CKM_PKCS5_PBKD2**, is a mechanism used for generating a secret key from a password and a salt value. This functionality is defined in PKCS#5 as PBKDF2.

It has a parameter, a CK_PKCS5_PBKD2_PARAMSPARAMS2 structure. The parameter specifies the salt value source, pseudo-random function, and iteration count used to generate the new key.

Since this mechanism can be used to generate any type of secret key, new key templates must contain the **CKA_KEY_TYPE** and **CKA_VALUE_LEN** attributes. If the key type has a fixed length the **CKA_VALUE_LEN** attribute may be omitted.

2.27 PKCS #12 password-based encryption/authentication mechanisms

The mechanisms in this section are for generating keys and IVs for performing password-based encryption or authentication. The method used to generate keys and IVs is based on a method that was specified in PKCS #12.

We specify here a general method for producing various types of pseudo-random bits from a password, p; a string of salt bits, s; and an iteration count, c. The "type" of pseudo-random bits to be produced is identified by an identification byte, ID, the meaning of which will be discussed later.

Let H be a hash function built around a compression function $f: \mathbb{Z}_2^u \times \mathbb{Z}_2^v \to \mathbb{Z}_2^u$ (that is, H has a chaining variable and output of length u bits, and the message input to the compression function of H is v bits). For MD2 and MD5, u=128 and v=512; for SHA-1, u=160 and v=512.

We assume here that u and v are both multiples of 8, as are the lengths in bits of the password and salt strings and the number n of pseudo-random bits required. In addition, u and v are of course nonzero.

- 1. Construct a string, D (the "diversifier"), by concatenating v/8 copies of ID.
- 2. Concatenate copies of the salt together to create a string S of length $v \mid s/v \mid$ bits (the final copy of the salt may be truncated to create S). Note that if the salt is the empty string, then so is S.
- 3. Concatenate copies of the password together to create a string P of length $v \lceil p/v \rceil$ bits (the final copy of the password may be truncated to create P). Note that if the password is the empty string, then so is P.
- 4. Set I=S||P| to be the concatenation of S and P.
- 5. Set *i*= *n*/*u* .
- 6. For i=1, 2, ..., j, do the following:

- a. Set $A = H^c(D||I)$, the c^{th} hash of D||I|. That is, compute the hash of D||I|; compute the hash of that hash; etc.; continue in this fashion until a total of c hashes have been computed, each on the result of the previous hash.
- b. Concatenate copies of A_i to create a string B of length v bits (the final copy of A_i may be truncated to create B).
- c. Treating I as a concatenation I_0 , I_1 , ..., I_{k-1} of v-bit blocks, where $k = \lceil s/v \rceil + \lceil p/v \rceil$, modify I by setting $I_j = (I_j + B + 1) \mod 2^v$ for each j. To perform this addition, treat each v-bit block as a binary number represented most-significant bit first.
- 7. Concatenate $A_1, A_2, ..., A_i$ together to form a pseudo-random bit string, A.
- 8. Use the first *n* bits of *A* as the output of this entire process.

When the password-based encryption mechanisms presented in this section are used to generate a key and IV (if needed) from a password, salt, and an iteration count, the above algorithm is used. To generate a key, the identifier byte *ID* is set to the value 1; to generate an IV, the identifier byte *ID* is set to the value 2.

When the password based authentication mechanism presented in this section is used to generate a key from a password, salt, and an iteration count, the above algorithm is used. The identifier byte *ID* is set to the value 3.

2.27.1 SHA-1-PBE for 3-key triple-DES-CBC

SHA-1-PBE for 3-key triple-DES-CBC, denoted **CKM_PBE_SHA1_DES3_EDE_CBC**, is a mechanism used for generating a 3-key triple-DES secret key and IV from a password and a salt value by using the SHA-1 digest algorithm and an iteration count. The method used to generate the key and IV is described above. Each byte of the key produced will have its low-order bit adjusted, if necessary, so that a valid 3-key triple-DES key with proper parity bits is obtained.

It has a parameter, a **CK_PBE_PARAMS** structure. The parameter specifies the input information for the key generation process and the location of the application-supplied buffer which will receive the 8-byte IV generated by the mechanism.

The key and IV produced by this mechanism will typically be used for performing password-based encryption.

2.27.2 SHA-1-PBE for 2-key triple-DES-CBC

SHA-1-PBE for 2-key triple-DES-CBC, denoted **CKM_PBE_SHA1_DES2_EDE_CBC**, is a mechanism used for generating a 2-key triple-DES secret key and IV from a password and a salt value by using the SHA-1 digest algorithm and an iteration count. The method used to generate the key and IV is described above. Each byte of the key produced will have its low-order bit adjusted, if necessary, so that a valid 2-key triple-DES key with proper parity bits is obtained.

It has a parameter, a **CK_PBE_PARAMS** structure. The parameter specifies the input information for the key generation process and the location of the application-supplied buffer which will receive the 8-byte IV generated by the mechanism.

The key and IV produced by this mechanism will typically be used for performing password-based encryption.

2.27.3 SHA-1-PBA for SHA-1-HMAC

SHA-1-PBA for SHA-1-HMAC, denoted **CKM_PBA_SHA1_WITH_SHA1_HMAC**, is a mechanism used for generating a 160-bit generic secret key from a password and a salt value by using the SHA-1 digest algorithm and an iteration count. The method used to generate the key is described above.

It has a parameter, a **CK_PBE_PARAMS** structure. The parameter specifies the input information for the key generation process. The parameter also has a field to hold the location of an application-supplied buffer which will receive an IV; for this mechanism, the contents of this field are ignored, since authentication with SHA-1-HMAC does not require an IV.

The key generated by this mechanism will typically be used for computing a SHA-1 HMAC to perform password-based authentication (not *password-based encryption*). At the time of this writing, this is primarily done to ensure the integrity of a PKCS #12 PDU.

2.28 SSL

Table 99, SSL Mechanisms vs. Functions

	Functions							
Mechanism	Encrypt & Decrypt	Sign & Verify	SR & VR ¹	Digest	Gen. Key/ Key Pair	Wrap & Unwrap	Derive	
CKM_SSL3_PRE_MASTER_KEY_GEN					✓			
CKM_SSL3_MASTER_KEY_DERIVE							✓	
CKM_SSL3_MASTER_KEY_DERIVE_DH							✓	
CKM_SSL3_KEY_AND_MAC_DERIVE							✓	
CKM_SSL3_MD5_MAC		✓						
CKM_SSL3_SHA1_MAC		✓						

2.28.1 Definitions

Mechanisms:

CKM_SSL3_PRE_MASTER_KEY_GEN
CKM_SSL3_MASTER_KEY_DERIVE
CKM_SSL3_KEY_AND_MAC_DERIVE
CKM_SSL3_MASTER_KEY_DERIVE_DH
CKM_SSL3_MD5_MAC
CKM_SSL3_SHA1_MAC

2.28.2 SSL mechanism parameters

♦ CK_SSL3_RANDOM_DATA

CK_SSL3_RANDOM_DATA is a structure which provides information about the random data of a client and a server in an SSL context. This structure is used by both the **CKM_SSL3_MASTER_KEY_DERIVE** and the **CKM_SSL3_KEY_AND_MAC_DERIVE** mechanisms. It is defined as follows:

```
typedef struct CK_SSL3_RANDOM_DATA {
   CK_BYTE_PTR pClientRandom;
   CK_ULONG ulClientRandomLen;
   CK_BYTE_PTR pServerRandom;
   CK_ULONG ulServerRandomLen;
} CK_SSL3_RANDOM_DATA;
```

The fields of the structure have the following meanings:

pClientRandom pointer to the client's random data

ulClientRandomLen length in bytes of the client's random data

pServerRandom pointer to the server's random data

ulServerRandomLen length in bytes of the server's random data

♦ CK_SSL3_MASTER_KEY_DERIVE_PARAMS;
CK SSL3 MASTER KEY DERIVE PARAMS PTR

CK_SSL3_MASTER_KEY_DERIVE_PARAMS is a structure that provides the parameters to the CKM SSL3 MASTER KEY DERIVE mechanism. It is defined as follows:

```
typedef struct CK_SSL3_MASTER_KEY_DERIVE_PARAMS {
   CK_SSL3_RANDOM_DATA RandomInfo;
   CK_VERSION_PTR pVersion;
} CK_SSL3_MASTER_KEY_DERIVE_PARAMS;
```

The fields of the structure have the following meanings:

RandomInfo client's and server's random data information.

pVersion pointer to a CK_VERSION structure which receives the SSL

protocol version information

CK_SSL3_MASTER_KEY_DERIVE_PARAMS_PTR is a pointer to a CK_SSL3_MASTER_KEY_DERIVE_PARAMS.

◆ CK SSL3 KEY MAT OUT; CK SSL3 KEY MAT OUT PTR

CK_SSL3_KEY_MAT_OUT is a structure that contains the resulting key handles and initialization vectors after performing a C_DeriveKey function with the **CKM_SSL3_KEY_AND_MAC_DERIVE** mechanism. It is defined as follows:

```
typedef struct CK_SSL3_KEY_MAT_OUT {
    CK_OBJECT_HANDLE hClientMacSecret;
    CK_OBJECT_HANDLE hServerMacSecret;
    CK_OBJECT_HANDLE hClientKey;
    CK_OBJECT_HANDLE hServerKey;
    CK_BYTE_PTR pIVClient;
    CK_BYTE_PTR pIVServer;
} CK_SSL3_KEY_MAT_OUT;
```

The fields of the structure have the following meanings:

hClientMacSecret key handle for the resulting Client MAC Secret key

hServerMacSecret key handle for the resulting Server MAC Secret key

hClientKey key handle for the resulting Client Secret key

hServerKey key handle for the resulting Server Secret key

pIVClient pointer to a location which receives the initialization vector (IV)

created for the client (if any)

pIVServer pointer to a location which receives the initialization vector (IV)

created for the server (if any)

CK_SSL3_KEY_MAT_OUT_PTR is a pointer to a CK_SSL3_KEY_MAT_OUT.

◆ CK SSL3 KEY MAT PARAMS; CK SSL3 KEY MAT PARAMS PTR

CK_SSL3_KEY_MAT_PARAMS is a structure that provides the parameters to the CKM SSL3 KEY AND MAC DERIVE mechanism. It is defined as follows:

```
typedef struct CK_SSL3_KEY_MAT_PARAMS {
   CK_ULONG ulMacSizeInBits;
   CK_ULONG ulKeySizeInBits;
   CK_ULONG ulIVSizeInBits;
   CK_BBOOL bIsExport;
   CK_SSL3_RANDOM_DATA RandomInfo;
   CK_SSL3_KEY_MAT_OUT_PTR pReturnedKeyMaterial;
} CK_SSL3_KEY_MAT_PARAMS;
```

The fields of the structure have the following meanings:

ulMacSizeInBits the length (in bits) of the MACing keys agreed upon during the

protocol handshake phase

ulKeySizeInBits the length (in bits) of the secret keys agreed upon during the

protocol handshake phase

ullVSizeInBits the length (in bits) of the IV agreed upon during the protocol

handshake phase. If no IV is required, the length should be set to 0

blsExport a Boolean value which indicates whether the keys have to be

derived for an export version of the protocol

RandomInfo client's and server's random data information.

pReturnedKeyMaterial points to a CK_SSL3_KEY_MAT_OUT structures which receives

the handles for the keys generated and the IVs

CK_SSL3_KEY_MAT_PARAMS_PTR is a pointer to a CK_SSL3_KEY_MAT_PARAMS.

2.28.3 Pre-master key generation

Pre-master key generation in SSL 3.0, denoted **CKM_SSL3_PRE_MASTER_KEY_GEN**, is a mechanism which generates a 48-byte generic secret key. It is used to produce the "pre_master" key used in SSL version 3.0 for RSA-like cipher suites.

It has one parameter, a **CK VERSION** structure, which provides the client's SSL version number.

The mechanism contributes the **CKA_CLASS**, **CKA_KEY_TYPE**, and **CKA_VALUE** attributes to the new key (as well as the **CKA_VALUE_LEN** attribute, if it is not supplied in the template). Other attributes may be specified in the template, or else are assigned default values.

The template sent along with this mechanism during a **C_GenerateKey** call may indicate that the object class is **CKO_SECRET_KEY**, the key type is **CKK_GENERIC_SECRET**, and the **CKA_VALUE_LEN** attribute has value 48. However, since these facts are all implicit in the mechanism, there is no need to specify any of them.

For this mechanism, the ulMinKeySize and ulMaxKeySize fields of the **CK_MECHANISM_INFO** structure both indicate 48 bytes.

2.28.4 Master key derivation

Master key derivation in SSL 3.0, denoted CKM_SSL3_MASTER_KEY_DERIVE, is a mechanism used to derive one 48-byte generic secret key from another 48-byte generic secret key. It is used to produce the "master secret" key used in the SSL protocol from the "pre master" key. This mechanism returns the value of the client version, which is built into the "pre master" key as well as a handle to the derived "master secret" kev.

It has a parameter, a CK_SSL3_MASTER_KEY_DERIVE_PARAMS structure, which allows for the passing of random data to the token as well as the returning of the protocol version number which is part of the pre-master key. This structure is defined in Section 2.28.

The mechanism contributes the CKA_CLASS, CKA_KEY_TYPE, and CKA_VALUE attributes to the new key (as well as the CKA VALUE LEN attribute, if it is not supplied in the template). Other attributes may be specified in the template; otherwise they are assigned default values.

The template sent along with this mechanism during a C DeriveKey call may indicate that the object class is CKO SECRET KEY, the key type is CKK GENERIC SECRET, and the CKA VALUE LEN attribute has value 48. However, since these facts are all implicit in the mechanism, there is no need to specify any of them.

This mechanism has the following rules about key sensitivity and extractability:

- The CKA SENSITIVE and CKA EXTRACTABLE attributes in the template for the new key can both be specified to be either CK_TRUE or CK_FALSE. If omitted, these attributes each take on some default value.
- If the base key has its CKA ALWAYS SENSITIVE attribute set to CK FALSE, then the derived key will as well. If the base key has its CKA ALWAYS SENSITIVE attribute set to CK TRUE, then the derived key has its CKA ALWAYS SENSITIVE attribute set to the same value as its **CKA SENSITIVE** attribute.
- Similarly, if the base key has its CKA NEVER EXTRACTABLE attribute set to CK FALSE, then the derived key will, too. If the base key has its CKA NEVER EXTRACTABLE attribute set to CK_TRUE, then the derived key has its CKA_NEVER_EXTRACTABLE attribute set to the opposite value from its CKA EXTRACTABLE attribute.

For this mechanism, the ulMinKeySize and ulMaxKeySize fields of the CK MECHANISM INFO structure both indicate 48 bytes.

Note that the CK VERSION structure pointed to by the CK SSL3 MASTER KEY DERIVE PARAMS structure's pVersion field will be modified by the C_DeriveKey call. In particular, when the call returns, this structure will hold the SSL version associated with the supplied pre master key.

Note that this mechanism is only useable for cipher suites that use a 48-byte "pre master" secret with an embedded version number. This includes the RSA cipher suites, but excludes the Diffie-Hellman cipher suites.

2.28.5 Master key derivation for Diffie-Hellman

Master key derivation for Diffie-Hellman in SSL 3.0, denoted CKM_SSL3_MASTER_KEY_DERIVE_DH, is a mechanism used to derive one 48-byte generic secret key from another arbitrary length generic secret key. It is used to produce the "master_secret" key used in the SSL protocol from the "pre_master" key.

It has a parameter, a CK_SSL3_MASTER_KEY_DERIVE_PARAMS structure, which allows for the passing of random data to the token. This structure is defined in Section 2.28. The pVersion field of the structure must be set to NULL PTR since the version number is not embedded in the "pre master" key as it is for RSA-like cipher suites.

The mechanism contributes the CKA_CLASS, CKA_KEY_TYPE, and CKA_VALUE attributes to the new key (as well as the CKA_VALUE_LEN attribute, if it is not supplied in the template). Other attributes may be specified in the template, or else are assigned default values.

The template sent along with this mechanism during a C_DeriveKey call may indicate that the object class is CKO SECRET KEY, the key type is CKK GENERIC SECRET, and the CKA VALUE LEN attribute has value 48. However, since these facts are all implicit in the mechanism, there is no need to specify any of them.

This mechanism has the following rules about key sensitivity and extractability:

- The CKA_SENSITIVE and CKA_EXTRACTABLE attributes in the template for the new key can both
 be specified to be either CK_TRUE or CK_FALSE. If omitted, these attributes each take on some
 default value.
- If the base key has its CKA_ALWAYS_SENSITIVE attribute set to CK_FALSE, then the derived key
 will as well. If the base key has its CKA_ALWAYS_SENSITIVE attribute set to CK_TRUE, then the
 derived key has its CKA_ALWAYS_SENSITIVE attribute set to the same value as its
 CKA_SENSITIVE attribute.
- Similarly, if the base key has its CKA_NEVER_EXTRACTABLE attribute set to CK_FALSE, then the
 derived key will, too. If the base key has its CKA_NEVER_EXTRACTABLE attribute set to
 CK_TRUE, then the derived key has its CKA_NEVER_EXTRACTABLE attribute set to the opposite
 value from its CKA_EXTRACTABLE attribute.

For this mechanism, the ulMinKeySize and ulMaxKeySize fields of the **CK_MECHANISM_INFO** structure both indicate 48 bytes.

Note that this mechanism is only useable for cipher suites that do not use a fixed length 48-byte "pre_master" secret with an embedded version number. This includes the Diffie-Hellman cipher suites, but excludes the RSA cipher suites.

2.28.6 Key and MAC derivation

Key, MAC and IV derivation in SSL 3.0, denoted **CKM_SSL3_KEY_AND_MAC_DERIVE**, is a mechanism used to derive the appropriate cryptographic keying material used by a "CipherSuite" from the "master_secret" key and random data. This mechanism returns the key handles for the keys generated in the process, as well as the IVs created.

It has a parameter, a **CK_SSL3_KEY_MAT_PARAMS** structure, which allows for the passing of random data as well as the characteristic of the cryptographic material for the given CipherSuite and a pointer to a structure which receives the handles and IVs which were generated. This structure is defined in Section 2.28.

This mechanism contributes to the creation of four distinct keys on the token and returns two IVs (if IVs are requested by the caller) back to the caller. The keys are all given an object class of **CKO SECRET KEY**.

The two MACing keys ("client_write_MAC_secret" and "server_write_MAC_secret") are always given a type of **CKK_GENERIC_SECRET**. They are flagged as valid for signing, verification, and derivation operations.

The other two keys ("client_write_key" and "server_write_key") are typed according to information found in the template sent along with this mechanism during a **C_DeriveKey** function call. By default, they are flagged as valid for encryption, decryption, and derivation operations.

IVs will be generated and returned if the *ullVSizeInBits* field of the **CK_SSL3_KEY_MAT_PARAMS** field has a nonzero value. If they are generated, their length in bits will agree with the value in the *ullVSizeInBits* field.

All four keys inherit the values of the CKA_SENSITIVE, CKA_ALWAYS_SENSITIVE, CKA_EXTRACTABLE, and CKA_NEVER_EXTRACTABLE attributes from the base key. The template provided to C_DeriveKey may not specify values for any of these attributes which differ from those held by the base key.

Note that the **CK_SSL3_KEY_MAT_OUT** structure pointed to by the **CK_SSL3_KEY_MAT_PARAMS** structure's *pReturnedKeyMaterial* field will be modified by the **C_DeriveKey** call. In particular, the four key handle fields in the **CK_SSL3_KEY_MAT_OUT** structure will be modified to hold handles to the newly-created keys; in addition, the buffers pointed to by the **CK_SSL3_KEY_MAT_OUT** structure's *pIVClient* and *pIVServer* fields will have IVs returned in them (if IVs are requested by the caller). Therefore, these two fields must point to buffers with sufficient space to hold any IVs that will be returned.

This mechanism departs from the other key derivation mechanisms in Cryptoki in its returned information. For most key-derivation mechanisms, **C_DeriveKey** returns a single key handle as a result of a successful completion. However, since the **CKM_SSL3_KEY_AND_MAC_DERIVE** mechanism returns all of its key handles in the **CK_SSL3_KEY_MAT_OUT** structure pointed to by the **CK_SSL3_KEY_MAT_PARAMS** structure specified as the mechanism parameter, the parameter *phKey*

If a call to **C_DeriveKey** with this mechanism fails, then *none* of the four keys will be created on the token.

passed to **C DeriveKey** is unnecessary, and should be a NULL PTR.

2.28.7 MD5 MACing in SSL 3.0

MD5 MACing in SSL3.0, denoted **CKM_SSL3_MD5_MAC**, is a mechanism for single- and multiple-part signatures (data authentication) and verification using MD5, based on the SSL 3.0 protocol. This technique is very similar to the HMAC technique.

It has a parameter, a **CK_MAC_GENERAL_PARAMS**, which specifies the length in bytes of the signatures produced by this mechanism.

Constraints on key types and the length of input and output data are summarized in the following table:

Table 100, MD5 MACing in SSL 3.0: Key And Data Length

Function	Key type	Data length	Signature length
C_Sign	generic secret	any	4-8, depending on parameters
C_Verify	generic secret	any	4-8, depending on parameters

For this mechanism, the *ulMinKeySize* and *ulMaxKeySize* fields of the **CK_MECHANISM_INFO** structure specify the supported range of generic secret key sizes, in bits.

2.28.8 SHA-1 MACing in SSL 3.0

SHA-1 MACing in SSL3.0, denoted **CKM_SSL3_SHA1_MAC**, is a mechanism for single- and multiple-part signatures (data authentication) and verification using SHA-1, based on the SSL 3.0 protocol. This technique is very similar to the HMAC technique.

It has a parameter, a **CK_MAC_GENERAL_PARAMS**, which specifies the length in bytes of the signatures produced by this mechanism.

Constraints on key types and the length of input and output data are summarized in the following table:

Table 101, SHA-1 MACing in SSL 3.0: Key And Data Length

Function	Key type	Data length	Signature length
C_Sign	generic secret	any	4-8, depending on parameters
C_Verify	generic secret	any	4-8, depending on parameters

For this mechanism, the *ulMinKeySize* and *ulMaxKeySize* fields of the **CK_MECHANISM_INFO** structure specify the supported range of generic secret key sizes, in bits.

2.29 TLS 1.2 Mechanisms

Details for TLS 1.2 and its key derivation and MAC mechanisms can be found in [TLS 1.2]. TLS 1.2 mechanisms differ from TLS 1.0 and 1.1 mechanisms in that the base hash used in the underlying TLS PRF (pseudo-random function) can be negotiated. Therefore each mechanism parameter for the TLS 1.2 mechanisms contains a new value in the parameters structure to specify the hash function.

This section also specifies CKM_TLS_MAC which should be used in place of **CKM_TLS_PRF** to calculate the verify data in the TLS "finished" message.

This section also specifies **CKM_TLS_KDF** that can be used in place of **CKM_TLS_PRF** to implement key material exporters.

Table 102, TLS 1.2 Mechanisms vs. Functions

				Function	ıs		
Mechanism	Encryp	Sign	SR		Gen	Wrap	
	t	&	&	Diges	-	&	Deriv
	&	Verif	VR	t	Kovi	Unwra	е
	Decryp	У	1		Key/ Key	р	
					Pair		
CKM_TLS12_MASTER_KEY_DERIVE							✓
CKM_TLS12_MASTER_KEY_DERIVE_D H							✓
CKM_TLS12_KEY_AND_MAC_DERIVE							✓
CKM_TLS12_KEY_SAFE_DERIVE							✓
CKM_TLS10_MAC_SERVER		✓					
CKM_TLS10_MAC_CLIENT		✓					
CKM_TLS_KDF							✓
CKM_TLS12_MAC		✓					

2.29.1 Definitions

Mechanisms:

CKM_TLS12_MASTER_KEY_DERIVE
CKM_TLS12_MASTER_KEY_DERIVE_DH
CKM_TLS12_KEY_AND_MAC_DERIVE
CKM_TLS12_KEY_SAFE_DERIVE
CKM_TLS10_MAC_SERVER
CKM_TLS10_MAC_CLIENT
CKM_TLS_KDF
CKM_TLS12_MAC

2.29.2 TLS 1.2 mechanism parameters

◆ CK_TLS12_MASTER_KEY_DERIVE_PARAMS;
CK TLS12 MASTER KEY DERIVE PARAMS PTR

CK_TLS12_MASTER_KEY_DERIVE_PARAMS is a structure that provides the parameters to the **CKM_TLS12_MASTER_KEY_DERIVE** mechanism. It is defined as follows:

```
typedef struct CK_TLS12_MASTER_KEY_DERIVE_PARAMS {
   CK_SSL3_RANDOM_DATA RandomInfo;
   CK_VERSION_PTR pVersion;
   CK_MECHANISM_TYPE prfHashMechanism;
} CK_TLS12_MASTER_KEY_DERIVE_PARAMS;
```

The fields of the structure have the following meanings:

RandomInfo client's and server's random data information.

pVersion pointer to a **CK_VERSION** structure which receives the SSL

protocol version information

prfHashMechanism base hash used in the underlying TLS1.2 PRF operation used to

derive the master key.

CK_TLS12_MASTER_KEY_DERIVE_PARAMS_PTR is a pointer to a CK_TLS12_MASTER_KEY_DERIVE_PARAMS.

CK_TLS12_KEY_MAT_PARAMS; CK_TLS12_KEY_MAT_PARAMS_PTR

CK_TLS12_KEY_MAT_PARAMS is a structure that provides the parameters to the **CKM_TLS12_KEY_AND_MAC_DERIVE** mechanism. It is defined as follows:

```
typedef struct CK_TLS12_KEY_MAT_PARAMS {
   CK_ULONG ulMacSizeInBits;
   CK_ULONG ulKeySizeInBits;
   CK_ULONG ulIVSizeInBits;
   CK_BBOOL bIsExport;
   CK_SSL3_RANDOM_DATA RandomInfo;
   CK_SSL3_KEY_MAT_OUT_PTR pReturnedKeyMaterial;
   CK_MECHANISM_TYPE prfHashMechanism;
} CK_TLS12_KEY_MAT_PARAMS;
```

The fields of the structure have the following meanings:

ulMacSizeInBits the length (in bits) of the MACing keys agreed upon during the

protocol handshake phase. If no MAC key is required, the length

should be set to 0.

ulKeySizeInBits the length (in bits) of the secret keys agreed upon during the

protocol handshake phase

ullVSizeInBits the length (in bits) of the IV agreed upon during the protocol

handshake phase. If no IV is required, the length should be set to 0

blsExport must be set to CK_FALSE because export cipher suites must not be

used in TLS 1.1 and later.

RandomInfo client's and server's random data information.

pReturnedKeyMaterial points to a CK_SSL3_KEY_MAT_OUT structures which receives

the handles for the keys generated and the IVs

prfHashMechanism base hash used in the underlying TLS1.2 PRF operation used to

derive the master key.

CK_TLS12_KEY_MAT_PARAMS_PTR is a pointer to a CK_TLS12_KEY_MAT_PARAMS.

♦ CK_TLS_KDF_PARAMS; CK_TLS_KDF_PARAMS_PTR

CK_TLS_KDF_PARAMS is a structure that provides the parameters to the CKM_TLS_KDF mechanism. It is defined as follows:

```
typedef struct CK_TLS_KDF_PARAMS {
   CK_MECHANISM_TYPE prfMechanism;
   CK_BYTE_PTR pLabel;
   CK_ULONG ullabelLength;
   CK_SSL3_RANDOM_DATA RandomInfo;
   CK_BYTE_PTR pContextData;
   CK_ULONG ulContextDataLength;
} CK_TLS_KDF_PARAMS;
```

The fields of the structure have the following meanings:

prfMechanism the hash mechanism used in the TLS1.2 PRF construct or

CKM TLS PRF to use with the TLS1.0 and 1.1 PRF construct.

pLabel a pointer to the label for this key derivation

ulLabelLength length of the label in bytes

RandomInfo the random data for the key derivation

pContextData a pointer to the context data for this key derivation. NULL_PTR if not

present

ulContextDataLength length of the context data in bytes. 0 if not present.

♦ CK_TLS_MAC_PARAMS; CK_TLS_MAC_PARAMS_PTR

CK_TLS_MAC_PARAMS is a structure that provides the parameters to the **CKM_TLS_MAC** mechanism. It is defined as follows:

```
typedef struct CK_TLS_MAC_PARAMS {
   CK_MECHANISM_TYPE prfMechanism;
   CK_ULONG ulMacLength;
   CK_ULONG ulServerOrClient;
} CK TLS MAC PARAMS;
```

The fields of the structure have the following meanings:

prfMechanism the hash mechanism used in the TLS12 PRF construct or CKM_TLS_PRF to use with the TLS1.0 and 1.1 PRF construct.

ulMacLength the length of the MAC tag required or offered. Always 12 octets in

TLS 1.0 and 1.1. Generally 12 octets, but may be negotiated to a

longer value in TLS1.2.

ulServerOrClient 1 to use the label "server finished", 2 to use the label "client

finished". All other values are invalid.

CK_TLS_MAC_PARAMS_PTR is a pointer to a CK_TLS_MAC_PARAMS.

2.29.3 TLS MAC

The TLS MAC mechanism is used to generate integrity tags for the TLS "finished" message. It replaces the use of the **CKM_TLS_PRF** function for TLS1.0 and 1.1 and that mechanism is deprecated.

CKM_TLS_MAC takes a parameter of CK_TLS_MAC_PARAMS. To use this mechanism with TLS1.0 and TLS1.1, use **CKM_TLS_PRF** as the value for *prfMechanism* in place of a hash mechanism. Note: Although **CKM_TLS_PRF** is deprecated as a mechanism for C_DeriveKey, the manifest value is retained for use with this mechanism to indicate the use of the TLS1.0/1.1 pseudo-random function.

In TLS1.0 and 1.1 the "finished" message verify_data (i.e. the output signature from the MAC mechanism) is always 12 bytes. In TLS1.2 the "finished" message verify_data is a minimum of 12 bytes, defaults to 12 bytes, but may be negotiated to longer length.

Table 103, General-length TLS MAC: Key And Data Length

Function	Key type	Data length	Signature length
C_Sign	generic secret	any	>=12 bytes
C_Verify	generic secret	any	>=12 bytes

2.29.4 Master key derivation

Master key derivation in TLS 1.0, denoted **CKM_TLS_MASTER_KEY_DERIVE**, is a mechanism used to derive one 48-byte generic secret key from another 48-byte generic secret key. It is used to produce the "master_secret" key used in the TLS protocol from the "pre_master" key. This mechanism returns the value of the client version, which is built into the "pre_master" key as well as a handle to the derived "master secret" key.

It has a parameter, a **CK_SSL3_MASTER_KEY_DERIVE_PARAMS** structure, which allows for the passing of random data to the token as well as the returning of the protocol version number which is part of the pre-master key. This structure is defined in Section 2.28.

The mechanism contributes the **CKA_CLASS**, **CKA_KEY_TYPE**, and **CKA_VALUE** attributes to the new key (as well as the **CKA_VALUE_LEN** attribute, if it is not supplied in the template). Other attributes may be specified in the template, or else are assigned default values.

The mechanism also contributes the CKA_ALLOWED_MECHANISMS attribute consisting only of CKM_TLS12_KEY_AND_MAC_DERIVE, CKM_TLS12_KEY_SAFE_DERIVE, CKM_TLS12_KDF and CKM_TLS12_MAC.

The template sent along with this mechanism during a **C_DeriveKey** call may indicate that the object class is **CKO_SECRET_KEY**, the key type is **CKK_GENERIC_SECRET**, and the **CKA_VALUE_LEN** attribute has value 48. However, since these facts are all implicit in the mechanism, there is no need to specify any of them.

This mechanism has the following rules about key sensitivity and extractability:

- The CKA_SENSITIVE and CKA_EXTRACTABLE attributes in the template for the new key can both
 be specified to be either CK_TRUE or CK_FALSE. If omitted, these attributes each take on some
 default value.
- If the base key has its CKA_ALWAYS_SENSITIVE attribute set to CK_FALSE, then the derived key
 will as well. If the base key has its CKA_ALWAYS_SENSITIVE attribute set to CK_TRUE, then the
 derived key has its CKA_ALWAYS_SENSITIVE attribute set to the same value as its
 CKA_SENSITIVE attribute.
- Similarly, if the base key has its **CKA_NEVER_EXTRACTABLE** attribute set to **CK_FALSE**, then the derived key will, too. If the base key has its **CKA_NEVER_EXTRACTABLE** attribute set to **CK_TRUE**, then the derived key has its **CKA_NEVER_EXTRACTABLE** attribute set to the *opposite* value from its **CKA_EXTRACTABLE** attribute.

For this mechanism, the ulMinKeySize and ulMaxKeySize fields of the **CK_MECHANISM_INFO** structure both indicate 48 bytes.

Note that the **CK_VERSION** structure pointed to by the **CK_SSL3_MASTER_KEY_DERIVE_PARAMS** structure's *pVersion* field will be modified by the **C_DeriveKey** call. In particular, when the call returns, this structure will hold the SSL version associated with the supplied pre_master key.

Note that this mechanism is only useable for cipher suites that use a 48-byte "pre_master" secret with an embedded version number. This includes the RSA cipher suites, but excludes the Diffie-Hellman cipher suites.

2.29.5 Master key derivation for Diffie-Hellman

Master key derivation for Diffie-Hellman in TLS 1.0, denoted **CKM_TLS_MASTER_KEY_DERIVE_DH**, is a mechanism used to derive one 48-byte generic secret key from another arbitrary length generic secret key. It is used to produce the "master_secret" key used in the TLS protocol from the "pre_master" key.

It has a parameter, a **CK_SSL3_MASTER_KEY_DERIVE_PARAMS** structure, which allows for the passing of random data to the token. This structure is defined in Section 2.28. The *pVersion* field of the structure must be set to NULL_PTR since the version number is not embedded in the "pre_master" key as it is for RSA-like cipher suites.

The mechanism contributes the **CKA_CLASS**, **CKA_KEY_TYPE**, and **CKA_VALUE** attributes to the new key (as well as the **CKA_VALUE_LEN** attribute, if it is not supplied in the template). Other attributes may be specified in the template, or else are assigned default values.

The mechanism also contributes the CKA_ALLOWED_MECHANISMS attribute consisting only of CKM_TLS12_KEY_AND_MAC_DERIVE, CKM_TLS12_KEY_SAFE_DERIVE, CKM_TLS12_KDF and CKM_TLS12_MAC.

The template sent along with this mechanism during a **C_DeriveKey** call may indicate that the object class is **CKO_SECRET_KEY**, the key type is **CKK_GENERIC_SECRET**, and the **CKA_VALUE_LEN** attribute has value 48. However, since these facts are all implicit in the mechanism, there is no need to specify any of them.

This mechanism has the following rules about key sensitivity and extractability:

- The CKA_SENSITIVE and CKA_EXTRACTABLE attributes in the template for the new key can both
 be specified to be either CK_TRUE or CK_FALSE. If omitted, these attributes each take on some
 default value.
- If the base key has its CKA_ALWAYS_SENSITIVE attribute set to CK_FALSE, then the derived key
 will as well. If the base key has its CKA_ALWAYS_SENSITIVE attribute set to CK_TRUE, then the
 derived key has its CKA_ALWAYS_SENSITIVE attribute set to the same value as its
 CKA_SENSITIVE attribute.
- Similarly, if the base key has its CKA_NEVER_EXTRACTABLE attribute set to CK_FALSE, then the
 derived key will, too. If the base key has its CKA_NEVER_EXTRACTABLE attribute set to
 CK_TRUE, then the derived key has its CKA_NEVER_EXTRACTABLE attribute set to the opposite
 value from its CKA_EXTRACTABLE attribute.

For this mechanism, the ulMinKeySize and ulMaxKeySize fields of the **CK_MECHANISM_INFO** structure both indicate 48 bytes.

Note that this mechanism is only useable for cipher suites that do not use a fixed length 48-byte "pre_master" secret with an embedded version number. This includes the Diffie-Hellman cipher suites, but excludes the RSA cipher suites.

2.29.6 Key and MAC derivation

Key, MAC and IV derivation in TLS 1.0, denoted **CKM_TLS_KEY_AND_MAC_DERIVE**, is a mechanism used to derive the appropriate cryptographic keying material used by a "CipherSuite" from the "master_secret" key and random data. This mechanism returns the key handles for the keys generated in the process, as well as the IVs created.

It has a parameter, a **CK_SSL3_KEY_MAT_PARAMS** structure, which allows for the passing of random data as well as the characteristic of the cryptographic material for the given CipherSuite and a pointer to a structure which receives the handles and IVs which were generated. This structure is defined in Section 2.28.

This mechanism contributes to the creation of four distinct keys on the token and returns two IVs (if IVs are requested by the caller) back to the caller. The keys are all given an object class of **CKO SECRET KEY**.

The two MACing keys ("client_write_MAC_secret" and "server_write_MAC_secret") (if present) are always given a type of **CKK GENERIC SECRET**. They are flagged as valid for signing and verification.

The other two keys ("client_write_key" and "server_write_key") are typed according to information found in the template sent along with this mechanism during a **C_DeriveKey** function call. By default, they are flagged as valid for encryption, decryption, and derivation operations.

For **CKM_TLS12_KEY_AND_MAC_DERIVE**, IVs will be generated and returned if the *ullVSizeInBits* field of the **CK_SSL3_KEY_MAT_PARAMS** field has a nonzero value. If they are generated, their length in bits will agree with the value in the *ullVSizeInBits* field.

Note Well: CKM_TLS12_KEY_AND_MAC_DERIVE produces both private (key) and public (IV) data. It is possible to "leak" private data by the simple expedient of decreasing the length of private data requested. E.g. Setting ulMacSizeInBits and ulKeySizeInBits to 0 (or other lengths less than the key size) will result in the private key data being placed in the destination designated for the IV's. Repeated calls with the same master key and same RandomInfo but with differing lengths for the private key material will result in different data being leaked.<

All four keys inherit the values of the CKA_SENSITIVE, CKA_ALWAYS_SENSITIVE, CKA_EXTRACTABLE, and CKA_NEVER_EXTRACTABLE attributes from the base key. The template provided to C_DeriveKey may not specify values for any of these attributes which differ from those held by the base key.

Note that the CK_SSL3_KEY_MAT_OUT structure pointed to by the CK_SSL3_KEY_MAT_PARAMS structure's *pReturnedKeyMaterial* field will be modified by the C_DeriveKey call. In particular, the four key handle fields in the CK_SSL3_KEY_MAT_OUT structure will be modified to hold handles to the newly-created keys; in addition, the buffers pointed to by the CK_SSL3_KEY_MAT_OUT structure's *pIVClient* and *pIVServer* fields will have IVs returned in them (if IVs are requested by the caller). Therefore, these two fields must point to buffers with sufficient space to hold any IVs that will be returned.

This mechanism departs from the other key derivation mechanisms in Cryptoki in its returned information. For most key-derivation mechanisms, **C_DeriveKey** returns a single key handle as a result of a successful completion. However, since the **CKM_SSL3_KEY_AND_MAC_DERIVE** mechanism returns all of its key handles in the **CK_SSL3_KEY_MAT_OUT** structure pointed to by the **CK_SSL3_KEY_MAT_PARAMS** structure specified as the mechanism parameter, the parameter *phKey* passed to **C DeriveKey** is unnecessary, and should be a NULL PTR.

If a call to **C_DeriveKey** with this mechanism fails, then *none* of the four keys will be created on the token.

2.29.7 CKM_TLS12_KEY_SAFE_DERIVE

CKM_TLS12_KEY_SAFE_DERIVE is identical to CKM_TLS12_KEY_AND_MAC_DERIVE except that it shall never produce IV data, and the ullvSizeInBits field of CK_TLS12_KEY_MAT_PARAMS is ignored and treated as 0. All of the other conditions and behavior described for

CKM_TLS12_KEY_AND_MAC_DERIVE, with the exception of the black box warning, apply to this mechanism.

CKM_TLS12_KEY_SAFE_DERIVE is provided as a separate mechanism to allow a client to control the export of IV material (and possible leaking of key material) through the use of the CKA_ALLOWED_MECHANISMS key attribute.

2.29.8 Generic Key Derivation using the TLS PRF

CKM_TLS_KDF is the mechanism defined in RFC5705. It uses the TLS key material and TLS PRF function to produce additional key material for protocols that want to leverage the TLS key negotiation mechanism. **CKM_TLS_KDF** has a parameter of **CK_TLS_KDF_PARAMS**. If the protocol using this mechanism does not use context information, the *pContextData* field shall be set to NULL_PTR and the *ulContextDataLength* field shall be set to 0.

To use this mechanism with TLS1.0 and TLS1.1, use **CKM_TLS_PRF** as the value for *prfMechanism* in place of a hash mechanism. Note: Although **CKM_TLS_PRF** is deprecated as a mechanism for C_DeriveKey, the manifest value is retained for use with this mechanism to indicate the use of the TLS1.0/1.1 Pseudo-random function.

This mechanism can be used to derive multiple keys (e.g. similar to

CKM_TLS12_KEY_AND_MAC_DERIVE) by first deriving the key stream as a CKK_GENERIC_SECRET of the necessary length and doing subsequent derives against that derived key stream using the CKM EXTRACT KEY FROM KEY mechanism to split the key stream into the actual operational keys.

The mechanism should not be used with the labels defined for use with TLS, but the token does not enforce this behavior.

This mechanism has the following rules about key sensitivity and extractability:

- If the original key has its CKA_SENSITIVE attribute set to CK_TRUE, so does the derived key. If not, then the derived key's CKA_SENSITIVE attribute is set either from the supplied template or from the original key.
- Similarly, if the original key has its CKA_EXTRACTABLE attribute set to CK_FALSE, so does the
 derived key. If not, then the derived key's CKA_EXTRACTABLE attribute is set either from the
 supplied template or from the original key.
- The derived key's CKA_ALWAYS_SENSITIVE attribute is set to CK_TRUE if and only if the original key has its CKA_ALWAYS_SENSITIVE attribute set to CK_TRUE.
- Similarly, the derived key's **CKA_NEVER_EXTRACTABLE** attribute is set to CK_TRUE if and only if the original key has its **CKA_NEVER_EXTRACTABLE** attribute set to CK_TRUE.

2.30 WTLS

Details can be found in [WTLS].

When comparing the existing TLS mechanisms with these extensions to support WTLS one could argue that there would be no need to have distinct handling of the client and server side of the handshake. However, since in WTLS the server and client use different sequence numbers, there could be instances (e.g. when WTLS is used to protect asynchronous protocols) where sequence numbers on the client and server side differ, and hence this motivates the introduced split.

Table 104, WTLS Mechanisms vs. Functions

				Function	าร		
Mechanism	Encryp	Sign	SR		Gen	Wrap	
	t	&	&	Diges	-	&	Deriv
	&	Verif	VR	t	Key	Unwra	е
	Decryp	У	1		/ Vov	р	
	τ				Key Pair		
CKM_WTLS_PRE_MASTER_KEY_GEN					✓		
CKM_WTLS_MASTER_KEY_DERIVE							✓
CKM_WTLS_MASTER_KEY_DERIVE_DH_E CC							✓
CKM_WTLS_SERVER_KEY_AND_MAC_DE RIVE							✓
CKM_WTLS_CLIENT_KEY_AND_MAC_DERIVE							√
CKM_WTLS_PRF							✓

2.30.1 Definitions

Mechanisms:

```
CKM_WTLS_PRE_MASTER_KEY_GEN
CKM_WTLS_MASTER_KEY_DERIVE
CKM_WTLS_MASTER_KEY_DERIVE_DH_ECC
CKM_WTLS_PRF
CKM_WTLS_SERVER_KEY_AND_MAC_DERIVE
CKM_WTLS_CLIENT_KEY_AND_MAC_DERIVE
```

2.30.2 WTLS mechanism parameters

♦ CK WTLS RANDOM DATA; CK WTLS RANDOM DATA PTR

CK_WTLS_RANDOM_DATA is a structure, which provides information about the random data of a client and a server in a WTLS context. This structure is used by the **CKM_WTLS_MASTER_KEY_DERIVE** mechanism. It is defined as follows:

```
typedef struct CK_WTLS_RANDOM_DATA {
   CK_BYTE_PTR pClientRandom;
   CK_ULONG ulClientRandomLen;
   CK_BYTE_PTR pServerRandom;
   CK_ULONG ulServerRandomLen;
} CK_WTLS_RANDOM_DATA;
```

The fields of the structure have the following meanings:

pClientRandom pointer to the client's random data

pClientRandomLen length in bytes of the client's random data

pServerRaondom pointer to the server's random data

ulServerRandomLen length in bytes of the server's random data

CK_WTLS_RANDOM_DATA_PTR is a pointer to a CK_WTLS_RANDOM_DATA.

♦ CK_WTLS_MASTER_KEY_DERIVE_PARAMS; CK WTLS MASTER KEY DERIVE PARAMS PTR

CK_WTLS_MASTER_KEY_DERIVE_PARAMS is a structure, which provides the parameters to the **CKM WTLS MASTER KEY DERIVE** mechanism. It is defined as follows:

The fields of the structure have the following meanings:

DigestMechanism the mechanism type of the digest mechanism to be used (possible

types can be found in [WTLS])

RandomInfo Client's and server's random data information

pVersion pointer to a **CK_BYTE** which receives the WTLS protocol version

information

CK_WTLS_MASTER_KEY_DERIVE_PARAMS_PTR is a pointer to a CK_WTLS_MASTER_KEY_DERIVE_PARAMS.

♦ CK WTLS PRF PARAMS; CK WTLS PRF PARAMS PTR

CK_WTLS_PRF_PARAMS is a structure, which provides the parameters to the **CKM_WTLS_PRF** mechanism. It is defined as follows:

The fields of the structure have the following meanings:

Digest Mechanism the mechanism type of the digest mechanism to be used (possible

types can be found in [WTLS])

pSeed pointer to the input seed

ulSeedLen length in bytes of the input seed

pLabel pointer to the identifying label

ulLabelLen length in bytes of the identifying label

pOutput pointer receiving the output of the operation

pulOutputLen pointer to the length in bytes that the output to be created shall

have, has to hold the desired length as input and will receive the

calculated length as output

CK_WTLS_PRF_PARAMS_PTR is a pointer to a CK_WTLS_PRF_PARAMS.

CK_WTLS_KEY_MAT_OUT; CK_WTLS_KEY_MAT_OUT_PTR

CK_WTLS_KEY_MAT_OUT is a structure that contains the resulting key handles and initialization vectors after performing a C_DeriveKey function with the

CKM_WTLS_SERVER_KEY_AND_MAC_DERIVE or with the

CKM_WTLS_CLIENT_KEY_AND_MAC_DERIVE mechanism. It is defined as follows:

```
typedef struct CK_WTLS_KEY_MAT_OUT {
   CK_OBJECT_HANDLE hMacSecret;
   CK_OBJECT_HANDLE hKey;
   CK_BYTE_PTR pIV;
} CK_WTLS_KEY_MAT_OUT;
```

The fields of the structure have the following meanings:

hMacSecret Key handle for the resulting MAC secret key

hKey Key handle for the resulting secret key

pIV Pointer to a location which receives the initialization vector (IV)

created (if any)

CK_WTLS_KEY_MAT_OUT _PTR is a pointer to a CK_WTLS_KEY_MAT_OUT.

◆ CK WTLS KEY MAT PARAMS; CK WTLS KEY MAT PARAMS PTR

CK_WTLS_KEY_MAT_PARAMS is a structure that provides the parameters to the CKM_WTLS_SERVER_KEY_AND_MAC_DERIVE and the CKM_WTLS_CLIENT_KEY_AND_MAC_DERIVE mechanisms. It is defined as follows:

```
typedef struct CK WTLS KEY MAT PARAMS {
  CK MECHANISM TYPE
                          DigestMechanism;
  CK ULONG
                           ulMacSizeInBits;
  CK ULONG
                          ulKeySizeInBits;
  CK ULONG
                          ulIVSizeInBits;
  CK ULONG
                           ulSequenceNumber;
  CK BBOOL
                          bIsExport;
  CK WTLS RANDOM DATA
                          RandomInfo;
  CK WTLS KEY MAT OUT PTR pReturnedKeyMaterial;
} CK WTLS KEY MAT PARAMS;
```

The fields of the structure have the following meanings:

Digest Mechanism the mechanism type of the digest mechanism to be used (possible types can be found in [WTLS])

ulMaxSizeInBits the length (in bits) of the MACing key agreed upon during the

protocol handshake phase

ulKeySizeInBits the length (in bits) of the secret key agreed upon during the

handshake phase

ullVSizeInBits the length (in bits) of the IV agreed upon during the handshake

phase. If no IV is required, the length should be set to 0.

ulSequenceNumber the current sequence number used for records sent by the client

and server respectively

blsExport a boolean value which indicates whether the keys have to be

derives for an export version of the protocol. If this value is true (i.e., the keys are exportable) then *ulKeySizeInBits* is the length of the key in bits before expansion. The length of the key after expansion is determined by the information found in the template sent along with this mechanism during a C_DeriveKey function call (either the **CKA_KEY_TYPE** or the **CKA_VALUE_LEN** attribute).

RandomInfo client's and server's random data information

pReturnedKeyMaterial points to a CK_WTLS_KEY_MAT_OUT structure which receives

the handles for the keys generated and the IV

CK_WTLS_KEY_MAT_PARAMS_PTR is a pointer to a CK_WTLS_KEY_MAT_PARAMS.

2.30.3 Pre master secret key generation for RSA key exchange suite

Pre master secret key generation for the RSA key exchange suite in WTLS denoted **CKM_WTLS_PRE_MASTER_KEY_GEN**, is a mechanism, which generates a variable length secret key. It is used to produce the pre master secret key for RSA key exchange suite used in WTLS. This mechanism returns a handle to the pre master secret key.

It has one parameter, a **CK_BYTE**, which provides the client's WTLS version.

The mechanism contributes the **CKA_CLASS**, **CKA_KEY_TYPE** and **CKA_VALUE** attributes to the new key (as well as the **CKA_VALUE_LEN** attribute, if it is not supplied in the template). Other attributes may be specified in the template, or else are assigned default values.

The template sent along with this mechanism during a **C_GenerateKey** call may indicate that the object class is **CKO_SECRET_KEY**, the key type is **CKK_GENERIC_SECRET**, and the **CKA_VALUE_LEN** attribute indicates the length of the pre master secret key.

For this mechanism, the ulMinKeySize field of the **CK_MECHANISM_INFO** structure shall indicate 20 bytes.

2.30.4 Master secret key derivation

Master secret derivation in WTLS, denoted **CKM_WTLS_MASTER_KEY_DERIVE**, is a mechanism used to derive a 20 byte generic secret key from variable length secret key. It is used to produce the master secret key used in WTLS from the pre master secret key. This mechanism returns the value of the client version, which is built into the pre master secret key as well as a handle to the derived master secret key.

It has a parameter, a **CK_WTLS_MASTER_KEY_DERIVE_PARAMS** structure, which allows for passing the mechanism type of the digest mechanism to be used as well as the passing of random data to the token as well as the returning of the protocol version number which is part of the pre master secret key.

The mechanism contributes the **CKA_CLASS**, **CKA_KEY_TYPE**, and **CKA_VALUE** attributes to the new key (as well as the **CKA_VALUE_LEN** attribute, if it is not supplied in the template). Other attributes may be specified in the template, or else are assigned default values.

The template sent along with this mechanism during a **C_DeriveKey** call may indicate that the object class is **CKO_SECRET_KEY**, the key type is **CKK_GENERIC_SECRET**, and the **CKA_VALUE_LEN** attribute has value 20. However, since these facts are all implicit in the mechanism, there is no need to specify any of them.

This mechanism has the following rules about key sensitivity and extractability:

The **CKA_SENSITIVE** and **CKA_EXTRACTABLE** attributes in the template for the new key can both be specified to be either CK_TRUE or CK_FALSE. If omitted, these attributes each take on some default value.

If the base key has its **CKA_ALWAYS_SENSITIVE** attribute set to CK_FALSE, then the derived key will as well. If the base key has its **CKA_ALWAYS_SENSITIVE** attribute set to CK_TRUE, then the derived key has its **CKA_ALWAYS_SENSITIVE** attribute set to the same value as its **CKA_SENSITIVE** attribute.

Similarly, if the base key has its **CKA_NEVER_EXTRACTABLE** attribute set to CK_FALSE, then the derived key will, too. If the base key has its **CKA_NEVER_EXTRACTABLE** attribute set to CK_TRUE, then the derived key has its **CKA_NEVER_EXTRACTABLE** attribute set to the *opposite* value from its **CKA_EXTRACTABLE** attribute.

For this mechanism, the ulMinKeySize and ulMaxKeySize fields of the **CK_MECHANISM_INFO** structure both indicate 20 bytes.

Note that the **CK_BYTE** pointed to by the **CK_WTLS_MASTER_KEY_DERIVE_PARAMS** structure's *pVersion* field will be modified by the **C_DeriveKey** call. In particular, when the call returns, this byte will hold the WTLS version associated with the supplied pre master secret key.

Note that this mechanism is only useable for key exchange suites that use a 20-byte pre master secret key with an embedded version number. This includes the RSA key exchange suites, but excludes the Diffie-Hellman and Elliptic Curve Cryptography key exchange suites.

2.30.5 Master secret key derivation for Diffie-Hellman and Elliptic Curve Cryptography

Master secret derivation for Diffie-Hellman and Elliptic Curve Cryptography in WTLS, denoted **CKM_WTLS_MASTER_KEY_DERIVE_DH_ECC**, is a mechanism used to derive a 20 byte generic secret key from variable length secret key. It is used to produce the master secret key used in WTLS from the pre master secret key. This mechanism returns a handle to the derived master secret key.

It has a parameter, a **CK_WTLS_MASTER_KEY_DERIVE_PARAMS** structure, which allows for the passing of the mechanism type of the digest mechanism to be used as well as random data to the token. The *pVersion* field of the structure must be set to NULL_PTR since the version number is not embedded in the pre master secret key as it is for RSA-like key exchange suites.

The mechanism contributes the **CKA_CLASS**, **CKA_KEY_TYPE**, and **CKA_VALUE** attributes to the new key (as well as the **CKA_VALUE_LEN** attribute, if it is not supplied in the template). Other attributes may be specified in the template, or else are assigned default values.

The template sent along with this mechanism during a **C_DeriveKey** call may indicate that the object class is **CKO_SECRET_KEY**, the key type is **CKK_GENERIC_SECRET**, and the **CKA_VALUE_LEN** attribute has value 20. However, since these facts are all implicit in the mechanism, there is no need to specify any of them.

This mechanism has the following rules about key sensitivity and extractability:

The **CKA_SENSITIVE** and **CKA_EXTRACTABLE** attributes in the template for the new key can both be specified to be either CK_TRUE or CK_FALSE. If omitted, these attributes each take on some default value.

If the base key has its **CKA_ALWAYS_SENSITIVE** attribute set to CK_FALSE, then the derived key will as well. If the base key has its **CKA_ALWAYS_SENSITIVE** attribute set to CK_TRUE, then the derived key has its **CKA_ALWAYS_SENSITIVE** attribute set to the same value as its **CKA_SENSITIVE** attribute.

Similarly, if the base key has its **CKA_NEVER_EXTRACTABLE** attribute set to CK_FALSE, then the derived key will, too. If the base key has its **CKA_NEVER_EXTRACTABLE** attribute set to CK_TRUE,

then the derived key has its CKA_NEVER_EXTRACTABLE attribute set to the opposite value from its **CKA EXTRACTABLE** attribute.

For this mechanism, the ulMinKeySize and ulMaxKeySize fields of the CK_MECHANISM_INFO structure both indicate 20 bytes.

Note that this mechanism is only useable for key exchange suites that do not use a fixed length 20-byte pre master secret key with an embedded version number. This includes the Diffie-Hellman and Elliptic Curve Cryptography key exchange suites, but excludes the RSA key exchange suites.

2.30.6 WTLS PRF (pseudorandom function)

PRF (pseudo random function) in WTLS, denoted CKM WTLS PRF, is a mechanism used to produce a securely generated pseudo-random output of arbitrary length. The keys it uses are generic secret keys.

It has a parameter, a CK WTLS PRF PARAMS structure, which allows for passing the mechanism type of the digest mechanism to be used, the passing of the input seed and its length, the passing of an identifying label and its length and the passing of the length of the output to the token and for receiving the output.

This mechanism produces securely generated pseudo-random output of the length specified in the parameter.

This mechanism departs from the other key derivation mechanisms in Cryptoki in not using the template sent along with this mechanism during a C DeriveKey function call, which means the template shall be a NULL_PTR. For most key-derivation mechanisms, C_DeriveKey returns a single key handle as a result of a successful completion. However, since the CKM WTLS PRF mechanism returns the requested number of output bytes in the CK_WTLS_PRF_PARAMS structure specified as the mechanism parameter, the parameter phKey passed to **C** DeriveKey is unnecessary, and should be a NULL PTR.

If a call to **C DeriveKey** with this mechanism fails, then no output will be generated.

2.30.7 Server Key and MAC derivation

Server key, MAC and IV derivation in WTLS, denoted

CKM_WTLS_SERVER_KEY_AND_MAC_DERIVE, is a mechanism used to derive the appropriate cryptographic keying material used by a cipher suite from the master secret key and random data. This mechanism returns the key handles for the keys generated in the process, as well as the IV created.

It has a parameter, a CK WTLS KEY MAT PARAMS structure, which allows for the passing of the mechanism type of the digest mechanism to be used, random data, the characteristic of the cryptographic material for the given cipher suite, and a pointer to a structure which receives the handles and IV which were generated.

This mechanism contributes to the creation of two distinct keys and returns one IV (if an IV is requested by the caller) back to the caller. The keys are all given an object class of CKO SECRET KEY.

The MACing key (server write MAC secret) is always given a type of CKK GENERIC SECRET. It is flagged as valid for signing, verification and derivation operations.

The other key (server write key) is typed according to information found in the template sent along with this mechanism during a **C DeriveKey** function call. By default, it is flagged as valid for encryption, decryption, and derivation operations.

An IV (server write IV) will be generated and returned if the ullVSizeInBits field of the CK WTLS KEY MAT PARAMS field has a nonzero value. If it is generated, its length in bits will agree with the value in the ullVSizeInBits field

Both keys inherit the values of the CKA SENSITIVE, CKA ALWAYS SENSITIVE,

CKA EXTRACTABLE, and CKA NEVER EXTRACTABLE attributes from the base key. The template provided to C DeriveKey may not specify values for any of these attributes that differ from those held by the base kev.

Note that the CK WTLS KEY MAT OUT structure pointed to by the CK WTLS KEY MAT PARAMS structure's pReturnedKeyMaterial field will be modified by the C_DeriveKey call. In particular, the two key handle fields in the CK_WTLS_KEY_MAT_OUT structure will be modified to hold handles to the newlycreated keys; in addition, the buffer pointed to by the **CK_WTLS_KEY_MAT_OUT** structure's *pIV* field will have the IV returned in them (if an IV is requested by the caller). Therefore, this field must point to a buffer with sufficient space to hold any IV that will be returned.

This mechanism departs from the other key derivation mechanisms in Cryptoki in its returned information. For most key-derivation mechanisms, **C_DeriveKey** returns a single key handle as a result of a successful completion. However, since the **CKM_WTLS_SERVER_KEY_AND_MAC_DERIVE** mechanism returns all of its key handles in the **CK_WTLS_KEY_MAT_OUT** structure pointed to by the **CK_WTLS_KEY_MAT_PARAMS** structure specified as the mechanism parameter, the parameter *phKey* passed to **C DeriveKey** is unnecessary, and should be a NULL PTR.

If a call to **C_DeriveKey** with this mechanism fails, then *none* of the two keys will be created.

2.30.8 Client key and MAC derivation

Client key, MAC and IV derivation in WTLS, denoted **CKM_WTLS_CLIENT_KEY_AND_MAC_DERIVE**, is a mechanism used to derive the appropriate cryptographic keying material used by a cipher suite from the master secret key and random data. This mechanism returns the key handles for the keys generated in the process, as well as the IV created.

It has a parameter, a **CK_WTLS_KEY_MAT_PARAMS** structure, which allows for the passing of the mechanism type of the digest mechanism to be used, random data, the characteristic of the cryptographic material for the given cipher suite, and a pointer to a structure which receives the handles and IV which were generated.

This mechanism contributes to the creation of two distinct keys and returns one IV (if an IV is requested by the caller) back to the caller. The keys are all given an object class of **CKO_SECRET_KEY**.

The MACing key (client write MAC secret) is always given a type of **CKK_GENERIC_SECRET**. It is flagged as valid for signing, verification and derivation operations.

The other key (client write key) is typed according to information found in the template sent along with this mechanism during a **C_DeriveKey** function call. By default, it is flagged as valid for encryption, decryption, and derivation operations.

An IV (client write IV) will be generated and returned if the *ullVSizeInBits* field of the **CK_WTLS_KEY_MAT_PARAMS** field has a nonzero value. If it is generated, its length in bits will agree with the value in the *ullVSizeInBits* field

Both keys inherit the values of the CKA_SENSITIVE, CKA_ALWAYS_SENSITIVE, CKA_EXTRACTABLE, and CKA_NEVER_EXTRACTABLE attributes from the base key. The template provided to C_DeriveKey may not specify values for any of these attributes that differ from those held by the base key.

Note that the **CK_WTLS_KEY_MAT_OUT** structure pointed to by the **CK_WTLS_KEY_MAT_PARAMS** structure's *pReturnedKeyMaterial* field will be modified by the **C_DeriveKey** call. In particular, the two key handle fields in the **CK_WTLS_KEY_MAT_OUT** structure will be modified to hold handles to the newlycreated keys; in addition, the buffer pointed to by the **CK_WTLS_KEY_MAT_OUT** structure's *pIV* field will have the IV returned in them (if an IV is requested by the caller). Therefore, this field must point to a buffer with sufficient space to hold any IV that will be returned.

This mechanism departs from the other key derivation mechanisms in Cryptoki in its returned information. For most key-derivation mechanisms, **C_DeriveKey** returns a single key handle as a result of a successful completion. However, since the **CKM_WTLS_CLIENT_KEY_AND_MAC_DERIVE** mechanism returns all of its key handles in the **CK_WTLS_KEY_MAT_OUT** structure pointed to by the **CK_WTLS_KEY_MAT_PARAMS** structure specified as the mechanism parameter, the parameter *phKey* passed to **C_DeriveKey** is unnecessary, and should be a NULL_PTR.

If a call to **C_DeriveKey** with this mechanism fails, then *none* of the two keys will be created.

2.31 Miscellaneous simple key derivation mechanisms

Table 105, Miscellaneous simple key derivation Mechanisms vs. Functions

				Function	ıs		
Mechanism	Encryp t & Decryp t	Sign & Verif y	SR & VR	Diges t	Gen Key/ Key Pair	Wrap & Unwra p	Deriv e
CKM_CONCATENATE_BASE_AND_KEY							✓
CKM_CONCATENATE_BASE_AND_DAT A							√
CKM_CONCATENATE_DATA_AND_BAS E							√
CKM_XOR_BASE_AND_DATA							✓
CKM_EXTRACT_KEY_FROM_KEY							✓

2.31.1 Definitions

Mechanisms:

CKM_CONCATENATE_BASE_AND_DATA
CKM_CONCATENATE_DATA_AND_BASE
CKM_XOR_BASE_AND_DATA
CKM_EXTRACT_KEY_FROM_KEY
CKM_CONCATENATE_BASE_AND_KEY

2.31.2 Parameters for miscellaneous simple key derivation mechanisms

◆ CK_KEY_DERIVATION_STRING_DATA; CK_KEY_DERIVATION_STRING_DATA_PTR

CK_KEY_DERIVATION_STRING_DATA provides the parameters for the CKM_CONCATENATE_BASE_AND_DATA, CKM_CONCATENATE_DATA_AND_BASE, and CKM_XOR_BASE_AND_DATA mechanisms. It is defined as follows:

```
typedef struct CK_KEY_DERIVATION_STRING_DATA {
   CK_BYTE_PTR pData;
   CK_ULONG ullen;
} CK KEY DERIVATION STRING DATA;
```

The fields of the structure have the following meanings:

pData pointer to the byte string

ulLen length of the byte string

CK_KEY_DERIVATION_STRING_DATA_PTR is a pointer to a CK_KEY_DERIVATION_STRING_DATA.

◆ CK EXTRACT PARAMS; CK EXTRACT PARAMS PTR

CK_EXTRACT_PARAMS provides the parameter to the **CKM_EXTRACT_KEY_FROM_KEY** mechanism. It specifies which bit of the base key should be used as the first bit of the derived key. It is defined as follows:

typedef CK ULONG CK EXTRACT PARAMS;

CK EXTRACT PARAMS PTR is a pointer to a CK EXTRACT PARAMS.

2.31.3 Concatenation of a base key and another key

This mechanism, denoted **CKM_CONCATENATE_BASE_AND_KEY**, derives a secret key from the concatenation of two existing secret keys. The two keys are specified by handles; the values of the keys specified are concatenated together in a buffer.

This mechanism takes a parameter, a **CK_OBJECT_HANDLE**. This handle produces the key value information which is appended to the end of the base key's value information (the base key is the key whose handle is supplied as an argument to **C_DeriveKey**).

For example, if the value of the base key is 0x01234567, and the value of the other key is 0x89ABCDEF, then the value of the derived key will be taken from a buffer containing the string 0x0123456789ABCDEF.

- If no length or key type is provided in the template, then the key produced by this mechanism will be a generic secret key. Its length will be equal to the sum of the lengths of the values of the two original keys.
- If no key type is provided in the template, but a length is, then the key produced by this mechanism will be a generic secret key of the specified length.
- If no length is provided in the template, but a key type is, then that key type must have a well-defined length. If it does, then the key produced by this mechanism will be of the type specified in the template. If it doesn't, an error will be returned.
- If both a key type and a length are provided in the template, the length must be compatible with that key type. The key produced by this mechanism will be of the specified type and length.

If a DES, DES2, DES3, or CDMF key is derived with this mechanism, the parity bits of the key will be set properly.

If the requested type of key requires more bytes than are available by concatenating the two original keys' values, an error is generated.

This mechanism has the following rules about key sensitivity and extractability:

- If either of the two original keys has its CKA_SENSITIVE attribute set to CK_TRUE, so does the
 derived key. If not, then the derived key's CKA_SENSITIVE attribute is set either from the supplied
 template or from a default value.
- Similarly, if either of the two original keys has its CKA_EXTRACTABLE attribute set to CK_FALSE, so does the derived key. If not, then the derived key's CKA_EXTRACTABLE attribute is set either from the supplied template or from a default value.
- The derived key's CKA_ALWAYS_SENSITIVE attribute is set to CK_TRUE if and only if both of the
 original keys have their CKA_ALWAYS_SENSITIVE attributes set to CK_TRUE.
- Similarly, the derived key's **CKA_NEVER_EXTRACTABLE** attribute is set to CK_TRUE if and only if both of the original keys have their **CKA_NEVER_EXTRACTABLE** attributes set to CK_TRUE.

2.31.4 Concatenation of a base key and data

This mechanism, denoted **CKM_CONCATENATE_BASE_AND_DATA**, derives a secret key by concatenating data onto the end of a specified secret key.

This mechanism takes a parameter, a **CK_KEY_DERIVATION_STRING_DATA** structure, which specifies the length and value of the data which will be appended to the base key to derive another key.

For example, if the value of the base key is 0x01234567, and the value of the data is 0x89ABCDEF, then the value of the derived key will be taken from a buffer containing the string 0x0123456789ABCDEF.

- If no length or key type is provided in the template, then the key produced by this mechanism will be a generic secret key. Its length will be equal to the sum of the lengths of the value of the original key and the data.
- If no key type is provided in the template, but a length is, then the key produced by this mechanism will be a generic secret key of the specified length.
- If no length is provided in the template, but a key type is, then that key type must have a well-defined length. If it does, then the key produced by this mechanism will be of the type specified in the template. If it doesn't, an error will be returned.
- If both a key type and a length are provided in the template, the length must be compatible with that key type. The key produced by this mechanism will be of the specified type and length.

If a DES, DES2, DES3, or CDMF key is derived with this mechanism, the parity bits of the key will be set properly.

If the requested type of key requires more bytes than are available by concatenating the original key's value and the data, an error is generated.

This mechanism has the following rules about key sensitivity and extractability:

- If the base key has its CKA_SENSITIVE attribute set to CK_TRUE, so does the derived key. If not, then the derived key's CKA_SENSITIVE attribute is set either from the supplied template or from a default value.
- Similarly, if the base key has its CKA_EXTRACTABLE attribute set to CK_FALSE, so does the
 derived key. If not, then the derived key's CKA_EXTRACTABLE attribute is set either from the
 supplied template or from a default value.
- The derived key's **CKA_ALWAYS_SENSITIVE** attribute is set to CK_TRUE if and only if the base key has its **CKA_ALWAYS_SENSITIVE** attribute set to CK_TRUE.
- Similarly, the derived key's **CKA_NEVER_EXTRACTABLE** attribute is set to CK_TRUE if and only if the base key has its **CKA_NEVER_EXTRACTABLE** attribute set to CK_TRUE.

2.31.5 Concatenation of data and a base key

This mechanism, denoted **CKM_CONCATENATE_DATA_AND_BASE**, derives a secret key by prepending data to the start of a specified secret key.

This mechanism takes a parameter, a **CK_KEY_DERIVATION_STRING_DATA** structure, which specifies the length and value of the data which will be prepended to the base key to derive another key.

For example, if the value of the base key is 0x01234567, and the value of the data is 0x89ABCDEF, then the value of the derived key will be taken from a buffer containing the string 0x89ABCDEF01234567.

- If no length or key type is provided in the template, then the key produced by this mechanism will be a generic secret key. Its length will be equal to the sum of the lengths of the data and the value of the original key.
- If no key type is provided in the template, but a length is, then the key produced by this mechanism will be a generic secret key of the specified length.
- If no length is provided in the template, but a key type is, then that key type must have a well-defined length. If it does, then the key produced by this mechanism will be of the type specified in the template. If it doesn't, an error will be returned.
- If both a key type and a length are provided in the template, the length must be compatible with that key type. The key produced by this mechanism will be of the specified type and length.

If a DES, DES3, or CDMF key is derived with this mechanism, the parity bits of the key will be set properly.

If the requested type of key requires more bytes than are available by concatenating the data and the original key's value, an error is generated.

This mechanism has the following rules about key sensitivity and extractability:

- If the base key has its CKA_SENSITIVE attribute set to CK_TRUE, so does the derived key. If not, then the derived key's CKA_SENSITIVE attribute is set either from the supplied template or from a default value.
- Similarly, if the base key has its CKA_EXTRACTABLE attribute set to CK_FALSE, so does the
 derived key. If not, then the derived key's CKA_EXTRACTABLE attribute is set either from the
 supplied template or from a default value.
- The derived key's **CKA_ALWAYS_SENSITIVE** attribute is set to CK_TRUE if and only if the base key has its **CKA_ALWAYS_SENSITIVE** attribute set to CK_TRUE.
- Similarly, the derived key's **CKA_NEVER_EXTRACTABLE** attribute is set to CK_TRUE if and only if the base key has its **CKA_NEVER_EXTRACTABLE** attribute set to CK_TRUE.

2.31.6 XORing of a key and data

XORing key derivation, denoted **CKM_XOR_BASE_AND_DATA**, is a mechanism which provides the capability of deriving a secret key by performing a bit XORing of a key pointed to by a base key handle and some data.

This mechanism takes a parameter, a **CK_KEY_DERIVATION_STRING_DATA** structure, which specifies the data with which to XOR the original key's value.

For example, if the value of the base key is 0x01234567, and the value of the data is 0x89ABCDEF, then the value of the derived key will be taken from a buffer containing the string 0x88888888.

- If no length or key type is provided in the template, then the key produced by this mechanism will be a generic secret key. Its length will be equal to the minimum of the lengths of the data and the value of the original key.
- If no key type is provided in the template, but a length is, then the key produced by this mechanism will be a generic secret key of the specified length.
- If no length is provided in the template, but a key type is, then that key type must have a well-defined length. If it does, then the key produced by this mechanism will be of the type specified in the template. If it doesn't, an error will be returned.
- If both a key type and a length are provided in the template, the length must be compatible with that key type. The key produced by this mechanism will be of the specified type and length.

If a DES, DES2, DES3, or CDMF key is derived with this mechanism, the parity bits of the key will be set properly.

If the requested type of key requires more bytes than are available by taking the shorter of the data and the original key's value, an error is generated.

This mechanism has the following rules about key sensitivity and extractability:

- If the base key has its CKA_SENSITIVE attribute set to CK_TRUE, so does the derived key. If not, then the derived key's CKA_SENSITIVE attribute is set either from the supplied template or from a default value.
- Similarly, if the base key has its CKA_EXTRACTABLE attribute set to CK_FALSE, so does the
 derived key. If not, then the derived key's CKA_EXTRACTABLE attribute is set either from the
 supplied template or from a default value.
- The derived key's **CKA_ALWAYS_SENSITIVE** attribute is set to CK_TRUE if and only if the base key has its **CKA_ALWAYS_SENSITIVE** attribute set to CK_TRUE.
- Similarly, the derived key's **CKA_NEVER_EXTRACTABLE** attribute is set to CK_TRUE if and only if the base key has its **CKA_NEVER_EXTRACTABLE** attribute set to CK_TRUE.

2.31.7 Extraction of one key from another key

Extraction of one key from another key, denoted **CKM_EXTRACT_KEY_FROM_KEY**, is a mechanism which provides the capability of creating one secret key from the bits of another secret key.

This mechanism has a parameter, a CK_EXTRACT_PARAMS, which specifies which bit of the original key should be used as the first bit of the newly-derived key.

We give an example of how this mechanism works. Suppose a token has a secret key with the 4-byte value 0x329F84A9. We will derive a 2-byte secret key from this key, starting at bit position 21 (i.e., the value of the parameter to the CKM_EXTRACT_KEY_FROM_KEY mechanism is 21).

- 1. We write the key's value in binary: 0011 0010 1001 1111 1000 0100 1010 1001. We regard this binary string as holding the 32 bits of the key, labeled as b0, b1, ..., b31.
- 2. We then extract 16 consecutive bits (i.e., 2 bytes) from this binary string, starting at bit b21. We obtain the binary string 1001 0101 0010 0110.
- 3. The value of the new key is thus 0x9526.

Note that when constructing the value of the derived key, it is permissible to wrap around the end of the binary string representing the original key's value.

If the original key used in this process is sensitive, then the derived key must also be sensitive for the derivation to succeed.

- If no length or key type is provided in the template, then an error will be returned.
- If no key type is provided in the template, but a length is, then the key produced by this mechanism will be a generic secret key of the specified length.
- If no length is provided in the template, but a key type is, then that key type must have a well-defined length. If it does, then the key produced by this mechanism will be of the type specified in the template. If it doesn't, an error will be returned.
- If both a key type and a length are provided in the template, the length must be compatible with that key type. The key produced by this mechanism will be of the specified type and length.

If a DES, DES2, DES3, or CDMF key is derived with this mechanism, the parity bits of the key will be set properly.

If the requested type of key requires more bytes than the original key has, an error is generated.

This mechanism has the following rules about key sensitivity and extractability:

- If the base key has its CKA_SENSITIVE attribute set to CK_TRUE, so does the derived key. If not, then the derived key's CKA_SENSITIVE attribute is set either from the supplied template or from a default value.
- Similarly, if the base key has its CKA_EXTRACTABLE attribute set to CK_FALSE, so does the
 derived key. If not, then the derived key's CKA_EXTRACTABLE attribute is set either from the
 supplied template or from a default value.
- The derived key's **CKA_ALWAYS_SENSITIVE** attribute is set to CK_TRUE if and only if the base key has its **CKA_ALWAYS_SENSITIVE** attribute set to CK_TRUE.
- Similarly, the derived key's **CKA_NEVER_EXTRACTABLE** attribute is set to CK_TRUE if and only if the base key has its **CKA_NEVER_EXTRACTABLE** attribute set to CK_TRUE.

2.32 CMS

Table 106, CMS Mechanisms vs. Functions

			Fι	ınctions			
Mechanism	Encrypt & Decrypt	Sign & Verify	SR & VR ¹	Digest	Gen. Key/ Key Pair	Wrap & Unwrap	Derive
CKM_CMS_SIG		✓	✓				

2.32.1 Definitions

Mechanisms:

CKM_CMS_SIG

2.32.2 CMS Signature Mechanism Objects

These objects provide information relating to the CKM_CMS_SIG mechanism. CKM_CMS_SIG mechanism object attributes represent information about supported CMS signature attributes in the token. They are only present on tokens supporting the **CKM_CMS_SIG** mechanism, but must be present on those tokens.

Table 107, CMS Signature Mechanism Object Attributes

Attribute	Data type	Meaning
CKA_REQUIRED_CMS_ATTRIBUTE S	Byte array	Attributes the token always will include in the set of CMS signed attributes
CKA_DEFAULT_CMS_ATTRIBUTES	Byte array	Attributes the token will include in the set of CMS signed attributes in the absence of any attributes specified by the application
CKA_SUPPORTED_CMS_ATTRIBUT ES	Byte array	Attributes the token may include in the set of CMS signed attributes upon request by the application

The contents of each byte array will be a DER-encoded list of CMS **Attributes** with optional accompanying values. Any attributes in the list shall be identified with its object identifier, and any values shall be DER-encoded. The list of attributes is defined in ASN.1 as:

The client may not set any of the attributes.

2.32.3 CMS mechanism parameters

CK CMS SIG PARAMS, CK CMS SIG PARAMS PTR

CK_CMS_SIG_PARAMS is a structure that provides the parameters to the **CKM_CMS_SIG** mechanism. It is defined as follows:

```
typedef struct CK CMS SIG PARAMS {
CK OBJECT HANDLE
                      certificateHandle;
CK MECHANISM PTR
                      pSigningMechanism;
CK MECHANISM PTR
                      pDigestMechanism;
CK UTF8CHAR PTR
                      pContentType;
CK BYTE PTR
                      pRequestedAttributes;
CK ULONG
                      ulRequestedAttributesLen;
CK BYTE PTR
                      pRequiredAttributes;
CK ULONG
                      ulRequiredAttributesLen;
} CK CMS SIG PARAMS;
```

The fields of the structure have the following meanings:

certificateHandle Object handle for a certificate associated with the signing key. The

token may use information from this certificate to identify the signer in the **SignerInfo** result value. CertificateHandle may be NULL_PTR if the certificate is not available as a PKCS #11 object or if the calling application leaves the choice of certificate completely to the

token.

pSigningMechanism Mechanism to use when signing a constructed CMS

SignedAttributes value. E.g. CKM_SHA1_RSA_PKCS.

pDigestMechanism Mechanism to use when digesting the data. Value shall be

NULL_PTR when the digest mechanism to use follows from the

pSigningMechanism parameter.

pContentType NULL-terminated string indicating complete MIME Content-type of

message to be signed; or the value NULL_PTR if the message is a MIME object (which the token can parse to determine its MIME Content-type if required). Use the value "application/octet-stream" if the MIME type for the message is unknown or undefined. Note that the pContentType string shall conform to the syntax specified in RFC 2045, i.e. any parameters needed for correct presentation of the content by the token (such as, for example, a non-default "charset") must be present. The token must follow rules and procedures defined in RFC 2045 when presenting the content.

pRequestedAttributes Pointer to DER-encoded list of CMS Attributes the caller requests to

be included in the signed attributes. Token may freely ignore this list

or modify any supplied values.

ulRequestedAttributesLen Length in bytes of the value pointed to by pRequestedAttributes

pRequiredAttributes Pointer to DER-encoded list of CMS Attributes (with accompanying

values) required to be included in the resulting signed attributes. Token must not modify any supplied values. If the token does not support one or more of the attributes, or does not accept provided values, the signature operation will fail. The token will use its own default attributes when signing if both the pRequestedAttributes and

pRequiredAttributes field are set to NULL_PTR.

*ulRequiredAttributesLen*Length in bytes, of the value pointed to by pRequiredAttributes.

2.32.4 CMS signatures

The CMS mechanism, denoted **CKM_CMS_SIG**, is a multi-purpose mechanism based on the structures defined in PKCS #7 and RFC 2630. It supports single- or multiple-part signatures with and without message recovery. The mechanism is intended for use with, e.g., PTDs (see MeT-PTD) or other capable tokens. The token will construct a CMS **SignedAttributes** value and compute a signature on this value. The content of the **SignedAttributes** value is decided by the token, however the caller can suggest some attributes in the parameter *pRequestedAttributes*. The caller can also require some attributes to be present through the parameters *pRequiredAttributes*. The signature is computed in accordance with the parameter *pSigningMechanism*.

When this mechanism is used in successful calls to **C_Sign** or **C_SignFinal**, the *pSignature* return value will point to a DER-encoded value of type **SignerInfo**. **SignerInfo** is defined in ASN.1 as follows (for a complete definition of all fields and types, see RFC 2630):

SignerInfo ::= SEQUENCE {

```
version CMSVersion,
sid SignerIdentifier,
digestAlgorithm DigestAlgorithmIdentifier,
signedAttrs [0] IMPLICIT SignedAttributes OPTIONAL,
signatureAlgorithm SignatureAlgorithmIdentifier,
signature SignatureValue,
unsignedAttrs [1] IMPLICIT UnsignedAttributes
OPTIONAL }
```

The *certificateHandle* parameter, when set, helps the token populate the **sid** field of the **SignerInfo** value. If *certificateHandle* is NULL_PTR the choice of a suitable certificate reference in the **SignerInfo** result value is left to the token (the token could, e.g., interact with the user).

This mechanism shall not be used in calls to **C_Verify** or **C_VerifyFinal** (use the *pSigningMechanism* mechanism instead).

For the *pRequiredAttributes* field, the token may have to interact with the user to find out whether to accept a proposed value or not. The token should never accept any proposed attribute values without some kind of confirmation from its owner (but this could be through, e.g., configuration or policy settings and not direct interaction). If a user rejects proposed values, or the signature request as such, the value CKR_FUNCTION_REJECTED shall be returned.

When possible, applications should use the **CKM_CMS_SIG** mechanism when generating CMS-compatible signatures rather than lower-level mechanisms such as **CKM_SHA1_RSA_PKCS**. This is especially true when the signatures are to be made on content that the token is able to present to a user. Exceptions may include those cases where the token does not support a particular signing attribute. Note however that the token may refuse usage of a particular signature key unless the content to be signed is known (i.e. the **CKM_CMS_SIG** mechanism is used).

When a token does not have presentation capabilities, the PKCS #11-aware application may avoid sending the whole message to the token by electing to use a suitable signature mechanism (e.g. **CKM_RSA_PKCS**) as the *pSigningMechanism* value in the **CK_CMS_SIG_PARAMS** structure, and digesting the message itself before passing it to the token.

PKCS #11-aware applications making use of tokens with presentation capabilities, should attempt to provide messages to be signed by the token in a format possible for the token to present to the user. Tokens that receive multipart MIME-messages for which only certain parts are possible to present may fail the signature operation with a return value of **CKR_DATA_INVALID**, but may also choose to add a signing attribute indicating which parts of the message were possible to present.

2.33 Blowfish

Blowfish, a secret-key block cipher. It is a Feistel network, iterating a simple encryption function 16 times. The block size is 64 bits, and the key can be any length up to 448 bits. Although there is a complex initialization phase required before any encryption can take place, the actual encryption of data is very efficient on large microprocessors.

Table 108, Blowfish Mechanisms vs. Function	Table 108,	Blowfish	Mechanisms	VS.	Functions
---	------------	----------	------------	-----	------------------

	Functions						
Mechanism	Encrypt & Decrypt	&	SR & VR ¹	Digest	Gen. Key/ Key Pair	Wrap & Unwrap	Derive
CKM_BLOWFISH_CBC	✓					√	
CKM_BLOWFISH_CBC_PAD	✓					✓	

2.33.1 Definitions

This section defines the key type "CKK_BLOWFISH" for type CK_KEY_TYPE as used in the CKA_KEY_TYPE attribute of key objects.

Mechanisms:

```
CKM_BLOWFISH_KEY_GEN
CKM_BLOWFISH_CBC
CKM_BLOWFISH_CBC_PAD
```

2.33.2 BLOWFISH secret key objects

Blowfish secret key objects (object class CKO_SECRET_KEY, key type CKK_BLOWFISH) hold Blowfish keys. The following table defines the Blowfish secret key object attributes, in addition to the common attributes defined for this object class:

Table 109, BLOWFISH Secret Key Object

Attribute	Data type	Meaning
CKA_VALUE ^{1,4,6,7}	Byte array	Key value the key can be any length up to 448 bits. Bit length restricted to a byte array.
CKA_VALUE_LEN ^{2,3}	CK_ULONG	Length in bytes of key value

⁻ Refer to [PKCS #11-Base] table 10 for footnotes

The following is a sample template for creating an Blowfish secret key object:

```
CK_OBJECT_CLASS class = CKO_SECRET_KEY;
CK_KEY_TYPE keyType = CKK_BLOWFISH;
CK_UTF8CHAR label[] = "A blowfish secret key object";
CK_BYTE value[16] = {...};
CK_BBOOL true = CK_TRUE;
CK_ATTRIBUTE template[] = {
    {CKA_CLASS, &class, sizeof(class)},
    {CKA_KEY_TYPE, &keyType, sizeof(keyType)},
    {CKA_TOKEN, &true, sizeof(true)},
    {CKA_LABEL, label, sizeof(label)-1},
    {CKA_ENCRYPT, &true, sizeof(true)},
    {CKA_VALUE, value, sizeof(value)}
};
```

2.33.3 Blowfish key generation

The Blowfish key generation mechanism, denoted **CKM_BLOWFISH_KEY_GEN**, is a key generation mechanism Blowfish.

It does not have a parameter.

The mechanism generates Blowfish keys with a particular length, as specified in the **CKA_VALUE_LEN** attribute of the template for the key.

The mechanism contributes the **CKA_CLASS**, **CKA_KEY_TYPE**, and **CKA_VALUE** attributes to the new key. Other attributes supported by the key type (specifically, the flags indicating which functions the key supports) may be specified in the template for the key, or else are assigned default initial values.

For this mechanism, the *ulMinKeySize* and *ulMaxKeySize* fields of the **CK_MECHANISM_INFO** structure specify the supported range of key sizes in bytes.

2.33.4 Blowfish-CBC

Blowfish-CBC, denoted **CKM_BLOWFISH_CBC**, is a mechanism for single- and multiple-part encryption and decryption; key wrapping; and key unwrapping.

It has a parameter, a 8-byte initialization vector.

This mechanism can wrap and unwrap any secret key. For wrapping, the mechanism encrypts the value of the **CKA_VALUE** attribute of the key that is wrapped, padded on the trailing end with up to block size minus one null bytes so that the resulting length is a multiple of the block size. The output data is the same length as the padded input data. It does not wrap the key type, key length, or any other information about the key; the application must convey these separately.

For unwrapping, the mechanism decrypts the wrapped key, and truncates the result according to the **CKA_KEY_TYPE** attribute of the template and, if it has one, and the key type supports it, the **CKA_VALUE_LEN** attribute of the template. The mechanism contributes the result as the **CKA_VALUE** attribute of the new key; other attributes required by the key type must be specified in the template.

Constraints on key types and the length of data are summarized in the following table:

Table 110, BLOWFISH-CBC: Key and Data Length

Function	Key type	Input Length	Output Length
C_Encrypt	BLOWFISH	Multiple of block size	Same as input length
C_Decrypt	BLOWFISH	Multiple of block size	Same as input length
C_WrapKey	BLOWFISH	Any	Input length rounded up to multiple of the block size
C_UnwrapKey	BLOWFISH	Multiple of block size	Determined by type of key being unwrapped or CKA_VALUE_LEN

For this mechanism, the ulMinKeySize and ulMaxKeySize fields of the **CK_MECHANISM_INFO** structure specify the supported range of BLOWFISH key sizes, in bytes.

2.33.5 Blowfish-CBC with PKCS padding

Blowfish-CBC-PAD, denoted CKM_BLOWFISH_CBC_PAD, is a mechanism for single- and multiple-part encryption and decryption, key wrapping and key unwrapping, cipher-block chaining mode and the block cipher padding method detailed in PKCS #7.

It has a parameter, a 8-byte initialization vector.

The PKCS padding in this mechanism allows the length of the plaintext value to be recovered from the ciphertext value. Therefore, when unwrapping keys with this mechanism, no value should be specified for the **CKA VALUE LEN** attribute.

The entries in the table below for data length constraints when wrapping and unwrapping keys do not apply to wrapping and unwrapping private keys.

Constraints on key types and the length of data are summarized in the following table:

Table 111, BLOWFISH-CBC with PKCS Padding: Key and Data Length

Function	Key type	Input Length	Output Length
C_Encrypt	BLOWFISH	Any	Input length rounded up to multiple of the block size
C_Decrypt	BLOWFISH	Multiple of block size	Between 1 and block length block size bytes shorter than input length
C_WrapKey	BLOWFISH	Any	Input length rounded up to multiple of the block size
C_UnwrapKey	BLOWFISH	Multiple of block size	Between 1 and block length block size bytes shorter than input length

2.34 Twofish

Ref. https://www.schneier.com/twofish.html

2.34.1 Definitions

This section defines the key type "CKK_TWOFISH" for type CK_KEY_TYPE as used in the CKA_KEY_TYPE attribute of key objects.

Mechanisms:

CKM_TWOFISH_CBC
CKM_TWOFISH_CBC_PAD

2.34.2 Twofish secret key objects

Twofish secret key objects (object class **CKO_SECRET_KEY**, key type **CKK_TWOFISH**) hold Twofish keys. The following table defines the Twofish secret key object attributes, in addition to the common attributes defined for this object class:

Table 112, Twofish Secret Key Object

Attribute	Data type	Meaning
CKA_VALUE ^{1,4,6,7}	Byte array	Key value 128-, 192-, or 256-bit key
CKA_VALUE_LEN ^{2,3}	CK_ULONG	Length in bytes of key value

⁻ Refer to [PKCS #11-Base] table 10 for footnotes

The following is a sample template for creating an TWOFISH secret key object:

```
CK_OBJECT_CLASS class = CKO_SECRET_KEY;
CK_KEY_TYPE keyType = CKK_TWOFISH;
CK_UTF8CHAR label[] = "A twofish secret key object";
CK_BYTE value[16] = {...};
CK_BBOOL true = CK_TRUE;
CK_ATTRIBUTE template[] = {
    {CKA_CLASS, &class, sizeof(class)},
    {CKA_KEY_TYPE, &keyType, sizeof(keyType)},
    {CKA_TOKEN, &true, sizeof(true)},
    {CKA_LABEL, label, sizeof(label)-1},
    {CKA_ENCRYPT, &true, sizeof(true)},
```

```
{CKA_VALUE, value, sizeof(value)}
};
```

2.34.3 Twofish key generation

The Twofish key generation mechanism, denoted **CKM_TWOFISH_KEY_GEN**, is a key generation mechanism Twofish.

It does not have a parameter.

The mechanism generates Blowfish keys with a particular length, as specified in the **CKA_VALUE_LEN** attribute of the template for the key.

The mechanism contributes the **CKA_CLASS**, **CKA_KEY_TYPE**, and **CKA_VALUE** attributes to the new key. Other attributes supported by the key type (specifically, the flags indicating which functions the key supports) may be specified in the template for the key, or else are assigned default initial values.

For this mechanism, the *ulMinKeySize* and *ulMaxKeySize* fields of the **CK_MECHANISM_INFO** structure specify the supported range of key sizes, in bytes.

2.34.4 Twofish -CBC

Twofish-CBC, denoted **CKM_TWOFISH_CBC**, is a mechanism for single- and multiple-part encryption and decryption; key wrapping; and key unwrapping.

It has a parameter, a 16-byte initialization vector.

2.34.5 Twofish-CBC with PKCS padding

Twofish-CBC-PAD, denoted CKM_TWOFISH_CBC_PAD, is a mechanism for single- and multiple-part encryption and decryption, key wrapping and key unwrapping, cipher-block chaining mode and the block cipher padding method detailed in PKCS #7.

It has a parameter, a 16-byte initialization vector.

The PKCS padding in this mechanism allows the length of the plaintext value to be recovered from the ciphertext value. Therefore, when unwrapping keys with this mechanism, no value should be specified for the **CKA_VALUE_LEN** attribute.

2.35 CAMELLIA

Camellia is a block cipher with 128-bit block size and 128-, 192-, and 256-bit keys, similar to AES. Camellia is described e.g. in IETF RFC 3713.

Table 113, Camellia Mechanisms vs. Functions

				Function	ıs		
Mechanism	Encrypt	Sign	SR		Gen.	Wrap	
	& Dearwood	& Varify	& VD1	Digest	Key/	& 	Derive
	Decrypt	Verify	VR ¹		Key	Unwrap	
					Pair		
CKM_CAMELLIA_KEY_GEN					✓		
CKM_CAMELLIA_ECB	✓					✓	
CKM_CAMELLIA_CBC	✓					✓	
CKM_CAMELLIA_CBC_PAD	✓					✓	
CKM_CAMELLIA_MAC_GENERAL		√					
CKM_CAMELLIA_MAC		√					
CKM_CAMELLIA_ECB_ENCRYPT_DATA							✓
CKM_CAMELLIA_CBC_ENCRYPT_DATA							√

2.35.1 Definitions

This section defines the key type "CKK_CAMELLIA" for type CK_KEY_TYPE as used in the CKA_KEY_TYPE attribute of key objects.

Mechanisms:

```
CKM_CAMELLIA_KEY_GEN
CKM_CAMELLIA_ECB
CKM_CAMELLIA_CBC
CKM_CAMELLIA_MAC
CKM_CAMELLIA_MAC_GENERAL
CKM_CAMELLIA_CBC_PAD
```

2.35.2 Camellia secret key objects

Camellia secret key objects (object class **CKO_SECRET_KEY**, key type **CKK_CAMELLIA**) hold Camellia keys. The following table defines the Camellia secret key object attributes, in addition to the common attributes defined for this object class:

Table 114, Camellia Secret Key Object Attributes

Attribute	Data type	Meaning
CKA_VALUE ^{1,4,6,7}	Byte array	Key value (16, 24, or 32 bytes)
CKA_VALUE_LEN ^{2,3,6}	CK_ULONG	Length in bytes of key value

⁻ Refer to [PKCS #11-Base] table 10 for footnotes.

The following is a sample template for creating a Camellia secret key object:

```
CK_OBJECT_CLASS class = CKO_SECRET_KEY;
CK_KEY_TYPE keyType = CKK_CAMELLIA;
CK_UTF8CHAR label[] = "A Camellia secret key object";
CK_BYTE value[] = {...};
CK_BBOOL true = CK_TRUE;
CK_ATTRIBUTE template[] = {
    {CKA_CLASS, &class, sizeof(class)},
    {CKA_KEY_TYPE, &keyType, sizeof(keyType)},
    {CKA_TOKEN, &true, sizeof(true)},
    {CKA_LABEL, label, sizeof(label)-1},
    {CKA_ENCRYPT, &true, sizeof(true)},
    {CKA_VALUE, value, sizeof(value)}
};
```

2.35.3 Camellia key generation

The Camellia key generation mechanism, denoted CKM_CAMELLIA_KEY_GEN, is a key generation mechanism for Camellia.

It does not have a parameter.

The mechanism generates Camellia keys with a particular length in bytes, as specified in the **CKA_VALUE_LEN** attribute of the template for the key.

The mechanism contributes the **CKA_CLASS**, **CKA_KEY_TYPE**, and **CKA_VALUE** attributes to the new key. Other attributes supported by the Camellia key type (specifically, the flags indicating which functions the key supports) may be specified in the template for the key, or else are assigned default initial values.

For this mechanism, the *ulMinKeySize* and *ulMaxKeySize* fields of the **CK_MECHANISM_INFO** structure specify the supported range of Camellia key sizes, in bytes.

2.35.4 Camellia-ECB

Camellia-ECB, denoted **CKM_CAMELLIA_ECB**, is a mechanism for single- and multiple-part encryption and decryption; key wrapping; and key unwrapping, based on Camellia and electronic codebook mode. It does not have a parameter.

This mechanism can wrap and unwrap any secret key. Of course, a particular token may not be able to wrap/unwrap every secret key that it supports. For wrapping, the mechanism encrypts the value of the **CKA_VALUE** attribute of the key that is wrapped, padded on the trailing end with up to block size minus one null bytes so that the resulting length is a multiple of the block size. The output data is the same length as the padded input data. It does not wrap the key type, key length, or any other information about the key; the application must convey these separately.

For unwrapping, the mechanism decrypts the wrapped key, and truncates the result according to the **CKA_KEY_TYPE** attribute of the template and, if it has one, and the key type supports it, the **CKA_VALUE_LEN** attribute of the template. The mechanism contributes the result as the **CKA_VALUE** attribute of the new key; other attributes required by the key type must be specified in the template.

Constraints on key types and the length of data are summarized in the following table:

Table 115, Camellia-ECB: Key a	and Data Length
--------------------------------	-----------------

Function	Key type	Input length	Output length	Comments
C_Encrypt	CKK_CAMELLIA	multiple of block size	same as input length	no final part
C_Decrypt	CKK_CAMELLIA	multiple of block size	same as input length	no final part
C_WrapKey	CKK_CAMELLIA	any	input length rounded up to multiple of block size	
C_UnwrapKey	CKK_CAMELLIA	multiple of block size	determined by type of key being unwrapped or CKA_VALUE_LEN	

For this mechanism, the *ulMinKeySize* and *ulMaxKeySize* fields of the **CK_MECHANISM_INFO** structure specify the supported range of Camellia key sizes, in bytes.

2.35.5 Camellia-CBC

Camellia-CBC, denoted **CKM_CAMELLIA_CBC**, is a mechanism for single- and multiple-part encryption and decryption; key wrapping; and key unwrapping, based on Camellia and cipher-block chaining mode. It has a parameter, a 16-byte initialization vector.

This mechanism can wrap and unwrap any secret key. Of course, a particular token may not be able to wrap/unwrap every secret key that it supports. For wrapping, the mechanism encrypts the value of the **CKA_VALUE** attribute of the key that is wrapped, padded on the trailing end with up to block size minus one null bytes so that the resulting length is a multiple of the block size. The output data is the same length as the padded input data. It does not wrap the key type, key length, or any other information about the key; the application must convey these separately.

For unwrapping, the mechanism decrypts the wrapped key, and truncates the result according to the **CKA_KEY_TYPE** attribute of the template and, if it has one, and the key type supports it, the **CKA_VALUE_LEN** attribute of the template. The mechanism contributes the result as the **CKA_VALUE** attribute of the new key; other attributes required by the key type must be specified in the template.

Constraints on key types and the length of data are summarized in the following table:

Table 116, Camellia-CBC: Key and Data Length

Function	Key type	Input length	Output length	Comments
C_Encrypt	CKK_CAMELLIA	multiple of block size	same as input length	no final part
C_Decrypt	CKK_CAMELLIA	multiple of block size	same as input length	no final part
C_WrapKey	CKK_CAMELLIA	any	input length rounded up to multiple of the block size	
C_UnwrapKey	CKK_CAMELLIA	multiple of block size	determined by type of key being unwrapped or CKA_VALUE_LEN	

For this mechanism, the *ulMinKeySize* and *ulMaxKeySize* fields of the **CK_MECHANISM_INFO** structure specify the supported range of Camellia key sizes, in bytes.

2.35.6 Camellia-CBC with PKCS padding

Camellia-CBC with PKCS padding, denoted **CKM_CAMELLIA_CBC_PAD**, is a mechanism for single-and multiple-part encryption and decryption; key wrapping; and key unwrapping, based on Camellia; cipher-block chaining mode; and the block cipher padding method detailed in PKCS #7.

It has a parameter, a 16-byte initialization vector.

The PKCS padding in this mechanism allows the length of the plaintext value to be recovered from the ciphertext value. Therefore, when unwrapping keys with this mechanism, no value should be specified for the **CKA_VALUE_LEN** attribute.

In addition to being able to wrap and unwrap secret keys, this mechanism can wrap and unwrap RSA, Diffie-Hellman, X9.42 Diffie-Hellman, EC (also related to ECDSA) and DSA private keys (see Section TBA for details). The entries in the table below for data length constraints when wrapping and unwrapping keys do not apply to wrapping and unwrapping private keys.

Constraints on key types and the length of data are summarized in the following table:

Table 117, Camellia-CBC with PKCS Padding: Key and Data Length

Function	Key type	Input length	Output length
C_Encrypt	CKK_CAMELLIA	any	input length rounded up to multiple of the block size
C_Decrypt	CKK_CAMELLIA	multiple of block size	between 1 and block size bytes shorter than input length
C_WrapKey	CKK_CAMELLIA	any	input length rounded up to multiple of the block size
C_UnwrapKey	CKK_CAMELLIA	multiple of block size	between 1 and block length bytes shorter than input length

For this mechanism, the *ulMinKeySize* and *ulMaxKeySize* fields of the **CK_MECHANISM_INFO** structure specify the supported range of Camellia key sizes, in bytes.

2.35.7 General-length Camellia-MAC

General-length Camellia -MAC, denoted CKM_CAMELLIA_MAC_GENERAL, is a mechanism for single-and multiple-part signatures and verification, based on Camellia and data authentication as defined in.[CAMELLIA]

It has a parameter, a **CK_MAC_GENERAL_PARAMS** structure, which specifies the output length desired from the mechanism.

The output bytes from this mechanism are taken from the start of the final Camellia cipher block produced in the MACing process.

Constraints on key types and the length of data are summarized in the following table:

Table 118, General-length Camellia-MAC: Key and Data Length

Function	Key type	Data length	Signature length
C_Sign	CKK_CAMELLIA	any	0-block size, as specified in parameters
C_Verify	CKK_CAMELLIA	any	0-block size, as specified in parameters

For this mechanism, the *ulMinKeySize* and *ulMaxKeySize* fields of the **CK_MECHANISM_INFO** structure specify the supported range of Camellia key sizes, in bytes.

2.35.8 Camellia-MAC

Camellia-MAC, denoted by **CKM_CAMELLIA_MAC**, is a special case of the general-length Camellia-MAC mechanism. Camellia-MAC always produces and verifies MACs that are half the block size in length.

It does not have a parameter.

Constraints on key types and the length of data are summarized in the following table:

Table 119, Camellia-MAC: Key and Data Length

Function	Key type	Data length	Signature length
C_Sign	CKK_CAMELLIA	any	½ block size (8 bytes)
C_Verify	CKK_CAMELLIA	any	½ block size (8 bytes)

For this mechanism, the *ulMinKeySize* and *ulMaxKeySize* fields of the **CK_MECHANISM_INFO** structure specify the supported range of Camellia key sizes, in bytes.

2.36 Key derivation by data encryption - Camellia

These mechanisms allow derivation of keys using the result of an encryption operation as the key value. They are for use with the C_DeriveKey function.

2.36.1 Definitions

Mechanisms:

```
CKM_CAMELLIA_ECB_ENCRYPT_DATA
CKM_CAMELLIA_CBC_ENCRYPT_DATA
```

```
typedef struct CK_CAMELLIA_CBC_ENCRYPT_DATA_PARAMS {
   CK_BYTE iv[16];
   CK_BYTE_PTR pData;
   CK_ULONG length;
} CK_CAMELLIA_CBC_ENCRYPT_DATA_PARAMS;

typedef CK_CAMELLIA_CBC_ENCRYPT_DATA_PARAMS CK_PTR
CK_CAMELLIA_CBC_ENCRYPT_DATA_PARAMS PTR;
```

2.36.2 Mechanism Parameters

Uses CK_CAMELLIA_CBC_ENCRYPT_DATA_PARAMS, and CK_KEY_DERIVATION_STRING_DATA.

Table 120, Mechanism Parameters for Camellia-based key derivation

CKM_CAMELLIA_ECB_ENCRYPT_DATA	Uses CK_KEY_DERIVATION_STRING_DATA structure. Parameter is the data to be encrypted and must be a multiple of 16 long.
CKM_CAMELLIA_CBC_ENCRYPT_DATA	Uses CK_CAMELLIA_CBC_ENCRYPT_DATA_PARAMS. Parameter is an 16 byte IV value followed by the data. The data value part must be a multiple of 16 bytes long.

2.37 ARIA

ARIA is a block cipher with 128-bit block size and 128-, 192-, and 256-bit keys, similar to AES. ARIA is described in NSRI "Specification of ARIA".

Table 121, ARIA Mechanisms vs. Functions

				Function	ıs		
	Encrypt	Sign	SR		Gen.	Wrap	
Mechanism	&	&	&	Digest	_	&	Derive
	Decrypt	Verify	VR ¹		Key/	Unwrap	
					Key Pair		
CKM_ARIA_KEY_GEN					√		
CKM_ARIA_ECB	✓					✓	
CKM_ARIA_CBC	✓					✓	
CKM_ARIA_CBC_PAD	✓					✓	
CKM_ARIA_MAC_GENERAL		✓					
CKM_ARIA_MAC		✓					
CKM_ARIA_ECB_ENCRYPT_DATA							✓
CKM_ARIA_CBC_ENCRYPT_DATA							✓

2.37.1 Definitions

This section defines the key type "CKK_ARIA" for type CK_KEY_TYPE as used in the CKA_KEY_TYPE attribute of key objects.

Mechanisms:

CKM_ARIA_KEY_GEN

CKM_ARIA_ECB

CKM_ARIA_CBC

CKM_ARIA_MAC

CKM_ARIA_MAC_GENERAL

CKM_ARIA_CBC_PAD

2.37.2 Aria secret key objects

ARIA secret key objects (object class **CKO_SECRET_KEY**, key type **CKK_ARIA**) hold ARIA keys. The following table defines the ARIA secret key object attributes, in addition to the common attributes defined for this object class:

Table 122, ARIA Secret Key Object Attributes

Attribute	Data type	Meaning
CKA_VALUE ^{1,4,6,7}	Byte array	Key value (16, 24, or 32 bytes)
CKA_VALUE_LEN ^{2,3,6}	CK_ULONG	Length in bytes of key value

⁻ Refer to [PKCS #11-Base] table 10 for footnotes.

The following is a sample template for creating an ARIA secret key object:

2.37.3 ARIA key generation

The ARIA key generation mechanism, denoted CKM_ARIA_KEY_GEN, is a key generation mechanism for Aria.

It does not have a parameter.

The mechanism generates ARIA keys with a particular length in bytes, as specified in the **CKA_VALUE_LEN** attribute of the template for the key.

The mechanism contributes the **CKA_CLASS**, **CKA_KEY_TYPE**, and **CKA_VALUE** attributes to the new key. Other attributes supported by the ARIA key type (specifically, the flags indicating which functions the key supports) may be specified in the template for the key, or else are assigned default initial values.

For this mechanism, the *ulMinKeySize* and *ulMaxKeySize* fields of the **CK_MECHANISM_INFO** structure specify the supported range of ARIA key sizes, in bytes.

2.37.4 ARIA-ECB

ARIA-ECB, denoted **CKM_ARIA_ECB**, is a mechanism for single- and multiple-part encryption and decryption; key wrapping; and key unwrapping, based on Aria and electronic codebook mode.

It does not have a parameter.

This mechanism can wrap and unwrap any secret key. Of course, a particular token may not be able to wrap/unwrap every secret key that it supports. For wrapping, the mechanism encrypts the value of the **CKA_VALUE** attribute of the key that is wrapped, padded on the trailing end with up to block size minus one null bytes so that the resulting length is a multiple of the block size. The output data is the same length as the padded input data. It does not wrap the key type, key length, or any other information about the key; the application must convey these separately.

For unwrapping, the mechanism decrypts the wrapped key, and truncates the result according to the **CKA_KEY_TYPE** attribute of the template and, if it has one, and the key type supports it, the **CKA_VALUE_LEN** attribute of the template. The mechanism contributes the result as the **CKA_VALUE** attribute of the new key; other attributes required by the key type must be specified in the template.

Constraints on key types and the length of data are summarized in the following table:

Table 123, ARIA-ECB: Key and Data Length

Function	Key type	Input length	Output length	Comments
C_Encrypt	CKK_ARIA	multiple of block size	same as input length	no final part
C_Decrypt	CKK_ARIA	multiple of block size	same as input length	no final part
C_WrapKey	CKK_ARIA	any	input length rounded up to multiple of block size	
C_UnwrapKey	CKK_ARIA	multiple of block size	determined by type of key being unwrapped or CKA_VALUE_LEN	

For this mechanism, the *ulMinKeySize* and *ulMaxKeySize* fields of the **CK_MECHANISM_INFO** structure specify the supported range of ARIA key sizes, in bytes.

2.37.5 ARIA-CBC

ARIA-CBC, denoted **CKM_ARIA_CBC**, is a mechanism for single- and multiple-part encryption and decryption; key wrapping; and key unwrapping, based on ARIA and cipher-block chaining mode. It has a parameter, a 16-byte initialization vector.

This mechanism can wrap and unwrap any secret key. Of course, a particular token may not be able to wrap/unwrap every secret key that it supports. For wrapping, the mechanism encrypts the value of the **CKA_VALUE** attribute of the key that is wrapped, padded on the trailing end with up to block size minus one null bytes so that the resulting length is a multiple of the block size. The output data is the same length as the padded input data. It does not wrap the key type, key length, or any other information about the key; the application must convey these separately.

For unwrapping, the mechanism decrypts the wrapped key, and truncates the result according to the **CKA_KEY_TYPE** attribute of the template and, if it has one, and the key type supports it, the **CKA_VALUE_LEN** attribute of the template. The mechanism contributes the result as the **CKA_VALUE** attribute of the new key; other attributes required by the key type must be specified in the template.

Constraints on key types and the length of data are summarized in the following table:

Table 124, ARIA-CBC: Key and Data Length

Function	Key type	Input length	Output length	Comments
C_Encrypt	CKK_ARIA	multiple of block size	same as input length	no final part
C_Decrypt	CKK_ARIA	multiple of block size	same as input length	no final part
C_WrapKey	CKK_ARIA	any	input length rounded up to multiple of the block size	
C_UnwrapKey	CKK_ARIA	multiple of block size	determined by type of key being unwrapped or CKA_VALUE_LEN	

For this mechanism, the ulMinKeySize and ulMaxKeySize fields of the CK_MECHANISM_INFO structure specify the supported range of Aria key sizes, in bytes.

2.37.6 ARIA-CBC with PKCS padding

ARIA-CBC with PKCS padding, denoted **CKM_ARIA_CBC_PAD**, is a mechanism for single- and multiple-part encryption and decryption; key wrapping; and key unwrapping, based on ARIA; cipher-block chaining mode; and the block cipher padding method detailed in PKCS #7.

It has a parameter, a 16-byte initialization vector.

The PKCS padding in this mechanism allows the length of the plaintext value to be recovered from the ciphertext value. Therefore, when unwrapping keys with this mechanism, no value should be specified for the **CKA VALUE LEN** attribute.

In addition to being able to wrap and unwrap secret keys, this mechanism can wrap and unwrap RSA, Diffie-Hellman, X9.42 Diffie-Hellman, EC (also related to ECDSA) and DSA private keys (see Section TBA for details). The entries in the table below for data length constraints when wrapping and unwrapping keys do not apply to wrapping and unwrapping private keys.

Constraints on key types and the length of data are summarized in the following table:

T-61- 10E	$\Lambda D I \Lambda C D C$:14 DIZOC	D = = = = : : : = = : :	1/	Data Lenath
Table 175	ARIA-U.BU.	With PKU.S	Pagging.	Kev and	Data Lenoth

Function	Key type	Input length	Output length
C_Encrypt	CKK_ARIA	any	input length rounded up to multiple of the block size
C_Decrypt	CKK_ARIA	multiple of block size	between 1 and block size bytes shorter than input length
C_WrapKey	CKK_ARIA	any	input length rounded up to multiple of the block size
C_UnwrapKey	CKK_ARIA	multiple of block size	between 1 and block length bytes shorter than input length

For this mechanism, the *ulMinKeySize* and *ulMaxKeySize* fields of the **CK_MECHANISM_INFO** structure specify the supported range of ARIA key sizes, in bytes.

2.37.7 General-length ARIA-MAC

General-length ARIA -MAC, denoted **CKM_ARIA_MAC_GENERAL**, is a mechanism for single- and multiple-part signatures and verification, based on ARIA and data authentication as defined in [FIPS 113].

It has a parameter, a **CK_MAC_GENERAL_PARAMS** structure, which specifies the output length desired from the mechanism.

The output bytes from this mechanism are taken from the start of the final ARIA cipher block produced in the MACing process.

Constraints on key types and the length of data are summarized in the following table:

Table 126, General-length ARIA-MAC: Key and Data Length

Function	Key type	Data length	Signature length
C_Sign	CKK_ARIA	any	0-block size, as specified in parameters
C_Verify	CKK_ARIA	any	0-block size, as specified in parameters

For this mechanism, the *ulMinKeySize* and *ulMaxKeySize* fields of the **CK_MECHANISM_INFO** structure specify the supported range of ARIA key sizes, in bytes.

2.37.8 ARIA-MAC

ARIA-MAC, denoted by **CKM_ARIA_MAC**, is a special case of the general-length ARIA-MAC mechanism. ARIA-MAC always produces and verifies MACs that are half the block size in length.

It does not have a parameter.

Constraints on key types and the length of data are summarized in the following table:

Table 127, ARIA-MAC: Key and Data Length

Function	Key type	Data length	Signature length
C_Sign	CKK_ARIA	any	½ block size (8 bytes)
C_Verify	CKK_ARIA	any	½ block size (8 bytes)

For this mechanism, the ulMinKeySize and ulMaxKeySize fields of the CK MECHANISM INFO structure specify the supported range of ARIA key sizes, in bytes.

2.38 Key derivation by data encryption - ARIA

These mechanisms allow derivation of keys using the result of an encryption operation as the key value. They are for use with the C_DeriveKey function.

2.38.1 Definitions

Mechanisms:

```
CKM_ARIA_CBC_ENCRYPT_DATA
typedef struct CK ARIA CBC ENCRYPT DATA PARAMS {
 CK BYTE
               iv[16];
 CK BYTE PTR pData;
 CK ULONG
               length;
} CK ARIA CBC ENCRYPT DATA PARAMS;
typedef CK ARIA CBC ENCRYPT DATA PARAMS CK PTR
```

2.38.2 Mechanism Parameters

Uses CK ARIA CBC ENCRYPT DATA PARAMS, and CK KEY DERIVATION STRING DATA.

Table 128, Mechanism Parameters for Aria-based key derivation

CK ARIA CBC ENCRYPT DATA PARAMS PTR;

CKM_ARIA_ECB_ENCRYPT_DATA

CKM_ARIA_ECB_ENCRYPT_DATA	Uses CK_KEY_DERIVATION_STRING_DATA structure. Parameter is the data to be encrypted and must be a multiple of 16 long.
CKM_ARIA_CBC_ENCRYPT_DATA	Uses CK_ARIA_CBC_ENCRYPT_DATA_PARAMS. Parameter is an 16 byte IV value followed by the data. The data value part must be a multiple of 16 bytes long.

2.39 **SEED**

SEED is a symmetric block cipher developed by the South Korean Information Security Agency (KISA). It has a 128-bit key size and a 128-bit block size.

Its specification has been published as Internet [RFC 4269].

RFCs have been published defining the use of SEED in

TLS ftp://ftp.rfc-editor.org/in-notes/rfc4162.txt

IPsec ftp://ftp.rfc-editor.org/in-notes/rfc4196.txt CMS ftp://ftp.rfc-editor.org/in-notes/rfc4010.txt

TLS cipher suites that use SEED include:

```
CipherSuite TLS_RSA_WITH_SEED_CBC_SHA = { 0x00,
    0x96};
CipherSuite TLS_DH_DSS_WITH_SEED_CBC_SHA = { 0x00,
    0x97};
CipherSuite TLS_DH_RSA_WITH_SEED_CBC_SHA = { 0x00,
    0x98};
CipherSuite TLS_DHE_DSS_WITH_SEED_CBC_SHA = { 0x00,
    0x99};
CipherSuite TLS_DHE_RSA_WITH_SEED_CBC_SHA = { 0x00,
    0x9A};
CipherSuite TLS_DH_anon_WITH_SEED_CBC_SHA = { 0x00,
    0x9B};
```

As with any block cipher, it can be used in the ECB, CBC, OFB and CFB modes of operation, as well as in a MAC algorithm such as HMAC.

OIDs have been published for all these uses. A list may be seen at http://www.alvestrand.no/objectid/1.2.410.200004.1.html

Table 129, SEED Mechanisms vs. Functions

				Function	s		
	Encrypt	Sign	SR		Gen.	Wrap	
Mechanism	&	&	&	Digest		&	Derive
	Decrypt	Verify	VR ¹		Key/	Unwrap	
					Key		
					Pair		
CKM_SEED_KEY_GEN					✓		
CKM_SEED_ECB			✓				
CKM_SEED_CBC			✓				
CKM_SEED_CBC_PAD	√					✓	
CKM_SEED_MAC_GENERAL			✓				
CKM_SEED_MAC				✓			
CKM_SEED_ECB_ENCRYPT_DATA							✓
CKM_SEED_CBC_ENCRYPT_DATA							✓

2.39.1 Definitions

This section defines the key type "CKK_SEED" for type CK_KEY_TYPE as used in the CKA_KEY_TYPE attribute of key objects.

Mechanisms:

CKM_SEED_KEY_GEN
CKM_SEED_ECB
CKM_SEED_CBC
CKM_SEED_MAC

```
CKM_SEED_MAC_GENERAL CKM_SEED_CBC_PAD
```

For all of these mechanism, the *ulMinKeySize* and *ulMaxKeySize* fields of the **CK_MECHANISM_INFO** are always 16.

2.39.2 SEED secret key objects

SEED secret key objects (object class **CKO_SECRET_KEY**, key type **CKK_SEED**) hold SEED keys. The following table defines the secret key object attributes, in addition to the common attributes defined for this object class:

Table 130, SEED Secret Key Object Attributes

Attribute	Data type	Meaning
CKA_VALUE ^{1,4,6,7}	Byte array	Key value (always 16 bytes long)

⁻ Refer to [PKCS #11-Base] table 10 for footnotes.

The following is a sample template for creating a SEED secret key object:

2.39.3 SEED key generation

The SEED key generation mechanism, denoted CKM_SEED_KEY_GEN, is a key generation mechanism for SEED.

It does not have a parameter.

The mechanism generates SEED keys.

The mechanism contributes the **CKA_CLASS**, **CKA_KEY_TYPE**, and **CKA_VALUE** attributes to the new key. Other attributes supported by the SEED key type (specifically, the flags indicating which functions the key supports) may be specified in the template for the key, or else are assigned default initial values.

2.39.4 **SEED-ECB**

SEED-ECB, denoted **CKM_SEED_ECB**, is a mechanism for single- and multiple-part encryption and decryption; key wrapping; and key unwrapping, based on SEED and electronic codebook mode. It does not have a parameter.

2.39.5 **SEED-CBC**

SEED-CBC, denoted **CKM_SEED_CBC**, is a mechanism for single- and multiple-part encryption and decryption; key wrapping; and key unwrapping, based on SEED and cipher-block chaining mode. It has a parameter, a 16-byte initialization vector.

2.39.6 SEED-CBC with PKCS padding

SEED-CBC with PKCS padding, denoted **CKM_SEED_CBC_PAD**, is a mechanism for single- and multiple-part encryption and decryption; key wrapping; and key unwrapping, based on SEED; cipher-block chaining mode; and the block cipher padding method detailed in PKCS #7.

It has a parameter, a 16-byte initialization vector.

2.39.7 General-length SEED-MAC

General-length SEED-MAC, denoted **CKM_SEED_MAC_GENERAL**, is a mechanism for single- and multiple-part signatures and verification, based on SEED and data authentication as defined in 0.

It has a parameter, a **CK_MAC_GENERAL_PARAMS** structure, which specifies the output length desired from the mechanism.

The output bytes from this mechanism are taken from the start of the final cipher block produced in the MACing process.

2.39.8 **SEED-MAC**

SEED-MAC, denoted by **CKM_SEED_MAC**, is a special case of the general-length SEED-MAC mechanism. SEED-MAC always produces and verifies MACs that are half the block size in length. It does not have a parameter.

2.40 Key derivation by data encryption - SEED

These mechanisms allow derivation of keys using the result of an encryption operation as the key value. They are for use with the C_DeriveKey function.

2.40.1 Definitions

Mechanisms:

```
CKM_SEED_ECB_ENCRYPT_DATA
CKM_SEED_CBC_ENCRYPT_DATA
```

2.40.2 Mechanism Parameters

Table 131, Mechanism Parameters for SEED-based key derivation

CKM_SEED_ECB_ENCRYPT_DATA	Uses CK_KEY_DERIVATION_STRING_DATA structure. Parameter is the data to be encrypted and must be a multiple of 16 long.
CKM_SEED_CBC_ENCRYPT_DATA	Uses CK_CBC_ENCRYPT_DATA_PARAMS. Parameter is an 16 byte IV value followed by the data. The data value part must be a multiple of 16 bytes long.

2.41 OTP

2.41.1 Usage overview

OTP tokens represented as PKCS #11 mechanisms may be used in a variety of ways. The usage cases can be categorized according to the type of sought functionality.

2.41.2 Case 1: Generation of OTP values

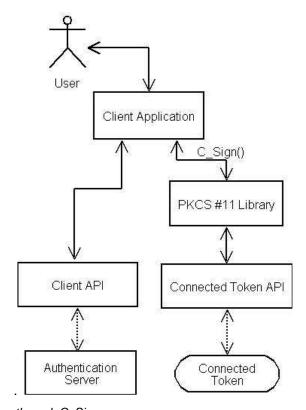


Figure 1: Retrieving OTP values through C_Sign

Figure 1 shows an integration of PKCS #11 into an application that needs to authenticate users holding OTP tokens. In this particular example, a connected hardware token is used, but a software token is equally possible. The application invokes **C_Sign** to retrieve the OTP value from the token. In the example, the application then passes the retrieved OTP value to a client API that sends it via the network to an authentication server. The client API may implement a standard authentication protocol such as RADIUS [RFC 2865] or EAP [RFC 3748], or a proprietary protocol such as that used by RSA Security's ACE/Agent® software.

2.41.3 Case 2: Verification of provided OTP values

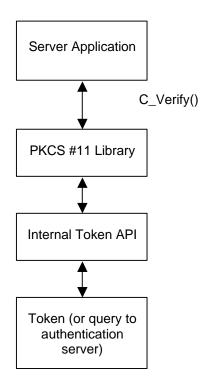


Figure 2: Server-side verification of OTP values

Figure 2 illustrates the server-side equivalent of the scenario depicted in Figure 1. In this case, a server application invokes **C_Verify** with the received OTP value as the signature value to be verified.

2.41.4 Case 3: Generation of OTP keys

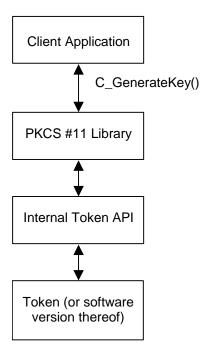


Figure 3: Generation of an OTP key

Figure 3 shows an integration of PKCS #11 into an application that generates OTP keys. The application invokes **C_GenerateKey** to generate an OTP key of a particular type on the token. The key may subsequently be used as a basis to generate OTP values.

2.41.5 OTP objects

2.41.5.1 Key objects

OTP key objects (object class **CKO_OTP_KEY**) hold secret keys used by OTP tokens. The following table defines the attributes common to all OTP keys, in addition to the attributes defined for secret keys, all of which are inherited by this class:

Table 132: Common OTP key attributes

 	Attribute CKA_OTP_FORMAT	Data type CK_ULONG	Format of OTP values produced with this key: CK_OTP_FORMAT_DECIMAL = Decimal (default) (UTF8- encoded) CK_OTP_FORMAT_HEXADEC IMAL = Hexadecimal (UTF8- encoded) CK_OTP_FORMAT_ALPHANU MERIC = Alphanumeric (UTF8- encoded) CK_OTP_FORMAT_BINARY =
	CKA_OTP_LENGTH9	CK_ULONG	Only binary values. Default length of OTP values (in the CKA_OTP_FORMAT) produced with this key.
	CKA_OTP_USER_FRIENDLY_MODE9	CK_BBOOL	Set to CK_TRUE when the token is capable of returning OTPs suitable for human consumption. See the description of CKF_USER_FRIENDLY_OTP below.
 	CKA_OTP _CHALLENGE_REQUIREMENT9	CK_ULONG	Parameter requirements when generating or verifying OTP values with this key: CK_OTP_PARAM_MANDATO RY = A challenge must be supplied. CK_OTP_PARAM_OPTIONAL = A challenge may be supplied but need not be. CK_OTP_PARAM_IGNORED = A challenge, if supplied, will be
 	CKA_OTP_TIME_REQUIREMENT9	CK_ULONG	ignored. Parameter requirements when generating or verifying OTP values with this key: CK_OTP_PARAM_MANDATO RY = A time value must be supplied. CK_OTP_PARAM_OPTIONAL = A time value may be supplied but need not be. CK_OTP_PARAM_IGNORED = A time value, if supplied, will be ignored.
 	CKA_OTP_COUNTER_REQUIREMENT9	CK_ULONG	Parameter requirements when generating or verifying OTP values with this key: CK_OTP_PARAM_MANDATO RY = A counter value must be supplied.

CKA_OTP_PIN_REQUIREMENT9	CK_ULONG	CK_OTP_PARAM_OPTIONAL = A counter value may be supplied but need not be. CK_OTP_PARAM_IGNORED = A counter value, if supplied, will be ignored. Parameter requirements when generating or verifying OTP values with this key: CK_OTP_PARAM_MANDATO RY = A PIN value must be supplied. CK_OTP_PARAM_OPTIONAL = A PIN value may be supplied but need not be (if not supplied, then library will be responsible for collecting it) CK_OTP_PARAM_IGNORED =
		A PIN value, if supplied, will be ignored.
CKA_OTP_COUNTER	Byte array	Value of the associated internal counter. Default value is empty (i.e. <i>ulValueLen</i> = 0).
CKA_OTP_TIME	RFC 2279 string	Value of the associated internal UTC time in the form YYYYMMDDhhmmss. Default value is empty (i.e. <i>ulValueLen</i> = 0).
CKA_OTP_USER_IDENTIFIER	RFC 2279 string	Text string that identifies a user associated with the OTP key (may be used to enhance the user experience). Default value is empty (i.e. ulValueLen = 0).
CKA_OTP_SERVICE_IDENTIFIER	RFC 2279 string	Text string that identifies a service that may validate OTPs generated by this key. Default value is empty (i.e. <i>ulValueLen</i> = 0).
CKA_OTP_SERVICE_LOGO	Byte array	Logotype image that identifies a service that may validate OTPs generated by this key. Default value is empty (i.e. <i>ulValueLen</i> = 0).
CKA_OTP_SERVICE_LOGO_TYPE	RFC 2279 string	MIME type of the CKA_OTP_SERVICE_LOGO attribute value. Default value is empty (i.e. <i>ulValueLen</i> = 0).
CKA_VALUE ^{1, 4, 6, 7}	Byte array	Value of the key.
CKA_VALUE_LEN ^{2, 3}	CK_ULONG	Length in bytes of key value.
Refer to [PKCS #11-Base] table 10 for footnotes.		

Note: A Cryptoki library may support PIN-code caching in order to reduce user interactions. An OTP-PKCS #11 application should therefore always consult the state of the CKA_OTP_PIN_REQUIREMENT attribute before each call to **C_SignInit**, as the value of this attribute may change dynamically.

For OTP tokens with multiple keys, the keys may be enumerated using **C_FindObjects**. The **CKA_OTP_SERVICE_IDENTIFIER** and/or the **CKA_OTP_SERVICE_LOGO** attribute may be used to distinguish between keys. The actual choice of key for a particular operation is however application-specific and beyond the scope of this document.

For all OTP keys, the CKA_ALLOWED_MECHANISMS attribute should be set as required.

2.41.6 OTP-related notifications

This document extends the set of defined notifications as follows:

CKN_OTP_CHANGED

Cryptoki is informing the application that the OTP for a key on a connected token just changed. This notification is particularly useful when applications wish to display the current OTP value for time-based mechanisms.

2.41.7 OTP mechanisms

The following table shows, for the OTP mechanisms defined in this document, their support by different cryptographic operations. For any particular token, of course, a particular operation may well support only a subset of the mechanisms listed. There is also no guarantee that a token that supports one mechanism for some operation supports any other mechanism for any other operation (or even supports that same mechanism for any other operation).

Table 133: OTP mechanisms vs. applicable functions

	Functions							
Mechanism	Encrypt & Decrypt	Sign & Verify	SR & VR ¹	Digest	Gen. Key/ Key Pair	Wrap & Unwrap	Derive	
CKM_SECURID_KEY_GEN					✓			
CKM_SECURID		✓						
CKM_HOTP_KEY_GEN					✓			
CKM_HOTP		✓						
CKM_ACTI_KEY_GEN					✓			
CKM_ACTI		✓						

The remainder of this section will present in detail the OTP mechanisms and the parameters that are supplied to them.

2.41.7.1 OTP mechanism parameters

◆ CK OTP PARAM TYPE

CK_OTP_PARAM_TYPE is a value that identifies an OTP parameter type. It is defined as follows:

typedef CK_ULONG CK_OTP_PARAM_TYPE;

The following CK_OTP_PARAM_TYPE types are defined:

Table 134, OTP parameter types

Parameter	Data type	Meaning
CK_OTP_PIN	RFC 2279 string	A UTF8 string containing a PIN for use when computing or verifying PIN-based OTP values.
CK_OTP_CHALLENGE	Byte array	Challenge to use when computing or verifying challenge-based OTP values.
CK_OTP_TIME	RFC 2279 string	UTC time value in the form YYYYMMDDhhmmss to use when computing or verifying time-based OTP values.
CK_OTP_COUNTER	Byte array	Counter value to use when computing or verifying counter-based OTP values.
CK_OTP_FLAGS	CK_FLAGS	Bit flags indicating the characteristics of the sought OTP as defined below.
CK_OTP_OUTPUT_LENGTH	CK_ULONG	Desired output length (overrides any default value). A Cryptoki library will return CKR_MECHANISM_PARAM_INVALID if a provided length value is not supported.
CK_OTP_ <u>OUTPUT_</u> FORMA T	CK_ULONG	Returned OTP format (allowed values are the same as for CKA_OTP_FORMAT). This parameter is only intended for C_Sign output, see paragraphs below. When not present, the returned OTP format will be the same as the value of the CKA_OTP_FORMAT attribute for the key in question.
CK_OTP_VALUE	Byte array	An actual OTP value. This parameter type is intended for C_Sign output, see paragraphs below.

The following table defines the possible values for the CK_OTP_FLAGS type:

Table 135: OTP Mechanism Flags

Bit flag	Mask	Meaning
CKF_NEXT_OTP	0x0000001	True (i.e. set) if the OTP computation shall be for the next OTP, rather than the current one (current being interpreted in the context of the algorithm, e.g. for the current counter value or current time window). A Cryptoki library shall return CKR_MECHANISM_PARAM_INVALID if the CKF_NEXT_OTP flag is set and the OTP mechanism in question does not support the concept of "next" OTP or the library is not capable of generating the next OTP ⁵ .
CKF_EXCLUDE_TIME	0x00000002	True (i.e. set) if the OTP computation must not include a time value. Will have an effect only on mechanisms that do include a time value in the OTP computation and then only if the mechanism (and token) allows exclusion of this value. A Cryptoki library shall return CKR_MECHANISM_PARAM_INVALID if exclusion of the value is not allowed.
CKF_EXCLUDE_COUNTER	0x0000004	True (i.e. set) if the OTP computation must not include a counter value. Will have an effect only on mechanisms that do include a counter value in the OTP computation and then only if the mechanism (and token) allows exclusion of this value. A Cryptoki library shall return CKR_MECHANISM_PARAM_INVALID if exclusion of the value is not allowed.
CKF_EXCLUDE_CHALLENGE	0x00000008	True (i.e. set) if the OTP computation must not include a challenge. Will have an effect only on mechanisms that do include a challenge in the OTP computation and then only if the mechanism (and token) allows exclusion of this value. A Cryptoki library shall return CKR_MECHANISM_PARAM_INVALID if exclusion of the value is not allowed.

⁵ Applications that may need to retrieve the next OTP should be prepared to handle this situation. For example, an application could store the OTP value returned by C_Sign so that, if a next OTP is required, it can compare it to the OTP value returned by subsequent calls to C_Sign should it turn out that the library does not support the CKF_NEXT_OTP flag.

Bit flag	Mask	Meaning
CKF_EXCLUDE_PIN	0x00000010	True (i.e. set) if the OTP computation must not include a PIN value. Will have an effect only on mechanisms that do include a PIN in the OTP computation and then only if the mechanism (and token) allows exclusion of this value. A Cryptoki library shall return CKR_MECHANISM_PARAM_INVALID if exclusion of the value is not allowed.
CKF_USER_FRIENDLY_OTP	0x00000020	True (i.e. set) if the OTP returned shall be in a form suitable for human consumption. If this flag is set, and the call is successful, then the returned CK_OTP_VALUE shall be a UTF8-encoded printable string. A Cryptoki library shall return CKR_MECHANISM_PARAM_INVALID if this flag is set when CKA_OTP_USER_FRIENDLY_MODE for the key in question is CK_FALSE.

Note: Even if CKA_OTP_FORMAT is not set to CK_OTP_FORMAT_BINARY, then there may still be value in setting the CKF_USER_FRIENDLY_OTP flag (assuming CKA_OTP_USER_FRIENDLY_MODE is CK_TRUE, of course) if the intent is for a human to read the generated OTP value, since it may become shorter or otherwise better suited for a user. Applications that do not intend to provide a returned OTP value to a user should not set the CKF_USER_FRIENDLY_OTP flag.

♦ CK OTP PARAM; CK OTP PARAM PTR

CK_OTP_PARAM is a structure that includes the type, value, and length of an OTP parameter. It is defined as follows:

```
typedef struct CK_OTP_PARAM {
    CK_OTP_PARAM_TYPE type;
    CK_VOID_PTR pValue;
    CK_ULONG ulValueLen;
} CK_OTP_PARAM;
```

The fields of the structure have the following meanings:

type the parameter type

pValue pointer to the value of the parameter

ulValueLen length in bytes of the value

If a parameter has no value, then ulValueLen = 0, and the value of pValue is irrelevant. Note that pValue is a "void" pointer, facilitating the passing of arbitrary values. Both the application and the Cryptoki library must ensure that the pointer can be safely cast to the expected type (*i.e.*, without word-alignment errors).

CK_OTP_PARAM_PTR is a pointer to a CK_OTP_PARAM.

CK_OTP_PARAMS; CK_OTP_PARAMS_PTR

CK_OTP_PARAMS is a structure that is used to provide parameters for OTP mechanisms in a generic fashion. It is defined as follows:

```
typedef struct CK_OTP_PARAMS {
    CK_OTP_PARAM_PTR pParams;
    CK_ULONG ulCount;
} CK OTP PARAMS;
```

The fields of the structure have the following meanings:

pParams pointer to an array of OTP parameters

ulCount the number of parameters in the array

CK OTP PARAMS PTR is a pointer to a CK OTP PARAMS.

When calling C SignInit or C VerifyInit with a mechanism that takes a CK OTP PARAMS structure as a parameter, the CK OTP PARAMS structure shall be populated in accordance with the **CKA OTP X REQUIREMENT** key attributes for the identified key, where X is PIN, CHALLENGE, TIME, or COUNTER.

For example, if CKA OTP TIME REQUIREMENT = CK OTP PARAM MANDATORY, then the CK_OTP_TIME parameter shall be present. If CKA_OTP_TIME_REQUIREMENT = CK_OTP_PARAM_OPTIONAL, then a CK_OTP_TIME parameter may be present. If it is not present, then the library may collect it (during the C Sign call). If CKA OTP TIME REQUIREMENT = CK_OTP_PARAM_IGNORED, then a provided CK_OTP_TIME parameter will always be ignored. Additionally, a provided CK_OTP_TIME parameter will always be ignored if CKF_EXCLUDE_TIME is set in a CK OTP FLAGS parameter. Similarly, if this flag is set, a library will not attempt to collect the value itself, and it will also instruct the token not to make use of any internal value, subject to token policies. It is an error (CKR_MECHANISM_PARAM_INVALID) to set the CKF_EXCLUDE_TIME flag when the CKA OTP TIME REQUIREMENT attribute is CK OTP PARAM MANDATORY.

The above discussion holds for all CKA OTP X REQUIREMENT attributes (i.e., CKA OTP PIN REQUIREMENT, CKA OTP CHALLENGE REQURIEMENTREQUIREMENT, CKA_OTP_COUNTER_REQUIREMENT, CKA_OTP_TIME_REQUIREMENT). A library may set a particular CKA_OTP_X_REQUIREMENT attribute to CK_OTP_PARAM_OPTIONAL even if it is required by the mechanism as long as the token (or the library itself) has the capability of providing the value to the computation. One example of this is a token with an on-board clock.

In addition, applications may use the CK_OTP_FLAGS, the CK_OTP_OUTPUT_FORMAT and the CKA OTP LENGTH parameters to set additional parameters.

CK OTP SIGNATURE INFO, CK OTP SIGNATURE INFO PTR

CK OTP SIGNATURE_INFO is a structure that is returned by all OTP mechanisms in successful calls to C Sign (C SignFinal). The structure informs applications of actual parameter values used in particular OTP computations in addition to the OTP value itself. It is used by all mechanisms for which the key belongs to the class CKO_OTP_KEY and is defined as follows:

```
typedef struct CK OTP SIGNATURE INFO {
   CK OTP PARAM PTR pParams;
   CK ULONG ulCount;
} CK OTP SIGNATURE INFO;
```

The fields of the structure have the following meanings:

pointer to an array of OTP parameter values pParams

ulCount the number of parameters in the array

After successful calls to C_Sign or C_SignFinal with an OTP mechanism, the pSignature parameter will be set to point to a CK_OTP_SIGNATURE_INFO structure. One of the parameters in this structure will be the OTP value itself, identified with the CK_OTP_VALUE tag. Other parameters may be present for informational purposes, e.g. the actual time used in the OTP calculation. In order to simplify OTP validations, authentication protocols may permit authenticating parties to send some or all of these parameters in addition to OTP values themselves. Applications should therefore check for their presence in returned CK_OTP_SIGNATURE_INFO values whenever such circumstances apply.

Since C Sign and C SignFinal follows the convention described in Section 11.2 on producing output, a call to C Sign (or C SignFinal) with pSignature set to NULL PTR will return (in the pulSignatureLen parameter) the required number of bytes to hold the CK_OTP_SIGNATURE_INFO structure as well as all the data in all its CK_OTP_PARAM components. If an application allocates a memory block based on this information, it shall therefore not subsequently de-allocate components of such a received value but rather de-allocate the complete CK OTP PARAMS structure itself. A Cryptoki library that is called with a non-NULL pSignature pointer will assume that it points to a contiguous memory block of the size indicated by the *pulSignatureLen* parameter.

When verifying an OTP value using an OTP mechanism, pSignature shall be set to the OTP value itself, e.g. the value of the CK OTP VALUE component of a CK OTP PARAMS structure returned by a call to C Sign. The CK OTP PARAMS value supplied in the C Verifylnit call sets the values to use in the verification operation.

CK OTP SIGNATURE INFO PTR points to a CK OTP SIGNATURE INFO.

2.41.8 RSA SecurID

2.41.8.1 RSA SecurID secret key objects

RSA SecurID secret key objects (object class CKO_OTP_KEY, key type CKK_SECURID) hold RSA SecurID secret keys. The following table defines the RSA SecurID secret key object attributes, in addition to the common attributes defined for this object class:

Table 136, RSA SecurID secret key object attributes

Attribute	Data type	Meaning
CKA_OTP_TIME_INTERVAL ¹	CK_ULONG	Interval between OTP values produced with this key, in seconds. Default is 60.

Refer to [PKCS #11-Base] table 10 for footnotes.

The following is a sample template for creating an RSA SecurID secret key object:

```
CK OBJECT CLASS class = CKO OTP KEY;
CK KEY TYPE keyType = CKK SECURID;
CK DATE endDate = {...};
CK UTF8CHAR label[] = "RSA SecurID secret key object";
CK BYTE keyId[]= \{\ldots\};
CK ULONG outputFormat = CK OTP FORMAT DECIMAL;
CK ULONG outputLength = 6;
CK ULONG needPIN = CK OTP PARAM MANDATORY;
CK ULONG timeInterval = 60;
CK BYTE value[] = \{...\};
   CK BBOOL true = CK TRUE;
CK ATTRIBUTE template[] = {
   {CKA CLASS, &class, sizeof(class)},
   {CKA KEY TYPE, &keyType, sizeof(keyType)},
   {CKA END DATE, &endDate, sizeof(endDate)},
   {CKA TOKEN, &true, sizeof(true)},
   {CKA SENSITIVE, &true, sizeof(true)},
   {CKA LABEL, label, sizeof(label)-1},
   {CKA SIGN, &true, sizeof(true)},
   {CKA VERIFY, &true, sizeof(true)},
   {CKA ID, keyId, sizeof(keyId)},
   {CKA OTP FORMAT, &outputFormat, sizeof(outputFormat)},
   {CKA OTP LENGTH, &outputLength, sizeof(outputLength)},
   {CKA OTP PIN REQUIREMENT, &needPIN, sizeof(needPIN)},
   {CKA OTP TIME INTERVAL, &timeInterval,
```

```
sizeof(timeInterval)},
{CKA_VALUE, value, sizeof(value)}
};
```

2.41.9 RSA SecurID key generation

The RSA SecurID key generation mechanism, denoted **CKM_SECURID_KEY_GEN**, is a key generation mechanism for the RSA SecurID algorithm.

It does not have a parameter.

The mechanism generates RSA SecurID keys with a particular set of attributes as specified in the template for the key.

The mechanism contributes at least the CKA_CLASS, CKA_KEY_TYPE, CKA_VALUE_LEN, and CKA_VALUE attributes to the new key. Other attributes supported by the RSA SecurID key type may be specified in the template for the key, or else are assigned default initial values

For this mechanism, the *ulMinKeySize* and *ulMaxKeySize* fields of the **CK_MECHANISM_INFO** structure specify the supported range of SecurID key sizes, in bytes.

2.41.10 RSA SecurID OTP generation and validation

CKM SECURID is the mechanism for the retrieval and verification of RSA SecurID OTP values.

The mechanism takes a pointer to a **CK_OTP_PARAMS** structure as a parameter.

When signing or verifying using the **CKM_SECURID** mechanism, *pData* shall be set to NULL_PTR and *ulDataLen* shall be set to 0.

2.41.11 Return values

Support for the CKM_SECURID mechanism extends the set of return values for C_Verify with the following values:

- CKR_NEW_PIN_MODE: The supplied OTP was not accepted and the library requests a new OTP computed using a new PIN. The new PIN is set through means out of scope for this document.
- CKR_NEXT_OTP: The supplied OTP was correct but indicated a larger than normal drift in the token's internal state (e.g. clock, counter). To ensure this was not due to a temporary problem, the application should provide the next one-time password to the library for verification.

2.41.12 OATH HOTP

2.41.12.1 OATH HOTP secret key objects

HOTP secret key objects (object class **CKO_OTP_KEY**, key type **CKK_HOTP**) hold generic secret keys and associated counter values.

The **CKA_OTP_COUNTER** value may be set at key generation; however, some tokens may set it to a fixed initial value. Depending on the token's security policy, this value may not be modified and/or may not be revealed if the object has its **CKA_SENSITIVE** attribute set to CK_TRUE or its **CKA_EXTRACTABLE** attribute set to CK_FALSE.

For HOTP keys, the **CKA_OTP_COUNTER** value shall be an 8 bytes unsigned integer in big endian (i.e. network byte order) form. The same holds true for a **CK_OTP_COUNTER** value in a **CK_OTP_PARAM** structure.

The following is a sample template for creating a HOTP secret key object:

```
CK_OBJECT_CLASS class = CKO_OTP_KEY;
CK_KEY_TYPE keyType = CKK_HOTP;
CK_UTF8CHAR label[] = "HOTP secret key object";
CK_BYTE keyId[] = {...};
```

```
CK ULONG outputFormat = CK OTP FORMAT DECIMAL;
CK ULONG outputLength = 6;
CK DATE endDate = {...};
CK BYTE counterValue[8] = {0};
CK BYTE value[] = \{...\};
   CK BBOOL true = CK TRUE;
CK ATTRIBUTE template[] = {
   {CKA CLASS, &class, sizeof(class)},
   {CKA KEY TYPE, &keyType, sizeof(keyType)},
   {CKA END DATE, &endDate, sizeof(endDate)},
   {CKA TOKEN, &true, sizeof(true)},
   {CKA SENSITIVE, &true, sizeof(true)},
   {CKA LABEL, label, sizeof(label)-1},
   {CKA SIGN, &true, sizeof(true)},
   {CKA VERIFY, &true, sizeof(true)},
   {CKA ID, keyId, sizeof(keyId)},
   {CKA OTP FORMAT, &outputFormat, sizeof(outputFormat)},
   {CKA OTP LENGTH, &outputLength, sizeof(outputLength)},
   {CKA OTP COUNTER, counterValue, sizeof(counterValue)},
   {CKA VALUE, value, sizeof(value)}
};
```

2.41.12.2 HOTP key generation

The HOTP key generation mechanism, denoted **CKM_HOTP_KEY_GEN**, is a key generation mechanism for the HOTP algorithm.

It does not have a parameter.

The mechanism generates HOTP keys with a particular set of attributes as specified in the template for the key.

The mechanism contributes at least the CKA_CLASS, CKA_KEY_TYPE, CKA_OTP_COUNTER, CKA_VALUE and CKA_VALUE_LEN attributes to the new key. Other attributes supported by the HOTP key type may be specified in the template for the key, or else are assigned default initial values.

For this mechanism, the *ulMinKeySize* and *ulMaxKeySize* fields of the **CK_MECHANISM_INFO** structure specify the supported range of HOTP key sizes, in bytes.

2.41.12.3 HOTP OTP generation and validation

CKM_HOTP is the mechanism for the retrieval and verification of HOTP OTP values based on the current internal counter, or a provided counter.

The mechanism takes a pointer to a **CK OTP PARAMS** structure as a parameter.

As for the **CKM_SECURID** mechanism, when signing or verifying using the **CKM_HOTP** mechanism, pData shall be set to NULL PTR and ulDataLen shall be set to 0.

For verify operations, the counter value **CK_OTP_COUNTER** must be provided as a **CK_OTP_PARAM** parameter to **C_VerifyInit**. When verifying an OTP value using the **CKM_HOTP** mechanism, *pSignature* shall be set to the OTP value itself, e.g. the value of the **CK_OTP_VALUE** component of a **CK_OTP_PARAMS** structure in the case of an earlier call to **C_Sign**.

2.41.13 ActivIdentity ACTI

2.41.13.1 ACTI secret key objects

ACTI secret key objects (object class **CKO_OTP_KEY**, key type **CKK_ACTI**) hold ActivIdentity ACTI secret keys.

For ACTI keys, the **CKA_OTP_COUNTER** value shall be an 8 bytes unsigned integer in big endian (i.e. network byte order) form. The same holds true for the **CK_OTP_COUNTER** value in the **CK_OTP_PARAM** structure.

The CKA_OTP_COUNTER value may be set at key generation; however, some tokens may set it to a fixed initial value. Depending on the token's security policy, this value may not be modified and/or may not be revealed if the object has its CKA_SENSITIVE attribute set to CK_TRUE or its CKA_EXTRACTABLE attribute set to CK_FALSE.

The **CKA_OTP_TIME** value may be set at key generation; however, some tokens may set it to a fixed initial value. Depending on the token's security policy, this value may not be modified and/or may not be revealed if the object has its **CKA_SENSITIVE** attribute set to CK_TRUE or its **CKA_EXTRACTABLE** attribute set to CK_FALSE.

The following is a sample template for creating an ACTI secret key object:

```
CK OBJECT CLASS class = CKO OTP KEY;
CK KEY TYPE keyType = CKK ACTI;
CK UTF8CHAR label[] = "ACTI secret key object";
CK BYTE keyId[]= \{...\};
CK ULONG outputFormat = CK OTP FORMAT DECIMAL;
CK ULONG outputLength = 6;
CK DATE endDate = \{...\};
CK BYTE counterValue[8] = {0};
CK BYTE value[] = \{...\};
CK BBOOL true = CK TRUE;
CK ATTRIBUTE template[] = {
   {CKA CLASS, &class, sizeof(class)},
   {CKA KEY TYPE, &keyType, sizeof(keyType)},
   {CKA END DATE, &endDate, sizeof(endDate)},
   {CKA TOKEN, &true, sizeof(true)},
   {CKA SENSITIVE, &true, sizeof(true)},
   {CKA LABEL, label, sizeof(label)-1},
   {CKA SIGN, &true, sizeof(true)},
   {CKA VERIFY, &true, sizeof(true)},
   {CKA ID, keyId, sizeof(keyId)},
   {CKA OTP FORMAT, &outputFormat,
   sizeof(outputFormat)},
   {CKA OTP LENGTH, &outputLength,
   sizeof(outputLength)},
   {CKA OTP COUNTER, counterValue,
   sizeof(counterValue)},
   {CKA VALUE, value, sizeof(value)}
};
```

2.41.13.2 ACTI key generation

The ACTI key generation mechanism, denoted **CKM_ACTI_KEY_GEN**, is a key generation mechanism for the ACTI algorithm.

It does not have a parameter.

The mechanism generates ACTI keys with a particular set of attributes as specified in the template for the key.

The mechanism contributes at least the CKA_CLASS, CKA_KEY_TYPE, CKA_VALUE and CKA_VALUE_LEN attributes to the new key. Other attributes supported by the ACTI key type may be specified in the template for the key, or else are assigned default initial values.

For this mechanism, the *ulMinKeySize* and *ulMaxKeySize* fields of the **CK_MECHANISM_INFO** structure specify the supported range of ACTI key sizes, in bytes.

2.41.14 ACTI OTP generation and validation

CKM ACTI is the mechanism for the retrieval and verification of ACTI OTP values.

The mechanism takes a pointer to a CK_OTP_PARAMS structure as a parameter.

When signing or verifying using the **CKM_ACTI** mechanism, *pData* shall be set to NULL_PTR and *ulDataLen* shall be set to 0.

When verifying an OTP value using the **CKM_ACTI** mechanism, *pSignature* shall be set to the OTP value itself, e.g. the value of the **CK_OTP_VALUE** component of a **CK_OTP_PARAMS** structure in the case of an earlier call to **C_Sign**.

2.42 CT-KIP

2.42.1 Principles of Operation

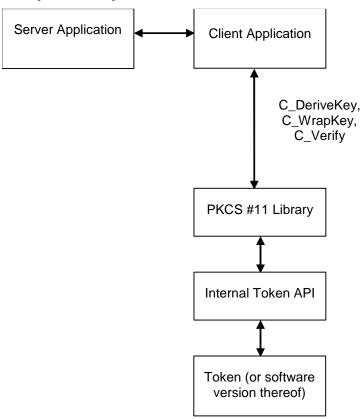


Figure 4: PKCS #11 and CT-KIP integration

Figure 3 shows an integration of PKCS #11 into an application that generates cryptographic keys through the use of CT-KIP. The application invokes **C_DeriveKey** to derive a key of a particular type on the token. The key may subsequently be used as a basis to e.g., generate one-time password values. The application communicates with a CT-KIP server that participates in the key derivation and stores a copy of the key in its database. The key is transferred to the server in wrapped form, after a call to **C_WrapKey**. The server authenticates itself to the client and the client verifies the authentication by calls to **C_Verify**.

2.42.2 Mechanisms

The following table shows, for the mechanisms defined in this document, their support by different cryptographic operations. For any particular token, of course, a particular operation may well support only a subset of the mechanisms listed. There is also no guarantee that a token that supports one mechanism for some operation supports any other mechanism for any other operation (or even supports that same mechanism for any other operation).

Table 137: CT-KIP Mechanisms vs. applicable functions

Functions							
Mechanism	Encrypt & Decrypt	Sign & Verify	SR & VR ¹	Digest	Gen. Key/ Key Pair	Wrap & Unwrap	Derive
CKM_KIP_DERIVE							✓
CKM_KIP_WRAP						✓	
CKM_KIP_MAC		✓					

The remainder of this section will present in detail the mechanisms and the parameters that are supplied to them.

2.42.3 Definitions

Mechanisms:

CKM_KIP_DERIVE CKM_KIP_WRAP CKM_KIP_MAC

2.42.4 CT-KIP Mechanism parameters

♦ CK KIP PARAMS; CK KIP PARAMS PTR

CK_KIP_PARAMS is a structure that provides the parameters to all the CT-KIP related mechanisms: The **CKM_KIP_DERIVE** key derivation mechanism, the **CKM_KIP_WRAP** key wrap and key unwrap mechanism, and the **CKM_KIP_MAC** signature mechanism. The structure is defined as follows:

```
typedef struct CK_KIP_PARAMS {
    CK_MECHANISM_PTR     pMechanism;
    CK_OBJECT_HANDLE     hKey;
    CK_BYTE_PTR      pSeed;
    CK_ULONG     ulSeedLen;
} CK KIP PARAMS;
```

The fields of the structure have the following meanings:

pMechanism pointer to the underlying cryptographic mechanism (e.g. AES, SHA-256), see further 0, Appendix D

hKey handle to a key that will contribute to the entropy of the derived key

(CKM KIP DERIVE) or will be used in the MAC operation

(CKM_KIP_MAC)

pSeed pointer to an input seed

ulSeedLen length in bytes of the input seed

CK_KIP_PARAMS_PTR is a pointer to a CK_KIP_PARAMS structure.

2.42.5 CT-KIP key derivation

The CT-KIP key derivation mechanism, denoted **CKM_KIP_DERIVE**, is a key derivation mechanism that is capable of generating secret keys of potentially any type, subject to token limitations.

It takes a parameter of type **CK_KIP_PARAMS** which allows for the passing of the desired underlying cryptographic mechanism as well as some other data. In particular, when the *hKey* parameter is a handle to an existing key, that key will be used in the key derivation in addition to the *hBaseKey* of **C_DeriveKey**. The *pSeed* parameter may be used to seed the key derivation operation.

The mechanism derives a secret key with a particular set of attributes as specified in the attributes of the template for the key.

The mechanism contributes the **CKA_CLASS** and **CKA_VALUE** attributes to the new key. Other attributes supported by the key type may be specified in the template for the key, or else will be assigned default initial values. Since the mechanism is generic, the **CKA_KEY_TYPE** attribute should be set in the template, if the key is to be used with a particular mechanism.

2.42.6 CT-KIP key wrap and key unwrap

The CT-KIP key wrap and unwrap mechanism, denoted **CKM_KIP_WRAP**, is a key wrap mechanism that is capable of wrapping and unwrapping generic secret keys.

It takes a parameter of type **CK_KIP_PARAMS**, which allows for the passing of the desired underlying cryptographic mechanism as well as some other data. It does not make use of the *hKey* parameter of **CK KIP PARAMS**.

2.42.7 CT-KIP signature generation

The CT-KIP signature (MAC) mechanism, denoted **CKM_KIP_MAC**, is a mechanism used to produce a message authentication code of arbitrary length. The keys it uses are secret keys.

It takes a parameter of type **CK_KIP_PARAMS**, which allows for the passing of the desired underlying cryptographic mechanism as well as some other data. The mechanism does not make use of the *pSeed* and the *ulSeedLen* parameters of **CT_KIP_PARAMS**.

This mechanism produces a MAC of the length specified by *pulSignatureLen* parameter in calls to **C_Sign**.

If a call to **C** Sign with this mechanism fails, then no output will be generated.

2.43 GOST

The remainder of this section will present in detail the mechanisms and the parameters which are supplied to them.

Table 138, GOST Mechanisms vs. Functions

	Functions						
Mechanism	Encryp t & Decryp t	Sign & Verif y	S R & V R	Diges t	Gen Key / Key Pair	Wrap & Unwra p	Deriv e
CKM_GOST28147_KEY_GEN					✓		
CKM_ GOST28147_ECB	✓					✓	
CKM_GOST28147	√					✓	
CKM_ GOST28147_MAC		√					
CKM_ GOST28147_KEY_WRAP						✓	
CKM_GOSTR3411				✓			
CKM_GOSTR3411_HMAC		✓					
CKM_GOSTR3410_KEY_PAIR_GEN					✓		
CKM_GOSTR3410		√1					
CKM_GOSTR3410_WITH_GOST3411GOSTR 3411		✓					
CKM_GOSTR3410_KEY_WRAP						✓	
CKM_GOSTR3410_DERIVE							✓

¹ Single-part operations only

2.44 GOST 28147-89

GOST 28147-89 is a block cipher with 64-bit block size and 256-bit keys.

2.44.1 Definitions

This section defines the key type "CKK_GOST28147" for type CK_KEY_TYPE as used in the CKA_KEY_TYPE attribute of key objects and domain parameter objects.

Mechanisms:

CKM_GOST28147_KEY_GEN
CKM_GOST28147_ECB
CKM_GOST28147
CKM_GOST28147_MAC
CKM_GOST28147_KEY_WRAP

2.44.2 GOST 28147-89 secret key objects

GOST 28147-89 secret key objects (object class **CKO_SECRET_KEY**, key type **CKK_GOST28147**) hold GOST 28147-89 keys. The following table defines the GOST 28147-89 secret key object attributes, in addition to the common attributes defined for this object class:

Table 139, GOST 28147-89 Secret Key Object Attributes

Attribute	Data type	Meaning
CKA_VALUE ^{1,4,6,7}	Byte array	32 bytes in little endian order

CKA_GOST28147_PARAMS ^{1,3,5}	Byte array	DER-encoding of the object identifier indicating the data object type of GOST 28147-89.
		When key is used the domain parameter object of key type CKK_GOST28147 must be specified with the same attribute CKA_OBJECT_ID

Refer to [PKCS #11-Base] Table 10 for footnotes

The following is a sample template for creating a GOST 28147-89 secret key object:

```
CK OBJECT CLASS class = CKO SECRET KEY;
CK KEY TYPE keyType = CKK GOST28147;
CK UTF8CHAR label[] = "A GOST 28147-89 secret key object";
CK BYTE value [32] = {\ldots};
CK BYTE params oid[] = \{0x06, 0x07, 0x2a, 0x85, 0x03, 0x02,
        0x02, 0x1f, 0x00};
CK BBOOL true = CK TRUE;
CK ATTRIBUTE template[] = {
    {CKA CLASS, &class, sizeof(class)},
    {CKA KEY TYPE, &keyType, sizeof(keyType)},
    {CKA TOKEN, &true, sizeof(true)},
    {CKA LABEL, label, sizeof(label)-1},
    {CKA ENCRYPT, &true, sizeof(true)},
    {CKA GOST28147 PARAMS, params oid, sizeof(params oid)},
    {CKA VALUE, value, sizeof(value)}
};
```

2.44.3 GOST 28147-89 domain parameter objects

GOST 28147-89 domain parameter objects (object class **CKO_DOMAIN_PARAMETERS**, key type **CKK_GOST28147**) hold GOST 28147-89 domain parameters.

The following table defines the GOST 28147-89 domain parameter object attributes, in addition to the common attributes defined for this object class:

Table 140, GOST 28147-89 Domain Parameter Object Attributes

Attribute	Data Type	Meaning
CKA_VALUE ¹	Byte array	DER-encoding of the domain parameters as it was introduced in [4] section 8.1 (type Gost28147-89-ParamSetParameters)
CKA_OBJECT_ID ¹	Byte array	DER-encoding of the object identifier indicating the domain parameters

Refer to [PKCS #11-Base] Table 10 for footnotes

For any particular token, there is no guarantee that a token supports domain parameters loading up and/or fetching out. Furthermore, applications, that make direct use of domain parameters objects, should take in account that **CKA_VALUE** attribute may be inaccessible.

The following is a sample template for creating a GOST 28147-89 domain parameter object:

```
CK_OBJECT_CLASS class = CKO_DOMAIN_PARAMETERS;
CK_KEY_TYPE keyType = CKK_GOST28147;
CK_UTF8CHAR label[] = "A GOST 28147-89 cryptographic parameters object";
```

```
CK BYTE oid[] = \{0x06, 0x07, 0x2a, 0x85, 0x03, 0x02, 0x02,
                               0x1f, 0x00;
CK BYTE value[] = {
            0 \times 30, 0 \times 62, 0 \times 04, 0 \times 40, 0 \times 4c, 0 \times de, 0 \times 38, 0 \times 9c, 0 \times 29, 0 \times 89, 0 \times ef, 0 \times b
                               6,0xff,0xeb,0x56,
           0xc5, 0x5e, 0xc2, 0x9b, 0x02, 0x98, 0x75, 0x61, 0x3b, 0x11, 0x3f, 0x8
                               9,0x60,0x03,0x97,
            0 \times 0 = 0 \times 79,0 \times 8a,0 \times a1,0 \times d5,0 \times 5d,0 \times e2,0 \times 10,0 \times ad,0 \times 43,0 \times 37,0 \times 5d
                               d, 0xb3, 0x8e, 0xb4,
           0x2c,0x77,0xe7,0xcd,0x46,0xca,0xfa,0xd6,0x6a,0x20,0x1f,0x7
                               0,0xf4,0x1e,0xa4,
            0xab, 0x03, 0xf2, 0x21, 0x65, 0xb8, 0x44, 0xd8, 0x02, 0x01, 0x00, 0x0
                               2,0x01,0x40,
            0 \times 30,0 \times 0b,0 \times 06,0 \times 07,0 \times 2a,0 \times 85,0 \times 03,0 \times 02,0 \times 02,0 \times 0e,0 \times 00,0 \times 0
                               5.0x00
};
CK BBOOL true = CK TRUE;
CK ATTRIBUTE template[] = {
                {CKA CLASS, &class, sizeof(class)},
                {CKA KEY TYPE, &keyType, sizeof(keyType)},
                {CKA TOKEN, &true, sizeof(true)},
                {CKA LABEL, label, sizeof(label)-1},
                {CKA OBJECT ID, oid, sizeof(oid)},
                {CKA VALUE, value, sizeof(value)}
};
```

2.44.4 GOST 28147-89 key generation

The GOST 28147-89 key generation mechanism, denoted **CKM_GOST28147_KEY_GEN**, is a key generation mechanism for GOST 28147-89.

It does not have a parameter.

The mechanism contributes the **CKA_CLASS**, **CKA_KEY_TYPE**, and **CKA_VALUE** attributes to the new key. Other attributes supported by the GOST 28147-89 key type may be specified for objects of object class **CKO_SECRET_KEY**.

For this mechanism, the *ulMinKeySize* and *ulMaxKeySize* fields of the **CK_MECHANISM_INFO** are not used.

2.44.5 GOST 28147-89-ECB

GOST 28147-89-ECB, denoted **CKM_GOST28147_ECB**, is a mechanism for single and multiple-part encryption and decryption; key wrapping; and key unwrapping, based on GOST 28147-89 and electronic codebook mode.

It does not have a parameter.

This mechanism can wrap and unwrap any secret key. Of course, a particular token may not be able to wrap/unwrap every secret key that it supports.

For wrapping (**C_WrapKey**), the mechanism encrypts the value of the **CKA_VALUE** attribute of the key that is wrapped, padded on the trailing end with up to block size so that the resulting length is a multiple of the block size.

For unwrapping (**C_UnwrapKey**), the mechanism decrypts the wrapped key, and truncates the result according to the **CKA_KEY_TYPE** attribute of the template and, if it has one, and the key type supports

it, the **CKA_VALUE_LEN** attribute of the template. The mechanism contributes the result as the **CKA_VALUE** attribute of the new key.

Constraints on key types and the length of data are summarized in the following table:

Table 141, GOST 28147-89-ECB: Key and Data Length

Function	Key type	Input length	Output length
C_Encrypt	CKK_GOST28147	Multiple of block size	Same as input length
C_Decrypt	CKK_GOST28147	Multiple of block size	Same as input length
C_WrapKey	CKK_GOST28147	Any	Input length rounded up to multiple of block size
C_UnwrapKey	CKK_GOST28147	Multiple of block size	Determined by type of key being unwrapped

For this mechanism, the *ulMinKeySize* and *ulMaxKeySize* fields of the **CK_MECHANISM_INFO** structure are not used.

2.44.6 GOST 28147-89 encryption mode except ECB

GOST 28147-89 encryption mode except ECB, denoted **CKM_GOST28147**, is a mechanism for single and multiple-part encryption and decryption; key wrapping; and key unwrapping, based on [GOST 28147-89] and CFB, counter mode, and additional CBC mode defined in [RFC 4357] section 2. Encryption's parameters are specified in object identifier of attribute **CKA GOST28147 PARAMS**.

It has a parameter, which is an 8-byte initialization vector. This parameter may be omitted then a zero initialization vector is used.

This mechanism can wrap and unwrap any secret key. Of course, a particular token may not be able to wrap/unwrap every secret key that it supports.

For wrapping (**C_WrapKey**), the mechanism encrypts the value of the **CKA_VALUE** attribute of the key that is wrapped.

For unwrapping (**C_UnwrapKey**), the mechanism decrypts the wrapped key, and contributes the result as the **CKA_VALUE** attribute of the new key.

Constraints on key types and the length of data are summarized in the following table:

Table 142, GOST 28147-89 encryption modes except ECB: Key and Data Length

Function	Key type	Input length	Output length
C_Encrypt	CKK_GOST28147	Any	For counter mode and CFB is
C_Decrypt	CKK_GOST28147	Any	the same as input length. For CBC is the same as input length
C_WrapKey	CKK_GOST28147	Any	padded on the trailing end with up to block size so that the
C_UnwrapKey	CKK_GOST28147	Any	resulting length is a multiple of the block size

For this mechanism, the *ulMinKeySize* and *ulMaxKeySize* fields of the **CK_MECHANISM_INFO** structure are not used.

2.44.7 GOST 28147-89-MAC

GOST 28147-89-MAC, denoted **CKM_GOST28147_MAC**, is a mechanism for data integrity and authentication based on GOST 28147-89 and key meshing algorithms [RFC 4357] section 2.3.

MACing parameters are specified in object identifier of attribute CKA_GOST28147_PARAMS.

The output bytes from this mechanism are taken from the start of the final GOST 28147-89 cipher block produced in the MACing process.

It has a parameter, which is an 8-byte MAC initialization vector. This parameter may be omitted then a zero initialization vector is used.

Constraints on key types and the length of data are summarized in the following table:

Table 143, GOST28147-89-MAC: Key and Data Length

Function	Key type	Data length	Signature length
C_Sign	CKK_GOST28147	Any	4 bytes
C_Verify	CKK_GOST28147	Any	4 bytes

For this mechanism, the *ulMinKeySize* and *ulMaxKeySize* fields of the **CK_MECHANISM_INFO** structure are not used.

GOST 28147-89 keys wrapping/unwrapping with GOST 28147-89

GOST 28147-89 keys as a KEK (key encryption keys) for encryption GOST 28147-89 keys, denoted by **CKM_GOST28147_KEY_WRAP**, is a mechanism for key wrapping; and key unwrapping, based on GOST 28147-89. Its purpose is to encrypt and decrypt keys have been generated by key generation mechanism for GOST 28147-89.

For wrapping (**C_WrapKey**), the mechanism first computes MAC from the value of the **CKA_VALUE** attribute of the key that is wrapped and then encrypts in ECB mode the value of the **CKA_VALUE** attribute of the key that is wrapped. The result is 32 bytes of the key that is wrapped and 4 bytes of MAC.

For unwrapping (**C_UnwrapKey**), the mechanism first decrypts in ECB mode the 32 bytes of the key that was wrapped and then computes MAC from the unwrapped key. Then compared together 4 bytes MAC has computed and 4 bytes MAC of the input. If these two MACs do not match the wrapped key is disallowed. The mechanism contributes the result as the **CKA VALUE** attribute of the unwrapped key.

It has a parameter, which is an 8-byte MAC initialization vector. This parameter may be omitted then a zero initialization vector is used.

Constraints on key types and the length of data are summarized in the following table:

Table 144, GOST 28147-89 keys as KEK: Key and Data Length

Function	Key type	Input length	Output length
C_WrapKey	CKK_GOST28147	32 bytes	36 bytes
C_UnwrapKey	CKK_GOST28147	32 bytes	36 bytes

For this mechanism, the *ulMinKeySize* and *ulMaxKeySize* fields of the **CK_MECHANISM_INFO** structure are not used.

GOST R 34.11-94

GOST R 34.11-94 is a mechanism for message digesting, following the hash algorithm with 256-bit message digest defined in [GOST R 34.11-94].

2.44.8 Definitions

This section defines the key type "CKK_GOSTR3411" for type CK_KEY_TYPE as used in the CKA_KEY_TYPE attribute of domain parameter objects.

Mechanisms:

CKM_GOSTR3411 CKM GOSTR3411 HMAC

2.44.9 GOST R 34.11-94 domain parameter objects

GOST R 34.11-94 domain parameter objects (object class **CKO_DOMAIN_PARAMETERS**, key type **CKK_GOSTR3411**) hold GOST R 34.11-94 domain parameters.

The following table defines the GOST R 34.11-94 domain parameter object attributes, in addition to the common attributes defined for this object class:

Table 145, GOST R 34.11-94 Domain Parameter Object Attributes

Attribute	Data Type	Meaning
CKA_VALUE ¹	Byte array	DER-encoding of the domain parameters as it was introduced in [4] section 8.2 (type GostR3411-94-ParamSetParameters)
CKA_OBJECT_ID ¹	Byte array	DER-encoding of the object identifier indicating the domain parameters

Refer to [PKCS #11-Base] Table 10 for footnotes

For any particular token, there is no guarantee that a token supports domain parameters loading up and/or fetching out. Furthermore, applications, that make direct use of domain parameters objects, should take in account that **CKA_VALUE** attribute may be inaccessible.

The following is a sample template for creating a GOST R 34.11-94 domain parameter object:

```
CK OBJECT CLASS class = CKO DOMAIN PARAMETERS;
CK KEY TYPE keyType = CKK GOSTR3411;
CK_UTF8CHAR label[] = "A GOST R34.11-94 cryptographic parameters object";
CK BYTE oid[] = \{0x06, 0x07, 0x2a, 0x85, 0x03, 0x02, 0x02, 0x1e, 0x00\};
CK BYTE value[] = {
                           0x30,0x64,0x04,0x40,0x4e,0x57,0x64,0xd1,0xab,0x8d,0xcb,0xbf,0x94,0x1a,
                           0x4d,0x2c,0xd1,0x10,0x10,0xd6,0xa0,0x57,0x35,0x8d,0x38,0xf2,0xf7,0x0f,
                                                                        0x49,
                           0xd1,0x5a,0xea,0x2f,0x8d,0x94,0x62,0xee,0x43,0x09,0xb3,0xf4,0xa6,0xa2,
                                                                       0x18,
                           0xc6,0x98,0xe3,0xc1,0x7c,0xe5,0x7e,0x70,0x6b,0x09,0x66,0xf7,0x02,0x3c,
                           0x55,0x95,0xbf,0x28,0x39,0xb3,0x2e,0xcc,0x04,0x20,0x00,0x00,0x00,0x00,
                                                                        0x00.
                            0 \times 00, 0 \times 
                           0 \times 00, 0 \times 
} ;
CK BBOOL true = CK TRUE;
CK ATTRIBUTE template[] = {
                              {CKA CLASS, &class, sizeof(class)},
                               {CKA KEY TYPE, &keyType, sizeof(keyType)},
                               {CKA TOKEN, &true, sizeof(true)},
                               {CKA LABEL, label, sizeof(label)-1},
                               {CKA OBJECT ID, oid, sizeof(oid)},
                               {CKA VALUE, value, sizeof(value)}
```

2.44.10 GOST R 34.11-94 digest

GOST R 34.11-94 digest, denoted **CKM_GOSTR3411**, is a mechanism for message digesting based on GOST R 34.11-94 hash algorithm [GOST R 34.11-94].

As a parameter this mechanism utilizes a DER-encoding of the object identifier. A mechanism parameter may be missed then parameters of the object identifier *id-GostR3411-94-CryptoProParamSet* [RFC 4357] (section 11.2) must be used.

Constraints on the length of input and output data are summarized in the following table. For single-part digesting, the data and the digest may begin at the same location in memory.

Table 146, GOST R 34.11-94: Data Length

Function	Input length	Digest length
C_Digest	Any	32 bytes

For this mechanism, the *ulMinKeySize* and *ulMaxKeySize* fields of the **CK_MECHANISM_INFO** structure are not used.

2.44.11 GOST R 34.11-94 HMAC

GOST R 34.11-94 HMAC mechanism, denoted **CKM_GOSTR3411_HMAC**, is a mechanism for signatures and verification. It uses the HMAC construction, based on the GOST R 34.11-94 hash function [GOST R 34.11-94] and core HMAC algorithm [RFC 2104]. The keys it uses are of generic key type **CKK GENERIC SECRET** or **CKK GOST28147**.

To be conformed to GOST R 34.11-94 hash algorithm [GOST R 34.11-94] the block length of core HMAC algorithm is 32 bytes long (see [RFC 2104] section 2, and [RFC 4357] section 3).

As a parameter this mechanism utilizes a DER-encoding of the object identifier. A mechanism parameter may be missed then parameters of the object identifier *id-GostR3411-94-CryptoProParamSet* [RFC 4357] (section 11.2) must be used.

Signatures (MACs) produced by this mechanism are of 32 bytes long.

Constraints on the length of input and output data are summarized in the following table:

Table 147, GOST R 34.11-94 HMAC: Key And Data Length

Function	Key type	Data length	Signature length
C_Sign	CKK_GENERIC_SECRET or CKK_GOST28147	Any	32 byte
C_Verify	CKK_GENERIC_SECRET or CKK_GOST28147	Any	32 bytes

For this mechanism, the *ulMinKeySize* and *ulMaxKeySize* fields of the **CK_MECHANISM_INFO** structure are not used.

2.45 GOST R 34.10-2001

GOST R 34.10-2001 is a mechanism for single- and multiple-part signatures and verification, following the digital signature algorithm defined in [GOST R 34.10-2001].

2.45.1 Definitions

This section defines the key type "CKK_GOSTR3410" for type CK_KEY_TYPE as used in the CKA_KEY_TYPE attribute of key objects and domain parameter objects.

Mechanisms:

CKM_GOSTR3410_KEY_PAIR_GEN
CKM_GOSTR3410
CKM_GOSTR3410_WITH_GOSTR3411
CKM_GOSTR3410
CKM_GOSTR3410_KEY_WRAP
CKM_GOSTR3410_DERIVE

2.45.2 GOST R 34.10-2001 public key objects

GOST R 34.10-2001 public key objects (object class **CKO_PUBLIC_KEY**, key type **CKK_GOSTR3410**) hold GOST R 34.10-2001 public keys.

The following table defines the GOST R 34.10-2001 public key object attributes, in addition to the common attributes defined for this object class:

Table 148, GOST R 34.10-2001 Public Key Object Attributes

Attribute	Data Type	Meaning
CKA_VALUE ^{1,4}	Byte array	64 bytes for public key; 32 bytes for each coordinates X and Y of elliptic curve point P(X, Y) in little endian order
CKA_GOSTR3410_PARAMS ^{1,3}	Byte array	DER-encoding of the object identifier indicating the data object type of GOST R 34.10-2001.
		When key is used the domain parameter object of key type CKK_GOSTR3410 must be specified with the same attribute CKA_OBJECT_ID
CKA_GOSTR3411_PARAMS ^{1,3,8}	Byte array	DER-encoding of the object identifier indicating the data object type of GOST R 34.11-94.
		When key is used the domain parameter object of key type CKK_GOSTR3411 must be specified with the same attribute CKA_OBJECT_ID
CKA_GOST28147_PARAMS ⁸	Byte array	DER-encoding of the object identifier indicating the data object type of GOST 28147-89.
		When key is used the domain parameter object of key type CKK_GOST28147 must be specified with the same attribute CKA_OBJECT_ID. The attribute value may be omitted

Refer to [PKCS #11-Base] Table 10 for footnotes

The following is a sample template for creating an GOST R 34.10-2001 public key object:

```
\{0x06, 0x07, 0x2a, 0x85, 0x03, 0x02, 0x02, 0x1e, 0x00\};
CK BYTE gost28147params oid[] =
   \{0x06, 0x07, 0x2a, 0x85, 0x03, 0x02, 0x02, 0x1f, 0x00\};
CK BYTE value [64] = {\ldots};
CK BBOOL true = CK TRUE;
CK ATTRIBUTE template[] = {
    {CKA CLASS, &class, sizeof(class)},
    {CKA KEY TYPE, &keyType, sizeof(keyType)},
    {CKA TOKEN, &true, sizeof(true)},
    {CKA LABEL, label, sizeof(label)-1},
    {CKA GOSTR3410 PARAMS, gostR3410params oid,
        sizeof(gostR3410params oid)},
    {CKA GOSTR3411 PARAMS, gostR3411params oid,
        sizeof(gostR3411params oid) },
    {CKA GOST28147 PARAMS, gost28147params oid,
        sizeof(gost28147params oid)},
    {CKA VALUE, value, sizeof(value)}
};
```

2.45.3 GOST R 34.10-2001 private key objects

GOST R 34.10-2001 private key objects (object class **CKO_PRIVATE_KEY**, key type **CKK_GOSTR3410**) hold GOST R 34.10-2001 private keys.

The following table defines the GOST R 34.10-2001 private key object attributes, in addition to the common attributes defined for this object class:

Table 149, GOST R 34.10-2001 Private Key Object Attributes

Attribute	Data Type	Meaning
CKA_VALUE ^{1,4,6,7}	Byte array	32 bytes for private key in little endian order
CKA_GOSTR3410_PARAMS ^{1,4,6}	Byte array	DER-encoding of the object identifier indicating the data object type of GOST R 34.10-2001.
		When key is used the domain parameter object of key type CKK_GOSTR3410 must be specified with the same attribute CKA_OBJECT_ID
CKA_GOSTR3411_PARAMS ^{1,4,6,8}	Byte array	DER-encoding of the object identifier indicating the data object type of GOST R 34.11-94.
		When key is used the domain parameter object of key type CKK_GOSTR3411 must be specified with the same attribute CKA_OBJECT_ID
CKA_GOST28147_PARAMS4 ^{4,6,8}	Byte array	DER-encoding of the object identifier indicating the data object type of GOST 28147-89.
		When key is used the domain parameter object of key type CKK_GOST28147 must be specified with the same attribute CKA_OBJECT_ID. The attribute value may be omitted

Refer to [PKCS #11-Base] Table 10 for footnotes

Note that when generating an GOST R 34.10-2001 private key, the GOST R 34.10-2001 domain parameters are *not* specified in the key's template. This is because GOST R 34.10-2001 private keys are only generated as part of an GOST R 34.10-2001 key *pair*, and the GOST R 34.10-2001 domain parameters for the pair are specified in the template for the GOST R 34.10-2001 public key.

The following is a sample template for creating an GOST R 34.10-2001 private key object:

```
{CKA CLASS, &class, sizeof(class)},
    {CKA KEY TYPE, &keyType, sizeof(keyType)},
    {CKA TOKEN, &true, sizeof(true)},
    {CKA LABEL, label, sizeof(label)-1},
    {CKA SUBJECT, subject, sizeof(subject)},
    {CKA ID, id, sizeof(id)},
    {CKA SENSITIVE, &true, sizeof(true)},
    {CKA_SIGN, &true, sizeof(true)},
    {CKA GOSTR3410 PARAMS, gostR3410params oid,
        sizeof(gostR3410params oid)},
    {CKA GOSTR3411 PARAMS, gostR3411params oid,
        sizeof(gostR3411params oid)},
    {CKA GOST28147 PARAMS, gost28147params oid,
        sizeof(gost28147params oid) },
    {CKA VALUE, value, sizeof(value)}
};
```

2.45.4 GOST R 34.10-2001 domain parameter objects

GOST R 34.10-2001 domain parameter objects (object class **CKO_DOMAIN_PARAMETERS**, key type **CKK_GOSTR3410**) hold GOST R 34.10-2001 domain parameters.

The following table defines the GOST R 34.10-2001 domain parameter object attributes, in addition to the common attributes defined for this object class:

Attribute	Data Type	Meaning
CKA_VALUE ¹	Byte array	DER-encoding of the domain parameters as it was introduced in [4] section 8.4 (type GostR3410-2001-ParamSetParameters)
CKA_OBJECT_ID ¹	Byte array	DER-encoding of the object identifier indicating the domain parameters

Refer to [PKCS #11-Base] Table 10 for footnotes

For any particular token, there is no guarantee that a token supports domain parameters loading up and/or fetching out. Furthermore, applications, that make direct use of domain parameters objects, should take in account that **CKA VALUE** attribute may be inaccessible.

The following is a sample template for creating a GOST R 34.10-2001 domain parameter object:

```
CK_OBJECT_CLASS class = CKO_DOMAIN_PARAMETERS;
CK_KEY_TYPE keyType = CKK_GOSTR3410;
CK_UTF8CHAR label[] = "A GOST R34.10-2001 cryptographic parameters object";
CK_BYTE oid[] = {0x06, 0x07, 0x2a, 0x85, 0x03, 0x02, 0x02, 0x23, 0x00};
CK_BYTE value[] = {
0x30,0x81,0x90,0x02,0x01,0x07,0x02,0x20,0x5f,0xbf,0xf4,0x98,
0xaa,0x93,0x8c,0xe7,0x39,0xb8,0xe0,0x22,0xfb,0xaf,0xef,0x40,0x66,0x3f,0x6e,0x6a,0x34,0x72,0xfc,0x2a,0x51,0x4c,0x0c,0xe
```

```
9,
                 0xda, 0xe2, 0x3b, 0x7e, 0x02, 0x21, 0x00, 0x80, 0x00, 0x00, 0x00, 0x0
                 0 \times 00, 0 \times 
                 0 \times 00, 0 \times 00
                 0 \times 00, 0 \times 04, 0 \times 31, 0 \times 02, 0 \times 21, 0 \times 00, 0 \times 80, 0 \times 00, 0 \times 00, 0 \times 00, 0 \times 00
                 0 \times 00, 0 \times 01, 0 \times 50, 0 \times 6
                 0 \times 8a, 0 \times 18, 0 \times 92, 0 \times 97, 0 \times 61, 0 \times 54, 0 \times c5, 0 \times 9c, 0 \times fc, 0 \times 19, 0 \times 3a, 0 \times c
                 0xf5, 0xb3, 0x02, 0x01, 0x02, 0x02, 0x20, 0x08, 0xe2, 0xa8, 0xa0, 0xe
                 0x51,0x47,0xd4,0xbd,0x63,0x16,0x03,0x0e,0x16,0xd1,0x9c,0x8
                 0xc9,0x7f,0x0a,0x9c,0xa2,0x67,0x12,0x2b,0x96,0xab,0xbc,0xe
                 0x7e,0x8f,0xc8
} ;
CK BBOOL true = CK TRUE;
CK ATTRIBUTE template[] = {
                       {CKA CLASS, &class, sizeof(class)},
                       {CKA KEY TYPE, &keyType, sizeof(keyType)},
                       {CKA TOKEN, &true, sizeof(true)},
                       {CKA LABEL, label, sizeof(label)-1},
                       {CKA OBJECT ID, oid, sizeof(oid)},
                       {CKA VALUE, value, sizeof(value)}
};
```

2.45.5 GOST R 34.10-2001 mechanism parameters

CK_GOSTR3410_KEY_WRAP_PARAMS

CK_GOSTR3410_KEY_WRAP_PARAMS is a structure that provides the parameters to the **CKM GOSTR3410 KEY WRAP** mechanism.

It is defined as follows:

The fields of the structure have the following meanings:

pWrapOID pointer to a data with DER-encoding of the object

identifier indicating the data object type of

GOST 28147-89. If pointer takes NULL PTR value in C WrapKey operation then parameters are specified in

object identifier of attribute

CKA_GOSTR3411_PARAMS must be used. For C UnwrapKey operation the pointer is not used and

must take NULL PTR value anytime

ulWrapOIDLen length of data with DER-encoding of the object identifier

indicating the data object type of GOST 28147-89

pointer to a data with UKM. If pointer takes NULL_PTR pUKM

value in C_WrapKey operation then random value of UKM will be used. If pointer takes non-NULL PTR value in C_UnwrapKey operation then the pointer value will be compared with UKM value of wrapped key. If these two values do not match the wrapped key will be rejected

length of UKM data. If pUKM-pointer is different from ulUKMLen

NULL PTR then equal to 8

hKey key handle. Key handle of a sender for C_WrapKey

operation. Key handle of a receiver for C UnwrapKey

operation. When key handle takes

CK_INVALID_HANDLE value then an ephemeral (one

time) key pair of a sender will be used

CK GOSTR3410 KEY WRAP PARAMS PTR is a pointer to a CK GOSTR3410 KEY WRAP PARAMS.

◆ CK GOSTR3410 DERIVE PARAMS

CK_GOSTR3410_DERIVE_PARAMS is a structure that provides the parameters to the CKM GOSTR3410 DERIVE mechanism.

It is defined as follows:

```
typedef struct CK GOSTR3410 DERIVE PARAMS {
  CK EC KDF TYPE kdf;
  CK BYTE PTR
                 pPublicData;
  CK ULONG
                 ulPublicDataLen;
  CK BYTE PTR
                 pUKM;
  CK ULONG
                 ulUKMLen;
} CK GOSTR3410 DERIVE PARAMS;
```

The fields of the structure have the following meanings:

kdf additional key diversification algorithm identifier.

Possible values are CKD_NULL and

CKD CPDIVERSIFY KDF. In case of CKD NULL,

result of the key derivation function

described in [RFC 4357], section 5.2 is used directly: In case of CKD CPDIVERSIFY KDF, the resulting key value is additionally processed with algorithm from [RFC

4357], section 6.5.

pPublicData¹ pointer to data with public key of a receiver

ulPublicDataLen length of data with public key of a receiver (must be 64)

pUKM pointer to a UKM data

ulUKMLen length of UKM data in bytes (must be 8)

CK GOSTR3410 DERIVE PARAMS PTR is a pointer to a CK GOSTR3410 DERIVE PARAMS.

2.45.6 GOST R 34.10-2001 key pair generation

The GOST R 34.10-2001 key pair generation mechanism, denoted **CKM_GOSTR3410_KEY_PAIR_GEN**, is a key pair generation mechanism for GOST R 34.10-2001.

This mechanism does not have a parameter.

The mechanism generates GOST R 34.10-2001 public/private key pairs with particular GOST R 34.10-2001 domain parameters, as specified in the **CKA_GOSTR3410_PARAMS**, **CKA_GOSTR3411_PARAMS**, and **CKA_GOST28147_PARAMS** attributes of the template for the public key. Note that **CKA_GOST28147_PARAMS** attribute may not be present in the template.

The mechanism contributes the CKA_CLASS, CKA_KEY_TYPE, and CKA_VALUE attributes to the new public key and the CKA_CLASS, CKA_KEY_TYPE, CKA_VALUE, and CKA_GOSTR3410_PARAMS, CKA_GOSTR3411_PARAMS, CKA_GOST28147_PARAMS attributes to the new private key.

For this mechanism, the *ulMinKeySize* and *ulMaxKeySize* fields of the **CK_MECHANISM_INFO** structure are not used.

2.45.7 GOST R 34.10-2001 without hashing

The GOST R 34.10-2001 without hashing mechanism, denoted **CKM_GOSTR3410**, is a mechanism for single-part signatures and verification for GOST R 34.10-2001. (This mechanism corresponds only to the part of GOST R 34.10-2001 that processes the 32-bytes hash value; it does not compute the hash value.)

This mechanism does not have a parameter.

For the purposes of these mechanisms, a GOST R 34.10-2001 signature is an octet string of 64 bytes long. The signature octets correspond to the concatenation of the GOST R 34.10-2001 values s and r', both represented as a 32 bytes octet string in big endian order with the most significant byte first [RFC 4490] section 3.2, and [RFC 4491] section 2.2.2.

The input for the mechanism is an octet string of 32 bytes long with digest has computed by means of GOST R 34.11-94 hash algorithm in the context of signed or should be signed message.

Table 151, GOST R 34.10-2001 without hashing: Key and Data Length

Function	Key type	Input length	Output length
C_Sign ¹	CKK_GOSTR3410	32 bytes	64 bytes
C_Verify ¹	CKK_GOSTR3410	32 bytes	64 bytes

¹ Single-part operations only.

For this mechanism, the *ulMinKeySize* and *ulMaxKeySize* fields of the **CK_MECHANISM_INFO** structure are not used.

¹ Public key of a receiver is an octet string of 64 bytes long. The public key octets correspond to the concatenation of X and Y coordinates of a point. Any one of them is 32 bytes long and represented in little endian order.

2.45.8 GOST R 34.10-2001 with GOST R 34.11-94

The GOST R 34.10-2001 with GOST R 34.11-94, denoted **CKM_GOSTR3410_WITH_GOSTR3411**, is a mechanism for signatures and verification for GOST R 34.10-2001. This mechanism computes the entire GOST R 34.10-2001 specification, including the hashing with GOST R 34.11-94 hash algorithm.

As a parameter this mechanism utilizes a DER-encoding of the object identifier indicating GOST R 34.11-94 data object type. A mechanism parameter may be missed then parameters are specified in object identifier of attribute **CKA_GOSTR3411_PARAMS** must be used.

For the purposes of these mechanisms, a GOST R 34.10-2001 signature is an octet string of 64 bytes long. The signature octets correspond to the concatenation of the GOST R 34.10-2001 values s and r', both represented as a 32 bytes octet string in big endian order with the most significant byte first [RFC 4490] section 3.2, and [RFC 4491] section 2.2.2.

The input for the mechanism is signed or should be signed message of any length. Single- and multiple-part signature operations are available.

Table 152, GOST R 34.10-2001 with GOST R 34.11-94: Key and Data Length

Function	Key type	Input length	Output length
C_Sign	CKK_GOSTR3410	Any	64 bytes
C_Verify	CKK_GOSTR3410	Any	64 bytes

For this mechanism, the ulMinKeySize and ulMaxKeySize fields of the CK_MECHANISM_INFO structure are not used.

2.45.9 GOST 28147-89 keys wrapping/unwrapping with GOST R 34.10-2001

GOST R 34.10-2001 keys as a KEK (key encryption keys) for encryption GOST 28147 keys, denoted by **CKM_GOSTR3410_KEY_WRAP**, is a mechanism for key wrapping; and key unwrapping, based on GOST R 34.10-2001. Its purpose is to encrypt and decrypt keys have been generated by key generation mechanism for GOST 28147-89. An encryption algorithm from [RFC 4490] (section 5.2) must be used. Encrypted key is a DER-encoded structure of ASN.1 *GostR3410-KeyTransport* type [RFC 4490] section 4.2.

It has a parameter, a CK_GOSTR3410_KEY_WRAP_PARAMS structure defined in section 2.45.5.

For unwrapping (**C_UnwrapKey**), the mechanism decrypts the wrapped key, and contributes the result as the **CKA_VALUE** attribute of the new key.

For this mechanism, the *ulMinKeySize* and *ulMaxKeySize* fields of the **CK_MECHANISM_INFO** structure are not used.

2.45.9.1 Common key derivation with assistance of GOST R 34.10-2001 keys

Common key derivation, denoted **CKM_GOSTR3410_DERIVE**, is a mechanism for key derivation with assistance of GOST R 34.10-2001 private and public keys. The key of the mechanism must be of object class **CKO_DOMAIN_PARAMETERS** and key type **CKK_GOSTR3410**. An algorithm for key derivation from [RFC 4357] (section 5.2) must be used.

The mechanism contributes the result as the **CKA_VALUE** attribute of the new private key. All other attributes must be specified in a template for creating private key object.

3 PKCS #11 Implementation Conformance

An implementation is a conforming implementation if it meets the conditions specified in one or more server profiles specified in **[PKCS #11-Prof]**.

If a PKCS #11 implementation claims support for a particular profile, then the implementation SHALL conform to all normative statements within the clauses specified for that profile and for any subclauses to each of those clauses.

Appendix A. Acknowledgments

The following individuals have participated in the creation of this specification and are gratefully acknowledged:

Participants:

Gil Abel, Athena Smartcard Solutions, Inc.

Warren Armstrong, QuintessenceLabs

Jeff Bartell, Semper Foris Solutions LLC

Peter Bartok, Venafi, Inc.

Anthony Berglas, Cryptsoft

Joseph Brand, Semper Fortis Solutions LLC

Kelley Burgin, National Security Agency

Robert Burns, Thales e-Security

Wan-Teh Chang, Google Inc.

Hai-May Chao, Oracle

Janice Cheng, Vormetric, Inc.

Sangrae Cho, Electronics and Telecommunications Research Institute (ETRI)

Doron Cohen, SafeNet, Inc.

Fadi Cotran, Futurex

Tony Cox, Cryptsoft

Christopher Duane, EMC

Chris Dunn, SafeNet, Inc.

Valerie Fenwick, Oracle

Terry Fletcher, SafeNet, Inc.

Susan Gleeson, Oracle

Sven Gossel, Charismathics

John Green, QuintessenceLabs

Robert Griffin, EMC

Paul Grojean, Individual

Peter Gutmann, Individual

Dennis E. Hamilton, Individual

Thomas Hardjono, M.I.T.

Tim Hudson, Cryptsoft

Gershon Janssen, Individual

Seunghun Jin, Electronics and Telecommunications Research Institute (ETRI)

Wang Jingman, Feitan Technologies

Andrey Jivsov, Symantec Corp.

Mark Joseph, P6R

Stefan Kaesar, Infineon Technologies

Greg Kazmierczak, Wave Systems Corp.

Mark Knight, Thales e-Security

Darren Krahn, Google Inc.

Alex Krasnov, Infineon Technologies AG

Dina Kurktchi-Nimeh, Oracle

Mark Lambiase, SecureAuth Corporation

Lawrence Lee, GoTrust Technology Inc.

John Leiseboer, QuintessenceLabs

Sean Leon, Infineon Technologies

Geoffrey Li, Infineon Technologies

Howie Liu, Infineon Technologies

Hal Lockhart, Oracle

Robert Lockhart, Thales e-Security

Dale Moberg, Axway Software

Darren Moffat, Oracle

Valery Osheter, SafeNet, Inc.

Sean Parkinson, EMC

Rob Philpott, EMC

Mark Powers, Oracle

Ajai Puri, SafeNet, Inc.

Robert Relyea, Red Hat

Saikat Saha, Oracle

Subhash Sankuratripati, NetApp

Anthony Scarpino, Oracle

Johann Schoetz, Infineon Technologies AG

Rayees Shamsuddin, Wave Systems Corp.

Radhika Siravara, Oracle

Brian Smith, Mozilla Corporation

David Smith, Venafi, Inc.

Ryan Smith, Futurex

Jerry Smith, US Department of Defense (DoD)

Oscar So, Oracle

Graham Steel, Cryptosense

Michael Stevens, QuintessenceLabs

Michael StJohns, Individual

Jim Susoy, P6R

Sander Temme, Thales e-Security

Kiran Thota, VMware, Inc.

Walter-John Turnes, Gemini Security Solutions, Inc.

Stef Walter, Red Hat

James Wang, Vormetric

Jeff Webb, Dell

Peng Yu, Feitian Technologies Magda Zdunkiewicz, Cryptsoft Chris Zimman, Individual

Appendix B. Manifest Constants

The definitions for manifest constants specified in this document can be found in the following normative computer language definition files:

- include/pkcs11-v2.40/pkcs11.h
- include/pkcs11-v2.40/pkcs11t.h
- include/pkcs11-v2.40/pkcs11f.h

These files are linked from the Related Work section at the top of this specification.

The definitions for manifest constants specified in this document can be found in the computer language definition files referenced on the title page of this document.

The following definitions can be found in [PKCS11 T H].

____/*

- Copyright © OASIS Open 2013. All Rights Reserved.
- All capitalized terms in the following text have the meanings assigned to them in the
 - OASIS Intellectual Property Rights Policy (the "OASIS IPR Policy").

*/

Also, refer [PKCS #11-Base] and [PKCS #11-Hist] for additional definitions.

B.1 OTP Definitions

Note: A C or C++ source file in a Cryptoki application or library can define all the types, mechanisms, and other constants described here by including the header file otp-pkcs11.h. When including the otp-pkcs11.h header file, it should be preceded by an inclusion of the top-level Cryptoki header file pkcs11.h, and the source file must also specify the preprocessor directives indicated in Section 8 of [PKCS #11-B].

B.2 Object classes

#define CKO DATA	0x0000000
#define CKO CERTIFICATE	0x0000001
#define CKO PUBLIC KEY	0x0000002
#define CKO PRIVATE KEY	0x0000003
#define CKO SECRET KEY	0x0000004
#define CKO HW FEATURE	0x0000005
#define CKO DOMAIN PARAMETERS	0x0000006
#define CKO MECHANISM	0x0000007
#define CKO OTP KEY	0x0000008
#define CKO VENDOR DEFINED	0x8000000

B.3 Key types

#define CKK RSA	0x0000000
#define CKK DSA	0x0000001
#define CKK DH	0x0000002
#define CKK ECDSA	0x0000003

#define CKK EC	0x0000003
#define CKK X9 42 DH	0x0000004
#define CKK KEA	0x0000005
#define CKK GENERIC SECRET	0x0000010
#define CKK RC2	0x0000011
#define CKK RC4	0x0000012
#define CKK DES	0x0000013
#define CKK DES2	0x0000014
#define CKK DES3	0x0000015
#define CKK CAST	0x0000016
#define CKK CAST3	0x0000017
#define CKK CAST5	0x0000018
#define CKK CAST128	0x0000018
#define CKK RC5	0x0000019
#define CKK IDEA	0x000001A
#define CKK SKIPJACK	0x000001B
#define CKK BATON	0x000001C
#define CKK JUNIPER	0x000001D
#define CKK CDMF	0x000001E
#define CKK AES	0x000001F
#define CKK BLOWFISH	0x0000020
#define CKK TWOFISH	0x0000021
#define CKK SECURID	0x0000022
#define CKK HOTP	0x0000023
#define CKK ACTI	0x0000024
#define CKK CAMELLIA	0x0000025
#define CKK ARIA	0x0000026
#define CKK_SHA512_224_HMAC	0x0000027
#define CKK_SHA512_256_HMAC	0x00000028
#define CKK_SHA512_T_HMAC	0x0000029
#define CKK_VENDOR_DEFINED	0x8000000

B.4 Mechanisms

#define CKM RSA PKCS KEY PAIR CEN	0x0000000
#define CKM RSA PKCS	0x0000001
#define CKM RSA 9796	0x0000002
#define CKM RSA X 509	0x0000003
#define CKM MD2 RSA PKCS	0x0000004
#define CKM MD5 RSA PKCS	0x0000005
#define CKM SHA1 RSA PKCS	0x0000006
#define CKM RIPEMD128 RSA PKCS	0x0000007
#define CKM_RIPEMD160_RSA_PKCS	0x0000008
#define CKM RSA PKCS OAEP	0x0000009
#define CKM RSA X9 31 KEY PAIR GEN	A000000A
#define CKM RSA X9 31	0x000000B
#define CKM SHA1 RSA X9 31	0x000000C
#define CKM RSA PKCS PSS	0x000000D
#define CKM SHA1 RSA PKCS PSS	0x000000E

#define	CKM DSA KEY PAIR GEN	0×0000010
	CKM DSA	-0×0.0000011
	CKM DSA SHA1	-0×00000012
	CKM DSA FIPS C CEN	0x00000013
		$-0 \times 0 0 0 0 0 0 1 4$
	- -	-0×0.0000011
	CKM DSA SHA384	0110000000
	CKM DSA SHA512	
	CKM DH PKCS KEY PAIR CEN	
	CKM DH PKCS DERIVE	
	CKM X9 42 DH KEY PAIR GEN	-0×000000030
	CKM X9 42 DH DERIVE	-0×000000031
		-0×000000031
	CKM X9 42 MOV DERIVE	
	CKM_XJ_42_MQV_DERIVE	
	CKM SHA384 RSA PKCS	
	CKM SHA512 RSA PKCS	
	CKM SHA256 RSA PKCS PSS	
	CKM SHA384 RSA PKCS PSS	-0x00000044
		-0×000000045
		-0×0.0000045
		$-0 \times 0 0 0 0 0 0 4 7$
		-0×0.00000047
	CKM SHA512 224 HMAC	
	CKM SHA512 224 HMAC GENERAL	
	CKM SHA512 224 KEY DERIVATION	
#dofino	CKW CHV215 526	0x0000004B
#dofine	_	-0x0000004E
#define	CKM SHA512 256 HMAC GENERAL	
	CKM SHA512 256 KEY DERIVATION	
	CKM_SHA512_Z50_KEI_DERIVATION	
"	CKM SHA512 T HMAC	
	CKM_SHA512_T_HMAC_GENERAL	
#define	CKM SHA512 T KEY DERIVATION	0x00000052
#define	CKW DC3 KEA CEN	0x00000000
#dofine	CKM_RC2_KEY_GEN -CKM_RC2_ECB	0x00000100
#define	CKM RC2 CBC	0200000101
	CKM RC2 MAC	
#dofine	CKM RC2 MAC GENERAL	0x00000103
#define	CKM RC2 CBC PAD	0200000101
#define	CKM RC4 KEY GEN	0x00000103
#40+100	CZM DC4	000000111
#dofine	- CKM DES KEY GEN	0x00000111
	CKM DES ECB	
	CKM DES CBC	
	CKM DES MAC	
	CKM DES MAC GENERAL	
#dofine	CKM DES CBC PAD	0x00000124
" actili		020000012 0

	CKM_DES2_KEY_GEN	-0×00000130
	CKM_DES3_KEY_GEN	-0×00000131
	-CKM_DES3_ECB	0x00000132
#define	-CKM_DES3_CBC	-0×00000133
	-CKM_DES3_MAC	-0×00000134
	-CKM_DES3_MAC_GENERAL	0x00000135
	-CKM_DES3_CBC_PAD	0x00000136
"	-CKM_CDMF_KEY_GEN	0x0000140
#define	-CKM_CDMF_ECB	0x00000141
#define	-CKM_CDMF_CBC	0x0000142
#define	-CKM_CDMF_MAC	0x00000143
#define	-CKM_CDMF_MAC_GENERAL	0x00000144
#define	-CKM_CDMF_CBC_PAD	0x00000145
#define	CKM_DES_OFB64	0x00000150
#define	CKM DES OFB8	0x00000151
#define	CKM DES CFB64	0x00000152
#define	CKM DES CFB8	0x00000153
#define	-CKM MD2	0x00000200
#define		0x00000201
#define	CKM MD2 HMAC GENERAL	0x00000202
	CKM MD5	0x00000210
#define		0x00000211
#define	CKM MD5 HMAC GENERAL	0x00000212
#define	CKM SHA 1	0x00000220
#define	CKM SHA 1 HMAC	0x00000221
	CKM SHA 1 HMAC GENERAL	0x00000222
#dofine	CKM_RIPEMD128	0x00000230
#define	CKM_RIPEMD128_HMAC	0×00000231
#define	CKM RIPEMD128 HMAC GENERAL	0×00000232
	CKM RIPEMD160	-0×00000240
	CKM RIPEMD160 HMAC	0x00000241
	CKM RIPEMD160 HMAC GENERAL	0×0.0000242
	CKM SHA256	-0×00000250
#define	CKM SHA256 HMAC	
	CKM SHA256 HMAC CENERAL	
		-0×00000255
	CKM SHA224 HMAC	
	CKM SHA224 HMAC GENERAL	-0×000000257
		0x00000257
	CKM SHA384 HMAC	
	CKM_SHA384_HMAC_GENERAL	
	CKM SHA512	-0×00000202
#dofine	CKM SHA512 HMAC	0x000 00270
	CKM SHA512 HMAC GENERAL	
		$\frac{-0 \times 000000272}{-0 \times 0000000280}$
	- CKM_SECURID	
	- CKM HOTP KEY GEN	
	CKM HOTP	
" actific	CIUI_HOII	0200000231

#define CKM ACTI	000000070
#define CKM ACTI KEY GEN	0x000002A0
· · · · · · · · · · · · · · · · · · ·	
#define CKM_CAST_KEY_GEN #define CKM CAST_ECB	0x00000300
#define CKM_CAST_CBC	0x00000302
#define CKM_CAST_MAC	0x00000303
#define CKM_CAST_MAC_GENERAL	0x0000304
#define CKM_CAST_CBC_PAD	0x0000305
#define CKM_CAST3_KEY_GEN	0x00000310
#define CKM_CAST3_ECB	0x00000311
#define CKM_CAST3_CBC	0x00000312
#define CKM_CAST3_MAC	0x00000313
#define CKM_CAST3_MAC_GENERAL	0x00000314
#define CKM_CAST3_CBC_PAD	0x0000315
#define CKM_CAST5_KEY_GEN	0x0000320
#define CKM_CAST128_KEY_GEN	0x0000320
#define CKM CAST5 ECB	0x00000321
#define CKM CAST128 ECB	0x0000321
#define CKM CAST5 CBC	0x0000322
#define CKM CAST128 CBC	0x0000322
#define CKM CAST5 MAC	0x0000323
#define CKM CAST128 MAC	0x00000323
#define CKM CAST5 MAC GENERAL	0x00000324
#define CKM CAST128 MAC GENERAL	0x00000324
#define CKM CAST5 CBC PAD	0x0000325
#define CKM CAST128 CBC PAD	0×0000325
#define CKM RC5 KEY GEN	0×00000330
#define CKM RC5 ECB	0×0.0000331
#define CKM RC5 CBC	0x00000332
#define CKM RC5 MAC	$\frac{0 \times 00000332}{0 \times 00000333}$
#define CKM RC5 MAC GENERAL	$0 \times 0 \times 0 \times 0 \times 0 \times 3 \times 4$
#define CKM RC5 CBC PAD	$\frac{0 \times 00000331}{0 \times 00000335}$
#dofine CVM IDEA VEV CEN	000000340
#define CKM IDEA ECB	0200000340
#define CKM IDEA CBC	0×00000341
#define CKM IDEA MAC	
#define CKM IDEA MAC GENERAL	
#define CKM IDEA CBC PAD	0200000344
#define CKM_CENERIC_SECRET_KEY_CEN	
#define CKM_CONCATENATE_BASE_AND_KEY	
#define CKM_CONCATENATE_BASE_AND_DATA	
#define CKM_CONCATENATE_DATA_AND_BASE	
#define CKM_XOR_BASE_AND_DATA	0x00000364
#define CKM_EXTRACT_KEY_FROM_KEY	
#define CKM_SSL3_PRE_MASTER_KEY_GEN	
#define CKM_SSL3_MASTER_KEY_DERIVE	
#define CKM_SSL3_KEY_AND_MAC_DERIVE	
<pre>#define CKM_SSL3_MASTER_KEY_DERIVE_DH</pre>	0x00000373

#define CKM TLS PRE MASTER KEY GEN	0×00000374
#define CKM TLS MASTER KEY DERIVE	-0×000000375
#define CKM TLS KEY AND MAC DERIVE	-0x00000375 -0x00000376
#define CKM_TLS_MASTER_KEY_DERIVE_DH	0x00000377
#define CKM_TLS_PRF	0x00000378
#define CKM_SSL3_MD5_MAC	-0x00000380
#define CKM_SSL3_SHA1_MAC	0x00000381
#define CKM_MD5_KEY_DERIVATION	0x00000390
#define CKM_MD2_KEY_DERIVATION	0x00000391
#define CKM_SHA1_KEY_DERIVATION	0x00000392
#define CKM_SHA256_KEY_DERIVATION	0x00000393
#define CKM_SHA384_KEY_DERIVATION	0x00000394
#define CKM_SHA512_KEY_DERIVATION	0x00000395
#define CKM SHA224 KEY DERIVATION	0x00000396
#define CKM PBE MD2 DES CBC	0x000003A0
#define CKM PBE MD5 DES CBC	0x000003A1
#define CKM PBE MD5 CAST CBC	0x000003A2
#define CKM PBE MD5 CAST3 CBC	0x000003A3
#define CKM PBE MD5 CAST5 CBC	-0×0.00000374
#define CKM PBE MD5 CAST128 CBC	-0x000003A4
	-0×000003A5
	-0x000003A5
#define CKM PBE SHA1 RC4 128	-0x000003A6
#define CKM PBE SHA1 RC4 40	-0×000003A7
#define CKM PBE SHA1 DES3 EDE CBC	
	-0x000003A8
#define CKM_PBE_SHA1_DES2_EDE_CBC	-0x000003A9
#define CKM_PBE_SHA1_RC2_128_CBC	-0×000003AA
#define CKM_PBE_SHA1_RC2_40_CBC	-0×000003AB
#deline chi_incbb_ibhbz	0x00003B0
#define CKM_PBA_SHA1_WITH_SHA1_HMAC	0x00003C0
#define CKM_WTLS_PRE_MASTER_KEY_GEN	0x000003D0
#define CKM_WTLS_MASTER_KEY_DERIVE	0x000003D1
#define CKM_WTLS_MASTER_KEY_DERIVE_DH_ECC	0x000003D2
#define CKM_WTLS_PRF	0x000003D3
#define CKM_WTLS_SERVER_KEY_AND_MAC_DERIV	E 0x000003D4
#define CKM WTLS CLIENT KEY AND MAC DERIV	E 0x00003D5
#define CKM TLS10 MAC SERVER	0x000003D6
#define CKM TLS10 MAC CLIENT	0x00003D7
#define CKM TLS12 MAC	0x000003D8
#define CKM TLS12 MASTER KEY DERIVE	0x000003E0
#define CKM TLS12 KEY AND MAC DERIVE	0x000003E1
#define CKM TLS12 MASTER KEY DERIVE DH	
	0x00003E3
	0x000003E4
<u> </u>	-0×000003E5
#define CKM KEY WRAP LYNKS	-0×000003E3
#define CKM KEY WRAP SET OAEP	-0x00000401 -0x00000401
#define CKM CMS SIG	-0x00000401 -0x00000500
#actine cha_bro	-0200000000

#define	CKM KIP DERIVE	0×00000510
	CKM KIP WRAP	
	CKM KIP MAC	-0×000000512
	CKM CAMELLIA KEY CEN	-0×000000512
		-0×0.0000550
"	CKM CAMELLIA CBC	-0×0.00000331
		-0×000000552
" OLO = =110	CKM_CAMELLIA_MAC_GENERAL	
	CKM_CAMELLIA_CBC_PAD	
	CKM_CAMELLIA_ECB_ENCRYPT_DATA	
	CKM_CAMELLIA_CBC_ENCRYPT_DATA	
	-CKM_CAMELLIA_CTR	0x00000558
	-CKM_ARIA_KEY_CEN	-0×00000560
	CKM_ARIA_ECB	-0×00000561
	CKM_ARIA_CBC	
	CKM_ARIA_MAC	
	CKM_ARIA_MAC_GENERAL	
	CKM_ARIA_CBC_PAD	
	CKM_ARIA_ECB_ENCRYPT_DATA	
#define	CKM_ARIA_CBC_ENCRYPT_DATA	0x00000567
#define		0x00001000
#define	CKM SKIPJACK ECB64	0x00001001
#define	CKM SKIPJACK CBC64	
#define	CKM SKIPJACK OFB64	0x00001003
#define	CKM SKIPJACK CFB64	0x00001004
#define	CKM SKIPJACK CFB32	0x00001005
#define	CKM SKIPJACK CFB16	0x00001006
#define		0x00001007
#define		0x00001008
#define	CKM SKIPJACK PRIVATE WRAP	0x00001009
#define	CKM SKIPJACK RELAYX	0x0000100a
#define	CKM KEA KEY PAIR GEN	0x00001010
#define	CKM KEA KEY DERIVE	0x00001011
#define	CKM FORTEZZA TIMESTAMP	0x00001020
#define	CKM_BATON_KEY_GEN CKM_BATON_ECB128	-0×00001030
#define	CKM BATON ECB128	-0×00001031
	CKM BATON ECB96	
	CKM BATON CBC128	
#define	CKM BATON COUNTER	0x00001034
	CKM BATON SHUFFLE	
#define	CKM BATON WRAP	0x00001035
	CKM ECDSA KEY PAIR GEN	
#dofine	CKM EC KEY PAIR GEN	0x00001040
#dofine	CKM_ECDSA	0200001010
#dofine	CKM ECDSA SHA1	0x0 0001041 0x00001041
#dofine	CKM ECDH1 DERIVE	0×00001042
	CKM_ECDH1_DERIVE	
	- CKM - ECMOV DERIVE	
HUCLING	CIUI_DCHQ V_DDKI V D	0800001032

#dofina	CKM ECDH AES KEY WRAP	-0×00001053
	CKM RSA AES KEY WRAP	-0×00001054
	CKM JUNIPER KEY CEN	-0×00001054
	CKM JUNIPER ECB128	-0×00001000
	CKM JUNIPER CBC128	-0×00001001
	CKM JUNIPER COUNTER	-0×00001002
	_	0110000=000
	_	0x00001064
	CKM_JUNIPER_WRAP CKM_FASTHASH	0x00001065
	_	0x00001070
	CKM_AES_KEY_GEN	0x00001080
	CKM_AES_ECB	0x00001081
	CKM_AES_CBC	0x00001082
		-0x00001083
	CKM_AES_MAC_GENERAL	
	-CKM_AES_CBC_PAD	
	CKM_AES_CTR	
	CKM_AES_GCM	-0x00001087
	-CKM_AES_CCM	-0x00001088
	CKM_AES_CMAC_GENERAL	0x00001089
	-CKM_AES_CMAC	0x0000108A
		0x0000108B
		0x0000108C
	CKM_AES_XCBC_MAC_96	0x0000108D
	CKM_BLOWFISH_KEY_GEN	0x00001090
	-CKM_BLOWFISH_CBC	0x00001091
#define	CKM_TWOFISH_KEY_GEN	0x00001092
#define	CKM_TWOFISH_CBC	0x00001093
#define	CKM_BLOWFISH_CBC_PAD	0x00001094
#define	CKM_TWOFISH_CBC_PAD	0x00001095
#define	CKM_DES_ECB_ENCRYPT_DATA	0x00001100
#define	CKM_DES_CBC_ENCRYPT_DATA	0x00001101
#define	CKM_DES3_ECB_ENCRYPT_DATA	0x00001102
#define	CKM DES3 CBC ENCRYPT DATA	0x00001103
#define	CKM AES ECB ENCRYPT DATA	0x00001104
	CKM AES CBC ENCRYPT DATA	
#define	CKM GOSTR3410 KEY PAIR GEN	0x00001200
	CKM GOSTR3410	
#define	CKM GOSTR3410 WITH GOSTR3411	0x00001202
#define	CKM_COSTR3410_KEY_WRAP	0x00001203
#define	CKM GOSTR3410 DERIVE	0x00001204
#define	CKM GOSTR3411	0x00001210
#define	CKM GOSTR3411 HMAC	0x00001211
#define	CKM COST28147 KEY CEN	0x00001220
	CKM GOST28147 ECB	
#define	CKM GOST28147	0x00001222
#define	CKM COST28147 MAC	0x00001223
#define	CKM GOST28147 KEY WRAP	0x00001224
	CKM DSA PARAMETER GEN	

#define CKM DH PKCS	PARAMETER GEN	0x00002001
#define CKM X9 42 D	- I PKCS PARAMETER GEN	0x00002002
#define CKM DSA PRO	 Bablistic parameter	CEN 0x00002003
#define CKM DSA SHAW	VE TAYLOR PARAMETER	CEN 0x00002004
#define CKM AES OFB		0x00002104
#define CKM AES CFB	6 4	0x00002105
#define CKM AES CFB	3	0x00002106
#define CKM AES CFB	128	0x00002107
#define CKM AES CFB	<u>L</u>	0x00002108
#define CKM AES KEY	WRAP	0x00002109
#define CKM AES KEY	WRAP PAD	0x0000210A
#define CKM RSA PKC	- TPM 1 1	0x00004001
#define CKM_RSA_PKC	S_OAEP_TPM_1_1	0x00004002
#define CKM_VENDOR_I	DEFINED	00000008x0

B.5 Attributes

#define CKA CLASS	0x0000000
#define CKA TOKEN	0x0000001
#define CKA PRIVATE	0x0000002
#define CKA LABEL	0x0000003
#define CKA APPLICATION	0x0000010
#define CKA VALUE	0×00000011
#define CKA OBJECT ID	0x0000012
#define CKA CERTIFICATE TYPE	0x0000080
#define CKA ISSUER	0x0000081
#define CKA SERIAL NUMBER	0x0000082
#define CKA AC ISSUER	0x0000083
#define CKA OWNER	0x0000084
#define CKA ATTR TYPES	0x0000085
#define CKA TRUSTED	0x0000086
#define CKA CERTIFICATE CATEGORY	0x0000087
#define CKA JAVA MIDP SECURITY DOMAIN	0x0000088
#define CKA URL	0x0000089
#define CKA HASH OF SUBJECT PUBLIC KEY	- 0x000008A
#define CKA HASH OF ISSUER PUBLIC KEY	0x000008B
#define CKA CHECK VALUE	0x0000090
#define CKA KEY TYPE	0x0000100
#define CKA SUBJECT	0x0000101
#define CKA ID	0x0000102
#define CKA SENSITIVE	0x0000103
#define CKA ENCRYPT	0x0000104
#define CKA DECRYPT	0x0000105
#define CKA WRAP	0x0000106
#define CKA UNWRAP	0x0000107
#define CKA_SIGN	0x0000108
#define CKA SIGN RECOVER	0x0000109
#define CKA_VERIFY	0x000010A

#dofine CVA MEDIEW DECOMED	00000010D
#define CKA_VERIFY_RECOVER	
#define CKA_DERIVE	
#define CKA_START_DATE	
#define CKA_END_DATE	
#define CKA_MODULUS	
#define CKA_MODULUS_BITS	
#define CKA_PUBLIC_EXPONENT	
#define CKA_PRIVATE_EXPONENT	-0×00000123
#define CKA_PRIME_1	0x00000124
#define CKA_PRIME_2	0x00000125
#define CKA_EXPONENT_1	0x00000126
#define CKA_EXPONENT_2	0x00000127
#define CKA_COEFFICIENT	0x00000128
#define CKA_PUBLIC_KEY_INFO	0x00000129
#define CKA_PRIME	0x00000130
#define CKA_SUBPRIME	0x00000131
#define CKA_BASE	0x00000132
#define CKA_PRIME_BITS	0x00000133
#define CKA SUBPRIME BITS	0x00000134
#define CKA SUB PRIME BITS	CKA SUBPRIME BITS
#define CKA VALUE BITS	
#define CKA VALUE LEN	0x00000161
#define CKA EXTRACTABLE	0×00000162
#define CKA LOCAL	0×00000163
#define CKA NEVER EXTRACTABLE	0x00000164
#define CKA ALWAYS SENSITIVE	0x00000165
#define CKA KEY GEN MECHANISM	0x00000166
#define CKA MODIFIABLE	0x00000170
#define CKA DESTROYABLE	0x00000172
#define CKA ECDSA PARAMS	-0×00000180
#define CKA EC PARAMS	0×0000180
#define CKA EC POINT	-0×00000181
#define CKA_SECONDARY_AUTH	
	0×00000201
	-0×00000202
	0.00000202
#define CKA WRAP WITH TRUSTED	0×00000210
#define CKA WRAP TEMPLATE (CKF ARRAY A	
#define CKA UNWRAP TEMPLATE (CKF ARRAY A	
#define CKA_OTP_FORMAT #define CKA_OTP_LENGTH	0×00000220
#define CKA OTP TIME INTERVAL	0200000221
#define CKA OTP USER FRIENDLY MODE	
#define CKA OTP CHALLENGE REQUIREMENT	
#define CKA_OTP_CHALLENGE_REQUIREMENT #define CKA_OTP_TIME_REQUIREMENT	000000224
#define CKA_OTP_COUNTER_REQUIREMENT	
#define CKA_OTP_PIN_REQUIREMENT	
#define CKA_OTP_USER_IDENTIFIER	UXUUUUZZA

#define CKA OTP SERVICE IDENTIFIER	0x0000022B
#define CKA OTP SERVICE LOGO	0x0000022C
#define CKA OTP SERVICE LOCO TYPE	0x0000022D
#define CKA OTP COUNTER	0x0000022E
#define CKA OTP TIME	0x0000022F
#define CKA GOSTR3410 PARAMS	0x00000250
#define CKA COSTR3411 PARAMS	0x00000251
#define CKA COST28147 PARAMS	0x00000252
#define CKA HW FEATURE TYPE	0x0000300
#define CKA RESET ON INIT	0x0000301
#define CKA HAS RESET	0x0000302
#define CKA PIXEL X	0x0000400
#define CKA PIXEL Y	0x0000401
#define CKA RESOLUTION	0x0000402
#define CKA CHAR ROWS	0x0000403
#define CKA CHAR COLUMNS	0x00000404
#define CKA COLOR	0x0000405
#define CKA BITS PER PIXEL	0x0000406
#define CKA CHAR SETS	0x00000480
#define CKA ENCODING METHODS	0x00000481
#define CKA MIME TYPES	0x0000482
#define CKA MECHANISM TYPE	0x0000500
#define CKA REQUIRED CMS ATTRIBUTES	0x0000501
#define CKA DEFAULT CMS ATTRIBUTES	0x0000502
#define CKA SUPPORTED CMS ATTRIBUTES	0x0000503
#define CKA ALLOWED MECHANISMS	
(CKF_ARRAY_ATTRIBUTE 0x0000	0600)

#define CKA_VENDOR_DEFINED 0x80000000

B.6 Attribute constants

#define	CK OTP FORMAT DECIMAL	 0UL
#define	CK OTP FORMAT HEXADECIMAL	lul
#define	CK OTP FORMAT ALPHANUMERIC	2UL
#define	CK OTP FORMAT BINARY	3UL
#dofina	CK OTP PARAM IGNORED	
	CK OTD DADAM ODTIONAL	1111
#define	CK OLD DYDYM WYNDYLODA	2111
Tacific	-CIL_OII_IIIIVIII_FIIIIVDIIIORI	201

B.7 Other constants

#define	CK OTP	VALUE	-0UL
#define	CK OTP	PIN	1UL
#define	CK OTP	- CHALLENCE	2UL
#define	CK OTP	_ TIME	3UL
#define	CK OTP	- - COUNTER	4UL
#define	CK OTP	FLAGS	5UL
#define		OUTPUT LENCTH	6UL

#define	CK OTP FORMAT	7UL
#define	CKF NEXT OTP	0x0000001UL
#define	CKF EXCLUDE TIME	0x00000002UL
	CKF EXCLUDE COUNTER	0x0000004UL
#define	CKF EXCLUDE CHALLENGE	0x0000008UL
#define	- CKF EXCLUDE PIN	0x0000010UL
#define	CKF USER FRIENDLY OTP	0x00000020UL

B.8 Notifications

#define CKN OTP CHANGED 1UL

B.9 Return values

#define CKR OK	0x0000000
#define CKR CANCEL	0x0000001
#dofino CVP UOCT MEMODY	0x0000002
#define CKR_SLOT_ID_INVALID	0x0000003
#define CKR GENERAL ERROR	0x0000005
#define CKR FUNCTION FAILED	0x0000006
#define CKR ARGUMENTS BAD	0x0000007
#define CKR NO EVENT	0x0000008
#define CKR NEED TO CREATE THREADS	0x0000009
#define CKR CANT LOCK	A0000000A
#define CKR ATTRIBUTE READ ONLY	0x0000010
#define CKR ATTRIBUTE SENSITIVE	0x0000011
#define CKR ATTRIBUTE TYPE INVALID	0x0000012
#define CKR ATTRIBUTE VALUE INVALID	0x0000013
#define CKR ACTION PROHIBITED	0x000001B
#define CKR DATA INVALID	0x0000020
#define CKR DATA LEN RANGE	0x00000021
#define CKR DEVICE ERROR	0x0000030
#define CKR DEVICE MEMORY	0x0000031
#define CKR DEVICE REMOVED	0x0000032
#define CKR ENCRYPTED DATA INVALID	0x0000040
#define CKR ENCRYPTED DATA LEN RANGE	0x0000041
#define CKR FUNCTION CANCELED	0x0000050
#define CKR FUNCTION NOT PARALLEL	0x0000051
#define CKR FUNCTION NOT SUPPORTED	0x0000054
#define CKR KEY HANDLE INVALID	0x0000060
#define CKR_KEY_SIZE_RANCE	0x0000062
#define CKR KEY TYPE INCONSISTENT	0x0000063
#define CKR_KEY_NOT_NEEDED	0x0000064
#define CKR_KEY_CHANGED	0x0000065
#define CKR_KEY_NEEDED	0x0000066
#define CKR_KEY_INDIGESTIBLE	0x0000067
#deline ckk_kbi_fonction_noi_rEkmillED	
#define CKR_KEY_NOT_WRAPPABLE	0x0000069

```
0x000006A
#define CKR KEY UNEXTRACTABLE
#define CKR MECHANISM INVALID
                                                0 \times 00000070
                                                0×00000071
                                                0×00000082
                                                 <del>0×00000090</del>
                                                0 \times 00000091
        CKR OPERATION NOT
         CKR PIN INCORRECT
                                                0x00000A0
#define CKR PIN INVALID
                                                0 \times 0000000 A1
        CKR PIN LEN RANCE
                                                0x000000A2
                                                0×000000A3
             PIN EXPIRED
                                                0×00000074
                                                0×000000B0
                                                0×000000B1
                                                0x00000B3
                                 NOT SUPPORTED 0x00000B4
         CKR SESSION PARALLEL
                                                0x000000B5
        CKR
             SESSION
                       EXISTS
                                                <del>0×000000B6</del>
                                                0x00000B7
#define CKR SESSION READ ONLY EXISTS
                                                0x00000B8
             SIGNATURE INVALID
                                                0x000000C0
                                                0x00000C1
#define CKR TEMPLATE
                       INCOMPLETE
                                                0x00000D0
                                                0x00000D1
             TEMPLATE
                        INCONSISTENT
#define CKR TOKEN NOT PRESENT
                                                0x00000E0
                                                0x00000E1
             TOKEN NOT RECOGNIZED
                                                0×000000F2
                                                0x00000F0
                                                0x00000F1
                                            ISTENT 0x00000F2
#define CKR USER ALREADY LOCCED
                                                0x00000100
                                                0x0000101
#define CKR USER NOT LOGGED IN
                   PIN NOT INITIALIZED
                                                0x00000102
                                                0x0000103
                                              IN 0x0000104
                                                0 \times 00000105
                                                0x00000110
         CKR WRAPPED KEY INVALID
#define CKR WRAPPED KEY LEN RANCE
                                                0 \times 00000112
                                                0x00000113
                                                0 \times 00000114
                            TYPE INCONS
                                                 <del>0x00000115</del>
                                                0×00000120
                                                0 \times 00000121
                                                0 \times 00000130
                      PARAMS
#define CKR CURVE NOT SUPPORTED
                                                0 \times 00000140
#define CKR BUFFER TOO SMALL
                                                0 \times 00000150
        CKR SAVED STATE INVALID
                                                0 \times 00000160
```

#define CKR INFORMATION SENSITIVE	0x0000170
#define CKR STATE UNSAVEABLE	0x00000180
#define CKR CRYPTOKI NOT INITIALIZED	0x0000190
#define CKR CRYPTOKI ALREADY INITIALIZED	0x00000191
#define CKR MUTEX BAD	0x00001A0
#define CKR MUTEX NOT LOCKED	-0x000001A1
#define CKR NEW PIN MODE	-0x000001B0
#define CKR NEXT OTP	0x00001B1
#define CKR EXCEEDED MAX ITERATIONS	-0x000001C0
#define CKR FIPS SELF TEST FAILED	-0×000001C1
#define CKR LIBRARY LOAD FAILED	-0×000001C2
#define CKR PIN TOO WEAK	-0×000001C3
#define CKR PUBLIC KEY INVALID	-0×000001C4
#define CKR FUNCTION REJECTED	-0×00000200
#define CKR_VENDOR_DEFINED 0x80000000	311333300200

Appendix C. Revision History

Revision	Date	Editor	Changes Made
wd01	Apr 29, 2013	Chris Zimman	Initial Template Import
wd02	July 7, 2013	Chris Zimman	2 nd Working Draft
wd03	Aug 16, 2013	Chris Zimman	3 rd Working Draft
wd04	Oct 1, 2013	Chris Zimman	Incorporation of ballot items, prep for Committee Specification Draft promotion
wd05	Oct 7, 2013	Chris Zimman	Reviewed for typos and proof. Candidate for Committee Specification Draft promotion.
wd06	Oct 27, 2013	Robert Griffin	Final participants list and other editorial changes for Committee Specification Draft
Cds01	Oct. 30, 2013	OASIS	Committee Specification Draft
wd07	Feb 18, 2014	Chris Zimman	Incorporation of changes and feedback from public review
wd08	Feb 27, 2014	Chris Zimman	Incorporation of changes and feedback from public review
wd09	Mar 10, 2014	Chris Zimman	Incorporation of voted upon changes from last meeting
csd02	Apr. 23, 2014	OASIS	Committee Specification Draft
wd10	Jun 11, 2014	Chris Zimman	Removed AES-XTS mechanism
wd11	Jul. 2, 2014	Chris Zimman	Corrections to manifest constants
csd03	Jul. 16, 2014	OASIS	Committee Specification Draft
csd03a	Sep 3 2014	Robert Griffin	Updated revision history and participant list in preparation for Committee Specification ballot
wd12	Nov 3 2014	Robert Griffin	Editorial corrections
<u>os</u>	Apr 14 2015	<u>OASIS</u>	OASIS Standard
os-rev01	Dec 9 2015	Robert Griffin / Tim Hudson	Change bar edits corresponding to Errata01