

Electronic Court Filing Version 4.01 Plus Errata 01

OASIS Standard incorporating Approved Errata 01

23 May 2013 14 July 2014

Specification URIs

This version:

http://docs.oasis-open.org/legalxml-courtfiling/specs/ecf/v4.01/ecf-v4.01-spec/errata01/os/ecf-v4.01-spec-errata01-os-complete.doc (Authoritative)

http://docs.oasis-open.org/legalxml-courtfiling/specs/ecf/v4.01/ecf-v4.01-spec/errata01/os/ecf-v4.01-spec-errata01-os-complete.html

http://docs.oasis-open.org/legalxml-courtfiling/specs/ecf/v4.01/ecf-v4.01-spec/errata01/os/ecf-v4.01-spec-errata01-os-complete.pdf

Previous version:

http://docs.oasis-open.org/legalxml-courtfiling/specs/ecf/v4.01/ecf-v4.01-spec/os/ecf-v4.01-spec-os.doc (Authoritative)

http://docs.oasis-open.org/legalxml-courtfiling/specs/ecf/v4.01/ecf-v4.01-spec/os/ecf-v4.01-spec-os.html

http://docs.oasis-open.org/legalxml-courtfiling/specs/ecf/v4.01/ecf-v4.01-spec/os/ecf-v4.01-spec-os.pdf

Latest version:

http://docs.oasis-open.org/legalxml-courtfiling/specs/ecf/v4.01/ecf-v4.01-spec/ecf-v4.01-spec.doc (Authoritative)

http://docs.oasis-open.org/legalxml-courtfiling/specs/ecf/v4.01/ecf-v4.01-spec/ecf-v4.01-spec.html http://docs.oasis-open.org/legalxml-courtfiling/specs/ecf/v4.01/ecf-v4.01-spec/ecf-v4.01-spec.pdf

Technical Committee:

OASIS LegalXML Electronic Court Filing TC

Chairs:

James Cabral (jcabral@mtgmc.com), MTG Management Consultants Jim Harris (jharris@ncsc.org), National Center for State Courts

Editors:

Adam Angione (aangione@courthousenews.com), Courthouse News Service James Cabral (jcabral@mtgmc.com), MTG Management Consultants

Additional artifacts:

This prose specification is one component of a Work Product that also includes:

- Electronic Court Filing Version 4.01 Errata 01. Edited by James Cabral. 14 July 2014. OASIS
 Approved Errata. http://docs.oasis-open.org/legalxml-courtfiling/specs/ecf/v4.01/ecf-v4.01spec/errata01/os/ecf-v4.01-spec-errata01-os.html.
- XML schemas: http://docs.oasis-open.org/legalxml-courtfiling/specs/ecf/v4.01/ecf-v4.01-spec/errata01/os/xsd/.
- XML sample messages: http://docs.oasis-open.org/legalxml-courtfiling/specs/ecf/v4.01/ecf-v4.01-spec/errata01/os/xml/.
- Model: http://docs.oasis-open.org/legalxml-courtfiling/specs/ecf/v4.01/ecf-v4.01-spec/errata01/os/model/.

Genericode code lists: http://docs.oasis-open.org/legalxml-courtfiling/specs/ecf/v4.01/ecf-v4.01-spec/errata01/os/gc/.

Related work:

This specification replaces or supersedes:

- OASIS LegalXML Electronic Court Filing Version 3.0. 15 November 2005. http://docs.oasis-open.org/legalxml-courtfiling/specs/ecf/v3.0/
- OASIS Electronic Court Filing Version 4.0. 21 September 2008. http://docs.oasis-open.org/legalxml-courtfiling/specs/ecf/v4.0/ecf-v4.0-spec/

This specification is related to:

National Information Exchange Model 2.0. http://niem.gov/

Declared XML namespaces:

urn:oasis:names:tc:legalxml-courtfiling:schema:xsd:AppInfo-4.0 urn:oasis:names:tc:legalxml-courtfiling:schema:xsd:AppellateCase-4.0 urn:oasis:names:tc:legalxml-courtfiling:schema:xsd:BankruptcyCase-4.0 urn:oasis:names:tc:legalxml-courtfiling:schema:xsd:CaseListQueryMessage-4.0 urn:oasis:names:tc:legalxml-courtfiling:schema:xsd:CaseListResponseMessage-4.0 urn:oasis:names:tc:legalxml-courtfiling:schema:xsd:CaseQueryMessage-4.0 urn:oasis:names:tc:legalxml-courtfiling:schema:xsd:CaseResponseMessage-4.0 urn:oasis:names:tc:legalxml-courtfiling:schema:xsd:CitationCase-4.0 urn:oasis:names:tc:legalxml-courtfiling:schema:xsd:CivilCase-4.0 urn:oasis:names:tc:legalxml-courtfiling:schema:xsd:CommonTypes-4.0 urn:oasis:names:tc:legalxml-courtfiling:schema:xsd:CoreFilingMessage-4.0 urn:oasis:names:tc:legalxml-courtfiling:schema;xsd:CourtPolicvQuervMessage-4.0 urn:oasis:names:tc:legalxml-courtfiling:schema:xsd:CourtPolicyResponseMessage-4.0 urn:oasis:names:tc:legalxml-courtfiling:schema:xsd:CriminalCase-4.0 urn:oasis:names:tc:legalxml-courtfiling:schema:xsd:DocumentQuervMessage-4.0 urn:oasis:names:tc:legalxml-courtfiling:schema:xsd:DocumentResponseMessage-4.0 urn:oasis:names:tc:legalxml-courtfiling:schema:xsd:DomesticCase-4.0 urn:oasis:names:tc:legalxml-courtfiling:schema:xsd:FeesCalculationQueryMessage-4.0 urn:oasis:names:tc:legalxml-courtfiling:schema:xsd:FeesCalculationResponseMessage-4.0 urn:oasis:names:tc:legalxml-courtfiling:schema:xsd:FilingListQueryMessage-4.0 urn:oasis:names:tc:legalxml-courtfiling:schema:xsd:FilingListResponseMessage-4.0 urn:oasis:names:tc:legalxml-courtfiling:schema:xsd:FilingStatusQueryMessage-4.0 urn:oasis:names:tc:legalxml-courtfiling:schema:xsd:FilingStatusResponseMessage-4.0 urn:oasis:names:tc:legalxml-courtfiling:schema:xsd:JuvenileCase-4.0 urn:oasis:names:tc:legalxml-courtfiling:schema:xsd:MessageReceiptMessage-4.0 urn:oasis:names:tc:legalxml-courtfiling:schema:xsd:PaymentMessage-4.0 urn:oasis:names:tc:legalxml-courtfiling:schema:xsd:PaymentReceiptMessage-4.0 urn:oasis:names:tc:legalxml-courtfiling:schema:xsd:RecordDocketingCallbackMessage-4.0 urn:oasis:names:tc:legalxml-courtfiling:schema:xsd:RecordDocketingMessage-4.0 urn:oasis:names:tc:legalxml-courtfiling:schema:xsd:ReviewFilingCallbackMessage-4.0 urn:oasis:names:tc:legalxml-courtfiling:schema:xsd:ServiceInformationQueryMessage-4.0 urn:oasis:names:tc:legalxml-courtfiling:schema:xsd:ServiceInformationResponseMessage-4.0 urn:oasis:names:tc:legalxml-courtfiling:schema:xsd:ServiceReceiptMessage-4.0

Abstract:

This document defines the LegalXML Electronic Court Filing 4.01 (ECF 4.0) specification, which consists of a set of non-proprietary XML and Web services specifications, along with clarifying explanations and amendments to those specifications, that have been added for the purpose of promoting interoperability among electronic court filing vendors and systems. ECF Version 4.01 is a maintenance release to address several minor schema and definition issues identified by implementers of the ECF 4.0 specification.

Status:

This document was last revised or approved by the members of OASIS on the above date. The level of approval is also listed above. Check the "Latest version" location noted above for possible later revisions of this document.

Technical Committee members should send comments on this specification to the Technical Committee's email list. Others should send comments to the Technical Committee by using the "Send A Comment" button on the Technical Committee's web page at https://www.oasis-open.org/committees/legalxml-courtfiling/.

For information on whether any patents have been disclosed that may be essential to implementing this specification, and any offers of patent licensing terms, please refer to the Intellectual Property Rights section of the Technical Committee web page (https://www.oasis-open.org/committees/legalxml-courtfiling/ipr.php).

Citation format:

When referencing this specification the following citation format should be used:

[ECF v4.01]

Electronic Court Filing Version 4.01 Plus Errata 01. Edited by Adam Angione and James Cabral. 14 July 2014. OASIS Standard incorporating Approved Errata 01. http://docs.oasis-open.org/legalxml-courtfiling/specs/ecf/v4.01/ecf-v4.01-spec/errata01/os/ecf-v4.01-spec-errata01-os-complete.html. Latest version: http://docs.oasis-open.org/legalxml-courtfiling/specs/ecf/v4.01/ecf-v4.01-spec/ecf-v4.01-spec.html.

Notices

Copyright © OASIS Open 2014. All Rights Reserved.

All capitalized terms in the following text have the meanings assigned to them in the OASIS Intellectual Property Rights Policy (the "OASIS IPR Policy"). The full Policy may be found at the OASIS website.

This document and translations of it may be copied and furnished to others, and derivative works that comment on or otherwise explain it or assist in its implementation may be prepared, copied, published, and distributed, in whole or in part, without restriction of any kind, provided that the above copyright notice and this section are included on all such copies and derivative works. However, this document itself may not be modified in any way, including by removing the copyright notice or references to OASIS, except as needed for the purpose of developing any document or deliverable produced by an OASIS Technical Committee (in which case the rules applicable to copyrights, as set forth in the OASIS IPR Policy, must be followed) or as required to translate it into languages other than English.

The limited permissions granted above are perpetual and will not be revoked by OASIS or its successors or assigns.

This document and the information contained herein is provided on an "AS IS" basis and OASIS DISCLAIMS ALL WARRANTIES, EXPRESS OR IMPLIED, INCLUDING BUT NOT LIMITED TO ANY WARRANTY THAT THE USE OF THE INFORMATION HEREIN WILL NOT INFRINGE ANY OWNERSHIP RIGHTS OR ANY IMPLIED WARRANTIES OF MERCHANTABILITY OR FITNESS FOR A PARTICULAR PURPOSE.

OASIS requests that any OASIS Party or any other party that believes it has patent claims that would necessarily be infringed by implementations of this OASIS Committee Specification or OASIS Standard, to notify OASIS TC Administrator and provide an indication of its willingness to grant patent licenses to such patent claims in a manner consistent with the IPR Mode of the OASIS Technical Committee that produced this specification.

OASIS invites any party to contact the OASIS TC Administrator if it is aware of a claim of ownership of any patent claims that would necessarily be infringed by implementations of this specification by a patent holder that is not willing to provide a license to such patent claims in a manner consistent with the IPR Mode of the OASIS Technical Committee that produced this specification. OASIS may include such claims on its website, but disclaims any obligation to do so.

OASIS takes no position regarding the validity or scope of any intellectual property or other rights that might be claimed to pertain to the implementation or use of the technology described in this document or the extent to which any license under such rights might or might not be available; neither does it represent that it has made any effort to identify any such rights. Information on OASIS' procedures with respect to rights in any document or deliverable produced by an OASIS Technical Committee can be found on the OASIS website. Copies of claims of rights made available for publication and any assurances of licenses to be made available, or the result of an attempt made to obtain a general license or permission for the use of such proprietary rights by implementers or users of this OASIS Committee Specification or OASIS Standard, can be obtained from the OASIS TC Administrator. OASIS makes no representation that any information or list of intellectual property rights will at any time be complete, or that any claims in such list are, in fact, Essential Claims.

The name "OASIS" is a trademark of OASIS, the owner and developer of this specification, and should be used only to refer to the organization and its official outputs. OASIS welcomes reference to, and implementation and use of, specifications, while reserving the right to enforce its marks against misleading uses. Please see https://www.oasis-open.org/policies-guidelines/trademark for above guidance.

Table of Contents

1	Introduction	8
	1.1 Scope	8
	1.2 Relationship to Prior Specifications	9
	1.3 ECF Version 4.01	9
	1.3.1 National Information Exchange Model (NIEM)	10
	1.3.2 OASIS Universal Business Language	10
	1.3.3 W3C XML-Signature Syntax and Processing	10
	1.3.4 OASIS Reference Model for Service Oriented Architecture	11
	1.3.5 OASIS Code List Representation (Genericode)	11
	1.4 Terms and Definitions	11
	1.5 Symbols and Abbreviations	12
	1.6 Normative References	13
	1.7 Non-Normative References	14
2	ECF 4.0 Architecture	15
	2.1 Core vs. Profiles	15
	2.2 Major Design Elements	15
	2.3 Information Model	16
	2.3.1 Messages	16
	2.3.2 Attachment	17
	2.3.3 Sample Message Streams	17
	2.4 Court Policy	20
	2.4.1 Human-Readable Court Policy	20
	2.4.2 Machine-Readable Court Policy	20
	2.4.3 Case-Type and Court Extensions	21
	2.4.4 Court-Specific Code Lists	21
	2.4.5 Court-Specific Constraint Schemas	22
3	ECF 4.0 Process Model	24
	3.1 The Filing-Preparation-to-Docketing Process Model	24
	3.2 Business Rules	26
	3.2.1 GetPolicy	26
	3.2.2 GetServiceInformation	26
	3.2.3 GetFeesCalculation	26
	3.2.4 ReviewFiling	26
	3.2.5 ServeFiling	27
	3.2.6 RecordFiling	27
	3.2.7 NotifyDocketingComplete	27
	3.2.8 NotifyFilingReviewComplete	27
	3.2.9 GetFilingList	27
	3.2.10 GetFilingStatus	28
	3.2.11 GetCaseList	28
	3.2.12 GetCase	28
	3.2.13 GetDocument	28

	3.3 Message Business Rules	28
	3.3.1 Identifiers	28
	3.3.2 Code Lists	29
	3.3.3 Message-Specific Business Rules	31
	3.4 Filing the Record on Appeal	31
4	ECF 4.0 Schemas	34
	4.1 ECF 4.0 Case Type Schemas	34
	4.2 ECF 4.0 Common Schemas	34
	4.3 ECF 4.0 Constraint and Subset Schemas	35
	4.4 ECF 4.0 Message Schemas	35
5	Service Interaction Profiles	37
	5.1 Service Interaction Profile Requirements	37
	5.2 Service Interaction Profile Approval and Revision Processes	38
	5.3 Supported Service Interaction Profiles	39
6	Document Signature Profiles	40
	6.1 Document Signature Profile Requirements	40
	6.2 Document Signature Profile Approval and Revision Processes	40
	6.3 Supported Document Signature Profiles	41
7	Conformance	42
Α	Appendix A. (Informative) Release Notes	43
	A.1 Availability	43
	A.2 Package Structure	43
	A.3 Recursive Structures	43
	A.4 Date and Time Formats	43
	A.5 Known Errata	44
Α	Appendix B. (Informative) ECF 4.0 Development Approach and Artifacts	45
	B.1 Principles	45
	B.2 Approach	45
	B.3 ECF 4.0 Exchange Content Models	45
	B.4 Spreadsheet Models	47
Α	Appendix C. (Informative) MDE Operations	48
	C.1 Filing Assembly MDE	48
	C.1.1 Provided Operations	48
	C.1.2 Consumed Operations	48
	C.2 Filing Review MDE	49
	C.2.1 Provided Operations	49
	C.2.2 Consumed Operations	49
	C.3 Court Record MDE	50
	C.3.1 Provided Operations	50
	C.3.2 Consumed Operations	50
	C.4 Legal Service MDE	50
	C.4.1 Provided Operations	51
	C.4.2 Consumed Operations	51
Α	Appendix D. (Informative) Example Instances	52
Α	Appendix E. (Informative) Ongoing Work Items	54

Appendix F. (Informative) Acknowledgments	55
Appendix G. (Informative) Revision History	56

1 Introduction

- 2 This document is a specification developed by the OASIS LegalXML Electronic Court Filing Technical
- 3 Committee. It defines a technical architecture and a set of components, operations and message
- 4 structures for an electronic court filing system, and sets forth rules governing its implementation.

1.1 Scope

1

5

11

12

13

14

15

17

18

21

22

35

36

42

- This specification describes the technical architecture and the functional features needed to accomplish a successful electronic court filing system, and defines both the normative (required) and non-normative (optional) business processes it supports. The non-functional requirements associated with electronic filing transactions, as well as the actions and services needed to accomplish the transactions, such as network and security infrastructures, are defined in related specifications, namely:
 - Service interaction profile specifications that define communications infrastructures, within which electronic filing transactions can take place
 - Document signature profile specifications that define mechanisms for stating or ensuring that a person signed a particular document

16 This specification supports the following automated information exchanges:

- Transmission of documents in electronic form from law firms and from other persons and organizations to a court for entry ("official filing") into the court's official case records
- Recording of documents in electronic form from members of the court and court administrators into the court's official case records
 - Transmission of data needed to complete (or demonstrate the previous completion of) financial transactions involving filing fees or the payment of any other court fees, fines and financial obligations
- Transmission of the metadata needed to initiate a new case record in a court's automated case management system (CMS) when the document being transmitted is one that commences a new case in that court
- Transmission of the metadata needed to create an entry that records (indexes) a filed document in a
 court's electronic listing of cases and their contents (variously called a "docket" or "register of
 actions")
- Transmission of the metadata needed to update the information recorded about a case that is
 maintained in a court's CMS
- Messages returned to the sender that confirm a court's receipt of the sender's filing message
- Messages notifying the sender of events such as the entry of the document(s) submitted by the sender into the court record (or an error message stating that the document[s] could not be accepted for filing and stating the reason[s] why)
 - Queries to the court seeking information about data and documents held within the court's official electronic records and the return of information in response to those queries
- Queries from filers for the court rules and requirements for electronic filing
- Queries by filers seeking from the court record system the names and addresses of parties in a case
 who must be served and whether by traditional or electronic means
- Transmission of copies of documents submitted for filing to the other parties in a case who are
 registered to receive service electronically

In addition to filing of court case documents, this specification supports "secondary service" – the delivery of copies of filed documents to persons who have already been made parties to a case. This

- specification does NOT support "primary service," which entails the service of summonses, subpoenas, warrants and other documents that establish court jurisdiction over persons, making them parties to a case. Therefore, this specification does NOT support the following automated information exchanges:
- A query by a filer seeking from the court record system the names and addresses of parties in a new case who must be served to establish court jurisdiction over them in the new case
- Transmission of copies of or links to documents submitted for filing to any party in a new case or any newly added parties in an existing case
- This specification defines a set of core structures that are common to most types of court filings and defines specific structures that apply to filing documents in the following types of court cases:
- 55 Appellate

63

67

79

84

- 56 Bankruptcy
- Civil (including general civil, mental health, probate and small claims)
- Criminal (both felony and misdemeanor)
- Domestic relations (including divorce, separation, child custody and child support, domestic violence and parentage, i.e., maternity or paternity)
- Juvenile (both delinquency and dependency)
- Violations (including traffic, ordinances and parking)
- 64 Although ECF 4.01 does not define data structure elements specific to other case types (e.g., 65 administrative tribunals), the basic structure will support other types of court filings and is extensible 66 through court-specific and case-type-specific extensions.

1.2 Relationship to Prior Specifications

- 68 Electronic Court Filing 4.0 superseded the LegalXML Electronic Court Filing 3.0, 3.01 and 3.1
- 69 specifications developed by the predecessor organizations to the OASIS Electronic Court Filing Technical
- 70 Committee. Those specifications were prepared for and approved by the COSCA/NACM Joint
- 71 Technology Committee as proposed standards.
- Relative to the ECF 3.0, 3.01 and 3.1 specifications, the ECF 4.0 and 4.01 specifications provide a number of enhancements including:
- Leveraging of the National Information Exchange Model ([NIEM]), a national standard for information
 sharing
- Leveraging of the updates to the OASIS Universal Business Language ([UBL]), for describing
 payments
- The inclusion of the data elements needed for appellate cases

This specification does not assume that prior specifications will be deprecated. However, ECF 4.0 is not backward-compatible and applications using the ECF 3.0, 3.01 and 3.1 specifications will not interoperate successfully with applications using these specifications. This fact is indicated by the assignment of a new major version number to the ECF 4.0 and 4.01 specifications.

1.3 ECF Version 4.01

- ECF 4.01 is a maintenance release to address several minor schema and definition issues identified by implementers of the ECF 4.0 specification. All references in this document to ECF 4.0 apply to ECF 4.01
- 87 as well. Relationship to other XML Specifications
- 88 The ECF specification incorporates other existing, non-proprietary XML specifications wherever possible.
- 89 In particular, the specification has dependencies on the [NIEM], the [UBL] data library and the World

- 90 Wide Web Consortium (W3C) XML Digital Signatures specification. The terminology used in this
- 91 specification to describe the components of the ECF technical architecture conforms to the OASIS
- 92 Reference Model for Service Oriented Architecture.
- 93 It is recommended that implementations cache external schemas locally to improve performance and
- 94 reliability. (The alternative would be to rely on the external schemas as they are, in someone else's
- 95 control, and assume they will not be changed or become hard to access due to Internet or network
- 96 problems.) The copies of external schemas that are cached in this way should be updated and refreshed
- 97 often to ensure changes will be quickly learned and addressed.

1.3.1 National Information Exchange Model (NIEM)

99 **[NIEM]** conformance, as defined by the NIEM Implementation Guidelines (**[NIEM Guide]**), is a core

objective of this specification. The **[NIEM]** is an XML standard designed specifically for justice information

- exchanges, providing law enforcement, public safety agencies, prosecutors, public defenders and the
- judicial branch with a tool to effectively share data and information in a timely manner. The **[NIEM]**
- provides a library of reusable components that can be combined to automate justice information
- 104 exchanges. The [NIEM] removes the burden from agencies to independently create exchange
- standards. Because of its extensibility, there is more flexibility to deal with unique agency requirements
- and changes. Through the use of a common vocabulary that is understood system to system, **[NIEM]**
- enables access from multiple sources and reuse in multiple applications. The use of [NIEM] element
- names does not require any change in local legal terminology. XML tag names are invisible to the user of
- an application employing them.

98

115

128129

130

- The **[NIEM]** is most useful for describing common objects such as persons and locations, and criminal
- justice-specific processes such as arrest, booking, jail and prosecution. The **[NIEM]** is not as well
- developed for describing non-criminal information exchanges and processes. ECF 4.0 uses the [NIEM]
- version 2.0 where the structures and definitions correspond to the requirements of ECF 4.0. The
- development process, including the **[NIEM]** modeling process, is described in Appendix B.

1.3.2 OASIS Universal Business Language

- 116 **[UBL]** is an OASIS Standard that provides a single ubiquitous language for business communication, and
- 117 takes into account the requirements common to all enterprises. [UBL] provides a shared library of
- 118 reusable components, essential to interoperability that can be combined to create electronic business
- schemas. Without a common set of base components, each document format would risk redefining
- addresses, locations and other basic information in incompatible ways. ¹
- 121 ECF 4.0 employs the following structures in the **[UBL]** to describe filing payments and payment receipts:
- 122 <AllowanceCharge>
- 123 Information about a charge or discount price component.
- 124 <Address>
- 125 Information about a structured address.
- 126 <Payment>
- 127 Information directly relating to a specific payment.

1.3.3 W3C XML-Signature Syntax and Processing

The W3C XML Signature Syntax and Processing ([XMLSIG]) specification describes a mechanism for signing electronic documents. This mechanism allows recipients of electronic documents to identify the

ecf-v4.01-spec-errata01-os-complete

http://www.oasisopen.org/committees/download.php/1023/UBL%3A%20The%20Next%20Step%20for%20Global%20E-Commerce

131	sender and be assured	of the validity of th	e electronically transmitted data.	[XMLSIG] defines standard

- means for specifying information content that is to be digitally signed.²
- ECF 4.0 employs the [XMLSIG] specification to describe digital signatures applied to the entire ECF 4.0
- message transmission in order to provide authentication, encryption and message integrity. [XMLSIG] is
- also used in the ECF 4.0 XML Document Signature Profile.

1.3.4 OASIS Reference Model for Service Oriented Architecture

- 137 The [SOA-RM] is a framework for understanding significant entities, and the relationships between those
- 138 entities, within a service-oriented architecture. ECF 4.0 describes such an architecture and includes
- terminology that conforms to the [SOA-RM].

140 1.3.5 OASIS Code List Representation (Genericode)

- The OASIS Code List Representation format, [Genericode], is a model and XML schema that can be
- used to encode a broad range of code list information. The XML format is designed to support
- interchange or distribution of machine-readable code list information between systems. All ECF 4.0 code
- lists that are not defined in the NIEM are provided in [Genericode] 1.0 format.

145

146

136

1.4 Terms and Definitions

- 147 The keywords "MUST", "MUST NOT", "REQUIRED", "SHALL", "SHALL NOT", "SHOULD", "SHOULD
- NOT", "RECOMMENDED", "MAY" and "OPTIONAL" in this document are to be interpreted as described
- 149 in [RFC2119].

150

151 This section defines key terms used in this specification.

152 153

156

157

159

160161

162

163

164

165

166

168

169

Attachment

154 See definition in Section 2.3.2.

155 Callback message

A message transmission returned by some operations some time after the operation was invoked (asynchronously).

158 **Document**

An electronic equivalent of a document that would otherwise be filed on paper in a traditional, non-electronic fashion.

Document hash

A condensed representation of a document intended to protect document integrity, calculated according to the FIPS 180-2 SHA 256 algorithm.

Docketing

The process invoked when a court receives a pleading, order or notice, with no errors in transmission or in presentation of required content, and records it as a part of the official record.

167 Filer

An attorney or a *pro se* (self-represented) litigant acting as an individual who assembles and submits one or more filings (combinations of data and documents).

² http://xml.coverpages.org/xmlSig.html

170 Filing

171

172

174

175176

177

178

179

180

181

183

184

185

186

187188

189

190

191

192193

194

195

196

197

198

199

200201

202

An electronic document (with any associated data, attachments and the like) that has been assembled for the purpose of being filed into a specified court case.

173 Hub Service MDE

A centralized Service MDE capable of receiving a single set of service notifications for all parties registered for electronic service in a case and transmitting the service notifications to the Service MDEs registered to each party in the case.

Major Design Element (MDE)

A logical grouping of operations representing a significant business process supported by ECF 4.0. Each MDE operation receives one or more messages, returning a synchronous response message (a reaction to a message received) and, optionally, returning an asynchronous (later) response message to the originating message sender.

182 Message

See definition in Section 2.3.1.

Message Transmission

The sending of one or more messages and associated attachments to an MDE. Each transmission must invoke or respond to an operation on the receiving MDE, as defined in the ECF 4.0 specification.

Operation (or MDE Operation)

A function provided by an MDE upon receipt of one or more messages. The function provided by the operation represents a significant step in the court filing business process. A sender invokes an operation on an MDE by transmitting a request with an operation identifier and a set of messages.

Operation signature

A definition of the input message and synchronous response message associated with an operation. Each message is given a name and a type by the operation. The type is defined by a single one of the message structures defined in the ECF 4.0 specification.

Synchronous response

A message transmission returned immediately (synchronously) as the result of an operation. Every operation has a synchronous response.

1.5 Symbols and Abbreviations

This section defines key symbols and abbreviations used in this specification.

203 ECF 4.0

204 Electronic Court Filing 4.0

205 **IEPD**

206 Information Exchange Package Documentation

207 **MDE**

208 Major Design Element

209 **NIEM**

210 National Information Exchange Model

211 **OASIS**

212 Organization for the Advancement of Structured Information Standards

213	XML		
214		eXtensible Ma	rkup Language
215	W3C		
216	*****	World Wide W	eh Consortium
		vvona vvide vv	eb Consortium
217	WS-I		
218		Web Services	Interoperability Organization
219			
	4.01	Manna atina T	Deference
220	1.01	Normative F	References
221	[F	IPS 180-2]	
222			Secure Hash Standard, http://csrc.nist.gov/publications/fips/fips180-2/fips180-
223			2withchangenotice.pdf, National Institute for Standards and Technology, August
224			2002.
225	ĮΘ	Genericode]	A. B. Occident Control in Control
226 227			A. B. Coates, Code List Representation (Genericode) 1.0, http://docs.oasis- open.org/codelist/ns/genericode/1.0/, OASIS Committee Specification, December
228			28, 2007
229	ΓN	IIEM]	20, 2001
230	L		National Information Exchange Model 2.0, http://niem.gov, US DOJ and DHS,
230 231			2007.
232	ΓN	IIEM Guide]	2007.
	Liv	iiLivi Guidej	AUCAA laanka maantatian Cuida linaa http://www.niana.gov/impalamantatian.guida.nhm
233 234			NIEM Implementation Guidelines, http://www.niem.gov/implementationguide.php, US DOJ and DHS, 2007.
235	ΓN	IIEM Technique	
	Liv	iiLivi Teciliilque	
236 237			Techniques for Building and Extending NIEM, http://www.niem.gov/topicIndex.php?topic=techPDF, Georgia Tech Research
238			Institute, August 2007.
239	ſΝ	lamespaces]	
240	L	iaoopaoooj	T. Bray, Namespaces in XML, http://www.w3.org/TR/1999/REC-xml-names-
241			19990114, January 14, 1999.
242	[F	RFC2046]	
243			N. Freed, Multipurpose Internet Mail Extensions (MIME) Part Two: Media Types,
244			http://www.ietf.org/rfc/rfc2046.txt, IETF RFC 2046, November 1996.
245	[F	RFC2119]	
246			S. Bradner, Key words for use in RFCs to Indicate Requirement Levels,
247	-		http://www.ietf.org/rfc/rfc2119.txt, IETF RFC 2119, March 1997.
248	ĮΗ	RFC4122]	
249 250			Leach, et al., A Universally Unique IDentifier (UUID) URN Namespace, http://www.ietf.org/rfc/rfc4122.txt, IETF RFC 4112, July 2005.
250 251	rs	schema Part 1]	Tittp://www.ietr.org/fic/fic4122.txt, iETF KFC 4112, July 2005.
252	Į.	chema rait ij	H. S. Thompson, D. Beech. M. Maloney, N. Mendelsohn, XML Schema Part 1:
253			Structures Second Edition, http://www.w3.org/TR/2004/REC-xmlschema-1-
254			20041028/, W3C Recommendation, October 28, 2004.
255	[8	chema Part 2]	
256			P. Biron, A. Malhotra, XML Schema Part 2: Datatypes Second Edition,
257			http://www.w3.org/TR/2004/REC-xmlschema-2-20041028/, W3C
258			Recommendation October 28, 2004

259 260 261	[UBL]	Universal Business Language Version 2.1 30 May 2011. 30 May 2011. Committee Specification Draft 02 / Public Review Draft 02. http://docs.oasis-open.org/ubl/prd2-UBL-2.1/UBL-2.1.html
262 263		J. Bozak, T. McGrath, G. K. Holman (editors), <i>Universal Business Language 2.0</i> , , OASIS Standard, December 12, 2006.
264	[XML 1.0]	
265 266 267		T. Bray, Extensible Markup Language (XML) 1.0 (Third Edition), http://www.w3.org/TR/REC-xml/REC-XML-20040204, W3C Recommendation, February 4, 2004.
268	[XMLENC]	
269 270 271		D. Eastlake, J. Reagle, <i>XML Encryption Syntax and Processing</i> , http://www.w3.org/TR/2002/REC-xmlenc-core-20021210/, W3C Recommendation, December 2002.
272	[XMLSIG]	
273 274 275		D. Eastlake, J. Reagle, D. Solo, <i>XML-Signature Syntax and Processing</i> , http://www.w3.org/TR/2002/REC-xmldsig-core-20020212/, W3C Recommendation, February 2002.
276	1.7 Non-Norma	tive References
277	[Court Document]	
278		OASIS LegalXML Court Document Subcommittee, Charter, July 2006,
279 280		http://www.oasis-open.org/committees/download.php/19120/DocumentSC-Charter-Rev6-1.txt.
281	[NIEM MNDR]	Charter-Nevo-Tixt.
282 283	[W. Roberts, S Liebeskind, M. Kindl National Information Exchange Model Naming and Design Rules Draft 1.2,
284	Lluvenile VMI 1	http://www.niem.gov/topicIndex.php?topic=file-NDR-lineNum, August 7, 2007.
285 286 287 288	[Juvenile XML]	S. Rondendell, et. al., <i>Juvenile Justice XML Report</i> , http://www.ijis.org/db/share/public/Library/Publications/juvenile%5fjustice%5fxml%5ffinal%5freport%5f20050630.pdf, IJIS Institute, July 2005.
289	[NIEM]	
290		NIEM Concept of Operations, http://www.niem.gov, DOJ/DHS, October 7, 2005.
291	[NCSC Guide]	
292 293 294		State Court Guide to Statistical Reporting, http://www.ncsconline.org/D_Research/csp/2003_Files/CompleteGuide11_02_04 .pdf, National Center for State Courts, November 2004.
295	[Rap Sheet]	
296 297 298		Interstate Criminal History Transmission Specification XML Version 3.00, http://www.search.org/files/pdf/CH_transmission_spec.pdf, Joint Task Force on Rap Sheet Standardization, February 2005.
299	[SOA-RM]	
300 301 302		MacKenzie, et al., Reference Model for Service Oriented Architecture 1.0, http://www.oasis-open.org/committees/tc_home.php?wg_abbrev=soa-rm, OASIS Public Review Draft 1.0, February 10, 2006.
303	[Traffic IEPD]	
304 305 306		Traffic Citation IEPD, http://www.ncsconline.org/d_tech/gjxdm/iepd/citation/Traffic_Citation_08_08_200 5.zip, National Center for State Courts, August 8, 2005.

2 ECF 4.0 Architecture

308 309

310

316

322

323

329

333

334

335

336

337 338

339

340

341

342 343

344

345

346

347

307

- The ECF 4.0 architecture consists of four Major Design Elements (MDEs), which support operations and messages. An MDE is a logical grouping of operations, such as the operations involved in creating a
- filing or the operations involved in receiving and recording a filing, that is, incorporating the constituent
- documents into a court document management system. A message is the data exchanged between
- 313 MDEs in the form of an XML document that may include one or more additional binary attachments.
- These messages contain the information to be filed with the court. This section describes the ECF 4.0
- architecture including the MDEs, the operations and the messages.

2.1 Core vs. Profiles

- 317 The ECF 4.0 architecture can be divided into three principal elements:
- Core Specification This core specification defines the MDEs and the operations and messages that are exchanged between MDEs.
- Service Interaction Profiles Service interaction profiles are specifications that describe communication infrastructures that deliver messages between MDEs.
 - Document Signature Profiles Document signature profiles are specifications that describe mechanisms for signing electronic documents.
- In order to be compliant, an implementation of the ECF specification MUST implement the core specification and at least one service interaction profile and one document signature profile.
- The MDEs and messages that make up the core specification are discussed in Sections 2.2 and 2.3 below, respectively. Service interaction profiles are discussed in Section 5 below. Document signature
- 328 profiles are discussed in Section 6 below.

2.2 Major Design Elements

- 330 ECF 4.0 defines four MDEs. They are:
- Filing Assembly MDE enables a filer to create a filing message for submission to a court, and for service on other parties in the case, returning a response from the court to the filer.
 - Filing Review MDE enables a court to receive and review a filing message and prepare the contents for recording in its case management and document management systems, sending a response concerning the filing to the Filing Assembly MDE. The Filing Review MDE also enables filers to obtain court-specific policies regarding electronic filing and to check on the status of a filing.
 - Court Record MDE enables a court to record electronic documents and docket entries in its case
 management and document management systems and returns the results to the Filing Review MDE.
 The Court Record MDE also enables filers to obtain service information for all parties in a case, to
 obtain information about cases maintained in the court's docket, register of actions and calendars,
 and to access documents maintained in the court's electronic records.
 - **Legal Service MDE** enables a party to receive service electronically FROM other parties in the case. Note that service TO other parties in the case is performed by the Filing Assembly MDE.
 - The MDEs defined in the ECF 4.0 specifications are meant only to define the "interface" to each operation; the specification is not intended to define how operations must be implemented. This strategy allows MDE implementations to interoperate while leaving room for vendors and courts to have differing implementations (e.g., an implementation that supports a particular CMS).
- An ECF 4.0-compliant implementation may implement one or more of the MDEs defined in the
- 349 specification but a complete ECF 4.0 system MUST include at least one each of the Filing Assembly,
- 350 Filing Review and Court Record MDEs. For instance, a court may decide to provide certain MDEs and

- allow private providers to furnish the remaining MDEs. When multiple MDEs are implemented by a single court, vendor or application, the application MUST maintain the ECF 4.0 specified operations between each MDE so that other applications will be able to interoperate with it.
- Each of the operations supported by an MDE accepts one or more messages as input and returns an immediate, synchronous response message to the calling MDE. For some operations, the MDE will also
- return an asynchronous (callback) message at a later time that reports the result of a business process implemented within the MDE. In order to be compliant with ECF 4.0, an MDE must support all messages
- 358 required for that MDE. However, in an ECF 4.0 system that does not support electronic service, the
- required for that MDE. However, in an ECF 4.0 system that does not support electronic service, to
- operations associated with the Legal Service MDE are not required.
- 360 An MDE defines an information model and behavior model of a service as described in the [SOA-RM].
- One must remember that "service" in the service oriented architecture sense is not the same as the
- business function of "service of filing" used throughout in this document.

2.3 Information Model

- The ECF information model describes the messages that may be exchanged between MDEs. All ECF
- 365 4.0 operations use the same core message stream structure, which is implemented in the service
- 366 interaction profiles. Each ECF core message stream is a stream of bytes that contains at least one
- 367 message and may also contain attachments.

2.3.1 Messages

363

368

369

370

371

372373

374

375

376 377

378

379 380

381

382

383

384

385

386

387

388

389

390

391 392 A message is an XML document that is a well-formed XML data structure with a single root element that is transmitted between MDEs and is valid as defined by one of the defined message structure schemas in the ECF 4.0 specification. A message may be related to one or more attachments. A message contains the following information:

- Message information about the filing and court case, such as identifiers for the sender and receiver, the sending and receiving MDEs, and the submission date and time, typically a composition of:
 - A core message which includes basic information common to all courts and case types and Information about each of the documents associated with the message
 - Case-type-specific extensions that includes information appropriate only for a particular type of filing
 - Court-specific extensions that includes information appropriate only for cases in a particular court
- Information about each of the documents associated with the message. A document in this sense is the electronic representation of what would be recognized as a "document" if it were a single, whole, physical paper object. This includes both a lead document, one that will be placed on the court's register of actions (docketed, indexed) and any supporting document(s), which are present to supplement the lead document in some way. The message includes the document's metadata, for example, its title, type, identifier, parent document identifier and document sequence number. Each document structure may reference one or more attachments, including attachment identifiers and sequence numbers. When included in attachments, a logical document MAY be split into several physical parts if necessary to satisfy a court requirement regarding maximum document size. The actual binary encoded electronic document MAY be either included in one or more attachments to the message or embedded in the message using the following structure: The actual binary encoded electronic document SHOULD be included in one or more attachments to the message or MAY be embedded in the message using the following structure:

399	
400	
401	
402	<pre> (or)</pre>

405 406

407

408

409

410

411 412 Elements defined by this specification, whether in core messages, case type-specific extensions or court-specific extensions, are intended to be useful to an automated case management system for the purposes of partially or fully automating case workflow after filing (e.g., filing review, noticing, docketing, judicial assignment, calendaring, standardized forms receipt and generation, fee processing) or ascertaining the adequacy or appropriateness of the filing (e.g., fee or fine calculation, jurisdiction). Elements defined by this specification are not intended to fully populate the automated case management system with all data contained within filed documents. That is, these elements should be useful as "filing metadata" about the case, the filing transaction, parties or documents. These elements may also be "filing data", or the contents of the filings. For instance, information found on a filing cover sheet can generally be considered filing metadata, even if the information is also repeated in the document(s) being filed.

413 414 415

416

- The scope of the ECF core messages and extensions is limited by the following criteria:
- Elements in the ECF core messages should be applicable to most courts and case types
- Elements in the ECF case-type-specific extensions should only be applicable to one of the seven case types defined in National Center for State Courts (NCSC) statistical standards
- Elements in locally-defined court-specific extensions should only be applicable to a particular court or court system but not to courts in general
- All "filing data" elements should be described in the filed documents, whose structure is outside the scope of the ECF specification.

423 **2.3.2 Attachment**

- An attachment is a series of bytes in the message stream transmitted between MDEs that constitutes, in
- 425 whole or in part, an electronic document whose conventional equivalent would be a document on paper.
- The contents are preceded by one or more "headers" that uniquely identify the attachment (using a
- 427 content identifier) and specify the format or type of the attachment. Note that the contents of an
- 428 attachment can be binary octets (the "raw" binary data of the document), binary data encoded in text
- 429 (e.g., via base-64 or some other algorithm), XML text or plain text.
- 430 Attachments appear in the message stream after the messages. The order of attachments within the
- 431 message stream is not important and cannot be treated as significant. In particular, this means that the
- series of bytes representing the content of a lead document need not appear before the attachments
- representing the content of documents supporting that lead document.

2.3.3 Sample Message Streams

The following conceptual diagrams illustrate the containment structures involved in the message stream.

436

434

Figure 1 illustrates a message stream involving two lead documents, the first of which has two supporting documents. The second lead document has no supporting documents. Each document is associated with a single attachment.

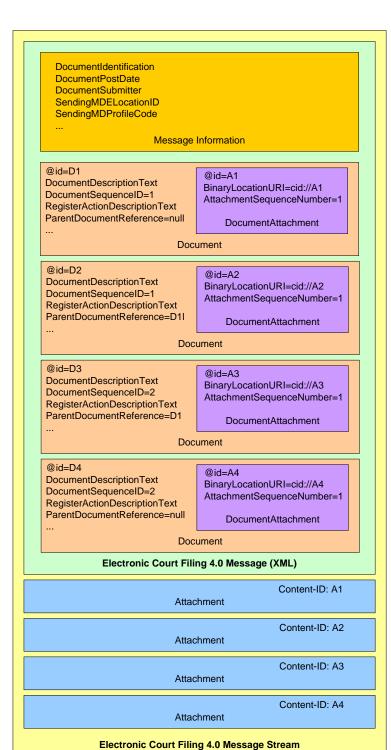


Figure 1. Simple Message Stream

451

Figure 2 illustrates a message stream involving two lead documents, the first of which has a single supporting document. The second lead document has no supporting documents. The supporting document associated with the first lead document is split into two pieces, each treated as an attachment, presumably due to limits set by the court on size. Each lead document is associated with a single attachment, and the one supporting document is associated with two attachments.

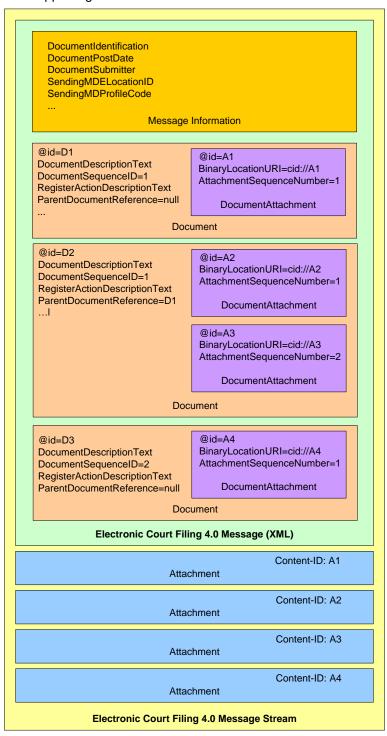


Figure 2. Message Stream with a Document in Multiple Attachments

452 453

Standards Track Work Product

2.4 Court Policy

455

- A court's customary practices may influence many aspects of its ECF 4.0 implementation, and those local practices and variations are expressed through the "court policy" component of e-filing, which includes:
- **Human-readable court policy** a textual document publishing the court's rules and requirements for electronic filing.
- Machine-readable court policy an ECF 4.0 message that describes the features of the ECF 4.0 implementation supported by this specification, the court's code lists and any other information a
 Filing Assembly MDE would need to know in order to successfully submit an electronic filing into that court.
- The court MUST have only one active, authoritative version of its policies at a given time; both the human-readable and the machine-readable statements of those policies MUST have the same release dates for the court.
- The court's human-readable and machine-readable court policies MUST each have a version numbering method associated with it. The court's versioning process SHOULD comply with the following rules: 1)
- Versions are denoted using a standard triplet of integers: MAJOR.MINOR.PATCH; 2) Different MAJOR
- versions are to be considered incompatible, large-scale upgrades of the Policy; 3) Different MINOR
- versions are to be considered to retain source and binary compatibility with earlier minor versions, and
- changes in the PATCH level are perfectly compatible, forward and backward. It is important to note that a
- 473 policy that has not reached version 1.0.0 is not subject to the guidelines described in this document.
- Before a 1.0 release is achieved (i.e., any version numbered 0.x.y), court policy can be changed freely
- without regard to the restrictions on compatibility between versions.
- Court policy is not directly equivalent to "service policy" in the **[SOA-RM]**. However, thinking about court policy from a policy assertion, policy owner and policy enforcement framework as described in the **[SOA-RM]**.
- 478 **RM]** is helpful. Note that "court policy" refers to a set of constituent rules and requirements, while the
- 479 **[SOA-RM]** looks at each individual item as a "service policy." In all cases the policy owner is the court
- GOA-Ring looks at each individual item as a service policy. In all cases the policy owner is the court
- where the document is to be filed. Also note that none of the elements of court policy rise to the level of a service contract as defined by the **[SOA-RM]**.

482 2.4.1 Human-Readable Court Policy

- To be compliant with the ECF 4.0 specification, each court MUST publish a human-readable court policy that MUST include each of the following:
- 485 1. The unique court identifier
- 486 2. The location of the machine-readable court policy
- 487 3. A definition of what constitutes a "lead document" in the court
- 488 4. A description of how filer identifiers are to be maintained during electronic communications regarding the case
- 490 5. A description of how the court processes (dockets) filings
- 491 6. A description of any instances in which the court will mandate an element that the ECF 4.0 schema makes optional
- 493 7. A description of any restrictions to data property values other than code list restrictions. (This restriction may be removed in later versions of the ECF specification)
- 495 8. Any other rules required for electronic filing in the court

2.4.2 Machine-Readable Court Policy

497 Machine-readable Court Policy includes structures for identifying run-time and development-time policy information.

- Run-time information includes information that will be updated from time to time, such as code lists (e.g.,
- acceptable document types, codes for various criminal charges and civil causes of action) and the court's
- 501 public key for digital signatures and encryption.
- Development-time information includes court rules governing electronic filing that are needed at the time an application is developed but which are not likely to change. These include:
- 1. The service interaction profile(s) that the court supports
- 505 2. The MDEs, query operations and case types supported by the court's ECF 4.0 system
- 506 3. Whether a court will accept the filing of a URL in lieu of the electronic document itself
- 507 4. Whether the court accepts documents requiring payment of a filing fee
- 508 5. Whether the court accepts electronic filing of sealed documents
- 509 6. Whether the court accepts multiple (batch) filings
- 510 7. The court-specific extensions to the ECF 4.0 specification, including the required elements (see below)
- 512 8. The maximum sizes allowed for a single attachment and a complete message stream
- 513 The machine readable court policy MUST be provided to the Filing Assembly MDE either by the Filing
- Review MDE through the GetCourtPolicy query or some other means.

2.4.3 Case-Type and Court Extensions

- 516 Schemas for initiating specific case types (e.g. criminal, civil) are included in the specification. Case-type
- and court-specific extensions to the ECF core messages are implemented through the methods
- described in [NIEM Techniques]. The primary extension technique is the use of element substitution, as
- described in Section 5.3.3 of [NIEM Techniques], in which a more specific element defined in a case-
- type or court-specific extension is used in place of a generic element in a core message. For instance, a
- court may add elements required for a particular case type (e.g. civil) by defining an extension schema
- that includes types (e.g. court:CivilCaseType) and elements (e.g., court:CivilCase) that
- 523 substitute for ECF types (e.g. civil:CivilCaseType) and elements (e.g., civil:CivilCase).
- 524 Similarly, an implementation may substitute a court-specific code list for a generic code list defined in this specification.

526

527 528

515

2.4.4 Court-Specific Code Lists

Code lists are used to constrain the allowable values for certain information in an ECF 4.0 message. The court SHOULD publish [Genericode] 1.0 code lists for each of the following code lists and reference each of these code lists in its court policy:

530531532

533

534

537

- ECF Code Lists
 - Civil Case Type
 - <FiduciaryTypeCode>*
- <JurisdictionalGroundsCode>
- <ReliefTypeCode>
 - Domestic Case Type
- <NoContactCode>*
- <RequestToVacateCode>
- Common Types
- <AliasAlternateNameTypeCode>*

542	• <caseassociationtypecode>*</caseassociationtypecode>
543	• <caseofficialroletext>*</caseofficialroletext>
544	• <caseparticipantrolecode>*</caseparticipantrolecode>
545	• <causeofactioncode></causeofactioncode>
546	<pre></pre>
547	<entityassociationtypecode></entityassociationtypecode>
548	• <errorcode>*</errorcode>
549	Juvenile Case Type
550	 <delinquentactapplicabilitycode></delinquentactapplicabilitycode>
551	<pre></pre>
552	<delinquentactseveritycode></delinquentactseveritycode>
553	 <delinquentactspecialallegationcode></delinquentactspecialallegationcode>
554	<dependencyallegationcode></dependencyallegationcode>
555	<guardianassociationtypecode>*</guardianassociationtypecode>
556	<pre> <placementtypecode></placementtypecode></pre>
557	NIEM Code Lists
558	• JXDM
559	• <chargeenhancingfactortext></chargeenhancingfactortext>
560	• <courtlocationcode></courtlocationcode>
561	<registeractiondescriptiontext></registeractiondescriptiontext>
562	<pre></pre>
563	
564	<pre></pre>
565	<statusoffensecodeidentification></statusoffensecodeidentification>
566	NIEM Core
567	• <binarydescriptiontext>*</binarydescriptiontext>
568	• <casecategorytext></casecategorytext>
569	<pre></pre>
570	• <familykinshipcode>*</familykinshipcode>
571	
572 573	A non-normative [Genericode] code list with default values is provided for each of the code lists above with asterisks (*).
574	
575	If a court does not define allowable values for any of the above code lists in court policy, then any value

2.4.5 Court-Specific Constraint Schemas

MUST be considered acceptable for that code.

The cardinality of elements in the NIEM subset imported by the ECF is applied through the use of constraint schemas that define the minimum and maximum occurrence of elements in the NIEM subset.

576

577

578579

Courts MAY enforce court-specific rules and code lists by creating court-specific constraint schemas.

This process creates a duplicate set of the ECF schemas and allows the customization of the cardinality of elements as needed. If court-specific constraint schemas are used, instance documents MUST validate against both the ECF schemas and the court constraint schemas.

3 ECF 4.0 Process Model

- 586 This section details the interactions of the ECF 4.0 MDEs and the role of each MDE in the electronic filing
- 587 and electronic service processes. This section also enumerates the operations provided by each MDE
- 588 and points to the operations, provided by other MDEs, that each MDE consumes.

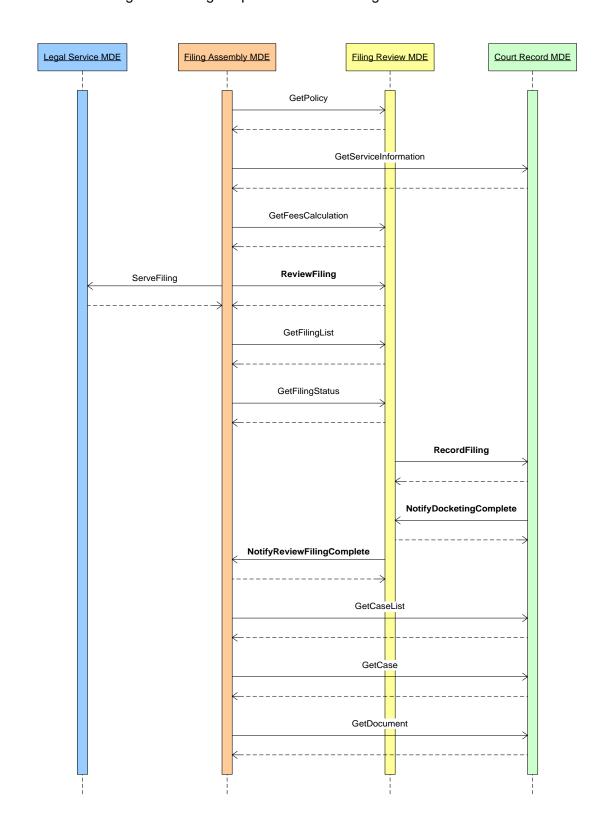
589 3.1 The Filing-Preparation-to-Docketing Process Model

- 590 This model describes the sequence of operations in a basic filing cycle from Filing Preparation to
- Docketing. This model involves three parties: a Filer (represented by the Filing Assembly MDE), a Court 591
- (represented by the Filing Review and Court Record MDEs) and a Service Recipient (represented by the 592
- Legal Service MDE). The operations defined by ECF 4.0 to support the processes in this cycle are listed 593 594 below. The operations in bold are required and MUST occur in every successful filing as long as sending
- 595 and receiving MDEs are implemented. The other operations are optional and MAY occur within a given
- 596 filing:

585

- 597 GetPolicy •
- 598 GetServiceInformation
- 599 GetFeesCalculation
- 600 ReviewFiling
- 601 ServeFiling
- 602 RecordFiling •
- 603 NotifyDocketingComplete
- 604 NotifyFilingReviewComplete
- 605 At any point during or after the ReviewFiling operation, if the filing is accessible, a party MAY access information through the following operations: 606
- 607 GetFilingList
- 608 GetFilingStatus
- 609 At any point after the NotifyFilingReviewComplete operation, if the case is accessible, a party MAY
- access information through the following operations: 610
- 611 GetCaseList
- GetCase 612
- 613 GetDocument
- 614 These operations are depicted in the sequence diagram below. The solid lines indicate invoked
- operations and the dashed lines indicate the synchronous responses to those operations. 615

Figure 4. Filing Preparation to Docketing Process Model



3.2 Business Rules

- This section describes the business rules of the generic filing-preparation-to-docketing process that
- govern the ECF 4.0 operations.
- 623 ECF 4.0 includes an <ecf:ErrorCode> element for returning errors in response to a query request.
- 624 Successful queries MUST return an <ecf:ErrorCode> of "0". Failed queries MUST NOT return an
- 625 <ecf:ErrorCode> of "0" and SHOULD return an appropriate <ecf:ErrorCode> value as defined in
- 626 court policy.

620

627

633

3.2.1 GetPolicy

- The Filing Assembly MDE MAY obtain a court's machine-readable court policy at any time by invoking the
- 629 GetPolicy operation on the Filing Review MDE with the identifier for the court. The Filing Review MDE
- returns the machine-readable court policy in a synchronous response. The content of the machine-
- readable court policy is described in Section 2.4.2. This step may be omitted if the Filing Assembly MDE
- already has the current court policy.

3.2.2 GetServiceInformation

- The Filing Assembly MDE MAY obtain the Court's service information for all parties in an existing case at
- any time by invoking the GetServiceInformation operation with the appropriate case number on the Court
- 636 Record MDE. The service list returned by the GetServiceInformation operation assists the filer in
- 637 maintaining the filer's service list and is not a substitute for the filer's service list. To provide this
- 638 information, the Court Record MDE MUST have access to the court's registry with all updated information
- about case participants. There MUST be only one such registry per court, though multiple courts MAY
- share the same registry. The Court Record MDE responds synchronously to the Filing Assembly MDE
- with a service list reflecting the most current contact information available to the court, which is necessary
- to complete secondary service, whether electronically or by other means.
- If the court provides a Hub Service MDE, the electronic service information returned from this query
- MUST include the court's Service MDE ID for all case participants who have one.
- A party to a case is always the official target of service. In practice, the system will actually deliver to pro
- se litigants and to attorneys as intermediaries.
- The duty to complete secondary service is upon the filer, and not the court, except when the court is the
- 648 filer.

657

- The GetServiceInformation operation returns a service list current as of the transaction. No assumption
- can be made that the data returned by the operation will remain current for use at any future point in time.

651 3.2.3 GetFeesCalculation

- The Filing Assembly MDE MAY guery for the fees associated with a filing by invoking the MDE's
- 653 GetFeesCalculation operation, with a filing as a parameter, on the Filing Review MDE. The Filing Review
- MDE responds synchronously with the fee calculation and, optionally, a list of the included charges. This
- step may be omitted if there are no fees associated with filings in the court or the calculated fees are
- 656 already known.

3.2.4 ReviewFiling

- The Filing Assembly MDE MUST submit the filing to the court by invoking the ReviewFiling operation on
- the Filing Review MDE. The ReviewFiling operation includes messages for the core filing, including the
- 660 case type-specific and court-specific extensions and the filing payment. The Filing Review MDE
- 661 responds synchronously with a receipt message that includes the filing identifier issued by the court.

662 3.2.5 ServeFiling

- At approximately the same time the Filing Assembly MDE submits the filing to the court, the Filing
- Assembly MDE MAY serve the entire filing, to other parties in the case by invoking the ServeFiling
- operation on the ServiceMDE associated with the service recipient. This operation MUST NOT be used
- to serve parties in a new case or to persons or organizations that have not yet been made party to the
- 667 case. The Legal Service MDE responds synchronously with an acknowledgement that the message will
- be delivered to the service recipient or with an error.
- If the court hosts a hub Service MDE, the Filing Assembly MDE MAY send a message to the hub Service
- MDE's ServeFiling operation. The hub Service MDE MUST then broadcast the message to each of the
- 671 individual Legal Service MDE's ServeFiling operations and respond synchronously with a single
- 672 ServiceResponseMessage to the Filing Assembly MDE, conveying the results of each individual service
- 673 transaction.
- 674 If a court chooses to support electronic service, then each Filing Assembly MDE MUST support service
- operations for the clients for which it provides Filing Assembly functionality.

676 3.2.6 RecordFiling

- 677 If the clerk reviews and accepts the filing, the Filing Review MDE MUST invoke the RecordFiling
- operation on the Court Record MDE. The RecordFiling operation includes information from the
- 679 ReviewFiling operation with any modifications or comments by the clerk. The Court Record MDE
- responds synchronously with an acknowledgement of the request.

3.2.7 NotifyDocketingComplete

- The Court Record MDE MUST invoke the NotifyDocketingComplete operation on the Filing Review MDE
- as a callback message to the RecordFiling operation to indicate whether the filing was accepted or
- rejected by the court record system. If the Court Record MDE rejected the filing, an explanation MUST be
- provided. If the Court Record MDE accepts the filing, the docketing information (e.g. date and time the
- document was entered into the court record, judge assigned, document identifiers and next court event
- 687 scheduled) MUST be provided. The Filing Review MDE responds synchronously with an
- 688 acknowledgement of the callback message.

689 3.2.8 NotifyFilingReviewComplete

- 690 If the clerk rejects the filings or the Filing Review MDE receives the Notify Docketing Complete message,
- the Filing Review MDE MUST invoke the NotifyFilingReviewComplete operation on the Filing Assembly
- MDE as a callback message to the ReviewFiling operation to indicate whether the filing was accepted
- and docketed by the clerk and court record system. The operation MAY return the filed documents or
- links to the documents, but MUST include the [FIPS 180-2] SHA 256 document hash, a condensed
- representation of a document intended to protect document integrity.
- 696 If the filing included a payment, and the filing was accepted by the clerk and court record system, a
- 697 receipt for the payment MUST be included in the operation. The Filing Assembly MDE responds
- 698 synchronously with an acknowledgement of the callback message.

3.2.9 GetFilingList

- 700 The Filing Assembly MDE MAY invoke the GetFilingList query operation on the Filing Review MDE to
- 701 return a list of filings matching several criteria including the filer identifier, the case number and the filed
- date within a certain time range. The Filing Review MDE responds synchronously with a list of matching
- 703 filings and the status of each filing.

704 3.2.10 GetFilingStatus

- The Filing Assembly MDE MAY invoke the GetFilingStatus query operation with the filing Identifier on the
- 706 Filing Review MDE to return the status of the selected filing. The Filing Review MDE responds
- 307 synchronously with the matching filing and the status of the filing.

708 3.2.11 GetCaseList

- 709 The Filing Assembly MDE MAY invoke the GetCaseList guery operation on the Court Record MDE to
- 710 return a list of cases matching several criteria including case number, case participant, or the filed date
- 711 over a specific time range. The Court Record MDE responds synchronously with a list of matching cases.

712 3.2.12 GetCase

- 713 The Filing Assembly MDE MAY invoke the GetCase query operation with a case number on the Court
- 714 Record MDE to return information about the case including the case participants, court docket and
- 715 calendar events. The Filing Assembly MDE may also limit the amount of case detail returned from the
- 716 Court Record MDE by using a set of filters. The Court Record MDE responds synchronously with the
- 717 selected case information.

718 3.2.13 **GetDocument**

- 719 The Filing Assembly MDE MAY invoke the GetDocument query operation, including the case number and
- document number, on the Court Record MDE to retrieve a particular document from a case. The Court
- Record MDE will respond synchronously with the requested document or instructions on how to access it.

722 3.3 Message Business Rules

- 723 Each operation includes one or more messages as parameters. The following business rules apply to the
- 724 content of ECF 4.0 messages:

725 3.3.1 Identifiers

- 726 Identifiers are used to uniquely label people, organizations and things in the ECF 4.0 process. The
- 727 following conventions will be used to produce identifiers.

728 3.3.1.1 Attachment Identifiers

- 729 Attachment identifiers MUST be unique within a message transmission. A convention for assigning
- 730 identifiers to each message and attachment in a message transmission has to be defined in each service
- 731 interaction profile.

732 3.3.1.2 Case Identifiers

- 733 Case identifiers (case numbers) are assigned by the court record system and MUST be unique within a
- 734 court.

735 3.3.1.3 Court Identifiers

- 736 Court identifiers are locally assigned by the court administrator for a region (typically a state, provincial or
- federal court administrator) and MUST be universally unique to a court but not necessarily to a particular
- court house, branch or subunit of a court. Court identifiers MUST conform to following convention:
- 739 < Internet domain of the court administrator>: < unique identifier within the court system>.
- 740 Examples of conformant court identifiers include:
- 741 courts.wa.gov:superior.king
- 742 nmcourts.com:albd.civil

- 743 uscourts.gov:100
- 744 courts.gov.bc.ca:appeal
- 745 These are strictly examples and do not necessarily indicate actual courts.

746 3.3.1.4 Document Identifiers

747 Document identifiers are assigned by the court record system and MUST be unique within a court.

748 3.3.1.5 Filing Identifiers

- 749 Filing identifiers MUST be unique within a court and will be generated by the court in response to a
- 750 ReviewFiling operation.

3.3.1.6 MDE Identifiers

- The address of an MDE MUST be unique within a given communications infrastructure. The convention
- 753 for defining MDE identifiers will be defined in each service interaction profile.

754 3.3.1.7 Filer and Party Identifiers

- Identifiers for filers and parties to a case, both persons and organizations, MUST be unique within a case and will be generated by the court in response to a ReviewFiling operation. The following is a non-
- 757 normative example of an identifier for filer number 100:

758

- 759 <nc:PersonOtherIdentification>
- 761 <nc:IdentificationCategoryText>ECFFilerID</nc:IdentificationCategoryTex
- **762** t>
- 763 </nc:PersonOtherIdentification>

764

- 765 In addition to <nc: PersonOtherIdentification>, other elements that may contain a filer identifier
- 766 include <nc:OrganizationOtherIdentification>, <ecf:FilingPartyID> and
- 767 <ecf:FilingAttorneyID>.
- 768 Attorneys MAY reference the parties they represent with party identifiers. Self-represented litigants MAY
- be represented using both attorney and party elements for the same individual, with a reference from the
- attorney element to the party element. The attorney elements for a self-represented litigant SHOULD
- 771 NOT include a bar number.

772 **3.3.2 Code Lists**

Code Lists are used to constrain the allowable values for certain information in a message. The following normative code lists are normative for all ECF 4.0 implementations. Court-specific code lists are listed in

775 Section 2.4.4.

776

- 777 ECF Code Lists
 - Bankruptcy Case Type
 - <DebtorTypeCode>*
- 780 <EstimatedAssetsValueLevelCode>*

783 NumberOfCreditorsValueLevelCode>* 784 Common Types 785 <FilingStatusCode>* Court Policy Response Message 786 787 <MajorDesignElementNameCode> 788 • <OperationNameCode> 789 Service Receipt Message 790 <ServiceStatusCode>* 791 **NIEM Code Lists** 792 ANSI NIST 793 <FingerPositionCode> 794 JXDM 795 <ChargeNCICCode> 796 <DrivingIncidentHazMatCode> 797 <DrivingJurisdictionAuthorityNCICLSTACode> 798 <IdentificationJurisdictionNCICLISCode> 799 <WarrantExtraditionLimitationCode> 800 **NIEM Core** 801 <DocumentLangageCode> 802 <DriverLicenseCommercialClassCode> 803 <DrivingRestrictionCode> 804 <LanguageCode> 805 <LengthUnitCode> 806 <LocationCountryFIPS10-4Code> 807 <LocationCountyCode> • 808 <LocationStateUSPostalServiceCode> 809 <PersonCitizenshipFIPS10-4Code> 810 <PersonEthnicityCode> 811 <PersonEyeColorCode> 812 <PersonHairColorCode> 813 <PersonRaceCode> 814 <PersonSexCode> 815 <PersonUnionCategoryCode> • 816 <PhysicalFeatureCategoryCode> 817 <VehicleColorPrimaryCode> 818 <VehicleMakeCode> 819 <VehicleModelCode> 820 <VehicleStyleCode>

321 322	• <weightunitcode></weightunitcode>
323 324 325	Code lists defined using [Genericode] 1.0 are indicated with asterisks (*). The remaining code lists are defined in XSD schema definitions.
326	3.3.3 Message-Specific Business Rules
327	The following business rules apply to specific messages:
328	3.3.3.1 CoreFilingMessage
329 330 331 332	A CoreFilingMessage MUST express the name or names of the party or parties on whose behalf a document is filed, and the party whose document is the subject of a responsive document being submitted for filing. If a case refers to a single element using the legal term "In Re," the filer SHOULD use the NIEM <j:caserespondentparty>, not the <j:caseinitiatingparty> element.</j:caseinitiatingparty></j:caserespondentparty>
333 334 335 336 337 338 339	A CoreFilingMessage MAY NOT include documents for transactions such as the payment of a criminal fine. If a CoreFilingMessage includes documents, the message MUST include only one level of connected and supporting documents. If a CoreFilingMessage includes multiple renditions of the same document, the <nc:binarydescriptiontext> element SHOULD be used to determine how to process multiple renditions of the same document. The <ecf:documentmetadata> and <ecf:documentrenditionmetadata> structures MAY be extended to support more sophisticated workflow processes.</ecf:documentrenditionmetadata></ecf:documentmetadata></nc:binarydescriptiontext>
340	3.3.3.2 FilingPaymentMessage
341 342 343 344 345	ECF 4.0 supports multiple particular payment processes. Information about a payment is included in the FilingPaymentMessage including the method of payment of the applicable fees, e.g., electronic funds transfer, credit or debit card, charge to an escrow account held in the court or promise to pay in the future. The payment MAY include a maximum amount for the payment if some latitude is needed to accomplish the filing.
346	3.3.3.3 RecordDocketingMessage
347 348	The court record system SHOULD retain all complete message transmissions, including any message envelopes and headers defined by the service interaction profile, for evidentiary purposes.
349	3.4 Filing the Record on Appeal
350 351 352	This section describes the process for filing and subsequently amending the Record on Appeal (ROA) using ECF 4.0.
353 354 355	 All ROA transactions, either the original filing or subsequent amendments, MUST contain, as the lead document, an Index of Record document that itemizes the content of the record on appeal.
356 357	The documents that comprise the ROA transaction will be identified as supporting documents.
358 359	 The supporting documents that comprise the ROA transaction MAY also have additional attached documents.

ecf-v4.01-spec-errata01-os-complete

 $^{^{\}rm 3}$ There are no set requirements for the structure or content of the Index of Record document

All ROA documents being submitted, including the Index of Record document and each
document within the record, MUST have at least one court-defined document type that indicates
the type of transaction to be performed on the document, and whether the document is being
added to or stricken from the record.

865 866

867

 The Index of Record document and each document within the ROA transaction MAY also have an additional document type or types, which characterize the document for the Court Record MDE.

868 869 870

871

• When a document within the ROA transaction is being stricken from the court record, the document MUST be identified by the unique document identifier, which was provided by the Court Record MDE when the document was initially filed (See section 3.3.1.4).

872 873 874

875

 A hierarchical structure of case lineage elements MUST be used to express the target case's predecessor cases at prior courts. Each predecessor case MAY also have its own predecessor case, as necessary to express the full lineage of an appellate case.⁴

876 877 878

 When the ROA transaction is electronically transferred from one court to another, the target case number in the destination court and the case lineage, which includes the predecessor case number in the sending court, MUST be provided.

880 881 882

879

• If the ROA transaction is a case initiating filing in the destination court, then the FilingCase object MUST be present and the CaseTrackingID MUST be absent.

883 884 885

Each predecessor case identified in the target case's case lineage may include case type-specific
and court-specific extensions. The case type and the case type-specific extensions for each
predecessor case MUST be consistent throughout the case lineage.

887 888

889

890

886

 When a ROA amendment transaction is sent, the Index of Record document MUST reflect the status of the record assuming that the transaction will be accepted. If however the transaction is

⁴ Explanation (non-normative): There is not always a one to one correspondence between a lower court case (i.e. a trial court case) and the target appellate case. A single trial court case could have multiple descendent cases, and a single appellate case can have multiple predecessors. In the situation where an appellate case has multiple predecessor cases, each predecessor case will send a record on appeal to the target court for the appellate case. Each individual record will have an independent index of record. The warning above against sending multiple ROA transactions while a prior transaction is still pending must be regarded in light of the record to which the transaction is intended (or if you prefer, the predecessor case from which it originates). For example, let's say an appellate case has two predecessor cases, case A and case B. If an ROA transaction for the record from case A is pending (awaiting acceptance or rejection), this will not have any potential adverse impact on an ROA transaction from case B. Similarly, if a single lower court case were on appeal in two different appellate cases (say case Y and case Z), then while an ROA transaction targeted to case Y is pending, there is no potential adverse impact to case Z receiving an ROA transaction (assuming of course that case Z does not also have a pending ROA transaction from the same predecessor case).

rejected, there will be ramifications for other pending amendment transactions for the same ROA in the same target case. ⁵

While an ROA transaction is awaiting acceptance or rejection in the destination court, and when

- While an ROA transaction is awaiting acceptance or rejection in the destination court, and when the target case consists of multiple records, courts SHOULD NOT send additional amendment transactions intended for the same record for the same target case.
- Individual documents within the ROA transaction MUST not be individually accepted or rejected.
 All documents within the ROA transaction MUST have the same acceptance or rejection disposition.

_

895

896 897 898

899 900

⁵ While an ROA transaction is awaiting acceptance or rejection in the destination court, courts are cautioned against, but not prohibited from, sending additional amendment transactions for the same record in the same target case, regardless of whether the case contains one or many records.

902	4 ECF 4.0 Schemas
903 904	The Court Filing XSD schemas are implementations of the ECF 4.0 exchange content models (see Appendix B.3 below). They are the only normative representations of ECF 4.0 messages.
905 906 907 908 909	All of the ECF 4.0 XSD schemas are contained in the xsd/ subdirectory of the ECF 4.0 release package (see Appendix A for more information regarding the structure of the release package). The $xsd/directory$ is further subdivided into the $xsd/casetype/$, $xsd/common/$, $xsd/constraint/$, $xsd/message/$, and $xsd/Subset/subdirectories$.
910	4.1 ECF 4.0 Case Type Schemas
911 912 913	The XSD schemas that define extensions specific to certain ECF 4.0 case types are included in the $xsd/casetype/$ directory, as listed below:
914	AppellateCase
915	xsd/casetype/ECF-4.0-AppellateCase.xsd
916	BankruptcyCase
917	xsd/casetype/ECF-4.0-BankruptcyCase.xsd
918	CitationCase
919	xsd/casetype/ECF-4.0-CitationCase.xsd
920	CivilCase
921	xsd/casetype/ECF-4.0-CivilCase.xsd
922	CriminalCase
923	xsd/casetype/ECF-4.0-CriminalCase.xsd
924	DomesticCase
925	xsd/casetype/ECF-4.0-DomesticCase.xsd
926	JuvenileCase
927 928	xsd/casetype/ECF-4.0-JuvenileCase.xsd
929	4.2 ECF 4.0 Common Schemas
930 931 932	The XSD schemas that define the generic elements and types that are common to multiple ECF 4.0 messages and/or case types are located in the $xsd/common/$ folder, as listed below:
933	Applnfo
934	xsd/common/ECF-4.0-AppInfo.xsd
935	CommonTypes
936	xsd/common/ECF-4.0-CommonTypes.xsd
937	DigitalSignature
938	xsd/common/xmldsig-core-schema.xsd
939	Genericode
940	xsd/common/genericode.xsd

941	4.3 ECF 4.0 Constraint and Subset Schemas
942 943 944 945 946 947 948 949	The XSD schemas that define the subset of all NIEM elements and types that are used in ECF 4.0 messages and/or case type extensions are located in the $xsd/Subset/niem/$ folder. As a general data model, NIEM does not define any constraints regarding the minimum and maximum occurrence of elements contained within types. Therefore, in conformance with NIEM, ECF-specific constraints are not included in the schemas within the $xsd/Subset/niem$ folder. The XSD schemas in the $xsd/constraint/niem/$ folder represent the NIEM subset schemas with the ECF-specific constraints applied and are the schemas by which the ECF message and case type schemas incorporate NIEM elements and types.
950	4.4 ECF 4.0 Message Schemas
951 952 953	The XSD schemas defining the messages that support the ECF 4.0 processes are located in the $xsd/messages/$ folder, as listed below:
954	CaseListQueryMessage
955	xsd/message/ECF-4.0-CaseListQueryMessage.xsd
956	CaseListResponseMessage
957	xsd/message/ECF-4.0-CaseListResponseMessage.xsd
958	CaseQueryMessage
959	xsd/message/ECF-4.0-CaseQueryMessage.xsd
960	CaseResponseMessage
961	xsd/message/ECF-4.0-CaseResponseMessage.xsd
962	CoreFilingMessage
963	xsd/message/ECF-4.0-CoreFilingMessage.xsd
964	CourtPolicyQueryMessage
965	xsd/message/ECF-4.0-CourtPolicyQueryMessage.xsd
966	CourtPolicyReponseMessage
967	xsd/message/ECF-4.0-CourtPolicyResponseMessage.xsd
968	DocumentQueryMessage
969	xsd/message/ECF-4.0-DocumentQueryMessage.xsd
970	DocumentResponseMessage
971	xsd/message/ECF-4.0-DocumentResponseMessage.xsd
972	FeesCalculationQueryMessage
973	xsd/message/ECF-4.0-FeesCalculationQueryMessage.xsd
974	FeesCalculationResponseMessage
975	xsd/message/ECF-4.0-FeesCalculationResponseMessage.xsd
976	FilingListQueryMessage
977	xsd/message/ECF-4.0-FilingListQueryMessage.xsd
978	FilingListResponseMessage
979	xsd/message/ECF-4.0-FilingListResponseMessage.xsd
980	FilingStatusQueryMessage
981	xsd/message/ECF-4.0-FilingStatusQueryMessage.xsd
982	FilingStatusResponseMessage

983	xsd/message/ECF-4.0-FilingStatusResponseMessage.xsd
984	MessageReceiptMessage
985	xsd/message/ECF-4.0-MessageReceiptMessage.xsd
986	PaymentMessage
987	xsd/message/ECF-4.0-PaymentMessage.xsd
988	PaymentReceiptMessage
989	xsd/message/ECF-4.0-PaymentReceiptMessage.xsd
990	RecordDocketingCallbackMessage
991	xsd/message/ECF-4.0-RecordDocketingCallbackMessage.xsd
992	RecordDocketingMessage
993	xsd/message/ECF-4.0-RecordDocketingMessage.xsd
994	ReviewFilingCallbackMessage
995	xsd/message/ECF-4.0-ReviewFilingCallbackMessage.xsd
996	ServiceInformationQueryMessage
997	xsd/message/ECF-4.0-ServiceInformationQueryMessage.xsd
998	ServiceInformationResponseMessage
999	xsd/message/ECF-4.0-ServiceInformationResponseMessage.xsd
1000	ServiceReceiptMessage
1001	xsd/message/ECF-4.0-ServiceReceiptMessage.xsd
1002	

5 Service Interaction Profiles

- 1004 An ECF 4.0 service interaction profile defines a transmission system that supports the functional
- 1005 requirements of electronic filing, along with the MDE operations and message structures, and implements
- 1006 certain non-functional requirements. A service interaction profile does not govern the content of
- 1007 messages message content is described in Sections 2 and 3 of this specification. A service interaction
- profile will define how a message gets from the sending MDE to the receiving MDE in a given messaging
- 1009 framework.

1003

1010

1028

1029

1030

1031

1032

1033

1034

1035 1036

1037

1042

1043

1044

1045

1046

1047

5.1 Service Interaction Profile Requirements

- 1011 Each service interaction profile will define standard conventions and configuration details to support
- interoperability between and among ECF 4.0 implementations that support the same service interaction
- 1013 profile. However, compliance with these requirements will not necessarily guarantee interoperability.
- To be compliant with the ECF 4.0 specification, a service interaction profile MUST satisfy the following non-functional requirements:
- 10.1 Transport protocol A service interaction profile MUST define how messages are physically transported from a sending MDE to a receiving MDE. In so doing, a profile may identify factors that restrict the range of environments in which the profile is applicable.
- MDE addressing A service interaction profile MUST include a convention for uniquely addressing each MDE.
- 1021 3. Operation addressing A service interaction profile MUST describe a convention for uniquely
 1022 addressing each MDE operation.
- 4. Request and operation invocation A service interaction profile MUST describe a mechanism for a sending MDE to invoke an operation on the receiving MDE.
- 5. Synchronous mode response A service interaction profile MUST support synchronous operations in which the response to an operation is always returned immediately, typically within a matter of seconds, to the invoking MDE.
 - 6. **Asynchronous mode response** A service interaction profile MUST support asynchronous operations in which the response to an operation may not necessarily be returned immediately to the invoking MDE. Instead, the response may be returned at some later time through a callback from the MDE that received the operations to the invoking MDE. The callback MUST include a reference to the invoking message transmission.
 - 7. **Message/attachment delimiters –** A service interaction profile MUST define how the receiving MDE distinguishes messages from attachments within a message transmission.
 - 8. **Message identifiers** A service interaction profile MUST provide a means for a sending MDE to assign a unique identifier to each message (including any attachments) within a message transmission.
- In addition, there are some non-functional features that a service interaction profile SHOULD provide, including:
- 1040 1. **Message non-repudiation** A service interaction profile SHOULD provide a mechanism so that the receiving MDE is provided with evidence that demonstrates:
 - a. the identity of the sending MDE
 - b. the content of the message(s) transmitted
 - c. the date and time of the message transmission
 - 2. **Message integrity** A service interaction profile SHOULD provide a mechanism so that the receiving MDE is able to determine whether the message(s) transmitted (including any attachments) was (were) modified during the message transmission.

- 1048 3. **Message confidentiality** A service interaction profile SHOULD provide a mechanism, such as encryption, that can be used with a sending MDE to ensure that the message(s) in a transmission (including any attachments) can be processed only by the receiving MDE.
- Message authentication A service interaction profile SHOULD provide a mechanism, such that a
 sending MDE is required to include, to display credentials that demonstrate its identity to the receiving
 MDE in each message transmission.
- Message transmission reliability A service interaction profile SHOULD provide a mechanism, such that a sending MDE is required to include, to guarantee that a message transmission will be delivered to the receiving MDE within a specified period of time, or else the sending MDE will receive notification at the end of that period of time that the message transmission was not deliverable to the receiving MDE.
- Message splitting and assembly A service interaction profile SHOULD provide a mechanism by which a large message and attachments MAY be split into multiple pieces that are transmitted separately by the sending MDE and reassembled into the complete message by the receiving MDE.
 In the HTTP 1.1 protocol, this is called "chunking."
- Transmission auditing A service interaction profile SHOULD provide a mechanism for the MDE to
 receive message transmissions in their entirety (both messaging and "payload" content) for auditing
 purposes.

5.2 Service Interaction Profile Approval and Revision Processes

- The ECF Technical Committee (TC) will recommend certain service interaction profiles for use in implementations of the ECF 4.0 specification. The TC will consider a service interaction profile for recommendation for use in ECF 4.0 implementations provided the profile meets the following requirements:
- 1071 1. The service interaction profile MUST be described in a document in the format of an OASIS specification.
- 1073 2. The service interaction profile specification MUST identify a unique URI to identify the service interaction profile and version.
 - 3. The service interaction profile specification MUST describe the binding of MDE operations to the service interaction profile that satisfies the functional requirements described in Section 3 ("ECF 4.0 Process Model") and Section 4 ("ECF 4.0 Schema") of this specification.
 - 4. The service interaction profile specification MUST demonstrate that the service interaction profile satisfies the non-functional service interaction profile requirements described in Section 5.1 ("Service Interaction Profile Requirements") of this specification.
- The service interaction profile specification MUST include samples that demonstrate how the messaging information and "payload" content are combined into message transmissions. These samples MUST include samples that demonstrate both synchronous and asynchronous mode operations.
- 1085 6. At least one voting member of the ECF TC MUST agree to sponsor the service interaction profile and submit the service interaction profile specification to the TC for review as a candidate for approval as an ECF 4.0 compliant service interaction profile.
- Certifying that a candidate service interaction profile meets certain service interaction profile requirements will necessarily involve some subjectivity since service interaction profile requirements cannot be expressed algebraically, in the manner of XML Schemas. Therefore, it will be up to the TC to assess whether the proposed profile's description is adequate in meeting the requirements of ECF 4.0 before approving the service interaction profile specification as a "Committee Draft" through the OASIS standards approval process.
- From time to time, it may be necessary to revise or update a service interaction profile to bring it into compliance with changes in network and messaging protocols, or to support additional non-functional requirements. Any revision(s) to previously approved service interaction profiles will be considered a new service interaction profile and MUST meet the requirements of a new service interaction profile, including

1066

1075

1076

1077 1078

1079

sponsorship by a voting member of the ECF TC and review and approval by the ECF TC. There will be no guarantees that future versions of a service interaction profile will be backwardly compatible with the current version.

5.3 Supported Service Interaction Profiles

- The following ECF 4.0 service interaction profile specifications are for use in conjunction with implementations of the ECF 4.0 specification:
- Web Services Service Interaction Profile 2.0 Specification This specification defines a transmission system using the specifications described in the Web Services Interoperability (WS-I)
 Basic Profile 1.1, W3C SOAP 1.1 Binding for MTOM 1.0, WS-I Basic Security Profile 1.0 and OASIS WS-Reliable Messaging 1.1.
- Web Services Service Interaction Profile 2.1 Specification This specification defines a
 transmission system using the specifications described in the Web Services Interoperability (WS-I)
 Basic Profile 1.1, W3C SOAP 1.1 Binding for MTOM 1.0 and WS-I Basic Security Profile 1.1 and
 OASIS WS-Reliable Messaging 1.1.
- Portable Media Service Interaction Profile 1.01 Specification This specification defines a transmission system in which the sending MDE stores message transmissions on portable media (e.g., a compact disc), which is then physically transported to the receiving MDE where it is connected for retrieval of the message transmissions. This specification may be needed in the absence of an active network between the sending and receiving MDEs.
- Additional service interaction profiles, or revisions to these service interaction profiles, may be approved by the ECF TC for use in conjunction with implementations of the ECF 4.0 specification according to the process described in Section 5.2 ("Service Interaction Profile Approval and Revision Processes") above.

6 Document Signature Profiles

- 1121 An ECF 4.0 ECF document signature profile defines a mechanism for asserting that a person signed a
- 1122 single electronic or imaged document, which is an attachment to a message transmission. The signing of
- an entire message transmission is described in a service interaction profile and is not supported by a
- 1124 document signature profile.

1120

1125

1141

1142

1148

6.1 Document Signature Profile Requirements

- 1126 Each document signature profile will define standard conventions and configuration details to support
- interoperability in the creation and verification of document signatures between and among ECF 4.0 ECF
- 1128 implementations that support the same document signature profile. However, compliance with these
- requirements will not necessarily guarantee interoperability.
- 1130 Except for the Null Document Signature Profile, to be compliant with the ECF 4.0 specification, a
- 1131 document signature profile MUST satisfy the following non-functional requirements:
- 1. **Signer name assertion** A document signature profile MUST make an assertion regarding the name of the person who signed a document.
- 1134 2. **Signed date assertion** A document signature profile MUST make an assertion regarding the date the person signed a document.
- 1136 3. **Multiple signatures** A document signature profile MUST allow multiple signatures to be associated with the same document.
- 1138 A signature profile SHOULD provide the following non-functional features:
- 1. **Signer and date non-repudiation** A document signature profile SHOULD provide a mechanism so that the receiving MDE is provided with verifiable evidence that demonstrates:
 - a. the unique identity of the person who signed the document
 - b. the date the person signed a document
- Document integrity A document signature profile SHOULD provide a mechanism so that the receiving MDE is able to determine if the document was modified since the person signed the document.
- 1146 3. **Document signature auditing** A document signature profile SHOULD provide a mechanism for the MDE to receive both the document and signatures for auditing purposes.

6.2 Document Signature Profile Approval and Revision Processes

- 1149 The ECF Technical Committee will recommend certain document signature profiles for use in
- implementations of the ECF 4.0 specification. The TC will consider a document signature profile for
- recommendation for use in ECF 4.0 implementations provided the profile meets the following
- 1152 requirements:
- 1. The document signature profile MUST be described in a document in the format of an OASIS specification.
- 1155 2. The document signature profile specification MUST identify a unique URI to identify the document signature profile and version.
- If the document signature is not embedded in the document, the document signature profile
 specification MUST include an XML structure for describing precisely how the document signature is
 represented.
- The document signature profile specification MUST demonstrate that the document signature profile satisfies the non-functional requirements described in Section 6.1 ("Document Signature Profile Requirements") of this specification.

- The document signature profile specification MUST include samples that demonstrate how the document signature information and "payload" content are combined into message transmissions.
- 1165 6. At least one voting member of the ECF TC MUST agree to sponsor the document signature profile and submit the document signature profile specification to the TC for review as a candidate for approval as an ECF 4.0 ECF document signature profile.
- 1168 Certifying that a candidate document signature profile meets certain document signature profile requirements will necessarily involve some subjectivity, since document signature profile requirements cannot be expressed algebraically, in the manner of XML Schemas. Therefore, it will be up to the TC to assess whether the proposed profile's description is adequate to the requirements before approving the profile specification as a Committee Draft through the OASIS standards approval process.
- From time to time, it may be necessary to revise or update a document signature profile to bring it into
- 1174 compliance with changes in authentication and encryption protocols, or to support additional non-
- 1175 functional requirements. Any revision(s) to previously approved document signature profiles will be
- 1176 considered a new document signature profile and MUST meet the requirements of a new document
- signature profile, including sponsorship by a voting member of the ECF TC and review and approval by
- the ECF TC. There will be no guarantees that future versions of document signature profiles will be
- backwardly compatible with the current version.

1180

1191

1192

1193

1194

1195

1196

6.3 Supported Document Signature Profiles

- The following ECF 4.0 ECF document signature profile specifications are candidate Committee Drafts for use in conjunction with implementations of the ECF 4.0 specification:
- Null Document Signature Profile 1.0 Specification This specification defines a default mechanism to describe documents that do not have any associated signatures.
- XML Document Signature Profile 1.0 Specification This specification defines a mechanism for associating a W3C XML Signature with a document.
- Application-Specific Document Signature Profile 1.0 Specification This specification defines a mechanism for embedding an application-specific binary signature with a document. This profile supports the native capabilities in document formats such as Microsoft Word and the Adobe Portable Document Format (PDF) for describing and embedding signatures.
 - Proxy Document Signature Profile 1.0 Specification This specification defines a mechanism for indicating documents that are digitally signed by a court filing infrastructure component on behalf of an authenticated signer.
 - Symmetric Key Document Signature Profile 1.0 Specification This specification defines a mechanism for indicating documents that are digitally signed by a trusted entity on behalf of the signer using a symmetric key known only to the trusted entity.
- Additional document signature profiles, or revisions to these document signatures profiles, may be approved by the ECF TC for use in conjunction with implementation of the ECF 4.0 specification according to the process described in Section 6.2 ("Document Signature Profile Approval and Revision Processes") above.

7 Conformance

1201

An implementation conforms with the Electronic Court Filing Version 4.01 if the implementation meets the requirements in Sections 1-6 including conformance with the XSD schemas and [Genericode] code lists referenced in Section 3 and 4.

Appendix A. (Informative) Release Notes

1206 A.1 Availability

- Online and downloadable versions of this release are available from the locations specified at the top of this document.
- 1209 A.2 Package Structure
- 1210 The ECF 4.0 specification is published as a ZIP archive named ecf-v4.0.zip. Unzipping this archive
- 1211 creates a directory named ecf-4.0/ containing this specification document and a number of
- subdirectories. The files in these subdirectories, linked to the specification document, contain the various
- normative and informational pieces of the 1.0 release. A description of each subdirectory is given below.
- **1214** gc.

1205

- 1215 [Genericode] 1.0 code lists
- 1216 model/
- 1217 ECF 4.0 UML exchange content model diagrams and spreadsheet models; see Appendix B.3 and
- 1218 B4

1223

- 1219 xml/
- 1220 Example instances; see Appendix D
- 1221 xsd
- 1222 XSD schemas; see Section 4

A.3 Recursive Structures

- 1224 Certain components in the [NIEM] version 2.0 schemas allow recursive nesting. For example, a
- 1225 nc: Case may be related to another nc: Case, etc. These are legitimate business data structures. Most
- 1226 real-world applications will limit the depth of recursion in such structures, but XSD schemas are incapable
- of expressing this constraint. Implementers should be aware of this and may wish to set limits on the
- depth of recursive structures in their applications.

1229 A.4 Date and Time Formats

- The date and time elements contained in the messages defined by the ECF 4.0 XSD schemas should be
- formatted according to the documentation in the **[NIEM]** version 2.0. The **[NIEM]** documentation
- 1232 indicates the following:
- Calendar date values should be expressed as "CCYY-MM-DD", with an optional time zone qualifier designated by appending -hh:00, where hh represent the number of hours the local time zone is behind Coordinated Universal Time (UTC).
- Time values should be expressed as "hh:mm:ss.sss", with an optional time zone qualifier designated by appending -hh:00, where hh represent the number of hours the local time zone is behind Coordinated Universal Time (UTC).
- Date and time values should be expressed as "CCYY-MM-DDThh:mm:ss.sss" with an optional time zone designated by appending -hh:00, where hh represent the number of hours the local time zone is behind Coordinated Universal Time (UTC).qualifier.
- 1242 These formats are documented in, but not enforced by, the XSD schema at
- 1243 xsd/constraint/niem/proxy/xsd/2.0/xsd.xsd.

A.5 Known Errata

1244

Known errors in the ECF 4.0 specification will be identified in an errata document available at: http://www.oasis-open.org/committees/legalxml-courtfiling/. 1245

Appendix B. (Informative) ECF 4.0 Development

1248 Approach and Artifacts

1249 This appendix describes the approach used to develop ECF 4.0 and the modeling artifacts.

B.1 Principles

1247

1250

- 1251 The key principles that guided the design of the ECF 4.0 message structures were:
- Interoperability The ECF 4.0 message structures should provide a means for exchanging court filings among all types of court information systems.
- **Completeness** The ECF Filing 4.0 message structures format should provide for all the elements of an electronic filing system.
- **Simple implementation** The design should foster rapid implementation.
- Simple XML and portable structure The core messages in an ECF 4.0 exchange will be formatted as XML documents.
- **Familiarity** The data elements and code values should be meaningful to the legal community and non-expert recipients alike.
- Interdisciplinary and international utility The design should be usable by a broad range of courtrelated applications and should be applicable internationally.

1263 B.2 Approach

- 1264 The ECF 4.0 message schemas were developed as a [NIEM] Information Exchange Package Definition
- 1265 (IEPD). A [NIEM IEPD] is a collection of artifacts that describe the structure and content of a set of data
- that is transmitted for a specific business purpose. It does not specify other interface layers (such as Web
- 1267 services).

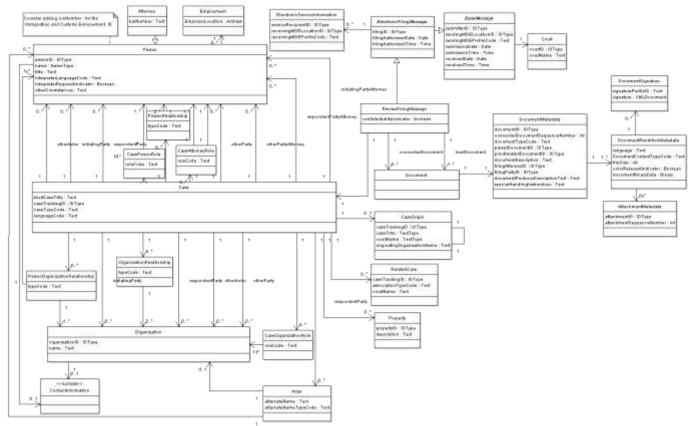
1273

- The NIEM Naming and Design Rules (MNDR) [NIEM NDR] describe best practices for the development
- of NIEM-conformant Information Exchange Packages and documentation. The Design Rules set forth:
- 1270 A methodology for the construction of [NIEM]-conformant exchange documents
- Naming and design rules for the artifacts called for by the methodology
- Guidelines for the customization of [NIEM] schema structures

B.3 ECF 4.0 Exchange Content Models

- 1274 The ECF 4.0 exchange content models describe the information components used in all of the messages defined by ECF 4.0.
- The exchange content models are the result of a detailed analysis of the data requirements to support the
- 1277 ECF 4.0 Process Model (see Section 3). During the modeling process, common items of data were
- identified by a process of normalization to identify aggregates based on functional dependency. Where
- 1279 appropriate, these were generalized so that they could be re-used to support the various messages.
- 1280 The exchange content models are used for the following purposes:
- They facilitate the identification of the reusable components, i.e., the data structures that are common across the ECF 4.0 messages.
- They aid in understanding the information requirements of the total scenario.
- They are the source from which the object classes are derived and documented in the ECF 4.0 schemas (see Section 4).

For example, the ECF 4.0 Review Filing Model diagram is shown below:



The complete set of exchange content models for all the ECF 4.0 components is listed below:

Appellate Filing Model

1290

1295 1296

1297

1298

1299

1300

1301

1302

1303

1304

1305

1306

1307

1308

model/uml/html/AppellateFiling.png

Bankruptcy Filing Model

model/uml/html/BankruptcyFiling.png

Base Message Model

model/uml/html/BaseMessage.png

Civil Filing Model

model/uml/html/CivilFiling.png

Citation Filing Model

model/uml/html/Violation Filing.png

Criminal Filing Model

model/uml/html/CriminalFiling.png

Domestic Filing Model

1309	model/uml/html/DomesticFiling.png
1310	Extended Person Information Model
1311	model/uml/html/ExtendedPersonInformation.png
1312	Get Calculated Fees Query Model
1313	model/uml/html/GetFeesCalculationQuery.png
1314	Get Case List Query Model
1315	model/uml/html/GetCaseListQuery.png
1316	Get Document Query Model
1317	model/uml/html/GetDocumentQuery.png
1318	Get Filing List Query Model
1319	model/uml/html/GetFilingListQuery.png
1320	Get Filing Status Query Model
1321	model/uml/html/GetFilingStatusQuery.png
1322	Get Service Information Query Model
1323	model/uml/html/GetServiceInformationQuery.png
1324	Major Design Elements Model
1325	model/uml/html/MajorDesignElements.png
1326	Juvenile Filing Model
1327	model/uml/html/JuvenileFiling.png
1328	Record Docketing Model
1329	model/uml/html/RecordDocketing.png
1330	Review Filing Model
1331	model/uml/html/ReviewFiling.png
1332	
1333 1334	No specific directions are defined for the associations in these models; they can be navigated in either direction. The specific navigation path for each association is defined when documents are assembled.
1335	B.4 Spreadsheet Models
1336 1337 1338	ECF 4.0 uses spreadsheet models to describe the mapping of objects and attributes to [NIEM] and ECF 4.0 elements. The spreadsheet models use rows to define components. Components are either simple data types or associations. Columns define the metadata associated with each component type.
1339	The ECF 4.0 spreadsheet model is located at model/ECF-4.0-NIEM2-mapping.xls.
1340	

1341 Appendix C. (Informative) MDE Operations

- This appendix details the operations that are provided by each Major Design Element (MDE) and the operations, provided by other MDEs that each MDE "consumes." Implementation of an MDE requires both that the MDE provide certain functionality and that the MDE use particular operations provided by
- 1345 other MDEs.

1354

1346 C.1 Filing Assembly MDE

The Filing Assembly MDE supports the preparation and submission of filed documents to a court for review, and can receive the results of that process. The Filing Assembly MDE also conveys filings to the Legal Service MDE for service on other case participants. The Filing Assembly MDE calls operations in other MDEs and provides a single operation for notifying the submitter that the filing has been reviewed by a court. A Filing Assembly MDE may be provided by a court or by a third party.

1352 C.1.1 Provided Operations

1353 The Filing Assembly MDE provides the following operations to other MDEs:

Operation	Called By	Output	Parameters
NotifyFilingReview Complete	Filing Review MDE	xsd/message/ECF-4.0- MessageReceiptMessag e.xsd: MessageReceiptMessag	xsd/message/ECF-4.0- ReviewFilingCallbackMessage.xsd : ReviewFilingCallbackMessage
		e	xsd/message/ECF-4.0-PaymentMessage.xsd : PaymentMessage

C.1.2 Consumed Operations

1355 The Filing Assembly MDE calls the following operations in other MDEs:

Operation	Provided By	Return Type
GetPolicy	Filing Review MDE	xsd/message/ECF-4.0-CourtPolicyQueryMessage.xsd : CourtPolicyReponseMessage
ReviewFiling	Filing Review MDE	xsd/message/ECF-4.0-MessageReceiptMessage.xsd : MessageReceiptMessage
GetFeesCalculation	Filing Review MDE	xsd/message/ECF-4.0- FeesCalculationResponseMessage.xsd : FeesCalculationResponseMessage
GetFilingStatus	Filing Review MDE	xsd/message/ECF-4.0- FilingStatusResponseMessage.xsd : FilingStatusResponseMessage
GetFilingList	Filing Review MDE	xsd/message/ECF-4.0-FilingListResponseMessage.xsd : FilingListResponseMessage
GetCase	Court Record MDE	xsd/message/ECF-4.0-CaseResponseMessage.xsd : CaseResponseMessage
GetCaseList	Court Record MDE	xsd/message/ECF-4.0-CaseListResponseMessage.xsd : CaseListResponseMessage
GetServiceInformation	Court Record MDE	xsd/message/ECF-4.0- ServiceInformationResponseMessage.xsd : ServiceInformationResponseMessage

GetDocument	Court Record MDE	xsd/message/ECF-4.0-DocumentResponseMessage.xsd: DocumentResponseMessage
ServeFiling	Legal Service MDE	xsd/message/ECF-4.0-ServiceReceiptMessage.xsd : ServiceReceiptMessage

C.2 Filing Review MDE

1356 1357

1358

1359

1360

1361 1362

1363

13641365

1366

The Filing Review MDE receives, presents and manages the filings. The Filing Review MDE receives filings in a standard format and presents those filings to a Clerk for review, where they may be accepted or rejected. The Filing Review MDE transmits data and documents to the Filing Assembly MDE to inform the filer that the filing has been accepted or rejected. The Filing Review MDE transmits data and documents for accepted filings to the Court Record MDE for docketing and recording. While there will generally be one Filing Review MDE per court, there is no physical barrier to having more than one, particularly if a court wants to support different Filing Review MDEs for particular case types.

C.2.1 Provided Operations

The Filing Review MDE provides the following operations to other MDEs:

Operation	Called By	Output	Parameters
ReviewFiling	Filing Assembly MDE	xsd/message/ECF-4.0- MessageReceiptMessag e.xsd:	xsd/message/ECF-4.0-CoreFilingMessage.xsd : CoreFilingMessage
	MIDE	e.xsd : MessageReceiptMessag e	xsd/message/ECF-4.0-PaymentMessage.xsd : PaymentMessage
NotifyDocketingCo mplete	Court Docketing MDE	xsd/message/ECF-4.0- MessageReceiptMessag e.xsd: MessageReceiptMessag e	xsd/message/ECF-4.0- RecordDocketingCallbackMessage.xsd : RecordDocketingCallbackMessage
GetFeesCalculatio n	Filing Assembly MDE	xsd/message/ECF-4.0- FeesCalculationRespon seMessage.xsd: FeesCalculationRespon seMessage	xsd/message/ECF-4.0- FeesCalculationQueryMessage.xsd : FeesCalculationQueryMessage
GetFilingList	Filing Assembly MDE	xsd/message/ECF-4.0- FilingListResponseMess age.xsd: FilingListResponseMess age	xsd/message/ECF-4.0- FilingListQueryMessage.xsd : FilingListQueryMessage
GetFilingStatus	Filing Assembly MDE	xsd/message/ECF-4.0- FilingStatusResponseM essage.xsd: FilingStatusResponseM essage	xsd/message/ECF-4.0- FilingStatusQueryMessage.xsd : FilingStatusQueryMessage
GetPolicy	Filing Assembly MDE	xsd/message/ECF-4.0- CourtPolicyQueryMessa ge.xsd : CourtPolicyReponseMes sage	xsd/message/ECF-4.0- CourtPolicyQueryMessage.xsd : CourtPolicyQueryMessage

C.2.2 Consumed Operations

1367 The Filing Review MDE calls the following operations in other MDEs:

Operation	Provided By	Output
RecordFiling	Court Record MDE	xsd/message/ECF-4.0-MessageReceiptMessage.xsd : MessageReceiptMessage
NotifyFilingReviewComplete	Filing Assembly MDE	xsd/message/ECF-4.0-MessageReceiptMessage.xsd : MessageReceiptMessage

1368 C.3 Court Record MDE

- The Court Record MDE receives the filed documents from the Filing Review MDE and enters them into the official case record of the court. The Court Record MDE notifies the Filing Review MDE that the filing has been filed.
- 1372 **C.3.1 Provided Operations**
- 1373 The Court Record MDE provides the following operations to other MDEs:

Operation	Called By	Output	Parameters
RecordFiling	Filing Review MDE	xsd/message/ECF-4.0- MessageReceiptMessag e.xsd:	xsd/message/ECF-4.0- RecordDocketingMessage.xsd : RecordDocketingMessage
		MessageReceiptMessag e	xsd/message/ECF-4.04.0- CoreFilingMessage.xsd : CoreFilingMessage
GetCase	Filing Assembly MDE	xsd/message/ECF-4.0- CaseResponseMessage .xsd: CaseResponseMessage	xsd/message/ECF-4.0-CaseQueryMessage.xsd : CaseQueryMessage
GetCaseList	Filing Assembly MDE	xsd/message/ECF-4.0- CaseListResponseMess age.xsd: CaseListResponseMess age	xsd/message/ECF-4.0- CaseListQueryMessage.xsd : CaseListQueryMessage
GetServiceInformat ion	Filing Assembly MDE	xsd/message/ECF-4.0- ServiceInformationResp onseMessage.xsd : ServiceInformationResp onseMessage	xsd/message/ECF-4.0- ServiceInformationQueryMessage.xsd : ServiceInformationQueryMessage
GetDocument	Filing Assembly MDE	xsd/message/ECF-4.0- DocumentResponseMes sage.xsd: DocumentResponseMes sage	xsd/message/ECF-4.0- DocumentQueryMessage.xsd : DocumentQueryMessage

1374 C.3.2 Consumed Operations

1375

The Court Record MDE calls the following operations in other MDEs:

Operation	Provided By	Output
NotifyDocketingComplete	Filing Review MDE	xsd/message/ECF-4.0-MessageReceiptMessage.xsd : MessageReceiptMessage

1376 C.4 Legal Service MDE

The Legal Service MDE enables a filer or a court to electronically transmit copies of, or links to, electronically filed documents to other parties who are participating in the case and who are entitled to be

- promptly served with the electronically filed documents. The Filing Assembly MDE transmits data and documents to the Legal Service MDE to inform the case participant that an electronic filing has been
- submitted to the court clerk. The Legal Service MDE transmits a callback message to the Filing
- 1382 Assembly MDE requesting a notification to confirm receipt of the served document.

C.4.1 Provided Operations

1383

1385

1384 The Legal Service MDE provides the following operations to other MDEs:

Operation	Called By	Output	Parameters
ServeFiling	Filing Assembly MDE	xsd/message/ECF-4.0- ServiceReceiptMessage .xsd: ServiceReceiptMessage	xsd/message/ECF-4.0-CoreFilingMessage.xsd : CoreFilingMessage

C.4.2 Consumed Operations

1386 The Legal Service MDE does not call operations in other MDEs

Appendix D. (Informative) Example Instances 1387 Example instances of each ECF 4.0 message are provided in the xml/ subdirectory, as listed below: 1388 1389 1390 FeesCalculationQueryMessage 1391 xml/ECF-4.0-FeesCalculationQueryMessage.xml 1392 FeesCalculationResponseMessage 1393 xml/ECF-4.0-FeesCalculationResponseMessage.xml 1394 CaseListQueryMessage 1395 xml/ECF-4.0-CaseListQueryMessage.xml 1396 CaseListResponseMessage 1397 xml/ECF-4.0-CaseListResponseMessage.xml 1398 CaseQueryMessage 1399 xml/ECF-4.0-CaseQueryMessage.xml 1400 CaseResponseMessage 1401 xml/ECF-4.0-CaseResponseMessage.xml 1402 CoreFilingMessage (Appellate case type) 1403 xml/ECF-4.0-CoreFilingMessage-Appellate.xml 1404 CoreFilingMessage (Criminal case type) 1405 xml/ECF-4.0-CoreFilingMessage-Criminal.xml 1406 CourtPolicyQueryMessage 1407 xml/ECF-4.0-CourtPolicyQueryMessage.xml 1408 CourtPolicyReponseMessage 1409 xml/ECF-4.0-CourtPolicyResponseMessage.xml 1410 **DocumentQueryMessage** 1411 xml/ECF-4.0-DocumentQueryMessage.xml 1412 **DocumentResponseMessage** 1413 xml/ECF-4.0-DocumentResponseMessage.xml 1414 **FilingListQueryMessage** 1415 xml/ECF-4.0-FilingListQueryMessage.xml 1416 FilingListResponseMessage 1417 xml/ECF-4.0-FilingListResponseMessage.xml 1418 FilingPaymentMessage 1419 xml/ECF-4.0-PaymentMessage.xml 1420 **FilingStatusQueryMessage** 1421 xml/ECF-4.0-FilingStatusQueryMessage.xml 1422 FilingStatusResponseMessage 1423 xml/ECF-4.0-FilingStatusResponseMessage.xml 1424 MessageReceiptMessage 1425 xml/ECF-4.0-MessageReceiptMessage.xml 1426 **PaymentReceiptMessage**

1427	xml/ECF-4.0-PaymentReceiptMessage.xml
1428	RecordDocketingCallbackMessage
1429	xml/ECF-4.0-RecordDocketingCallbackMessage.xml
1430	RecordDocketingMessage
1431	xml/ECF-4.0-RecordDocketingMessage.xml
1432	ReviewFilingCallbackMessage
1433	xml/ECF-4.0-ReviewFilingCallbackMessage.xml
1434	ServiceInformationQueryMessage
1435	xml/ECF-4.0-ServiceInformationQueryMessage.xml
1436	ServiceInformationResponseMessage
1437	xml/ECF-4.0-ServiceInformationResponseMessage.xm
1438	ServiceReceiptMessage
1439	xml/ECF-4.0-ServiceReceiptMessage.xml

Appendix E. (Informative) Ongoing Work Items

- 1441 The Electronic Court Filing TC plans to continue to revise and expand this specification through future 1442 versions. Future versions of ECF will:
- 1443 Address filings in administrative tribunals

- 1444 Address primary service (the delivery of documents such as summonses, subpoenas and warrants that establish a court's jurisdiction over a party) 1445
- 1446 Consider how the specifications for filing of documents intended for filing with a court relate to 1447 specifications for filing other documents, e.g., property records, in the offices of elected clerks of 1448 courts
- Incorporate feedback from ECF implementations 1449
- 1450 Support future releases of the [NIEM]
- 1451 Support future [Court Document] specifications and integration optimizations
- 1452 Support non-case related filings into a court clerk's office

Appendix F. (Informative) Acknowledgments

The following court organizations provided lists of data elements required for initiating cases in their case management information systems:

- Administrative Office of United States Courts
 - Bankruptcy, Civil, Criminal
 - Arizona Administrative Office of the Courts
 - Appellate
- Fourth Judicial District Court, Hennepin County, Minneapolis
 - Criminal
- King County Superior Court, Washington
 - o Civil, Criminal
- Missouri Office of State Courts Administrator
 - Citation
- Thirteenth Judicial District, Orange County, Florida (through vendor)
 - Civil, Criminal, Domestic relations, Mental health, Juvenile delinquency/dependency, Probate, Citation
- Utah State Courts

1453

1456 1457

1458

1459

1460 1461

1462

1463

1464

1465

1466

1467 1468

1469 1470

1471 1472

1473

1474

1475

1476

1478 1479

1480

1481

1482

1483

1485

1486

1487

1489

1490 1491

1492

1493 1494

1495

1498

Civil, Criminal

The following individuals were members or voting members of the committee during the development of this specification:

- Rolly Chambers, American Bar Association
 - John Messing, American Bar Association
 - Adam Angione, Courthouse News Service
- Eric Eastman Doxpop, LLC
 - Robert DeFilippis, Associate
 - Chester Ensign, Associate
 - Gary Poindexter, Associate
 - Michael Alexandrou, Judicial Council of Georgia
 - Shawn Artrip, Judicial Council of Georgia,
 - Robbie Diaz, Judicial Council of Georgiar
- Hui Ji, Judicial Council of Georgia
 - Morgan Medders, Judicial Council of Georgia
 - Scott Edson, LA County Information Systems Advisory Body
 - Ali Farahani, LA County Information Systems Advisory Body
- John Ruegg, LA County Information Systems Advisory Body
 - CJ Allen, Maricopa County
 - Robin Gibson, Missouri Office of State Courts Admin
 - James Cabral, MTG Management Consultants, LLC
 - Thomas Clarke, National Center for State Courts
 - Diana Graski, National Center for State Courts
 - Jim Harris, National Center for State Courts
 - Jason Hill, New York State Office of Court Administration, DoT
- Robert O'Brien, Ottawa Courts Administration Service
- George Knecht, PC Intellect, LLC
 - Mark Ladd, Property Records Industry Assn.
- Ron Bowmaster. Utah Administrative Office of the Courts

Appendix G. (Informative) Revision History

Rev	Date	By Whom	What
Wd01	2008-03-17	James Cabral	Initial version
Wd02	2008-08-15	James Cabral	Revision including complete IEPD.
Wd03	2008-08-25	James Cabral	Revisions based on August face to face meeting and initial testing.
Wd04	2008-09-03	James Cabral	Revised guidance on filing record on appeal (Section 3.4)
Wd01	2008-09-20	James Cabral	Committee draft
4.01	2010-03-15	James Cabral	Minor schema and definition changes based on feedback from implementers of the ECF 4.0 specification.
Csd-01	2011-08-08	James Cabral	Revised reference format. Minor schema changes including correction of several constraints. Addition of Section 1.3.5 and revision of Section 2.4.3 based on feedback from implementers.
Csd-02	2011-10-18	James Cabral	Updated UBL reference version 2.1.
Csd-03	2012-02-07	James Cabral	Minor changes to Appendx C (non-normative). Minor additions to the schema. Revision of sections 2.4.1, 2.4.2, 3.1 and 3.3.3.2, based on feedback from implementers.