OASIS 🕅

Key Management Interoperability Protocol Specification Version 1.4

OASIS Standard

22 November 2017

Specification URIs

This version:

http://docs.oasis-open.org/kmip/spec/v1.4/os/kmip-spec-v1.4-os.docx (Authoritative) http://docs.oasis-open.org/kmip/spec/v1.4/os/kmip-spec-v1.4-os.html http://docs.oasis-open.org/kmip/spec/v1.4/os/kmip-spec-v1.4-os.pdf

Previous version:

http://docs.oasis-open.org/kmip/spec/v1.4/cs01/kmip-spec-v1.4-cs01.docx (Authoritative) http://docs.oasis-open.org/kmip/spec/v1.4/cs01/kmip-spec-v1.4-cs01.html http://docs.oasis-open.org/kmip/spec/v1.4/cs01/kmip-spec-v1.4-cs01.pdf

Latest version:

http://docs.oasis-open.org/kmip/spec/v1.4/kmip-spec-v1.4.docx (Authoritative) http://docs.oasis-open.org/kmip/spec/v1.4/kmip-spec-v1.4.html http://docs.oasis-open.org/kmip/spec/v1.4/kmip-spec-v1.4.pdf

Technical Committee:

OASIS Key Management Interoperability Protocol (KMIP) TC

Chairs:

Judith Furlong (Judith.Furlong@dell.com), Dell Tony Cox (tony.cox@cryptsoft.com), Cryptsoft Pty Ltd.

Editor:

Tony Cox (tony.cox@cryptsoft.com), Cryptsoft Pty Ltd.

Related work:

This specification replaces or supersedes:

- Key Management Interoperability Protocol Specification Version 1.0. Edited by Robert Haas and Indra Fitzgerald. 01 October 2010. OASIS Standard. http://docs.oasisopen.org/kmip/spec/v1.0/os/kmip-spec-1.0-os.html.
- Key Management Interoperability Protocol Specification Version 1.1. Edited by Robert Haas and Indra Fitzgerald. 24 January 2013. OASIS Standard. http://docs.oasisopen.org/kmip/spec/v1.1/os/kmip-spec-v1.1-os.html.
- Key Management Interoperability Protocol Specification Version 1.2. Edited by Kiran Thota and Kelley Burgin. 19 May 2015. OASIS Standard. http://docs.oasisopen.org/kmip/spec/v1.2/os/kmip-spec-v1.2-os.html.
- Key Management Interoperability Protocol Specification Version 1.3. Edited by Kiran Thota and Tony Cox. 27 December 2016. OASIS Standard. http://docs.oasisopen.org/kmip/spec/v1.3/os/kmip-spec-v1.3-os.html.

This specification is related to:

 Key Management Interoperability Protocol Profiles Version 1.4. Edited by Tim Hudson and Robert Lockhart. Latest version: http://docs.oasis-open.org/kmip/profiles/v1.4/kmip-profilesv1.4.html.

- Key Management Interoperability Protocol Test Cases Version 1.4. Edited by Tim Hudson and Mark Joseph. Latest version: http://docs.oasis-open.org/kmip/testcases/v1.4/kmiptestcases-v1.4.html.
- *Key Management Interoperability Protocol Usage Guide Version 1.4.* Edited by Judith Furlong. Latest version: http://docs.oasis-open.org/kmip/ug/v1.4/kmip-ug-v1.4.html.

Abstract:

This document is intended for developers and architects who wish to design systems and applications that interoperate using the Key Management Interoperability Protocol Specification.

Status:

This document was last revised or approved by the Members of OASIS on the above date. The level of approval is also listed above. Check the "Latest version" location noted above for possible later revisions of this document. Any other numbered Versions and other technical work produced by the Technical Committee (TC) are listed at https://www.oasis-open.org/committees/tc_home.php?wg_abbrev=kmip#technical.

TC members should send comments on this specification to the TC's email list. Others should send comments to the TC's public comment list, after subscribing to it by following the instructions at the "Send A Comment" button on the TC's web page at https://www.oasis-open.org/committees/kmip/.

This OASIS Standard is provided under the RF on RAND Terms Mode of the OASIS IPR Policy, the mode chosen when the Technical Committee was established. For information on whether any patents have been disclosed that may be essential to implementing this specification, and any offers of patent licensing terms, please refer to the Intellectual Property Rights section of the TC's web page (https://www.oasis-open.org/committees/kmip/ipr.php).

Note that any machine-readable content (Computer Language Definitions) declared Normative for this Work Product is provided in separate plain text files. In the event of a discrepancy between any such plain text file and display content in the Work Product's prose narrative document(s), the content in the separate plain text file prevails.

Citation format:

When referencing this specification the following citation format should be used:

[kmip-spec-v1.4]

Key Management Interoperability Protocol Specification Version 1.4. Edited by Tony Cox. 22 November 2017. OASIS Standard. http://docs.oasis-open.org/kmip/spec/v1.4/os/kmip-spec-v1.4os.html. Latest version: http://docs.oasis-open.org/kmip/spec/v1.4/kmip-spec-v1.4.html.

Notices

Copyright © OASIS Open 2017. All Rights Reserved.

All capitalized terms in the following text have the meanings assigned to them in the OASIS Intellectual Property Rights Policy (the "OASIS IPR Policy"). The full Policy may be found at the OASIS website.

This document and translations of it may be copied and furnished to others, and derivative works that comment on or otherwise explain it or assist in its implementation may be prepared, copied, published, and distributed, in whole or in part, without restriction of any kind, provided that the above copyright notice and this section are included on all such copies and derivative works. However, this document itself may not be modified in any way, including by removing the copyright notice or references to OASIS, except as needed for the purpose of developing any document or deliverable produced by an OASIS Technical Committee (in which case the rules applicable to copyrights, as set forth in the OASIS IPR Policy, must be followed) or as required to translate it into languages other than English.

The limited permissions granted above are perpetual and will not be revoked by OASIS or its successors or assigns.

This document and the information contained herein is provided on an "AS IS" basis and OASIS DISCLAIMS ALL WARRANTIES, EXPRESS OR IMPLIED, INCLUDING BUT NOT LIMITED TO ANY WARRANTY THAT THE USE OF THE INFORMATION HEREIN WILL NOT INFRINGE ANY OWNERSHIP RIGHTS OR ANY IMPLIED WARRANTIES OF MERCHANTABILITY OR FITNESS FOR A PARTICULAR PURPOSE.

OASIS requests that any OASIS Party or any other party that believes it has patent claims that would necessarily be infringed by implementations of this OASIS Committee Specification or OASIS Standard, to notify OASIS TC Administrator and provide an indication of its willingness to grant patent licenses to such patent claims in a manner consistent with the IPR Mode of the OASIS Technical Committee that produced this specification.

OASIS invites any party to contact the OASIS TC Administrator if it is aware of a claim of ownership of any patent claims that would necessarily be infringed by implementations of this specification by a patent holder that is not willing to provide a license to such patent claims in a manner consistent with the IPR Mode of the OASIS Technical Committee that produced this specification. OASIS may include such claims on its website, but disclaims any obligation to do so.

OASIS takes no position regarding the validity or scope of any intellectual property or other rights that might be claimed to pertain to the implementation or use of the technology described in this document or the extent to which any license under such rights might or might not be available; neither does it represent that it has made any effort to identify any such rights. Information on OASIS' procedures with respect to rights in any document or deliverable produced by an OASIS Technical Committee can be found on the OASIS website. Copies of claims of rights made available for publication and any assurances of licenses to be made available, or the result of an attempt made to obtain a general license or permission for the use of such proprietary rights by implementers or users of this OASIS Committee Specification or OASIS Standard, can be obtained from the OASIS TC Administrator. OASIS makes no representation that any information or list of intellectual property rights will at any time be complete, or that any claims in such list are, in fact, Essential Claims.

The name "OASIS" is a trademark of OASIS, the owner and developer of this specification, and should be used only to refer to the organization and its official outputs. OASIS welcomes reference to, and implementation and use of, specifications, while reserving the right to enforce its marks against misleading uses. Please see https://www.oasis-open.org/policies-guidelines/trademark for above guidance.

Table of Contents

1	Introduction	11
	1.0 IPR Policy	11
	1.1 Terminology	11
	1.2 Normative References	14
	1.3 Non-Normative References	17
2	Objects	19
	2.1 Base Objects	19
	2.1.1 Attribute	19
	2.1.2 Credential	20
	2.1.3 Key Block	21
	2.1.4 Key Value	22
	2.1.5 Key Wrapping Data	23
	2.1.6 Key Wrapping Specification	
	2.1.7 Transparent Key Structures	
	2.1.7.1 Transparent Symmetric Key	
	2.1.7.2 Transparent DSA Private Key	
	2.1.7.3 Transparent DSA Public Key	28
	2.1.7.4 Transparent RSA Private Key	28
	2.1.7.5 Transparent RSA Public Key	
	2.1.7.6 Transparent DH Private Key	
	2.1.7.7 Transparent DH Public Key	
	2.1.7.8 Transparent ECDSA Private Key	
	2.1.7.9 Transparent ECDSA Public Key	
	2.1.7.10 Transparent ECDH Private Key	
	2.1.7.11 Transparent ECDH Public Key	
	2.1.7.12 Transparent ECMQV Private Key 2.1.7.13 Transparent ECMQV Public Key	
	2.1.7.13 Transparent ECIVIQV Public Key	
	2.1.7.14 Transparent EC Public Key	
	2.1.8 Template-Attribute Structures	
	2.1.9 Extension Information	
	2.1.10 Data	-
	2.1.10 Data	
	2.1.12 Signature Data	
	-	
	2.1.13 MAC Data	
	2.1.14 Nonce	
	2.1.15 Correlation Value	
	2.1.16 Init Indicator	
	2.1.17 Final Indicator	
	2.1.18 RNG Parameters	
	2.1.19 Profile Information	
	2.1.20 Validation Information	
	2.1.21 Capability Information	
	2.1.22 Authenticated Encryption Additional Data	37

	2.1.23 Authenticated Encryption Tag		
	2.2 Managed Objects		
	2.2.1 Certificate		
	2.2.2 Symmetric Key		
	2.2.3 Public Key		
	2.2.4 Private Key		
	2.2.5 Split Key		
	2.2.6 Template	40	
	2.2.7 Secret Data		
	2.2.8 Opaque Object		
	2.2.9 PGP Key	41	
3	Attributes		
	3.1 Unique Identifier		
	3.2 Name	44	
	3.3 Object Type		
	3.4 Cryptographic Algorithm	45	
	3.5 Cryptographic Length	45	
	3.6 Cryptographic Parameters	46	
	3.7 Cryptographic Domain Parameters		
	3.8 Certificate Type	49	
	3.9 Certificate Length	50	
	3.10 X.509 Certificate Identifier	50	
	3.11 X.509 Certificate Subject		
	3.12 X.509 Certificate Issuer	52	
	3.13 Certificate Identifier		
	3.14 Certificate Subject	53	
	3.15 Certificate Issuer		
	3.16 Digital Signature Algorithm		
	3.17 Digest	55	
	3.18 Operation Policy Name		
	3.18.1 Operations outside of operation policy control	57	
	3.18.2 Default Operation Policy	57	
	3.18.2.1 Default Operation Policy for Secret Objects		
	3.18.2.2 Default Operation Policy for Certificates and Public Key Objects		
	3.18.2.3 Default Operation Policy for Template Objects		
	3.19 Cryptographic Usage Mask		
	3.20 Lease Time		
	3.21 Usage Limits		
	3.22 State		
	3.23 Initial Date		
	3.24 Activation Date		
	3.25 Process Start Date		
	3.26 Protect Stop Date		
	3.27 Deactivation Date		
	3.28 Destroy Date		
	3.29 Compromise Occurrence Date		
km	mip-spec-v1.4-os 22	November 2017	

	3.30 Compromise Date	69
	3.31 Revocation Reason	70
	3.32 Archive Date	70
	3.33 Object Group	71
	3.34 Fresh	71
	3.35 Link	72
	3.36 Application Specific Information	73
	3.37 Contact Information	74
	3.38 Last Change Date	74
	3.39 Custom Attribute	75
	3.40 Alternative Name	76
	3.41 Key Value Present	76
	3.42 Key Value Location	77
	3.43 Original Creation Date	77
	3.44 Random Number Generator	78
	3.45 PKCS#12 Friendly Name	79
	3.46 Description	79
	3.47 Comment	80
	3.48 Sensitive	80
	3.49 Always Sensitive	81
	3.50 Extractable	81
	3.51 Never Extractable	82
4	Client-to-Server Operations	83
	4.1 Create	84
	4.2 Create Key Pair	85
	4.3 Register	88
	4.4 Re-key	90
	4.5 Re-key Key Pair	92
	4.6 Derive Key	96
	4.7 Certify	99
	4.8 Re-certify	. 100
	4.9 Locate	. 102
	4.10 Check	. 104
	4.11 Get	. 106
	4.12 Get Attributes	. 107
	4.13 Get Attribute List	. 108
	4.14 Add Attribute	. 108
	4.15 Modify Attribute	. 109
	4.16 Delete Attribute	. 109
	4.17 Obtain Lease	. 110
	4.18 Get Usage Allocation	. 111
	4.19 Activate	. 112
	4.20 Revoke	. 112
	4.21 Destroy	. 113
	4.22 Archive	. 113

	4.23 Recover	. 114
	4.24 Validate	.114
	4.25 Query	. 115
	4.26 Discover Versions	. 117
	4.27 Cancel	. 118
	4.28 Poll	. 119
	4.29 Encrypt	. 119
	4.30 Decrypt	. 121
	4.31 Sign	. 123
	4.32 Signature Verify	. 125
	4.33 MAC	. 127
	4.34 MAC Verify	. 129
	4.35 RNG Retrieve	. 130
	4.36 RNG Seed	. 130
	4.37 Hash	. 131
	4.38 Create Split Key	. 132
	4.39 Join Split Key	. 133
	4.40 Export	
	4.41 Import	.134
5	Server-to-Client Operations	
	5.1 Notify	
	5.2 Put	. 136
	5.3 Query	. 137
6	Message Contents	. 141
	6.1 Protocol Version	. 141
	6.2 Operation	. 141
	6.3 Maximum Response Size	
	6.4 Unique Batch Item ID	
	6.5 Time Stamp	
	6.6 Authentication	
	6.7 Asynchronous Indicator	. 142
	6.8 Asynchronous Correlation Value	
	6.9 Result Status	
	6.10 Result Reason	
	6.11 Result Message	
	6.12 Batch Order Option	
	6.13 Batch Error Continuation Option	
	6.14 Batch Count	
	6.15 Batch Item	
	6.16 Message Extension	
	6.17 Attestation Capable Indicator	
	6.18 Client Correlation Value	
	6.19 Server Correlation Value	
7	Message Format	
	7.1 Message Structure	

	7.2 Operations	147
8	Authentication	150
9	Message Encoding	151
	9.1 TTLV Encoding	151
	9.1.1 TTLV Encoding Fields	151
	9.1.1.1 Item Tag	
	9.1.1.2 Item Type	
	9.1.1.3 Item Length	
	9.1.1.4 Item Value	.152
	9.1.2 Examples	
	9.1.3 Defined Values	154
	9.1.3.1 Tags	.154
	9.1.3.2 Enumerations	.162
	9.1.3.2.1 Credential Type Enumeration	.162
	9.1.3.2.2 Key Compression Type Enumeration	.163
	9.1.3.2.3 Key Format Type Enumeration	.163
	9.1.3.2.4 Wrapping Method Enumeration	.164
	9.1.3.2.5 Recommended Curve Enumeration	.164
	9.1.3.2.6 Certificate Type Enumeration	.166
	9.1.3.2.7 Digital Signature Algorithm Enumeration	.167
	9.1.3.2.8 Split Key Method Enumeration	.168
	9.1.3.2.9 Secret Data Type Enumeration	.168
	9.1.3.2.10 Opaque Data Type Enumeration	.168
	9.1.3.2.11 Name Type Enumeration	.168
	9.1.3.2.12 Object Type Enumeration	.169
	9.1.3.2.13 Cryptographic Algorithm Enumeration	.170
	9.1.3.2.14 Block Cipher Mode Enumeration	.171
	9.1.3.2.15 Padding Method Enumeration	.172
	9.1.3.2.16 Hashing Algorithm Enumeration	
	9.1.3.2.17 Key Role Type Enumeration	
	9.1.3.2.18 State Enumeration	
	9.1.3.2.19 Revocation Reason Code Enumeration	
	9.1.3.2.20 Link Type Enumeration	
	9.1.3.2.21 Derivation Method Enumeration	
	9.1.3.2.22 Certificate Request Type Enumeration	
	9.1.3.2.23 Validity Indicator Enumeration	
	9.1.3.2.24 Query Function Enumeration	
	9.1.3.2.25 Cancellation Result Enumeration	
	9.1.3.2.26 Put Function Enumeration	
	9.1.3.2.27 Operation Enumeration	
	9.1.3.2.28 Result Status Enumeration	
	9.1.3.2.29 Result Reason Enumeration	
	9.1.3.2.30 Batch Error Continuation Option Enumeration	
	9.1.3.2.31 Usage Limits Unit Enumeration	
	9.1.3.2.32 Encoding Option Enumeration	
	9.1.3.2.33 Object Group Member Enumeration	
	9.1.3.2.34 Alternative Name Type Enumeration 9.1.3.2.35 Key Value Location Type Enumeration	
	9.1.3.2.36 Attestation Type Enumeration	
		. 102

9.1.3.2.37 RNG Algorithm Enumeration	182
9.1.3.2.38 DRBG Algorithm Enumeration	
9.1.3.2.39 FIPS186 Variation Enumeration	
9.1.3.2.40 Validation Authority Type Enumeration	183
9.1.3.2.41 Validation Type Enumeration	
9.1.3.2.42 Profile Name Enumeration	
9.1.3.2.43 Unwrap Mode Enumeration	
9.1.3.2.44 Destroy Action Enumeration	
9.1.3.2.45 Shredding Algorithm Enumeration	
9.1.3.2.46 RNG Mode Enumeration	
9.1.3.2.47 Client Registration Method Enumeration	
9.1.3.2.48 Key Wrap Type Enumeration 9.1.3.2.49 Mask Generator Enumeration	
9.1.3.2.49 Mask Generator Enumeration	
9.1.3.3 Dit Masks	
9.1.3.3.2 Storage Status Mask	
10 Transport	
11 Error Handling	
11.1 General	
11.2 Create	
11.3 Create Key Pair	
•	
11.4 Register	
11.5 Re-key	
11.6 Re-key Key Pair	
11.7 Derive Key	
11.8 Certify	
11.9 Re-certify	
11.10 Locate	
11.11 Check	
11.12 Get	
11.13 Get Attributes	
11.14 Get Attribute List	
11.15 Add Attribute	
11.16 Modify Attribute	
11.17 Delete Attribute	
11.18 Obtain Lease	
11.19 Get Usage Allocation	
11.20 Activate	
11.21 Revoke	
11.22 Destroy	
11.23 Archive	
11.24 Recover	
11.25 Validate	
11.26 Query	
11.27 Discover Versions	
11.28 Cancel	
11.29 Poll	
	22 November 2017

11.31 Decrypt. 200 11.32 Sign 210 11.33 Signature Verify 210 11.33 Signature Verify 211 11.34 MAC 211 11.35 MAC Verify 211 11.36 RNG Retrieve 211 11.37 RNG Seed 211 11.38 HASH 211 11.39 Create Split Key 211 11.40 Join Split Key 212 11.41 Export 214 11.42 Import 214 11.43 Batch Items 215 11.43 Batch Items 216 11.43 Batch Items 217 12.1 KMIP Server and Client Implementation Conformance 217 12.2 KMIP Client Implementation Conformance 217 12.2 KMIP Client Implementation Conformance 216 Appendix A. Acknowledgments 216 Appendix B. Attribute Cross-Reference 217 Appendix C. Tag Cross-Reference 227 Appendix D. Operations and Object Cross-Reference	11.30 Encrypt		
11.33 Signature Verify21011.34 MAC21111.35 MAC Verify21111.35 MAC Verify21111.36 RNG Retrieve21111.37 RNG Seed21111.38 HASH21211.39 Create Split Key21211.40 Join Split Key21311.41 Export21411.42 Import21511.43 Batch Items21612 KMIP Server and Client Implementation Conformance21712.1 KMIP Server Implementation Conformance21712.2 KMIP Client Implementation Conformance21712.4 KMIP Server Implementation Conformance21621.5 KMIP Client Implementation Conformance21721.6 KMIP Server Implementation Conformance21621.7 Appendix A. Acknowledgments216Appendix D. Operations and Object Cross-Reference227Appendix E. Acronyms226Appendix E. Acronyms226Appendix F. List of Figures and Tables236	11.31 Decrypt		
11.34 MAC2111.35 MAC Verify.2111.35 MAC Verify.2111.36 RNG Retrieve2111.37 RNG Seed2111.38 HASH21211.39 Create Split Key.21211.40 Join Split Key21311.41 Export.21411.42 Import.21411.43 Batch Items21512 KMIP Server and Client Implementation Conformance21712.1 KMIP Server Implementation Conformance21712.2 KMIP Client Implementation Conformance217Appendix A. Acknowledgments216Appendix B. Attribute Cross-Reference217Appendix C. Tag Cross-Reference227Appendix D. Operations and Object Cross-Reference227Appendix E. Acronyms226Appendix F. List of Figures and Tables236	11.32 Sign		210
11.35 MAC Verify.2111.36 RNG Retrieve2111.37 RNG Seed2111.37 RNG Seed2111.38 HASH21211.39 Create Split Key21211.40 Join Split Key21311.41 Export21411.42 Import21411.43 Batch Items21512 KMIP Server and Client Implementation Conformance21712.1 KMIP Server Implementation Conformance21712.2 KMIP Client Implementation Conformance21712.2 KMIP Client Implementation Conformance217Appendix A. Acknowledgments216Appendix B. Attribute Cross-Reference226Appendix D. Operations and Object Cross-Reference227Appendix E. Acronyms226Appendix F. List of Figures and Tables233	11.33 Signature	Verify	210
11.36 RNG Retrieve2111.37 RNG Seed2111.38 HASH2111.39 Create Split Key2111.40 Join Split Key2111.41 Export21411.42 Import21411.43 Batch Items21512 KMIP Server and Client Implementation Conformance21712.1 KMIP Server Implementation Conformance21712.2 KMIP Client Implementation Conformance21712.2 KMIP Client Implementation Conformance216Appendix A. Acknowledgments216Appendix B. Attribute Cross-Reference226Appendix D. Operations and Object Cross-Reference227Appendix E. Acronyms226Appendix F. List of Figures and Tables235	11.34 MAC		211
11.37 RNG Seed21711.38 HASH21211.39 Create Split Key21211.40 Join Split Key21311.41 Export21411.42 Import21411.43 Batch Items21512 KMIP Server and Client Implementation Conformance21712.1 KMIP Server Implementation Conformance21712.2 KMIP Client Implementation Conformance21712.3 KMIP Client Implementation Conformance21712.4 KMIP Server Implementation Conformance21712.5 KMIP Client Implementation Conformance21712.6 KMIP Client Implementation Conformance21712.7 KMIP Client Implementation Conformance217Appendix A. Acknowledgments218Appendix B. Attribute Cross-Reference219Appendix D. Operations and Object Cross-Reference227Appendix E. Acronyms228Appendix F. List of Figures and Tables235	11.35 MAC Verif	fy	211
11.38 HASH21211.39 Create Split Key21211.40 Join Split Key21311.41 Export21411.42 Import21511.43 Batch Items21612 KMIP Server and Client Implementation Conformance21712.1 KMIP Server Implementation Conformance21712.2 KMIP Client Implementation Conformance21712.3 KMIP Client Implementation Conformance21712.4 KMIP Client Implementation Conformance21712.5 KMIP Client Implementation Conformance21712.6 KMIP Client Implementation Conformance217Appendix A. Acknowledgments218Appendix B. Attribute Cross-Reference219Appendix C. Tag Cross-Reference227Appendix D. Operations and Object Cross-Reference227Appendix E. Acronyms228Appendix F. List of Figures and Tables233	11.36 RNG Retri	ieve	211
11.39 Create Split Key21211.40 Join Split Key21311.41 Export21411.42 Import21511.43 Batch Items21512 KMIP Server and Client Implementation Conformance21712.1 KMIP Server Implementation Conformance21712.2 KMIP Client Implementation Conformance21712.2 KMIP Client Implementation Conformance21712.2 KMIP Client Implementation Conformance217Appendix A. Acknowledgments218Appendix B. Attribute Cross-Reference216Appendix C. Tag Cross-Reference227Appendix D. Operations and Object Cross-Reference227Appendix E. Acronyms228Appendix F. List of Figures and Tables230	11.37 RNG Seed	d	211
11.40 Join Split Key21311.41 Export21411.42 Import21511.43 Batch Items21612 KMIP Server and Client Implementation Conformance21712.1 KMIP Server Implementation Conformance21712.2 KMIP Client Implementation Conformance21712.2 KMIP Client Implementation Conformance217Appendix A. Acknowledgments218Appendix B. Attribute Cross-Reference219Appendix C. Tag Cross-Reference227Appendix D. Operations and Object Cross-Reference227Appendix E. Acronyms228Appendix F. List of Figures and Tables233	11.38 HASH		212
11.41 Export.21411.42 Import.21511.43 Batch Items.21512 KMIP Server and Client Implementation Conformance21712.1 KMIP Server Implementation Conformance21712.2 KMIP Client Implementation Conformance21712.2 KMIP Client Implementation Conformance217Appendix A. Acknowledgments218Appendix B. Attribute Cross-Reference219Appendix C. Tag Cross-Reference227Appendix D. Operations and Object Cross-Reference227Appendix E. Acronyms228Appendix F. List of Figures and Tables233	11.39 Create Sp	lit Key	212
11.42 Import.21811.43 Batch Items21812KMIP Server and Client Implementation Conformance21712.1 KMIP Server Implementation Conformance21712.2 KMIP Client Implementation Conformance21712.2 KMIP Client Implementation Conformance217Appendix A. Acknowledgments218Appendix B. Attribute Cross-Reference219Appendix C. Tag Cross-Reference227Appendix D. Operations and Object Cross-Reference227Appendix E. Acronyms228Appendix F. List of Figures and Tables233	11.40 Join Split I	Key	
11.43 Batch Items21512KMIP Server and Client Implementation Conformance21712.1 KMIP Server Implementation Conformance21712.2 KMIP Client Implementation Conformance217Appendix A. Acknowledgments218Appendix B. Attribute Cross-Reference216Appendix C. Tag Cross-Reference227Appendix D. Operations and Object Cross-Reference227Appendix E. Acronyms228Appendix F. List of Figures and Tables235	11.41 Export		214
12 KMIP Server and Client Implementation Conformance 217 12.1 KMIP Server Implementation Conformance 217 12.2 KMIP Client Implementation Conformance 217 Appendix A. Acknowledgments 218 Appendix B. Attribute Cross-Reference 219 Appendix C. Tag Cross-Reference 227 Appendix D. Operations and Object Cross-Reference 227 Appendix E. Acronyms 228 Appendix F. List of Figures and Tables 233	11.42 Import		215
12.1 KMIP Server Implementation Conformance21712.2 KMIP Client Implementation Conformance217Appendix A. Acknowledgments218Appendix B. Attribute Cross-Reference218Appendix C. Tag Cross-Reference218Appendix D. Operations and Object Cross-Reference227Appendix E. Acronyms228Appendix F. List of Figures and Tables235	11.43 Batch Item	ns	215
12.2 KMIP Client Implementation Conformance 217 Appendix A. Acknowledgments 218 Appendix B. Attribute Cross-Reference 219 Appendix C. Tag Cross-Reference 227 Appendix D. Operations and Object Cross-Reference 227 Appendix E. Acronyms 228 Appendix F. List of Figures and Tables 233	12 KMIP Server a	and Client Implementation Conformance	217
Appendix A. Acknowledgments 218 Appendix B. Attribute Cross-Reference 219 Appendix C. Tag Cross-Reference 227 Appendix D. Operations and Object Cross-Reference 227 Appendix E. Acronyms 228 Appendix F. List of Figures and Tables 233	12.1 KMIP Serve	er Implementation Conformance	217
Appendix B. Attribute Cross-Reference 219 Appendix C. Tag Cross-Reference 227 Appendix D. Operations and Object Cross-Reference 227 Appendix E. Acronyms 229 Appendix F. List of Figures and Tables 230	12.2 KMIP Client	t Implementation Conformance	217
Appendix C. Tag Cross-Reference 222 Appendix D. Operations and Object Cross-Reference 221 Appendix E. Acronyms 222 Appendix F. List of Figures and Tables 232	Appendix A. Ackno	wledgments	218
Appendix D. Operations and Object Cross-Reference 227 Appendix E. Acronyms 229 Appendix F. List of Figures and Tables 233	Appendix B. Attribu	ite Cross-Reference	219
Appendix D. Operations and Object Cross-Reference 227 Appendix E. Acronyms 229 Appendix F. List of Figures and Tables 233	Appendix C. Tag C	ross-Reference	221
Appendix F. List of Figures and Tables233			
	Appendix E. Acrony	yms	229
Appendix G. Revision History 242	Appendix F. List of	Figures and Tables	233
	Appendix G. Revisi	ion History	242

1 Introduction

This document is intended as a specification of the protocol used for the communication between clients and servers to perform certain management operations on objects stored and maintained by a key management system. These objects are referred to as Managed Objects in this specification. They include symmetric and asymmetric cryptographic keys, digital certificates, and templates used to simplify the creation of objects and control their use. Managed Objects are management system, obtain objects from the system, destroy objects from the system, and search for objects maintained by the system. Managed Objects also have associated attributes, which are named values stored by the key management system and are obtained from the system via operations. Certain attributes are added, modified, or deleted by operations.

The protocol specified in this document includes several certificate-related functions for which there are a number of existing protocols – namely Validate (e.g., SCVP or XKMS), Certify (e.g., CMP **[RFC4210]**, CMC **[RFC5272][RFC6402]**, SCEP) and Re-certify (e.g., CMP **[RFC4210]**, CMC **[RFC5272][RFC6402]**, SCEP). The protocol does not attempt to define a comprehensive certificate management protocol, such as would be needed for a certification authority. However, it does include functions that are needed to allow a key server to provide a proxy for certificate management functions.

In addition to the normative definitions for managed objects, operations and attributes, this specification also includes normative definitions for the following aspects of the protocol:

- The expected behavior of the server and client as a result of operations,
- Message contents and formats,
- Message encoding (including enumerations), and
- Error handling.

This specification is complemented by several other documents. The KMIP Usage Guide**[KMIP-UG]** provides illustrative information on using the protocol. The KMIP Profiles Specification **[KMIP-Prof]** provides a selected set of base level conformance profiles and authentication suites; additional KMIP Profiles define specific sets of KMIP functionality for conformance purposes. The KMIP Test Specification **[KMIP-TC]** provides samples of protocol messages corresponding to a set of defined test cases.

This specification defines the KMIP protocol version major 1 and minor 2 (see 6.1).

1.0 IPR Policy

This OASIS Standard is provided under the RF on RAND Terms Mode of the OASIS IPR Policy, the mode chosen when the Technical Committee was established.

For information on whether any patents have been disclosed that may be essential to implementing this specification, and any offers of patent licensing terms, please refer to the Intellectual Property Rights section of the TC's web page (https://www.oasis-open.org/committees/kmip/ipr.php).

1.1 Terminology

The key words "MUST", "MUST NOT", "REQUIRED", "SHALL", "SHALL NOT", "SHOULD", "SHOULD NOT", "RECOMMENDED", "MAY", and "OPTIONAL" in this document are to be interpreted as described in [RFC2119].

For acronyms used in this document, see Appendix E. For definitions not found in this document, see **[SP800-57-1]**.

Term	Definition
Archive	To place information not accessed frequently into long-term storage.

Term	Definition
Asymmetric key pair (key pair)	A public key and its corresponding private key; a key pair is used with a public key algorithm.
Authentication	A process that establishes the origin of information, or determines an entity's identity.
Authentication code	A cryptographic checksum based on a security function.
Authorization	Access privileges that are granted to an entity; conveying an "official" sanction to perform a security function or activity.
Certificate length	The length (in bytes) of an X.509 public key certificate.
Certification authority	The entity in a Public Key Infrastructure (PKI) that is responsible for issuing certificates, and exacting compliance to a PKI policy.
Ciphertext	Data in its encrypted form.
Compromise	The unauthorized disclosure, modification, substitution or use of sensitive data (e.g., keying material and other security-related information).
Confidentiality	The property that sensitive information is not disclosed to unauthorized entities.
Cryptographic algorithm	A well-defined computational procedure that takes variable inputs, including a cryptographic key and produces an output.
Cryptographic key (key)	A parameter used in conjunction with a cryptographic algorithm that determines its operation in such a way that an entity with knowledge of the key can reproduce or reverse the operation, while an entity without knowledge of the key cannot. Examples include:
	1. The transformation of plaintext data into ciphertext data,
	2. The transformation of ciphertext data into plaintext data,
	3. The computation of a digital signature from data,
	4. The verification of a digital signature,
	5. The computation of an authentication code from data, and
	6. The verification of an authentication code from data and a received authentication code.
Decryption	The process of changing ciphertext into plaintext using a cryptographic algorithm and key.
Digest (or hash)	The result of applying a hashing algorithm to information.
Digital signature (signature)	The result of a cryptographic transformation of data that, when properly implemented with supporting infrastructure and policy, provides the services of:
	1. origin authentication
	2. data integrity, and
	3. signer non-repudiation.
Digital Signature Algorithm	A cryptographic algorithm used for digital signature.

Term	Definition
Encryption	The process of changing plaintext into ciphertext using a cryptographic algorithm and key.
Hashing algorithm (or hash algorithm, hash function)	 An algorithm that maps a bit string of arbitrary length to a fixed length bit string. Approved hashing algorithms satisfy the following properties: 1. (One-way) It is computationally infeasible to find any input that maps to any pre-specified output, and 2. (Collision resistant) It is computationally infeasible to find any two distinct inputs that map to the same output.
Integrity	The property that sensitive data has not been modified or deleted in an unauthorized and undetected manner.
Key derivation (derivation)	 A function in the lifecycle of keying material; the process by which one or more keys are derived from: 1) Either a shared secret from a key agreement computation or a preshared cryptographic key, and 2) Other information.
Key management	The activities involving the handling of cryptographic keys and other related security parameters (e.g., IVs and passwords) during the entire life cycle of the keys, including their generation, storage, establishment, entry and output, and destruction.
Key wrapping (wrapping)	A method of encrypting and/or MACing/signing keys.
Message Authentication Code (MAC)	A cryptographic checksum on data that uses a symmetric key to detect both accidental and intentional modifications of data.
PGP Key	A RFC 4880-compliant container of cryptographic keys and associated metadata. Usually text-based (in PGP-parlance, ASCII-armored).
Private key	A cryptographic key used with a public key cryptographic algorithm that is uniquely associated with an entity and is not made public. The private key is associated with a public key. Depending on the algorithm, the private key MAY be used to:
	1. Compute the corresponding public key,
	2. Compute a digital signature that can be verified by the corresponding public key,
	3. Decrypt data that was encrypted by the corresponding public key, or
	4. Compute a piece of common shared data, together with other information.
Profile	A specification of objects, attributes, operations, message elements and authentication methods to be used in specific contexts of key management server and client interactions (see [KMIP-Prof]).

Term	Definition
Public key	A cryptographic key used with a public key cryptographic algorithm that is uniquely associated with an entity and that MAY be made public. The public key is associated with a private key. The public key MAY be known by anyone and, depending on the algorithm, MAY be used to:
	1. Verify a digital signature that is signed by the corresponding private key,
	2. Encrypt data that can be decrypted by the corresponding private key, or
	3. Compute a piece of shared data.
Public key certificate (certificate)	A set of data that uniquely identifies an entity, contains the entity's public key and possibly other information, and is digitally signed by a trusted party, thereby binding the public key to the entity.
Public key cryptographic algorithm	A cryptographic algorithm that uses two related keys, a public key and a private key. The two keys have the property that determining the private key from the public key is computationally infeasible.
Public Key Infrastructure	A framework that is established to issue, maintain and revoke public key certificates.
Recover	To retrieve information that was archived to long-term storage.
Split Key	A process by which a cryptographic key is split into n multiple key components, individually providing no knowledge of the original key, which can be subsequently combined to recreate the original cryptographic key. If knowledge of k (where k is less than or equal to n) components is necessary to construct the original key, then knowledge of any k -1 key components provides no information about the original key other than, possibly, its length.
Symmetric key	A single cryptographic key that is used with a secret (symmetric) key algorithm.
Symmetric key algorithm	A cryptographic algorithm that uses the same secret (symmetric) key for an operation and its inverse (e.g., encryption and decryption).
X.509 certificate	The ISO/ITU-T X.509 standard defined two types of certificates – the X.509 public key certificate, and the X.509 attribute certificate. Most commonly (including this document), an X.509 certificate refers to the X.509 public key certificate.
X.509 public key certificate	The public key for a user (or device) and a name for the user (or device), together with some other information, rendered un-forgeable by the digital signature of the certification authority that issued the certificate, encoded in the format defined in the ISO/ITU-T X.509 standard.

Table 1: Terminology

1.2 Normative References

[CHACHA]	D. J. Bernstein. ChaCha, a variant of Salsa20. https://cr.yp.to/chacha/chacha-20080128.pdf
[ECC-Brainpool]	ECC Brainpool Standard Curves and Curve Generation v. 1.0.19.10.2005, http://www.ecc-brainpool.org/download/Domain-parameters.pdf.

[FIPS180-4]	Secure Hash Standard (SHS), FIPS PUB 186-4, March 2012, http://csrc.nist.gov/publications/fips/fips18-4/fips-180-4.pdf.
[FIPS186-4]	Digital Signature Standard (DSS), FIPS PUB 186-4, July 2013, http://nvlpubs.nist.gov/nistpubs/FIPS/NIST.FIPS.186-4.pdf.
[FIPS197]	Advanced Encryption Standard, FIPS PUB 197, November 2001, http://csrc.nist.gov/publications/fips/fips197/fips-197.pdf.
[FIPS198-1]	<i>The Keyed-Hash Message Authentication Code (HMAC)</i> , FIPS PUB 198-1, July 2008, http://csrc.nist.gov/publications/fips/fips198-1/FIPS-198-1_final.pdf.
[FIPS202]	SHA-3 Standard: Permutation-Based Hash and Extendable-Output Functions, August 2015. http://nvlpubs.nist.gov/nistpubs/FIPS/NIST.FIPS.202.pdf
[IEEE1003-1]	IEEE Std 1003.1, Standard for information technology - portable operating system interface (POSIX). Shell and utilities, 2004.
[ISO16609]	ISO, Banking Requirements for message authentication using symmetric techniques, ISO 16609, 2012.
[ISO9797-1]	ISO/IEC, Information technology Security techniques Message Authentication Codes (MACs) Part 1: Mechanisms using a block cipher, ISO/IEC 9797-1, 2011.
[KMIP-Prof]	Key Management Interoperability Protocol Profiles Version 1.4. Edited by Tim Hudson and Robert Lockhart. Latest version: http://docs.oasis- open.org/kmip/profiles/v1.4/kmip-profiles-v1.4.html.
[PKCS#1]	RSA Laboratories, <i>PKCS #1 v2.1: RSA Cryptography Standard</i> , June 14, 2002, http://www.preserveitall.org/emc-plus/rsa-labs/standards-initiatives/pkcs-rsa- cryptography-standard.htm.
[PKCS#5]	RSA Laboratories, <i>PKCS #5 v2.1: Password-Based Cryptography Standard</i> , October 5, 2006, http://www.preserveitall.org/emc-plus/rsa-labs/standards- initiatives/pkcs-5-password-based-cryptography-standard.htm.
[PKCS#8]	RSA Laboratories, <i>PKCS#8 v1.2: Private-Key Information Syntax Standard</i> , November 1, 1993, http://www.preserveitall.org/emc-plus/rsa-labs/standards- initiatives/pkcs-8-private-key-information-syntax-stand.htm.
[PKCS#10]	RSA Laboratories, <i>PKCS #10 v1.7: Certification Request Syntax Standard</i> , May 26, 2000, http://www.preserveitall.org/emc-plus/rsa-labs/standards- initiatives/pkcs10-certification-request-syntax-standard.htm.
[POLY1305]	Daniel J. Bernstein. The Poly1305-AES Message-Authentication Code. In Henri Gilbert and Helena Handschuh, editors, Fast Software Encryption: 12th International Workshop, FSE 2005, Paris, France, February 21-23, 2005, Revised Selected Papers, volume 3557 of Lecture Notes in Computer Science, pages 32–49. Springer, 2005.
[RFC1319]	B. Kaliski, <i>The MD2 Message-Digest Algorithm</i> , IETF RFC 1319, Apr 1992, http://www.ietf.org/rfc/rfc1319.txt.
[RFC1320]	R. Rivest, <i>The MD4 Message-Digest Algorithm</i> , IETF RFC 1320, April 1992, http://www.ietf.org/rfc/rfc1320.txt.
[RFC1321]	R. Rivest, <i>The MD5 Message-Digest Algorithm</i> , IETF RFC 1321, April 1992, http://www.ietf.org/rfc/rfc1321.txt.
[RFC1421]	J. Linn, <i>Privacy Enhancement for Internet Electronic Mail: Part I: Message Encryption and Authentication Procedures</i> , IETF RFC 1421, February 1993, http://www.ietf.org/rfc/rfc1421.txt.
[RFC1424]	B. Kaliski, <i>Privacy Enhancement for Internet Electronic Mail: Part IV: Key Certification and Related Services</i> , IETF RFC 1424, Feb 1993, http://www.ietf.org/rfc/rfc1424.txt.
[RFC2104]	H. Krawczyk, M. Bellare, R. Canetti, <i>HMAC: Keyed-Hashing for Message Authentication</i> , IETF RFC 2104, February 1997, http://www.ietf.org/rfc/rfc2104.txt.
[RFC2119]	Bradner, S., "Key words for use in RFCs to Indicate Requirement Levels", BCP 14, RFC 2119, March 1997. http://www.ietf.org/rfc/rfc2119.txt.

[RFC2898]	B. Kaliski, <i>PKCS #5: Password-Based Cryptography Specification Version 2.0</i> , IETF RFC 2898, September 2000, http://www.ietf.org/rfc/rfc2898.txt.
[RFC2986]	M. Nystrom and B. Kaliski, <i>PKCS #10: Certification Request Syntax</i> Specification Version 1.7, IETF RFC2986, November 2000, http://www.rfc- editor.org/rfc/rfc2986.txt.
[RFC3447]	J. Jonsson, B. Kaliski, <i>Public-Key Cryptography Standards (PKCS) #1: RSA Cryptography Specifications Version 2.1</i> , IETF RFC 3447, Feb 2003, http://www.ietf.org/rfc/rfc3447.txt.
[RFC3629]	F. Yergeau, <i>UTF-8, a transformation format of ISO 10646</i> , IETF RFC 3629, November 2003, http://www.ietf.org/rfc/rfc3629.txt.
[RFC3686]	R. Housley, Using Advanced Encryption Standard (AES) Counter Mode with IPsec Encapsulating Security Payload (ESP), IETF RFC 3686, January 2004, http://www.ietf.org/rfc/rfc3686.txt.
[RFC4210]	C. Adams, S. Farrell, T. Kause and T. Mononen, <i>Internet X.509 Public Key Infrastructure Certificate Management Protocol (CMP)</i> , IETF RFC 4210, September 2005, http://www.ietf.org/rfc/rfc4210.txt.
[RFC4211]	J. Schaad, Internet X.509 Public Key Infrastructure Certificate Request Message Format (CRMF), IETF RFC 4211, September 2005, http://www.ietf.org/rfc/rfc4211.txt.
[RFC4880]	J. Callas, L. Donnerhacke, H. Finney, D. Shaw, and R. Thayer, <i>OpenPGP</i> <i>Message Format</i> , IETF RFC 4880, November 2007, http://www.ietf.org/rfc/rfc4880.txt.
[RFC4949]	R. Shirey, <i>Internet Security Glossary, Version 2</i> , IETF RFC 4949, August 2007, http://www.ietf.org/rfc/rfc4949.txt.
[RFC5958]	S. Turner, <i>Asymmetric Key Packages</i> , IETF RFC5958, August 2010, https://tools.ietf.org/rfc/rfc5958.txt
[RFC5272]	J. Schaad and M. Meyers, <i>Certificate Management over CMS (CMC)</i> , IETF RFC 5272, June 2008, http://www.ietf.org/rfc/rfc5272.txt.
[RFC5280]	D. Cooper, S. Santesson, S. Farrell, S. Boeyen, R. Housley, W. Polk, <i>Internet X.509 Public Key Infrastructure Certificate</i> , IETF RFC 5280, May 2008, http://www.ietf.org/rfc/rfc5280.txt.
[RFC5639]	M. Lochter, J. Merkle, <i>Elliptic Curve Cryptography (ECC) Brainpool Standard Curves and Curve Generation</i> , IETF RFC 5639, March 2010, http://www.ietf.org/rfc/rfc5639.txt.
[RFC6402]	J. Schaad, <i>Certificate Management over CMS (CMC) Updates</i> , IETF RFC6402, November 2011, http://www.rfc-editor.org/rfc/rfc6402.txt.
[RFC6818]	P. Yee, Updates to the Internet X.509 Public Key Infrastructure Certificate and Certificate Revocation List (CRL) Profile, IETF RFC6818, January 2013, http://www.rfc-editor.org/rfc/rfc6818.txt.
[SEC2]	SEC 2: Recommended Elliptic Curve Domain Parameters,http://www.secg.org/SEC2-Ver-1.0.pdf.
[SP800-38A]	M. Dworkin, <i>Recommendation for Block Cipher Modes of Operation – Methods and Techniques</i> , NIST Special Publication 800-38A, December 2001, http://nvlpubs.nist.gov/nistpubs/Legacy/SP/nistspecialpublication800-38a.pdf
[SP800-38B]	M. Dworkin, <i>Recommendation for Block Cipher Modes of Operation: The CMAC Mode for Authentication</i> , NIST Special Publication 800-38B, May 2005, updated June 2016, http://nvlpubs.nist.gov/nistpubs/Legacy/SP/nistspecialpublication800-38b.pdf
[SP800-38C]	M. Dworkin, <i>Recommendation for Block Cipher Modes of Operation: the CCM Mode for Authentication and Confidentiality</i> , NIST Special Publication 800-38C, May 2004, updated July 2007 http://nvlpubs.nist.gov/nistpubs/Legacy/SP/nistspecialpublication800-38c.pdf
[SP800-38D]	M. Dworkin, Recommendation for Block Cipher Modes of Operation: Galois/Counter Mode (GCM) and GMAC, NIST Special Publication 800-38D, Nov

2007, http://nvlpubs.nist.gov/nistpubs/Legacy/SP/nistspecialpublication800-38d.pdf. [SP800-38E] M. Dworkin. Recommendation for Block Cipher Modes of Operation: The XTS-AES Mode for Confidentiality on Block-Oriented Storage Devices, NIST Special Publication 800-38E, January 2010, http://nvlpubs.nist.gov/nistpubs/Legacy/SP/nistspecialpublication800-38e.pdf. E. Barker, L. Chen, A. Roginsky and M. Smid. Recommendation for Pair-Wise [SP800-56A] Key Establishment Schemes Using Discrete Logarithm Cryptography, NIST Special Publication 800-56A Revision 2, May 2013, http://nvlpubs.nist.gov/nistpubs/SpecialPublications/NIST.SP.800-56Ar2.pdf. E. Barker, W. Barker, W. Burr, W. Polk, and M. Smid, Recommendations for Key [SP800-57-1] Management - Part 1: General (Revision 3), NIST Special Publication 800-57 Part 1 Revision 3, July 2012, http://csrc.nist.gov/publications/nistpubs/800-57/sp800-57 part1 rev3 general.pdf. L. Chen, Recommendation for Key Derivation Using Pseudorandom Functions [SP800-108] (Revised), NIST Special Publication 800-108, Oct 2009, http://nvlpubs.nist.gov/nistpubs/Legacy/SP/nistspecialpublication800-108.pdf. International Telecommunication Union (ITU)-T, X.509: Information technology [X.509] - Open systems interconnection - The Directory: Public-key and attribute certificate frameworks, November 2008, http://www.itu.int/rec/recommendation.asp?lang=en&parent=T-REC-X.509-200811-1. ANSI, X9.24 - Retail Financial Services Symmetric Key Management - Part 1: [X9.24-1] Using Symmetric Techniques, 2009. [X9.31] ANSI, X9.31: Digital Signatures Using Reversible Public Key Cryptography for the Financial Services Industry (rDSA), September 1998. [X9.42] ANSI, X9.42: Public Key Cryptography for the Financial Services Industry: Agreement of Symmetric Keys Using Discrete Logarithm Cryptography, 2003. [X9.62] ANSI, X9.62: Public Key Cryptography for the Financial Services Industry, The Elliptic Curve Digital Signature Algorithm (ECDSA), 2005. ANSI, X9.63: Public Key Cryptography for the Financial Services Industry, Key [X9.63] Agreement and Key Transport Using Elliptic Curve Cryptography, 2011. ANSI, X9.102: Symmetric Key Cryptography for the Financial Services Industry -[X9.102] Wrapping of Keys and Associated Data, 2008. ANSI, X9 TR-31: Interoperable Secure Key Exchange Key Block Specification for [X9 TR-31] Symmetric Algorithms, 2010.

1.3 Non-Normative References

[ISO/IEC 9945-2]	The Open Group, <i>Regular Expressions, The Single UNIX Specification version 2</i> , 1997, ISO/IEC 9945-2:1993, http://www.opengroup.org/onlinepubs/007908799/xbd/re.html.
[KMIP-UG]	Key Management Interoperability Protocol Usage Guide Version 1.4. Edited by Judith Furlong. Latest version: http://docs.oasis-open.org/kmip/ug/v1.4/kmip-ug-v1.4.html.
[KMIP-TC]	Key Management Interoperability Protocol Test Cases Version 1.4. Edited by Tim Hudson and Mark Joseph. Latest version: http://docs.oasis- open.org/kmip/testcases/v1.4/kmip-testcases-v1.4.html.
[RFC6151]	S. Turner and L. Chen, <i>Updated Security Considerations for the MD5 Message-Digest and the HMAC-MD5 Algorithms</i> , IETF RFC6151, March 2011, http://www.rfc-editor.org/rfc/rfc6151.txt.
[w1979]	A. Shamir, <i>How to share a secret</i> , Communications of the ACM, vol. 22, no. 11, pp. 612-613, November 1979.

[RFC7292] K. Moriarty, M. Nystrom, S. Parkinson, A. Rusch, M. Scott. *PKCS #12: Personal* Information Exchange Syntax v1.1, July 2014, https://tools.ietf.org/html/rfc7292

2 Objects

The following subsections describe the objects that are passed between the clients and servers of the key management system. Some of these object types, called *Base Objects*, are used only in the protocol itself, and are not considered Managed Objects. Key management systems MAY choose to support a subset of the Managed Objects. The object descriptions refer to the primitive data types of which they are composed. These primitive data types are (see Section 9.1.1.4):

- Integer
- Long Integer
- Big Integer
- Enumeration choices from a predefined list of values
- Boolean
- Text String string of characters representing human-readable text
- Byte String sequence of unencoded byte values
- Date-Time date and time, with a granularity of one second
- Interval a length of time expressed in seconds

Structures are composed of ordered lists of primitive data types or sub-structures.

2.1 Base Objects

These objects are used within the messages of the protocol, but are not objects managed by the key management system. They are components of Managed Objects.

2.1.1 Attribute

An Attribute object is a structure (see Table 2) used for sending and receiving Managed Object attributes. The *Attribute Name* is a text-string that is used to identify the attribute. The *Attribute Index* is an index number assigned by the key management server. The Attribute Index is used to identify the particular instance. Attribute Indices SHALL start with 0. The Attribute Index of an attribute SHALL NOT change when other instances are added or deleted. Single-instance Attributes (attributes which an object MAY only have at most one instance thereof) SHALL have an Attribute Index of 0. The *Attribute Value* is either a primitive data type or structured object, depending on the attribute.

When an Attribute structure is used to specify or return a particular instance of an Attribute and the Attribute Index is not specified it SHALL be assumed to be 0.

Object	Encoding	REQUIRED
Attribute	Structure	
Attribute Name	Text String	Yes
Attribute Index	Integer	No
Attribute Value	Varies, depending on attribute. See Section 3	Yes, except for the Notify operation (see Section 5.1)

Table 2: Attribute Object Structure

2.1.2 Credential

A *Credential* is a structure (see Table 3) used for client identification purposes and is not managed by the key management system (e.g., user id/password pairs, Kerberos tokens, etc.). It MAY be used for authentication purposes as indicated in **[KMIP-Prof]**.

Object	Encoding	REQUIRED
Credential	Structure	
Credential Type	Enumeration, see 9.1.3.2.1	Yes
Credential Value	Varies based on Credential Type.	Yes

Table 3: Credential Object Structure

If the Credential Type in the Credential is *Username and Password*, then Credential Value is a structure as shown in Table 4. The Username field identifies the client, and the Password field is a secret that authenticates the client.

Object	Encoding	REQUIRED
Credential Value	Structure	
Username	Text String	Yes
Password	Text String	No

Table 4: Credential Value Structure for the Username and Password Credential

If the Credential Type in the Credential is *Device*, then Credential Value is a structure as shown in Table 5. One or a combination of the *Device Serial Number*, *Network Identifier*, *Machine Identifier*, and *Media Identifier* SHALL be unique. Server implementations MAY enforce policies on uniqueness for individual fields. A shared secret or password MAY also be used to authenticate the client. The client SHALL provide at least one field.

Object	Encoding	REQUIRED
Credential Value	Structure	
Device Serial Number	Text String	No
Password	Text String	No
Device Identifier	Text String	No
Network Identifier	Text String	No
Machine Identifier	Text String	No
Media Identifier	Text String	No

Table 5: Credential Value Structure for the Device Credential

If the Credential Type in the Credential is *Attestation*, then Credential Value is a structure as shown in Table 6. The *Nonce Value* is obtained from the key management server in a Nonce Object. The Attestation Credential Object can contain a measurement from the client or an assertion from a third party if the server is not capable or willing to verify the attestation data from the client. Neither type of attestation data (*Attestation Measurement* or *Attestation Assertion*) is necessary to allow the server to accept either. However, the client SHALL provide attestation data in either the *Attestation Measurement* or *Attestation Assertion* fields.

Object	Encoding	REQUIRED
Credential Value	Structure	
Nonce	Structure, see 2.1.14	Yes
Attestation Type	Enumeration, see 9.1.3.2.36	Yes
Attestation Measurement	Byte String	No
Attestation Assertion	Byte String	No

Table 6: Credential Value Structure for the Attestation Credential

2.1.3 Key Block

A *Key Block* object is a structure (see Table 7) used to encapsulate all of the information that is closely associated with a cryptographic key. It contains a Key Value of one of the following *Key Format Types*:

- *Raw* This is a key that contains only cryptographic key material, encoded as a string of bytes.
- *Opaque* This is an encoded key for which the encoding is unknown to the key management system. It is encoded as a string of bytes.
- *PKCS1* This is an encoded private key, expressed as a DER-encoded ASN.1 PKCS#1 object.
- *PKCS8* This is an encoded private key, expressed as a DER-encoded ASN.1 PKCS#8 object, supporting both the RSAPrivateKey syntax and EncryptedPrivateKey.
- X.509 This is an encoded object, expressed as a DER-encoded ASN.1 X.509 object.
- ECPrivateKey This is an ASN.1 encoded elliptic curve private key.
- Several *Transparent Key* types These are algorithm-specific structures containing defined values for the various key types, as defined in Section 2.1.7.
- Extensions These are vendor-specific extensions to allow for proprietary or legacy key formats.

The Key Block MAY contain the Key Compression Type, which indicates the format of the elliptic curve public key. By default, the public key is uncompressed.

The Key Block also has the Cryptographic Algorithm and the Cryptographic Length of the key contained in the Key Value field. Some example values are:

- RSA keys are typically 1024, 2048 or 3072 bits in length.
- 3DES keys are typically from 112 to 192 bits (depending upon key length and the presence of parity bits).
- AES keys are 128, 192 or 256 bits in length.

The Key Block SHALL contain a Key Wrapping Data structure if the key in the Key Value field is wrapped (i.e., encrypted, or MACed/signed, or both).

Object	Encoding	REQUIRED
Key Block	Structure	
Key Format Type	Enumeration, see 9.1.3.2.3	Yes
Key Compression Type	Enumeration, see 9.1.3.2.2	No
Key Value	Byte String: for wrapped Key Value; Structure: for plaintext Key Value, see 2.1.4	No
Cryptographic Algorithm	Enumeration, see 9.1.3.2.13	Yes. MAY be omitted only if this information is available from the Key Value. Does not apply to Secret Data (see Section 2.2.7) or Opaque Objects (see Section 2.2.8). If present, the Cryptographic Length SHALL also be present.
Cryptographic Length	Integer	Yes. MAY be omitted only if this information is available from the Key Value. Does not apply to Secret Data (see Section 2.2.7) or Opaque Objects (see Section 2.2.8). If present, the Cryptographic Algorithm SHALL also be present.
Key Wrapping Data	Structure, see 2.1.5	No. SHALL only be present if the key is wrapped.

Table 7: Key Block Object Structure

2.1.4 Key Value

The Key Value is used only inside a Key Block and is either a Byte String or a structure (see Table 8):

- The Key Value structure contains the key material, either as a byte string or as a Transparent Key structure (see Section 2.1.7), and OPTIONAL attribute information that is associated and encapsulated with the key material. This attribute information differs from the attributes associated with Managed Objects, and is obtained via the Get Attributes operation, only by the fact that it is encapsulated with (and possibly wrapped with) the key material itself.
- The Key Value Byte String is either the wrapped TTLV-encoded (see Section 9.1) Key Value structure, or the wrapped un-encoded value of the Byte String Key Material field.

Object	Encoding	REQUIRED
Key Value	Structure	
Key Material	Byte String: for Raw, Opaque, PKCS1, PKCS8, ECPrivateKey, or Extension Key Format types; Structure: for Transparent, or Extension Key Format Types	Yes
Attribute	Attribute Object, see Section 2.1.1	No. MAY be repeated

Table 8: Key Value Object Structure

2.1.5 Key Wrapping Data

The Key Block MAY also supply OPTIONAL information about a cryptographic key wrapping mechanism used to wrap the Key Value. This consists of a *Key Wrapping Data* structure (see Table 9). It is only used inside a Key Block.

This structure contains fields for:

- A Wrapping Method, which indicates the method used to wrap the Key Value.
- *Encryption Key Information,* which contains the Unique Identifier (see 3.1) value of the encryption key and associated cryptographic parameters.
- *MAC/Signature Key Information,* which contains the Unique Identifier value of the MAC/signature key and associated cryptographic parameters.
- A MAC/Signature, which contains a MAC or signature of the Key Value.
- An *IV/Counter/Nonce,* if REQUIRED by the wrapping method.
- An *Encoding Option*, specifying the encoding of the Key Material within the Key Value structure of the Key Block that has been wrapped. If No Encoding is specified, then the Key Value structure SHALL NOT contain any attributes.

If wrapping is used, then the whole Key Value structure is wrapped unless otherwise specified by the Wrapping Method. The algorithms used for wrapping are given by the Cryptographic Algorithm attributes of the encryption key and/or MAC/signature key; the block-cipher mode, padding method, and hashing algorithm used for wrapping are given by the Cryptographic Parameters in the Encryption Key Information and/or MAC/Signature Key Information, or, if not present, from the Cryptographic Parameters attribute of the respective key(s). Either the Encryption Key Information or the MAC/Signature Key Information (or both) in the Key Wrapping Data structure SHALL be specified.

The following wrapping methods are currently defined:

- *Encrypt* only (i.e., encryption using a symmetric key or public key, or authenticated encryption algorithms that use a single key).
- *MAC/sign* only (i.e., either MACing the Key Value with a symmetric key, or signing the Key Value with a private key).
- Encrypt then MAC/sign.
- MAC/sign then encrypt.
- TR-31.

• Extensions.

The following encoding options are currently defined:

- *No Encoding* (i.e., the wrapped un-encoded value of the Byte String Key Material field in the Key Value structure).
- TTLV Encoding (i.e., the wrapped TTLV-encoded Key Value structure).

Object	Encoding	REQUIRED
Key Wrapping Data	Structure	
Wrapping Method	Enumeration, see 9.1.3.2.4	Yes
Encryption Key Information	Structure, see below	No. Corresponds to the key that was used to encrypt the Key Value.
MAC/Signature Key Information	Structure, see below	No. Corresponds to the symmetric key used to MAC the Key Value or the private key used to sign the Key Value
MAC/Signature	Byte String	No
IV/Counter/Nonce	Byte String	No
Encoding Option	Enumeration, see 9.1.3.2.32	No. Specifies the encoding of the Key Value Byte String. If not present, the wrapped Key Value structure SHALL be TTLV encoded.

Table 9: Key Wrapping Data Object Structure

The structures of the Encryption Key Information (see Table 10) and the MAC/Signature Key Information (see Table 11) are as follows:

Object	Encoding	REQUIRED
Encryption Key Information	Structure	
Unique Identifier	Text string, see 3.1	Yes
Cryptographic Parameters	Structure, see 3.6	No

Table 10: Encryption Key Information Object Structure

Object	Encoding	REQUIRED
MAC/Signature Key Information	Structure	
Unique Identifier	Text string, see 3.1	Yes. It SHALL be either the Unique Identifier of the Symmetric Key used to MAC, or of the Private Key (or its corresponding Public Key) used to sign.
Cryptographic Parameters	Structure, see 3.6	No

Table 11: MAC/Signature Key Information Object Structure

2.1.6 Key Wrapping Specification

This is a separate structure (see Table 12) that is defined for operations that provide the option to return wrapped keys. The *Key Wrapping Specification* SHALL be included inside the operation request if clients request the server to return a wrapped key. If Cryptographic Parameters are specified in the Encryption Key Information and/or the MAC/Signature Key Information of the Key Wrapping Specification, then the server SHALL verify that they match one of the instances of the Cryptographic Parameters attribute of the corresponding key. If Cryptographic Parameters are omitted, then the server SHALL use the Cryptographic Parameters attribute with the lowest Attribute Index of the corresponding key. If the corresponding key does not have any Cryptographic Parameters attribute, or if no match is found, then an error is returned.

This structure contains:

- A Wrapping Method that indicates the method used to wrap the Key Value.
- Encryption Key Information with the Unique Identifier value of the encryption key and associated cryptographic parameters.
- MAC/Signature Key Information with the Unique Identifier value of the MAC/signature key and associated cryptographic parameters.
- Zero or more Attribute Names to indicate the attributes to be wrapped with the key material.
- An Encoding Option, specifying the encoding of the Key Value before wrapping. If No Encoding is specified, then the Key Value SHALL NOT contain any attributes

Object	Encoding	REQUIRED
Key Wrapping Specification	Structure	
Wrapping Method	Enumeration, see 9.1.3.2.4	Yes
Encryption Key Information	Structure, see 2.1.5	No, SHALL be present if MAC/Signature Key Information is omitted
MAC/Signature Key Information	Structure, see 2.1.5	No, SHALL be present if Encryption Key Information is omitted
Attribute Name	Text String	No, MAY be repeated
Encoding Option	Enumeration, see 9.1.3.2.32	No. If Encoding Option is not present, the wrapped Key Value SHALL be TTLV encoded.

Table 12: Key Wrapping Specification Object Structure

2.1.7 Transparent Key Structures

Transparent Key structures describe the necessary parameters to obtain the key material. They are used in the Key Value structure. The mapping to the parameters specified in other standards is shown in Table 13.

Object	Description	Mapping
P	For DSA and DH, the (large) prime field order.	p in [FIPS186-4], [X9.42],
		[SP800-56A]
	For RSA, a prime factor of the modulus.	p in [PKCS#1] , [FIPS186-4]
Q	For DSA and DH, the (small) prime	q in [FIPS186-4] , [X9.42] ,
	multiplicative subgroup order.	[SP800-56A]
	For RSA, a prime factor of the modulus.	q in [PKCS#1] , [FIPS186-4]
G	The generator of the subgroup of order Q.	g in [FIPS186-4] , [X9.42] ,
		[SP800-56A]
X	DSA or DH private key.	x in [FIPS186-4]
		x, x _u , x _v in [X9.42] , [SP800-
		56A] for static private keys
		r, ru, rv in [X9.42] , [SP800-56A]
V	DCA or DLL rublic key	for ephemeral private keys
Y	DSA or DH public key.	y in [FIPS186-4]
		y, y _u , y _v in [X9.42] , [SP800-
		56A] for static public keys t, t _u , t _v in [X9.42] , [SP800-56A]
		for ephemeral public keys
J	DH cofactor integer, where $P = JQ + 1$.	j in [X9.42]
Modulus	RSA modulus PQ, where P and Q are distinct	n in [PKCS#1], [FIPS186-4]
Modulus	primes.	
Private Exponent	RSA private exponent.	d in [PKCS#1], [FIPS186-4]
Public Exponent	RSA public exponent.	e in [PKCS#1], [FIPS186-4]
Prime Exponent P	RSA private exponent for the prime factor P in	dP in [PKCS#1], [FIPS186-4]
	the CRT format, i.e., Private Exponent (mod	
	(P-1)).	
Prime Exponent Q	RSA private exponent for the prime factor Q in	dQ in [PKCS#1], [FIPS186-4]
	the CRT format, i.e., Private Exponent (mod	
	(Q-1)).	
CRT Coefficient	The (first) CRT coefficient, i.e., Q ⁻¹ mod P.	qInv in [PKCS#1], [FIPS186-4]
Recommended	NIST Recommended Curves (e.g., P-192).	See Appendix D of [FIPS186-
Curve		4]
D	Elliptic curve private key.	d; $d_{e,U}$, $d_{e,V}$ (ephemeral private
		keys); $d_{s,U}, d_{s,V}$ (static private
		keys) in [X9.62] , [FIPS186-4]
Q String	Elliptic curve public key.	Q; $Q_{e,U}, Q_{e,V}$ (ephemeral public
		keys); Q _{s,U} ,Q _{s,V} (static public
		keys) in [X9.62] , [FIPS186-4]

Table 13: Parameter mapping.

2.1.7.1 Transparent Symmetric Key

If the Key Format Type in the Key Block is *Transparent Symmetric Key*, then Key Material is a structure as shown in Table 14.

Object	Encoding	REQUIRED
Key Material	Structure	
Кеу	Byte String	Yes

Table 14: Key Material Object Structure for Transparent Symmetric Keys

2.1.7.2 Transparent DSA Private Key

If the Key Format Type in the Key Block is *Transparent DSA Private Key*, then Key Material is a structure as shown in Table 15.

Object	Encoding	REQUIRED
Key Material	Structure	
Р	Big Integer	Yes
Q	Big Integer	Yes
G	Big Integer	Yes
X	Big Integer	Yes

Table 15: Key Material Object Structure for Transparent DSA Private Keys

2.1.7.3 Transparent DSA Public Key

If the Key Format Type in the Key Block is *Transparent DSA Public Key*, then Key Material is a structure as shown in Table 16.

Object	Encoding	REQUIRED
Key Material	Structure	
Р	Big Integer	Yes
Q	Big Integer	Yes
G	Big Integer	Yes
Y	Big Integer	Yes

Table 16: Key Material Object Structure for Transparent DSA Public Keys

2.1.7.4 Transparent RSA Private Key

If the Key Format Type in the Key Block is *Transparent RSA Private Key*, then Key Material is a structure as shown in Table 17.

Object	Encoding	REQUIRED
Key Material	Structure	
Modulus	Big Integer	Yes
Private Exponent	Big Integer	No
Public Exponent	Big Integer	No
Р	Big Integer	No
Q	Big Integer	No
Prime Exponent P	Big Integer	No
Prime Exponent Q	Big Integer	No
CRT Coefficient	Big Integer	No

Table 17: Key Material Object Structure for Transparent RSA Private Keys

One of the following SHALL be present (refer to [PKCS#1]):

- Private Exponent,
- P and Q (the first two prime factors of Modulus), or
- Prime Exponent P and Prime Exponent Q.

2.1.7.5 Transparent RSA Public Key

If the Key Format Type in the Key Block is *Transparent RSA Public Key*, then Key Material is a structure as shown in Table 18.

Object	Encoding	REQUIRED
Key Material	Structure	
Modulus	Big Integer	Yes
Public Exponent	Big Integer	Yes

Table 18: Key Material Object Structure for Transparent RSA Public Keys

2.1.7.6 Transparent DH Private Key

If the Key Format Type in the Key Block is *Transparent DH Private Key*, then Key Material is a structure as shown in Table 19.

Object	Encoding	REQUIRED
Key Material	Structure	
Р	Big Integer	Yes
Q	Big Integer	No
G	Big Integer	Yes
J	Big Integer	No
Х	Big Integer	Yes

Table 19: Key Material Object Structure for Transparent DH Private Keys

2.1.7.7 Transparent DH Public Key

If the Key Format Type in the Key Block is *Transparent DH Public Key*, then Key Material is a structure as shown in Table 20.

Object	Encoding	REQUIRED
Key Material	Structure	
Р	Big Integer	Yes
Q	Big Integer	No
G	Big Integer	Yes
J	Big Integer	No
Y	Big Integer	Yes

Table 20: Key Material Object Structure for Transparent DH Public Keys

2.1.7.8 Transparent ECDSA Private Key

The Transparent ECDSA Private Key structure is deprecated as of version 1.3 of this specification and MAY be removed from subsequent versions of the specification. The Transparent EC Private Key structure SHOULD be used as a replacement.

If the Key Format Type in the Key Block is *Transparent ECDSA Private Key*, then Key Material is a structure as shown in Table 21.

Object	Encoding	REQUIRED
Key Material	Structure	
Recommended Curve	Enumeration, see 9.1.3.2.5	Yes
D	Big Integer	Yes

Table 21: Key Material Object Structure for Transparent ECDSA Private Keys

2.1.7.9 Transparent ECDSA Public Key

The Transparent ECDSA Public Key structure is deprecated as of version 1.3 of this specification and MAY be removed from subsequent versions of the specification. The Transparent EC Public Key structure SHOULD be used as a replacement.

If the Key Format Type in the Key Block is *Transparent ECDSA Public Key*, then Key Material is a structure as shown in Table 22.

Object	Encoding	REQUIRED
Key Material	Structure	
Recommended Curve	Enumeration, see 9.1.3.2.5	Yes
Q String	Byte String	Yes

Table 22: Key Material Object Structure for Transparent ECDSA Public Keys

2.1.7.10 Transparent ECDH Private Key

The Transparent ECDH Private Key structure is deprecated as of version 1.3 of this specification and MAY be removed from subsequent versions of the specification. The Transparent EC Private Key structure SHOULD be used as a replacement.

If the Key Format Type in the Key Block is *Transparent ECDH Private Key*, then Key Material is a structure as shown in Table 23.

Object	Encoding	REQUIRED
Key Material	Structure	
Recommended Curve	Enumeration, see 9.1.3.2.5	Yes
D	Big Integer	Yes

Table 23: Key Material Object Structure for Transparent ECDH Private Keys

2.1.7.11 Transparent ECDH Public Key

The Transparent ECDH Public Key structure is deprecated as of version 1.3 of this specification and MAY be removed from subsequent versions of the specification. The Transparent EC Public Key structure SHOULD be used as a replacement.

If the Key Format Type in the Key Block is *Transparent ECDH Public Key*, then Key Material is a structure as shown in Table 24.

Object	Encoding	REQUIRED
Key Material	Structure	
Recommended Curve	Enumeration, see 9.1.3.2.5	Yes
Q String	Byte String	Yes

Table 24: Key Material Object Structure for Transparent ECDH Public Keys

2.1.7.12 Transparent ECMQV Private Key

The Transparent ECMQV Private Key structure is deprecated as of version 1.3 of this specification and MAY be removed from subsequent versions of the specification. The Transparent EC Private Key structure SHOULD be used as a replacement.

If the Key Format Type in the Key Block is *Transparent ECMQV Private Key*, then Key Material is a structure as shown in Table 25.

Object	Encoding	REQUIRED
Key Material	Structure	
Recommended Curve	Enumeration, see 9.1.3.2.5	Yes
D	Big Integer	Yes

Table 25: Key Material Object Structure for Transparent ECMQV Private Keys

2.1.7.13 Transparent ECMQV Public Key

The Transparent ECMQV Public Key structure is deprecated as of version 1.3 of this specification and MAY be removed from subsequent versions of the specification. The Transparent EC Public Key structure SHOULD be used as a replacement.

If the Key Format Type in the Key Block is *Transparent ECMQV Public Key*, then Key Material is a structure as shown in Table 26.

Object	Encoding	REQUIRED
Key Material	Structure	
Recommended Curve	Enumeration, see 9.1.3.2.5	Yes
Q String	Byte String	Yes

Table 26: Key Material Object Structure for Transparent ECMQV Public Keys

2.1.7.14 Transparent EC Private Key

If the Key Format Type in the Key Block is *Transparent EC Private Key*, then Key Material is a structure as shown in Table 27.

Object	Encoding	REQUIRED
Key Material	Structure	
Recommended Curve	Enumeration, see 9.1.3.2.5	Yes
D	Big Integer	Yes

Table 27: Key Material Object Structure for Transparent EC Private Keys

2.1.7.15 Transparent EC Public Key

If the Key Format Type in the Key Block is *Transparent EC Public Key*, then Key Material is a structure as shown in Table 28.

Object	Encoding	REQUIRED
Key Material	Structure	
Recommended Curve	Enumeration, see 9.1.3.2.5	Yes
Q String	Byte String	Yes

Table 28: Key Material Object Structure for Transparent EC Public Keys

2.1.8 Template-Attribute Structures

The *Template* Managed Object is deprecated as of version 1.3 of this specification and MAY be removed from subsequent versions of the specification. Individual Attributes SHOULD be used in operations which currently support use of a *Name* within a *Template-Attribute* to reference a *Template*.

These structures are used in various operations to provide the desired attribute values and/or template names in the request and to return the actual attribute values in the response.

The Template-Attribute, Common Template-Attribute, Private Key Template-Attribute, and Public Key Template-Attribute structures are defined identically as follows:

Object	Encoding	REQUIRED
Template-Attribute, Common Template-Attribute, Private Key Template- Attribute, Public Key Template-Attribute	Structure	
Name	Structure, see 3.2	No, MAY be repeated. (deprecated)
Attribute	Attribute Object, see 2.1.1	No, MAY be repeated

Table 29: Template-Attribute Object Structure

Name is the Name attribute of the Template object defined in Section 2.2.6.

2.1.9 Extension Information

An *Extension Information* object is a structure (see Table 30) describing Objects with Item Tag values in the Extensions range. The Extension Name is a Text String that is used to name the Object (first column of Table 288). The Extension Tag is the Item Tag Value of the Object (see Table 288). The Extension Type is the Item Type Value of the Object (see Table 286).

Object	Encoding	REQUIRED
Extension Information	Structure	
Extension Name	Text String	Yes
Extension Tag	Integer	No
Extension Type	Integer	No

Table 30: Extension Information Structure

2.1.10 Data

The *Data* object is used in requests and responses in cryptographic operations that pass data between the client and the server.

Object	Encoding
Data	Byte String

Table 31: Data Structure

2.1.11 Data Length

The *Data Length* is used in requests in cryptographic operations to indicate the amount of data expected in a response.

Object	Encoding
Data Length	Integer

Table 32: Data Length Structure

2.1.12 Signature Data

The *Signature Data* is used in requests and responses in cryptographic operations that pass signature data between the client and the server.

Object	Encoding
Signature Data	Byte String

Table 33: Signature Data Structure

2.1.13 MAC Data

The *MAC Data* is used in requests and responses in cryptographic operations that pass MAC data between the client and the server.

Object	Encoding
MAC Data	Byte String

Table 34: MAC Data Structure

2.1.14 Nonce

A *Nonce* object is a structure (see Table 35) used by the server to send a random value to the client. The Nonce Identifier is assigned by the server and used to identify the Nonce object. The Nonce Value consists of the random data created by the server.

Object	Encoding	REQUIRED
Nonce	Structure	
Nonce ID	Byte String	Yes
Nonce Value	Byte String	Yes

Table 35: Nonce Structure

2.1.15 Correlation Value

The *Correlation Value* is used in requests and responses in cryptographic operations that support multipart (streaming) operations. This is generated by the server and returned in the first response to an operation that is being performed across multiple requests. Note: the server decides which operations are supported for multi-part usage. A server-generated correlation value SHALL be specified in any subsequent cryptographic operations that pertain to the original operation.

Object	Encoding
Correlation Value	Byte String

Table 36: Correlation Value Structure

2.1.16 Init Indicator

The *Init Indicator* is used in requests in cryptographic operations that support multi-part (streaming) operations. This is provided in the first request with a value of True to an operation that is being performed across multiple requests.

Object	Encoding
Init Indicator	Boolean

Table 37: Init Indicator Structure

2.1.17 Final Indicator

The *Final Indicator* is used in requests in cryptographic operations that support multi-part (streaming) operations. This is provided in the final (last) request with a value of True to an operation that is being performed across multiple requests.

Object	Encoding
Final Indicator	Boolean

Table 38: Final Indicator Structure

2.1.18 RNG Parameters

The *RNG Parameters* base object is a structure that contains a mandatory RNG Algorithm and a set of OPTIONAL fields that describe a Random Number Generator. Specific fields pertain only to certain types of RNGs.

The RNG Algorithm SHALL be specified and if the algorithm implemented is unknown or the implementation does not want to provide the specific details of the RNG Algorithm then the Unspecified enumeration SHALL be used.

If the cryptographic building blocks used within the RNG are known they MAY be specified in combination of the remaining fields within the RNG Parameters structure.

Object	Encoding	REQUIRED
RNG Parameters	Structure	
RNG Algorithm	Enumeration, see 9.1.3.2.37	Yes
Cryptographic Algorithm	Enumeration, see 9.1.3.2.13	No
Cryptographic Length	Integer	No
Hashing Algorithm	Enumeration, see 9.1.3.2.16	No
DRBG Algorithm	Enumeration, see 9.1.3.2.38	No
Recommended Curve	Enumeration, see 9.1.3.2.5	No
FIPS186 Variation	Enumeration, see 9.1.3.2.39	No
Prediction Resistance	Boolean	No

Table 39: RNG Parameters Structure

2.1.19 Profile Information

The *Profile Information* base object is a structure that contains details of the supported profiles. Specific fields MAY pertain only to certain types of profiles.

Object	Encoding	REQUIRED
Profile Information	Structure	
Profile Name	Enumeration, see 9.1.3.2.42	Yes
Server URI	Text String	No
Server Port	Integer	No

Table 40: Profile Information Structure

2.1.20 Validation Information

The *Validation Information* base object is a structure that contains details of a formal validation. Specific fields MAY pertain only to certain types of validations.

Object	Encoding	REQUIRED
Validation Information	Structure	
Validation Authority Type	Enumeration, see 9.1.3.2.40	Yes
Validation Authority Country	Text String	No
Validation Authority URI	Text String	No
Validation Version Major	Integer	Yes
Validation Version Minor	Integer	No
Validation Type	Enumeration, see 0	Yes
Validation Level	Integer	Yes
Validation Certificate Identifier	Text String	No
Validation Certificate URI	Text String	No
Validation Vendor URI	Text String	No
Validation Profile	Text String (MAY be repeated)	No

Table 41: Validation Information Structure

The Validation Authority along with the Validation Version Major, Validation Type and Validation Level SHALL be provided to uniquely identify a validation for a given validation authority. If the Validation Certificate URI is not provided the server SHOULD include a Validation Vendor URI from which information related to the validation is available.

The Validation Authority Country is the two letter ISO country code.

2.1.21 Capability Information

The Capability Information base object is a structure that contains details of the supported capabilities.

Object	Encoding	REQUIRED
Capability Information	Structure	
Streaming Capability	Boolean	No
Asynchronous Capability	Boolean	No
Attestation Capability	Boolean	No
Batch Undo Capability	Boolean	No
Batch Continue Capability	Boolean	No
Unwrap Mode	Enumeration, see 9.1.3.2.43	No
Destroy Action	Enumeration, see 9.1.3.2.44	No
Shredding Algorithm	Enumeration, see 9.1.3.2.45	No
RNG Mode	Enumeration, see 9.1.3.2.46	No

Table 42: Capability Information Structure

2.1.22 Authenticated Encryption Additional Data

The Authenticated Encryption Additional Data object is used in authenticated encryption and decryption operations that require the optional additional data to be provided by the client.

Object	Encoding	REQUIRED
Authenticated Encryption Additional Data	Byte String	No

Table 43 Authenticated Encryption Additional Data

2.1.23 Authenticated Encryption Tag

The Authenticated Encryption Tag object is used to validate the integrity of the data encrypted and decrypted in Authenticated Encryption modes. It is an output from the encryption process and an input to the decryption process. See **[SP800-38D]**.

Object	Encoding	REQUIRED
Authenticated Encryption Tag	Byte String	No

Table 44 Authenticated Encryption Tag

2.2 Managed Objects

Managed Objects are objects that are the subjects of key management operations, which are described in Sections 4 and 5. *Managed Cryptographic Objects* are the subset of Managed Objects that contain cryptographic material (e.g., certificates, keys, and secret data).

2.2.1 Certificate

A Managed Cryptographic Object that is a digital certificate. It is a DER-encoded X.509 public key certificate. The PGP certificate type is deprecated as of version 1.2 of this specification and MAY be removed from subsequent versions of the specification. The PGP Key object (see section 2.2.9) SHOULD be used instead.

Object	Encoding	REQUIRED
Certificate	Structure	
Certificate Type	Enumeration, see 9.1.3.2.6	Yes
Certificate Value	Byte String	Yes

Table 45: Certificate Object Structure

2.2.2 Symmetric Key

A Managed Cryptographic Object that is a symmetric key.

Object	Encoding	REQUIRED
Symmetric Key	Structure	
Key Block	Structure, see 2.1.3	Yes

Table 46: Symmetric Key Object Structure

2.2.3 Public Key

A Managed Cryptographic Object that is the public portion of an asymmetric key pair. This is only a public key, not a certificate.

Object	Encoding	REQUIRED
Public Key	Structure	
Key Block	Structure, see 2.1.3	Yes

Table 47: Public Key Object Structure

2.2.4 Private Key

A Managed Cryptographic Object that is the private portion of an asymmetric key pair.

Object	Encoding	REQUIRED
Private Key	Structure	
Key Block	Structure, see 2.1.3	Yes

Table 48: Private Key Object Structure

2.2.5 Split Key

A Managed Cryptographic Object that is a *Split Key*. A split key is a secret, usually a symmetric key or a private key that has been split into a number of parts, each of which MAY then be distributed to several key holders, for additional security. The *Split Key Parts* field indicates the total number of parts, and the *Split Key Threshold* field indicates the minimum number of parts needed to reconstruct the entire key. The *Key Part Identifier* indicates which key part is contained in the cryptographic object, and SHALL be at least 1 and SHALL be less than or equal to Split Key Parts.

Object	Encoding	REQUIRED
Split Key	Structure	
Split Key Parts	Integer	Yes
Key Part Identifier	Integer	Yes
Split Key Threshold	Integer	Yes
Split Key Method	Enumeration, see 9.1.3.2.8	Yes
Prime Field Size	Big Integer	No, REQUIRED only if Split Key Method is Polynomial Sharing Prime Field.
Key Block	Structure, see 2.1.3	Yes

Table 49: Split Key Object Structure

There are three *Split Key Methods* for secret sharing: the first one is based on XOR, and the other two are based on polynomial secret sharing, according to **[w1979]**.

Let *L* be the minimum number of bits needed to represent all values of the secret.

- When the Split Key Method is XOR, then the Key Material in the Key Value of the Key Block is of length *L* bits. The number of split keys is Split Key Parts (identical to Split Key Threshold), and the secret is reconstructed by XORing all of the parts.
- When the Split Key Method is Polynomial Sharing Prime Field, then secret sharing is performed in the field GF(*Prime Field Size*), represented as integers, where Prime Field Size is a prime bigger than 2^L.
- When the Split Key Method is Polynomial Sharing GF(2¹⁶), then secret sharing is performed in the field GF(2¹⁶). The Key Material in the Key Value of the Key Block is a bit string of length *L*, and when *L* is bigger than 2¹⁶, then secret sharing is applied piecewise in pieces of 16 bits each. The Key Material in the Key Value of the Key Block is the concatenation of the corresponding shares of all pieces of the secret.

Secret sharing is performed in the field $GF(2^{16})$, which is represented as an algebraic extension of $GF(2^8)$:

 $GF(2^{16}) \approx GF(2^8) [y]/(y^2+y+m)$, where *m* is defined later.

An element of this field then consists of a linear combination uy + v, where u and v are elements of the smaller field GF(2⁸).

The representation of field elements and the notation in this section rely on **[FIPS197]**, Sections 3 and 4. The field GF(2⁸) is as described in **[FIPS197]**,

 $GF(2^8) \approx GF(2) [x]/(x^8+x^4+x^3+x+1).$

An element of GF(2⁸) is represented as a byte. Addition and subtraction in GF(2⁸) is performed as a bit-wise XOR of the bytes. Multiplication and inversion are more complex (see [FIPS197] Section 4.1 and 4.2 for details).

An element of $GF(2^{16})$ is represented as a pair of bytes (u, v). The element *m* is given by

$$m = x^5 + x^4 + x^3 + x$$

which is represented by the byte 0x3A (or {3A} in notation according to [FIPS197]).

Addition and subtraction in GF(2¹⁶) both correspond to simply XORing the bytes. The product of two elements ry + s and uy + v is given by

(ry + s) (uy + v) = ((r + s)(u + v) + sv)y + (ru + svm).

The inverse of an element uy + v is given by

 $(uy + v)^{-1} = ud^{-1}y + (u + v)d^{-1}$, where $d = (u + v)v + mu^{2}$.

2.2.6 Template

The *Template* Managed Object is deprecated as of version 1.3 of this specification and MAY be removed from subsequent versions of the specification. Individual Attributes SHOULD be used in operations which currently support use of a *Template*.

A *Template* is a named Managed Object containing the client-settable attributes of a Managed Cryptographic Object. A Template is used to specify the attributes of a new Managed Cryptographic Object in various operations. Attributes associated with a Managed Object MAY also be specified in the Template-Attribute structures in the operations in Section 4.

Attributes specified in a Template apply to any object created that reference the Template by name using the Name object in any of the Template-Attribute structures in Section 2.1.7.14.

The name of a Template (as it is for any Managed Object) is specified as an Attribute in the Template-Attribute structure in the Register operation where the Attribute Name is "Name" and the Attribute Value is the name of the Template Managed Object.

Object	Encoding	REQUIRED
Template	Structure	
Attribute	Attribute Object, see 2.1.1	Yes. MAY be repeated.

Table 50: Template Object Structure

2.2.7 Secret Data

A Managed Cryptographic Object containing a shared secret value that is not a key or certificate (e.g., a password). The Key Block of the *Secret Data* object contains a Key Value of the Secret Data Type. The Key Value MAY be wrapped.

Object	Encoding	REQUIRED
Secret Data	Structure	
Secret Data Type	Enumeration, see 9.1.3.2.9	Yes
Key Block	Structure, see 2.1.3	Yes

Table 51: Secret Data Object Structure

2.2.8 Opaque Object

A Managed Object that the key management server is possibly not able to interpret. The context information for this object MAY be stored and retrieved using Custom Attributes.

Object	Encoding	REQUIRED
Opaque Object	Structure	
Opaque Data Type	Enumeration, see 9.1.3.2.10	Yes
Opaque Data Value	Byte String	Yes

Table 52: Opaque Object Structure

2.2.9 PGP Key

A Managed Cryptographic Object that is a text-based representation of a PGP key. The Key Block field, indicated below, will contain the ASCII-armored export of a PGP key in the format as specified in RFC 4880. It MAY contain only a public key block, or both a public and private key block. Two different versions of PGP keys, version 3 and version 4, MAY be stored in this Managed Cryptographic Object.

KMIP implementers SHOULD treat the Key Block field as an opaque blob. PGP-aware KMIP clients SHOULD take on the responsibility of decomposing the Key Block into other Managed Cryptographic Objects (Public Keys, Private Keys, etc.).

Object	Encoding	REQUIRED
PGP Key	Structure	
PGP Key Version	Integer	Yes
Key Block	Structure, see 2.1.3	Yes

Table 53: PGP Key Object Structure

3 Attributes

The following subsections describe the attributes that are associated with Managed Objects. Attributes that an object MAY have multiple instances of are referred to as *multi-instance attributes*. All instances of an attribute SHOULD have a different value. Similarly, attributes which an object SHALL only have at most one instance of are referred to as *single-instance attributes*. Attributes are able to be obtained by a client from the server using the Get Attribute operation. Some attributes are able to be deleted by the Add Attribute operation or updated by the Modify Attribute operation, and some are able to be deleted by the Delete Attribute operation if they no longer apply to the Managed Object. *Read-only attributes* are attributes are attributes that SHALL NOT be modified by either server or client, and that SHALL NOT be deleted by a client.

When attributes are returned by the server (e.g., via a Get Attributes operation), the attribute value returned MAY differ for different clients (e.g., the Cryptographic Usage Mask value MAY be different for different clients, depending on the policy of the server).

The first table in each subsection contains the attribute name in the first row. This name is the canonical name used when managing attributes using the Get Attributes, Get Attribute List, Add Attribute, Modify Attribute, and Delete Attribute operations.

A server SHALL NOT delete attributes without receiving a request from a client until the object is destroyed. After an object is destroyed, the server MAY retain all, some or none of the object attributes, depending on the object type and server policy.

The second table in each subsection lists certain attribute characteristics (e.g., "SHALL always have a value"): Table 54 below explains the meaning of each characteristic that MAY appear in those tables. The server policy MAY further restrict these attribute characteristics.

SHALL always have a value	All Managed Objects that are of the Object Types for which this attribute applies, SHALL always have this attribute set once the object has been created or registered, up until the object has been destroyed.
Initially set by	Who is permitted to initially set the value of the attribute (if the attribute has never been set, or if all the attribute values have been deleted)?
Modifiable by server	Is the server allowed to change an existing value of the attribute without receiving a request from a client?
Modifiable by client	Is the client able to change an existing value of the attribute value once it has been set?
Deletable by client	Is the client able to delete an instance of the attribute?
Multiple instances permitted	Are multiple instances of the attribute permitted?
When implicitly set	Which operations MAY cause this attribute to be set even if the attribute is not specified in the operation request itself?
Applies to Object Types	Which Managed Objects MAY have this attribute set?

Table 54: Attribute Rules

3.1 Unique Identifier

The Unique Identifier is generated by the key management system to uniquely identify a Managed Object. It is only REQUIRED to be unique within the identifier space managed by a single key management system, however this identifier SHOULD be globally unique in order to allow for a key management domain export of such objects. This attribute SHALL be assigned by the key management system at creation or registration time, and then SHALL NOT be changed or deleted before the object is destroyed.

Object	Encoding	
Unique Identifier	Text String	

Table 55: Unique Identifier Attribute

SHALL always have a value	Yes
Initially set by	Server
Modifiable by server	No
Modifiable by client	No
Deletable by client	No
Multiple instances permitted	No
When implicitly set	Create, Create Key Pair, Register, Derive Key, Certify, Re-certify, Re-key, Re-key Key Pair
Applies to Object Types	All Objects

Table 56: Unique Identifier Attribute Rules

3.2 Name

The *Name* attribute is a structure (see Table 57) used to identify and locate an object. This attribute is assigned by the client, and the *Name Value* is intended to be in a form that humans are able to interpret. The key management system MAY specify rules by which the client creates valid names. Clients are informed of such rules by a mechanism that is not specified by this standard. Names SHALL be unique within a given key management domain, but are NOT REQUIRED to be globally unique.

Object	Encoding	REQUIRED
Name	Structure	
Name Value	Text String	Yes
Name Type	Enumeration, see 9.1.3.2.11	Yes

Table 57: Name Attribute Structure

SHALL always have a value	No
Initially set by	Client
Modifiable by server	Yes
Modifiable by client	Yes
Deletable by client	Yes
Multiple instances permitted	Yes
When implicitly set	Re-key, Re-key Key Pair, Re-certify
Applies to Object Types	All Objects

Table 58: Name Attribute Rules

3.3 Object Type

The *Object Type* of a Managed Object (e.g., public key, private key, symmetric key, etc.) SHALL be set by the server when the object is created or registered and then SHALL NOT be changed or deleted before the object is destroyed.

Object	Encoding
Object Type	Enumeration, see 9.1.3.2.12

Table 59: Object Type Attribute

SHALL always have a value	Yes
Initially set by	Server
Modifiable by server	No
Modifiable by client	No
Deletable by client	No
Multiple instances permitted	No
When implicitly set	Create, Create Key Pair, Register, Derive Key, Certify, Re-certify, Re-key, Re-key Key Pair
Applies to Object Types	All Objects

Table 60: Object Type Attribute Rules

3.4 Cryptographic Algorithm

The *Cryptographic Algorithm* of an object. The Cryptographic Algorithm of a Certificate object identifies the algorithm for the public key contained within the Certificate. The digital signature algorithm used to sign the Certificate is identified in the Digital Signature Algorithm attribute defined in Section 3.16. This attribute SHALL be set by the server when the object is created or registered and then SHALL NOT be changed or deleted before the object is destroyed.

Object	Encoding
Cryptographic Algorithm	Enumeration, see 9.1.3.2.13

Table 61: Cryptographic Algorithm Attribute

SHALL always have a value	Yes
Initially set by	Server
Modifiable by server	No
Modifiable by client	No
Deletable by client	No
Multiple instances permitted	No
When implicitly set	Certify, Create, Create Key Pair, Re-certify, Register, Derive Key, Re-key, Re-key Key Pair
Applies to Object Types	Keys, Certificates, Templates

Table 62: Cryptographic Algorithm Attribute Rules

3.5 Cryptographic Length

For keys, *Cryptographic Length* is the length in bits of the clear-text cryptographic key material of the Managed Cryptographic Object. For certificates, *Cryptographic Length* is the length in bits of the public

key contained within the Certificate. This attribute SHALL be set by the server when the object is created or registered, and then SHALL NOT be changed or deleted before the object is destroyed.

Object	Encoding
Cryptographic Length	Integer

Table 63: Cryptographic Length Attribute

SHALL always have a value	Yes
Initially set by	Server
Modifiable by server	No
Modifiable by client	No
Deletable by client	No
Multiple instances permitted	No
When implicitly set	Certify, Create, Create Key Pair, Re-certify, Register, Derive Key, Re-key, Re-key Key Pair
Applies to Object Types	Keys, Certificates, Templates

Table 64: Cryptographic Length Attribute Rules

3.6 Cryptographic Parameters

The *Cryptographic Parameters* attribute is a structure (see Table 65) that contains a set of OPTIONAL fields that describe certain cryptographic parameters to be used when performing cryptographic operations using the object. Specific fields MAY pertain only to certain types of Managed Cryptographic Objects. The Cryptographic Parameters attribute of a Certificate object identifies the cryptographic parameters of the public key contained within the Certificate.

The Cryptographic Algorithm is also used to specify the parameters for cryptographic operations. For operations involving digital signatures, either the Digital Signature Algorithm can be specified or the Cryptographic Algorithm and Hashing Algorithm combination can be specified.

Random IV can be used to request that the KMIP server generate an appropriate IV for a cryptographic operation that uses an IV. The generated Random IV is returned in the response to the cryptographic operation.

IV Length is the length of the Initialization Vector in bits. This parameter SHALL be provided when the specified Block Cipher Mode supports variable IV lengths such as CTR or GCM.

Tag Length is the length of the authentication tag in bytes. This parameter SHALL be provided when the Block Cipher Mode is GCM or CCM.

The IV used with counter modes of operation (e.g., CTR and GCM) cannot repeat for a given cryptographic key. To prevent an IV/key reuse, the IV is often constructed of three parts: a fixed field, an invocation field, and a counter as described in **[SP800-38A]** and **[SP800-38D]**. The Fixed Field Length is the length of the fixed field portion of the IV in bits. The Invocation Field Length is the length of the invocation field portion of the IV in bits. The Counter Length is the length of the counter portion of the IV in bits.

Initial Counter Value is the starting counter value for CTR mode (for [RFC3686] it is 1).

Object	Encoding	REQUIRED
Cryptographic Parameters	Structure	
Block Cipher Mode	Enumeration, see 9.1.3.2.14	No
Padding Method	Enumeration, see 9.1.3.2.15	No
Hashing Algorithm	Enumeration, see 9.1.3.2.16	No
Key Role Type	Enumeration, see 9.1.3.2.17	No
Digital Signature Algorithm	Enumeration, see 9.1.3.2.7	No
Cryptographic Algorithm	Enumeration, see 9.1.3.2.13	No
Random IV	Boolean	No
IV Length	Integer	No unless Block Cipher Mode supports variable IV lengths
Tag Length	Integer	No unless Block Cipher Mode is GCM
Fixed Field Length	Integer	No
Invocation Field Length	Integer	No
Counter Length	Integer	No
Initial Counter Value	Integer	No
Salt Length	Integer	No (if omitted, defaults to the block size of the Mask Generator Hashing Algorithm)
Mask Generator	Enumeration, see 9.1.3.2.49	No (if omitted defaults to MGF1).
Mask Generator Hashing Algorithm	Enumeration, see 9.1.3.2.16	No. (if omitted defaults to SHA- 1).
P Source	Byte String	No (if omitted, defaults to an empty byte string for encoding input P in OAEP padding)
Trailer Field	Integer	No (if omitted, defaults to the standard one-byte trailer in PSS padding)

Table 65: Cryptographic Parameters Attribute Structure

SHALL always have a value	No
Initially set by	Client
Modifiable by server	No
Modifiable by client	Yes
Deletable by client	Yes
Multiple instances permitted	Yes
When implicitly set	Re-key, Re-key Key Pair, Re-certify
Applies to Object Types	Keys, Certificates, Templates

Table 66: Cryptographic Parameters Attribute Rules

Key Role Type definitions match those defined in ANSI X9 TR-31 **[X9 TR-31]** and are defined in Table 67:

BDKBase Derivation Key (ANSI X9.24 DUKPT key derivation)CVKCard Verification Key (CVV/signature strip number validation)DEKData Encryption Key (General Data Encryption)MKACEMV/chip card Master Key: Application CryptogramsMKSMCEMV/chip card Master Key: Secure Messaging for ConfidentialityMKSM1EMV/chip card Master Key: Secure Messaging for IntegrityMKDAEMV/chip card Master Key: Data Authentication CodeMKDNEMV/chip card Master Key: Dynamic NumbersMKCPEMV/chip card Master Key: Card PersonalizationMKOTHEMV/chip card Master Key: OtherKEKKey Encryption or Wrapping KeyMAC16609ISO16609 MAC Algorithm 1MAC97971ISO9797-1 MAC Algorithm 2MAC97972ISO9797-1 MAC Algorithm 3 (Note this is commonly known as X9.19 Retail MAC)MAC97975ISO9797-1 MAC Algorithm 5ZPKPIN Block Encryption KeyPVKIBMPIN Verification Key, IBM 3624 AlgorithmPVKOTHPIN Verification Key, Other Algorithm			
DEKData Encryption Key (General Data Encryption)MKACEMV/chip card Master Key: Application CryptogramsMKSMCEMV/chip card Master Key: Secure Messaging for ConfidentialityMKSMIEMV/chip card Master Key: Secure Messaging for IntegrityMKDACEMV/chip card Master Key: Data Authentication CodeMKDNEMV/chip card Master Key: Dynamic NumbersMKCPEMV/chip card Master Key: Card PersonalizationMKOTHEMV/chip card Master Key: OtherKEKKey Encryption or Wrapping KeyMAC16609ISO16609 MAC Algorithm 1MAC97971ISO9797-1 MAC Algorithm 2MAC97972ISO9797-1 MAC Algorithm 3 (Note this is commonly known as X9.19 Retail MAC)MAC97975ISO9797-1 MAC Algorithm 5ZPKPIN Block Encryption KeyPVKIBMPIN Verification Key, VISA PVV Algorithm	BDK	Base Derivation Key (ANSI X9.24 DUKPT key derivation)	
MKACEMV/chip card Master Key: Application CryptogramsMKSMCEMV/chip card Master Key: Secure Messaging for ConfidentialityMKSMIEMV/chip card Master Key: Secure Messaging for IntegrityMKDACEMV/chip card Master Key: Data Authentication CodeMKDNEMV/chip card Master Key: Dynamic NumbersMKCPEMV/chip card Master Key: Card PersonalizationMKOTHEMV/chip card Master Key: OtherKEKKey Encryption or Wrapping KeyMAC16609ISO16609 MAC Algorithm 1MAC97971ISO9797-1 MAC Algorithm 2MAC97973ISO9797-1 MAC Algorithm 3 (Note this is commonly known as X9.19 Retail MAC)MAC97974ISO9797-1 MAC Algorithm 4MAC97975ISO9797-1 MAC Algorithm 5ZPKPIN Block Encryption KeyPVKIBMPIN Verification Key, VISA PVV Algorithm	CVK	Card Verification Key (CVV/signature strip number validation)	
MKSMCEMV/chip card Master Key: Secure Messaging for ConfidentialityMKSMIEMV/chip card Master Key: Secure Messaging for IntegrityMKDACEMV/chip card Master Key: Data Authentication CodeMKDNEMV/chip card Master Key: Dynamic NumbersMKCPEMV/chip card Master Key: Card PersonalizationMKOTHEMV/chip card Master Key: OtherKEKKey Encryption or Wrapping KeyMAC16609ISO16609 MAC Algorithm 1MAC97971ISO9797-1 MAC Algorithm 1MAC97972ISO9797-1 MAC Algorithm 3 (Note this is commonly known as X9.19 Retail MAC)MAC97974ISO9797-1 MAC Algorithm 4MAC97975ISO9797-1 MAC Algorithm 5ZPKPIN Block Encryption KeyPVKIBMPIN Verification Key, IBM 3624 Algorithm	DEK	Data Encryption Key (General Data Encryption)	
MKSMIEMV/chip card Master Key: Secure Messaging for IntegrityMKDACEMV/chip card Master Key: Data Authentication CodeMKDNEMV/chip card Master Key: Dynamic NumbersMKCPEMV/chip card Master Key: Card PersonalizationMKOTHEMV/chip card Master Key: OtherKEKKey Encryption or Wrapping KeyMAC16609ISO16609 MAC Algorithm 1MAC97971ISO9797-1 MAC Algorithm 2MAC97972ISO9797-1 MAC Algorithm 3 (Note this is commonly known as X9.19 Retail MAC)MAC97974ISO9797-1 MAC Algorithm 4MAC97975ISO9797-1 MAC Algorithm 5ZPKPIN Block Encryption KeyPVKIBMPIN Verification Key, VISA PVV Algorithm	MKAC	EMV/chip card Master Key: Application Cryptograms	
MKDACEMV/chip card Master Key: Data Authentication CodeMKDNEMV/chip card Master Key: Dynamic NumbersMKCPEMV/chip card Master Key: Card PersonalizationMKOTHEMV/chip card Master Key: OtherKEKKey Encryption or Wrapping KeyMAC16609ISO16609 MAC Algorithm 1MAC97971ISO9797-1 MAC Algorithm 1MAC97972ISO9797-1 MAC Algorithm 3 (Note this is commonly known as X9.19 Retail MAC)MAC97975ISO9797-1 MAC Algorithm 4MAC97975ISO9797-1 MAC Algorithm 5ZPKPIN Block Encryption KeyPVKIBMPIN Verification Key, IBM 3624 AlgorithmPVKPVVPIN Verification Key, VISA PVV Algorithm	MKSMC	EMV/chip card Master Key: Secure Messaging for Confidentiality	
MKDNEMV/chip card Master Key: Dynamic NumbersMKCPEMV/chip card Master Key: Card PersonalizationMKOTHEMV/chip card Master Key: OtherKEKKey Encryption or Wrapping KeyMAC16609ISO16609 MAC Algorithm 1MAC97971ISO9797-1 MAC Algorithm 1MAC97972ISO9797-1 MAC Algorithm 2MAC97973ISO9797-1 MAC Algorithm 3 (Note this is commonly known as X9.19 Retail MAC)MAC97974ISO9797-1 MAC Algorithm 4MAC97975ISO9797-1 MAC Algorithm 5ZPKPIN Block Encryption KeyPVKIBMPIN Verification Key, IBM 3624 AlgorithmPVKPVVPIN Verification Key, VISA PVV Algorithm	MKSMI	EMV/chip card Master Key: Secure Messaging for Integrity	
MKCPEMV/chip card Master Key: Card PersonalizationMKOTHEMV/chip card Master Key: OtherKEKKey Encryption or Wrapping KeyMAC16609ISO16609 MAC Algorithm 1MAC97971ISO9797-1 MAC Algorithm 1MAC97972ISO9797-1 MAC Algorithm 2MAC97973ISO9797-1 MAC Algorithm 3 (Note this is commonly known as X9.19 Retail MAC)MAC97974ISO9797-1 MAC Algorithm 4MAC97975ISO9797-1 MAC Algorithm 5ZPKPIN Block Encryption KeyPVKIBMPIN Verification Key, IBM 3624 Algorithm	MKDAC	EMV/chip card Master Key: Data Authentication Code	
MKOTHEMV/chip card Master Key: OtherKEKKey Encryption or Wrapping KeyMAC16609ISO16609 MAC Algorithm 1MAC97971ISO9797-1 MAC Algorithm 1MAC97972ISO9797-1 MAC Algorithm 2MAC97973ISO9797-1 MAC Algorithm 3 (Note this is commonly known as X9.19 Retail MAC)MAC97974ISO9797-1 MAC Algorithm 4MAC97975ISO9797-1 MAC Algorithm 5ZPKPIN Block Encryption KeyPVKIBMPIN Verification Key, IBM 3624 AlgorithmPVKPVVPIN Verification Key, VISA PVV Algorithm	MKDN	EMV/chip card Master Key: Dynamic Numbers	
KEKKey Encryption or Wrapping KeyMAC16609ISO16609 MAC Algorithm 1MAC97971ISO9797-1 MAC Algorithm 1MAC97972ISO9797-1 MAC Algorithm 2MAC97973ISO9797-1 MAC Algorithm 3 (Note this is commonly known as X9.19 Retail MAC)MAC97974ISO9797-1 MAC Algorithm 4MAC97975ISO9797-1 MAC Algorithm 5ZPKPIN Block Encryption KeyPVKIBMPIN Verification Key, IBM 3624 AlgorithmPVKPVVPIN Verification Key, VISA PVV Algorithm	MKCP	EMV/chip card Master Key: Card Personalization	
MAC16609ISO16609 MAC Algorithm 1MAC97971ISO9797-1 MAC Algorithm 1MAC97972ISO9797-1 MAC Algorithm 2MAC97973ISO9797-1 MAC Algorithm 3 (Note this is commonly known as X9.19 Retail MAC)MAC97974ISO9797-1 MAC Algorithm 4MAC97975ISO9797-1 MAC Algorithm 5ZPKPIN Block Encryption KeyPVKIBMPIN Verification Key, IBM 3624 AlgorithmPVKPVVPIN Verification Key, VISA PVV Algorithm	МКОТН	EMV/chip card Master Key: Other	
MAC97971ISO9797-1 MAC Algorithm 1MAC97972ISO9797-1 MAC Algorithm 2MAC97973ISO9797-1 MAC Algorithm 3 (Note this is commonly known as X9.19 Retail MAC)MAC97974ISO9797-1 MAC Algorithm 4MAC97975ISO9797-1 MAC Algorithm 5ZPKPIN Block Encryption KeyPVKIBMPIN Verification Key, IBM 3624 AlgorithmPVKPVVPIN Verification Key, VISA PVV Algorithm	KEK	Key Encryption or Wrapping Key	
MAC97972ISO9797-1 MAC Algorithm 2MAC97973ISO9797-1 MAC Algorithm 3 (Note this is commonly known as X9.19 Retail MAC)MAC97974ISO9797-1 MAC Algorithm 4MAC97975ISO9797-1 MAC Algorithm 5ZPKPIN Block Encryption KeyPVKIBMPIN Verification Key, IBM 3624 AlgorithmPVKPVVPIN Verification Key, VISA PVV Algorithm	MAC16609	ISO16609 MAC Algorithm 1	
MAC97973ISO9797-1 MAC Algorithm 3 (Note this is commonly known as X9.19 Retail MAC)MAC97974ISO9797-1 MAC Algorithm 4MAC97975ISO9797-1 MAC Algorithm 5ZPKPIN Block Encryption KeyPVKIBMPIN Verification Key, IBM 3624 AlgorithmPVKPVVPIN Verification Key, VISA PVV Algorithm	MAC97971	ISO9797-1 MAC Algorithm 1	
X9.19 Retail MAC)MAC97974ISO9797-1 MAC Algorithm 4MAC97975ISO9797-1 MAC Algorithm 5ZPKPIN Block Encryption KeyPVKIBMPIN Verification Key, IBM 3624 AlgorithmPVKPVVPIN Verification Key, VISA PVV Algorithm	MAC97972	ISO9797-1 MAC Algorithm 2	
MAC97975 ISO9797-1 MAC Algorithm 5 ZPK PIN Block Encryption Key PVKIBM PIN Verification Key, IBM 3624 Algorithm PVKPVV PIN Verification Key, VISA PVV Algorithm	MAC97973		
ZPK PIN Block Encryption Key PVKIBM PIN Verification Key, IBM 3624 Algorithm PVKPVV PIN Verification Key, VISA PVV Algorithm	MAC97974	ISO9797-1 MAC Algorithm 4	
PVKIBM PIN Verification Key, IBM 3624 Algorithm PVKPVV PIN Verification Key, VISA PVV Algorithm	MAC97975	ISO9797-1 MAC Algorithm 5	
PVKPVV PIN Verification Key, VISA PVV Algorithm	ZPK	PIN Block Encryption Key	
	PVKIBM	PIN Verification Key, IBM 3624 Algorithm	
PVKOTH PIN Verification Key, Other Algorithm	PVKPVV	PIN Verification Key, VISA PVV Algorithm	
	PVKOTH	PIN Verification Key, Other Algorithm	

Table 67: Key Role Types

Accredited Standards Committee X9, Inc. - Financial Industry Standards (www.x9.org) contributed to Table 67. Key role names and descriptions are derived from material in the Accredited Standards Committee X9, Inc.'s Technical Report "TR-31 2010 Interoperable Secure Key Exchange Key Block Specification for Symmetric Algorithms" and used with the permission of Accredited Standards Committee X9, Inc. in an effort to improve interoperability between X9 standards and OASIS KMIP. The complete ANSI X9 TR-31 is available at www.x9.org.

3.7 Cryptographic Domain Parameters

The *Cryptographic Domain Parameters* attribute is a structure (see Table 68) that contains a set of OPTIONAL fields that MAY need to be specified in the Create Key Pair Request Payload. Specific fields MAY only pertain to certain types of Managed Cryptographic Objects.

The domain parameter Qlength correponds to the bit length of parameter Q (refer to **[SEC2]** and **[SP800-56A]**). Qlength applies to algorithms such as DSA and DH. The bit length of parameter P (refer to **[SEC2]** and **[SP800-56A]**) is specified separately by setting the Cryptographic Length attribute.

Recommended Curve is applicable to elliptic curve algorithms such as ECDSA, ECDH, and ECMQV.

Object	Encoding	Required
Cryptographic Domain Parameters	Structure	Yes
Qlength	Integer	No
Recommended Curve	Enumeration, see 9.1.3.2.5	No

Table 68: Cryptographic Domain Parameters Attribute Structure

Shall always have a value	No
Initially set by	Client
Modifiable by server	No
Modifiable by client	No
Deletable by client	No
Multiple instances permitted	No
When implicitly set	Re-key, Re-key Key Pair
Applies to Object Types	Asymmetric Keys, Templates

Table 69: Cryptographic Domain Parameters Attribute Rules

3.8 Certificate Type

The *Certificate Type* attribute is a type of certificate (e.g., X.509). The PGP certificate type is deprecated as of version 1.2 of this specification and MAY be removed from subsequent versions of the specification.

The *Certificate Type* value SHALL be set by the server when the certificate is created or registered and then SHALL NOT be changed or deleted before the object is destroyed.

Object	Encoding	
Certificate Type	Enumeration, see 9.1.3.2.6	

Table 70: Certificate Type Attribute

SHALL always have a value	Yes
Initially set by	Server
Modifiable by server	No
Modifiable by client	No
Deletable by client	No
Multiple instances permitted	No
When implicitly set	Register, Certify, Re-certify
Applies to Object Types	Certificates

Table 71: Certificate Type Attribute Rules

3.9 Certificate Length

The *Certificate Length* attribute is the length in bytes of the Certificate object. The *Certificate Length* SHALL be set by the server when the object is created or registered, and then SHALL NOT be changed or deleted before the object is destroyed.

Object	Encoding
Certificate Length	Integer

Table 72: Certificate Length Attribute

SHALL always have a value	Yes
Initially set by	Server
Modifiable by server	No
Modifiable by client	No
Deletable by client	No
Multiple instances permitted	No
When implicitly set	Register, Certify, Re-certify
Applies to Object Types	Certificates

Table 73: Certificate Length Attribute Rules

3.10 X.509 Certificate Identifier

The X.509 Certificate Identifier attribute is a structure (see Table 74) used to provide the identification of an X.509 public key certificate. The X.509 Certificate Identifier contains the Issuer Distinguished Name (i.e., from the Issuer field of the X.509 certificate) and the Certificate Serial Number (i.e., from the Serial Number field of the X.509 certificate). The X.509 Certificate Identifier SHALL be set by the server when the X.509 certificate is created or registered and then SHALL NOT be changed or deleted before the object is destroyed.

Object	Encoding	REQUIRED
X.509 Certificate Identifier	Structure	
Issuer Distinguished Name	Byte String	Yes
Certificate Serial Number	Byte String	Yes

Table 74: X.509 Certificate Identifier Attribute Structure

SHALL always have a value	Yes
Initially set by	Server
Modifiable by server	No
Modifiable by client	No
Deletable by client	No
Multiple instances permitted	No
When implicitly set	Register, Certify, Re-certify
Applies to Object Types	X.509 Certificates

Table 75: X.509 Certificate Identifier Attribute Rules

3.11 X.509 Certificate Subject

The X.509 Certificate Subject attribute is a structure (see Table 76) used to identify the subject of a X.509 certificate. The X.509 Certificate Subject contains the Subject Distinguished Name (i.e., from the Subject field of the X.509 certificate). It MAY include one or more alternative names (e.g., email address, IP address, DNS name) for the subject of the X.509 certificate (i.e., from the Subject Alternative Name extension within the X.509 certificate). The X.509 Certificate Subject SHALL be set by the server based on the information it extracts from the X.509 certificate that is created (as a result of a Certify or a Recertify operation) or registered (as part of a Register operation) and SHALL NOT be changed or deleted before the object is destroyed.

If the Subject Alternative Name extension is included in the X.509 certificate and is marked critical within the X.509 certificate itself, then an X.509 certificate MAY be issued with the subject field left blank. Therefore an empty string is an acceptable value for the Subject Distinguished Name.

Object	Encoding	REQUIRED
X.509 Certificate Subject	Structure	
Subject Distinguished Name	Byte String	Yes, but MAY be the empty string
Subject Alternative Name	Byte String	Yes, if the Subject Distinguished Name is an empty string. MAY be repeated

Table 76: X.509 Certificate Subject Attribute Structure

SHALL always have a value	Yes
Initially set by	Server
Modifiable by server	No
Modifiable by client	No
Deletable by client	No
Multiple instances permitted	No
When implicitly set	Register, Certify, Re-certify
Applies to Object Types	X.509 Certificates

Table 77: X.509 Certificate Subject Attribute Rules

3.12 X.509 Certificate Issuer

The X.509 Certificate Issuer attribute is a structure (see Table 82) used to identify the issuer of a X.509 certificate, containing the Issuer Distinguished Name (i.e., from the Issuer field of the X.509 certificate). It MAY include one or more alternative names (e.g., email address, IP address, DNS name) for the issuer of the certificate (i.e., from the Issuer Alternative Name extension within the X.509 certificate). The server SHALL set these values based on the information it extracts from a X.509 certificate that is created as a result of a Certify or a Re-certify operation or is sent as part of a Register operation. These values SHALL NOT be changed or deleted before the object is destroyed.

Object	Encoding	REQUIRED
X.509 Certificate Issuer	Structure	
Issuer Distinguished Name	Byte String	Yes
Issuer Alternative Name	Byte String	No, MAY be repeated

Table 78: X.509 Certificate Issuer Attribute Structure

SHALL always have a value	Yes
Initially set by	Server
Modifiable by server	No
Modifiable by client	No
Deletable by client	No
Multiple instances permitted	No
When implicitly set	Register, Certify, Re-certify
Applies to Object Types	X.509 Certificates

Table 79: X.509 Certificate Issuer Attribute Rules

3.13 Certificate Identifier

This attribute is deprecated as of version 1.1 of this specification and MAY be removed from subsequent versions of this specification. The X.509 Certificate Identifier attribute (see Section 3.10) SHOULD be used instead.

The *Certificate Identifier* attribute is a structure (see Table 80) used to provide the identification of a certificate. For X.509 certificates, it contains the Issuer Distinguished Name (i.e., from the Issuer field of the certificate) and the Certificate Serial Number (i.e., from the Serial Number field of the certificate). For PGP certificates, the Issuer contains the OpenPGP Key ID of the key issuing the signature (the signature that represents the certificate). The Certificate Identifier SHALL be set by the server when the certificate is created or registered and then SHALL NOT be changed or deleted before the object is destroyed.

Object	Encoding	REQUIRED
Certificate Identifier	Structure	
Issuer	Text String	Yes
Serial Number	Text String	Yes (for X.509 certificates) / No (for PGP certificates since they do not contain a serial number)

SHALL always have a value	Yes
Initially set by	Server
Modifiable by server	No
Modifiable by client	No
Deletable by client	No
Multiple instances permitted	No
When implicitly set	Register, Certify, Re-certify
Applies to Object Types	Certificates

Table 81: Certificate Identifier Attribute Rules

3.14 Certificate Subject

This attribute is deprecated as of version 1.1 of this specification and MAY be removed from subsequent versions of this specification. The X.509 Certificate Subject attribute (see Section 3.11) SHOULD be used instead.

The *Certificate Subject* attribute is a structure (see Table 82) used to identify the subject of a certificate. For X.509 certificates, it contains the Subject Distinguished Name (i.e., from the Subject field of the certificate). It MAY include one or more alternative names (e.g., email address, IP address, DNS name) for the subject of the certificate (i.e., from the Subject Alternative Name extension within the certificate). For PGP certificates, the Certificate Subject Distinguished Name contains the content of the first User ID packet in the PGP certificate (that is, the first User ID packet after the Public-Key packet in the transferable public key that forms the PGP certificate that is created (as a result of a Certify or a Re-certify operation) or registered (as part of a Register operation) and SHALL NOT be changed or deleted before the object is destroyed.

If the Subject Alternative Name extension is included in the certificate and is marked *CRITICAL* (i.e., within the certificate itself), then it is possible to issue an X.509 certificate where the subject field is left blank. Therefore an empty string is an acceptable value for the Certificate Subject Distinguished Name.

Object	Encoding	REQUIRED
Certificate Subject	Structure	
Certificate Subject Distinguished Name	Text String	Yes, but MAY be the empty string
Certificate Subject Alternative Name	Text String	No, MAY be repeated

Table 82: Certificate Subject Attribute Structure

SHALL always have a value	Yes
Initially set by	Server
Modifiable by server	No
Modifiable by client	No
Deletable by client	No
Multiple instances permitted	No
When implicitly set	Register, Certify, Re-certify
Applies to Object Types	Certificates

Table 83: Certificate Subject Attribute Rules

3.15 Certificate Issuer

This attribute is deprecated as of version 1.1 of this specification and MAY be removed from subsequent versions of this specification. The X.509 Certificate Issuer attribute (see Section 3.12) SHOULD be used instead.

The *Certificate Issuer* attribute is a structure (see Table 85) used to identify the issuer of a certificate, containing the Issuer Distinguished Name (i.e., from the Issuer field of the certificate). It MAY include one or more alternative names (e.g., email address, IP address, DNS name) for the issuer of the certificate (i.e., from the Issuer Alternative Name extension within the certificate). The server SHALL set these values based on the information it extracts from a certificate that is created as a result of a Certify or a Re-certify operation or is sent as part of a Register operation. These values SHALL NOT be changed or deleted before the object is destroyed.

Object	Encoding	REQUIRED
Certificate Issuer	Structure	
Certificate Issuer Distinguished Name	Text String	Yes
Certificate Issuer Alternative Name	Text String	No, MAY be repeated

Table 84: Certificate Issuer Attribute Structure

SHALL always have a value	Yes
Initially set by	Server
Modifiable by server	No
Modifiable by client	No
Deletable by client	No
Multiple instances permitted	No
When implicitly set	Register, Certify, Re-certify
Applies to Object Types	Certificates

Table 85: Certificate Issuer Attribute Rules

3.16 Digital Signature Algorithm

The *Digital Signature Algorithm* attribute identifies the digital signature algorithm associated with a digitally signed object (e.g., Certificate). This attribute SHALL be set by the server when the object is created or registered and then SHALL NOT be changed or deleted before the object is destroyed.

Object	Encoding
Digital Signature Algorithm	Enumeration, see 9.1.3.2.7

Table 86: Digital Signature Algorithm Attribute

SHALL always have a value	Yes
Initially set by	Server
Modifiable by server	No
Modifiable by client	No
Deletable by client	No
Multiple instances permitted	Yes for PGP keys. No for X.509 certificates.
When implicitly set	Certify, Re-certify, Register
Applies to Object Types	Certificates, PGP keys

Table 87: Digital Signature Algorithm Attribute Rules

3.17 Digest

The *Digest* attribute is a structure (see Table 88) that contains the digest value of the key or secret data (i.e., digest of the Key Material), certificate (i.e., digest of the Certificate Value), or opaque object (i.e., digest of the Opaque Data Value). If the Key Material is a Byte String, then the Digest Value SHALL be calculated on this Byte String. If the Key Material is a structure, then the Digest Value SHALL be calculated on the TTLV-encoded (see Section 9.1) Key Material structure. The Key Format Type field in the Digest attribute indicates the format of the Managed Object from which the Digest Value was calculated. Multiple digests MAY be calculated using different algorithms listed in Section 9.1.3.2.16 and/or key format types listed in Section 9.1.3.2.3. If this attribute exists, then it SHALL have a mandatory attribute instance computed with the SHA-256 hashing algorithm. For objects registered by a client, the server SHALL compute the digest of the mandatory attribute instance using the Key Format Type of the registered object. In all other cases, the server MAY use any Key Format Type when computing the digest of the mandatory attribute instance, provided it is able to serve the object to clients in that same format. The digest(s) are static and SHALL be set by the server when the object is created or registered, provided that the server has access to the Key Material or the Digest Value (possibly obtained via out-of-band mechanisms).

Object	Encoding	REQUIRED
Digest	Structure	
Hashing Algorithm	Enumeration, see 9.1.3.2.16	Yes
Digest Value	Byte String	Yes, if the server has access to the Digest Value or the Key Material (for keys and secret data), the Certificate Value (for certificates) or the Opaque Data Value (for opaque objects).
Key Format Type	Enumeration, see 9.1.3.2.3	Yes, if the Managed Object is a key or secret data object.

Table 88: Digest Attribute Structure

SHALL always have a value	Yes, if the server has access to the Digest Value or the Key Material (for keys and secret data), the Certificate Value (for certificates) or the Opaque Data Value (for opaque objects).
Initially set by	Server
Modifiable by server	No
Modifiable by client	No
Deletable by client	No
Multiple instances permitted	Yes
When implicitly set	Create, Create Key Pair, Register, Derive Key, Certify, Re-certify, Re-key, Re-key Key Pair
Applies to Object Types	All Cryptographic Objects, Opaque Objects

Table 89: Digest Attribute Rules

3.18 Operation Policy Name

The *Operation Policy Name* Attribute is deprecated as of version 1.3 of this specification and MAY be removed from subsequent versions of the specification.

An operation policy controls what entities MAY perform which key management operations on the object. The content of the *Operation Policy Name* attribute is the name of a policy object known to the key management system and, therefore, is server dependent. The named policy objects are created and managed using mechanisms outside the scope of the protocol. The policies determine what entities MAY perform specified operations on the object, and which of the object's attributes MAY be modified or deleted. The Operation Policy Name attribute SHOULD be set when operations that result in a new Managed Object on the server are executed. It is set either explicitly or via some default set by the server, which then applies the named policy to all subsequent operations on the object.

Object	Encoding
Operation Policy Name	Text String

Table 90: Operation Policy Name Attribute

SHALL always have a value	No
Initially set by	Server or Client
Modifiable by server	Yes
Modifiable by client	No
Deletable by client	No
Multiple instances permitted	No
When implicitly set	Create, Create Key Pair, Register, Derive Key, Certify, Re-certify, Re-key, Re-key Key Pair
Applies to Object Types	All Objects

Table 91: Operation Policy Name Attribute Rules

3.18.1 Operations outside of operation policy control

Some of the operations SHOULD be allowed for any client at any time, without respect to operation policy. These operations are:

- Create
- Create Key Pair
- Register
- Certify
- Re-certify
- Validate
- Query
- Cancel
- Poll

3.18.2 Default Operation Policy

A key management system implementation MAY implement a named operation policy, which is used for objects when the *Operation Policy* attribute is not specified by the Client in operations that result in a new Managed Object on the server, or in a template specified in these operations. This policy is named *default*. It specifies the following rules for operations on objects created or registered with this policy, depending on the object type.

3.18.2.1 Default Operation Policy for Secret Objects

This policy applies to Symmetric Keys, Private Keys, Split Keys, Secret Data, and Opaque Objects.

The Default Operation Policy for Template Objects is deprecated as of version 1.3 of this specification and MAY be removed from subsequent versions of the specification.

Default Operation Policy for Secret Objects	
Operation	Policy
Re-key	Allowed to owner only
Re-key Key Pair	Allowed to owner only
Derive Key	Allowed to owner only
Locate	Allowed to owner only
Check	Allowed to owner only
Get	Allowed to owner only
Get Attributes	Allowed to owner only
Get Attribute List	Allowed to owner only
Add Attribute	Allowed to owner only
Modify Attribute	Allowed to owner only
Delete Attribute	Allowed to owner only
Obtain Lease	Allowed to owner only
Get Usage Allocation	Allowed to owner only
Activate	Allowed to owner only
Revoke	Allowed to owner only
Destroy	Allowed to owner only
Archive	Allowed to owner only
Recover	Allowed to owner only

Table 92: Default Operation Policy for Secret Objects

3.18.2.2 Default Operation Policy for Certificates and Public Key Objects

This policy applies to Certificates and Public Keys.

The Default Operation Policy for Template Objects is deprecated as of version 1.3 of this specification and MAY be removed from subsequent versions of the specification.

Default Operation Policy for Certificates and Public Key Objects		
Operation	Policy	
Locate	Allowed to all	
Check	Allowed to all	
Get	Allowed to all	
Get Attributes	Allowed to all	
Get Attribute List	Allowed to all	
Add Attribute	Allowed to owner only	
Modify Attribute	Allowed to owner only	
Delete Attribute	Allowed to owner only	
Obtain Lease	Allowed to all	
Activate	Allowed to owner only	
Revoke	Allowed to owner only	
Destroy	Allowed to owner only	
Archive	Allowed to owner only	
Recover	Allowed to owner only	

Table 93: Default Operation Policy for Certificates and Public Key Objects

3.18.2.3 Default Operation Policy for Template Objects

The Default Operation Policy for Template Objects is deprecated as of version 1.3 of this specification and MAY be removed from subsequent versions of the specification.

The operation policy specified as an attribute in the *Register* operation for a template object is the operation policy used for objects created using that template, and is not the policy used to control operations on the template itself. There is no mechanism to specify a policy used to control operations on template objects, so the default policy for template objects is always used for templates created by clients using the *Register* operation to create template objects.

Default Operation Policy for Private Template Objects	
Operation	Policy
Locate	Allowed to owner only
Get	Allowed to owner only
Get Attributes	Allowed to owner only
Get Attribute List	Allowed to owner only
Add Attribute	Allowed to owner only
Modify Attribute	Allowed to owner only
Delete Attribute	Allowed to owner only
Destroy	Allowed to owner only
Any operation referencing the Template using a Template- Attribute	Allowed to owner only

Table 94: Default Operation Policy for Private Template Objects

In addition to private template objects (which are controlled by the above policy, and which MAY be created by clients or the server), publicly known and usable templates MAY be created and managed by the server, with a default policy different from private template objects.

Default Operation Policy for Public Template Objects	
Operation	Policy
Locate	Allowed to all
Get	Allowed to all
Get Attributes	Allowed to all
Get Attribute List	Allowed to all
Add Attribute	Disallowed to all
Modify Attribute	Disallowed to all
Delete Attribute	Disallowed to all
Destroy	Disallowed to all
Any operation referencing the Template using a Template- Attribute	Allowed to all

Table 95: Default Operation Policy for Public Template Objects

3.19 Cryptographic Usage Mask

The *Cryptographic Usage Mask* attribute defines the cryptographic usage of a key. This is a bit mask that indicates to the client which cryptographic functions MAY be performed using the key, and which ones SHALL NOT be performed.

- Sign
- Verify
- Encrypt
- Decrypt
- Wrap Key
- Unwrap Key
- Export
- MAC Generate
- MAC Verify
- Derive Key
- Content Commitment
- Key Agreement
- Certificate Sign
- CRL Sign
- Generate Cryptogram
- Validate Cryptogram
- Translate Encrypt
- Translate Decrypt
- Translate Wrap
- Translate Unwrap

This list takes into consideration values that MAY appear in the Key Usage extension in an X.509 certificate. However, the list does not consider the additional usages that MAY appear in the Extended Key Usage extension.

X.509 Key Usage values SHALL be mapped to Cryptographic Usage Mask values in the following manner:

X.509 Key Usage to Cryptographic Usage Mask Mapping	
X.509 Key Usage Value	Cryptographic Usage Mask Value
digitalSignature	Sign or Verify
contentCommitment	Content Commitment (Non Repudiation)
keyEncipherment	Wrap Key or Unwrap Key
dataEncipherment	Encrypt or Decrypt
keyAgreement	Key Agreement
keyCertSign	Certificate Sign
cRLSign	CRL Sign
encipherOnly	Encrypt
decipherOnly	Decrypt

Table 96: X.509 Key Usage to Cryptographic Usage Mask Mapping

Object	Encoding
Cryptographic Usage Mask	Integer

Table 97: Cryptographic Usage Mask Attribute

SHALL always have a value	Yes
Initially set by	Server or Client
Modifiable by server	Yes
Modifiable by client	No
Deletable by client	No
Multiple instances permitted	No
When implicitly set	Create, Create Key Pair, Register, Derive Key, Certify, Re-certify, Re-key, Re-key Key Pair
Applies to Object Types	All Cryptographic Objects, Templates

Table 98: Cryptographic Usage Mask Attribute Rules

3.20 Lease Time

The *Lease Time* attribute defines a time interval for a Managed Cryptographic Object beyond which the client SHALL NOT use the object without obtaining another lease. This attribute always holds the initial length of time allowed for a lease, and not the actual remaining time. Once its lease expires, the client is only able to renew the lease by calling Obtain Lease. A server SHALL store in this attribute the maximum Lease Time it is able to serve and a client obtains the lease time (with Obtain Lease) that is less than or equal to the maximum Lease Time. This attribute is read-only for clients. It SHALL be modified by the server only.

Object	Encoding
Lease Time	Interval

Table 99: Lease Time Attribute

SHALL always have a value	No
Initially set by	Server
Modifiable by server	Yes
Modifiable by client	No
Deletable by client	No
Multiple instances permitted	No
When implicitly set	Create, Create Key Pair, Register, Derive Key, Certify, Re-certify, Re-key, Re-key Key Pair
Applies to Object Types	All Cryptographic Objects

Table 100: Lease Time Attribute Rules

3.21 Usage Limits

The Usage Limits attribute is a mechanism for limiting the usage of a Managed Cryptographic Object. It only applies to Managed Cryptographic Objects that are able to be used for applying cryptographic protection and it SHALL only reflect their usage for applying that protection (e.g., encryption, signing, etc.). This attribute does not necessarily exist for all Managed Cryptographic Objects, since some objects are able to be used without limit for cryptographically protecting data, depending on client/server policies. Usage for processing cryptographically protected data (e.g., decryption, verification, etc.) is not limited. The Usage Limits attribute has the three following fields:

- Usage Limits Total the total number of Usage Limits Units allowed to be protected. This is the total value for the entire life of the object and SHALL NOT be changed once the object begins to be used for applying cryptographic protection.
- Usage Limits Count the currently remaining number of Usage Limits Units allowed to be protected by the object.
- Usage Limits Unit The type of quantity for which this structure specifies a usage limit (e.g., byte, object).

When the attribute is initially set (usually during object creation or registration), the Usage Limits Count is set to the Usage Limits Total value allowed for the useful life of the object, and are decremented when the object is used. The server SHALL ignore the Usage Limits Count value if the attribute is specified in an operation that creates a new object. Changes made via the Modify Attribute operation reflect corrections to the Usage Limits Total value, but they SHALL NOT be changed once the Usage Limits Count value has changed by a Get Usage Allocation operation. The Usage Limits Count value SHALL NOT be set or modified by the client via the Add Attribute or Modify Attribute operations.

Object	Encoding	REQUIRED
Usage Limits	Structure	
Usage Limits Total	Long Integer	Yes
Usage Limits Count	Long Integer	Yes
Usage Limits Unit	Enumeration, see 9.1.3.2.31	Yes

Table 101: Usage Limits Attribute Structure

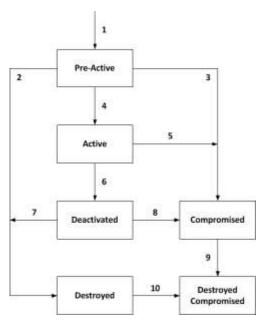
SHALL always have a value	No
Initially set by	Server (Total, Count, and Unit) or Client (Total and/or Unit only)
Modifiable by server	Yes
Modifiable by client	Yes (Total and/or Unit only, as long as Get Usage Allocation has not been performed)
Deletable by client	Yes, as long as Get Usage Allocation has not been performed
Multiple instances permitted	No
When implicitly set	Create, Create Key Pair, Register, Derive Key, Re-key, Re- key Key Pair, Get Usage Allocation
Applies to Object Types	Keys, Templates

Table 102: Usage Limits Attribute Rules

3.22 State

This attribute is an indication of the *State* of an object as known to the key management server. The State SHALL NOT be changed by using the Modify Attribute operation on this attribute. The State SHALL only be changed by the server as a part of other operations or other server processes. An object SHALL be in one of the following states at any given time. (Note: These states correspond to those described in **[SP800-57-1]**).

- *Pre-Active*: The object exists and SHALL NOT *Figure 1: Cryptographic Object States and Transitions* be used for any cryptographic purpose.
- Active: The object SHALL be transitioned to the Active state prior to being used for any cryptographic purpose. The object SHALL only be used for all cryptographic purposes that are allowed by its Cryptographic Usage Mask attribute. If a Process Start Date (see 3.25) attribute is set, then the object SHALL NOT be used for cryptographic purposes prior to the Process Start Date. If a Protect Stop Date (see 3.26) attribute is set, then the object SHALL NOT be used for cryptographic purposes after the Process Stop Date.
- Deactivated: The object SHALL NOT be used for applying cryptographic protection (e.g., encryption, signing, wrapping, MACing, deriving) . The object SHALL only be used for cryptographic purposes permitted by the Cryptographic Usage Mask attribute. The object SHOULD only be used to process cryptographically-protected information (e.g., decryption, signature verification, unwrapping, MAC verification under extraordinary circumstances and when special permission is granted.



 Compromised: The object SHALL NOT be used for applying cryptographic protection (e.g., encryption, signing, wrapping, MACing, deriving). The object SHOULD only be used to process cryptographically-protected information (e.g., decryption, signature verification, unwrapping, MAC verification in a client that is trusted to use managed objects that have been compromised. The object SHALL only be used for cryptographic purposes permitted by the Cryptographic Usage Mask attribute.

- Destroyed: The object SHALL NOT be used for any cryptographic purpose.
- *Destroyed Compromised*: The object SHALL NOT be used for any cryptographic purpose; however its compromised status SHOULD be retained for audit or security purposes.

State transitions occur as follows:

- 1. The transition from a non-existent key to the Pre-Active state is caused by the creation of the object. When an object is created or registered, it automatically goes from non-existent to Pre-Active. If, however, the operation that creates or registers the object contains an Activation Date that has already occurred, then the state immediately transitions from Pre-Active to Active. In this case, the server SHALL set the Activation Date attribute to the value specified in the request, or fail the request attempting to create or register the object, depending on server policy. If the operation contains an Activation Date attribute that is in the future, or contains no Activation Date, then the Cryptographic Object is initialized in the key management system in the Pre-Active state.
- 2. The transition from Pre-Active to Destroyed is caused by a client issuing a Destroy operation. The server destroys the object when (and if) server policy dictates.
- 3. The transition from Pre-Active to Compromised is caused by a client issuing a Revoke operation with a Revocation Reason of Compromised.
- 4. The transition from Pre-Active to Active SHALL occur in one of three ways:
 - The Activation Date is reached,
 - A client successfully issues a Modify Attribute operation, modifying the Activation Date to a date in the past, or the current date, or
 - A client issues an Activate operation on the object. The server SHALL set the Activation Date to the time the Activate operation is received.
- 5. The transition from Active to Compromised is caused by a client issuing a Revoke operation with a Revocation Reason of Compromised.
- 6. The transition from Active to Deactivated SHALL occur in one of three ways:
 - The object's Deactivation Date is reached,
 - A client issues a Revoke operation, with a Revocation Reason other than Compromised, or
 - The client successfully issues a Modify Attribute operation, modifying the Deactivation Date to a date in the past, or the current date.
- 7. The transition from Deactivated to Destroyed is caused by a client issuing a Destroy operation, or by a server, both in accordance with server policy. The server destroys the object when (and if) server policy dictates.
- 8. The transition from Deactivated to Compromised is caused by a client issuing a Revoke operation with a Revocation Reason of Compromised.
- 9. The transition from Compromised to Destroyed Compromised is caused by a client issuing a Destroy operation, or by a server, both in accordance with server policy. The server destroys the object when (and if) server policy dictates.
- 10. The transition from Destroyed to Destroyed Compromised is caused by a client issuing a *Revoke* operation with a Revocation Reason of Compromised.

Only the transitions described above are permitted.

Object	Encoding
State	Enumeration, see 9.1.3.2.18

Table 103: State Attribute

SHALL always have a value	Yes
Initially set by	Server
Modifiable by server	Yes
Modifiable by client	No, but only by the server in response to certain requests (see above)
Deletable by client	No
Multiple instances permitted	No
When implicitly set	Create, Create Key Pair, Register, Derive Key, Activate, Revoke, Destroy, Certify, Re- certify, Re-key, Re-key Key Pair
Applies to Object Types	All Cryptographic Objects

Table 104: State Attribute Rules

3.23 Initial Date

The *Initial Date* attribute contains the date and time when the Managed Object was first created or registered at the server. This time corresponds to state transition 1 (see Section 3.22). This attribute SHALL be set by the server when the object is created or registered, and then SHALL NOT be changed or deleted before the object is destroyed. This attribute is also set for non-cryptographic objects (e.g., templates) when they are first registered with the server.

Object	Encoding
Initial Date	Date-Time

Table 105: Initial Date Attribute

SHALL always have a value	Yes
Initially set by	Server
Modifiable by server	No
Modifiable by client	No
Deletable by client	No
Multiple instances permitted	No
When implicitly set	Create, Create Key Pair, Register, Derive Key, Certify, Re-certify, Re-key, Re-key Key Pair
Applies to Object Types	All Objects

Table 106: Initial Date Attribute Rules

3.24 Activation Date

The Activation Date attribute contains the date and time when the Managed Cryptographic Object MAY begin to be used. This time corresponds to state transition 4 (see Section 3.22). The object SHALL NOT be used for any cryptographic purpose before the Activation Date has been reached. Once the state transition from Pre-Active has occurred, then this attribute SHALL NOT be changed or deleted before the object is destroyed.

Object	Encoding
Activation Date	Date-Time

Table 107: Activation Date Attribute

	1
SHALL always have a value	No
Initially set by	Server or Client
Modifiable by server	Yes, only while in Pre-Active state
Modifiable by client	Yes, only while in Pre-Active state
Deletable by client	No
Multiple instances permitted	No
When implicitly set	Create, Create Key Pair, Register, Derive Key, Activate Certify, Re-certify, Re-key, Re- key Key Pair
Applies to Object Types	All Cryptographic Objects, Templates

Table 108: Activation Date Attribute Rules

3.25 Process Start Date

The *Process Start Date* attribute is the date and time when a Managed Symmetric Key Object MAY begin to be used to process cryptographically protected information (e.g., decryption or unwrapping), depending on the value of its Cryptographic Usage Mask attribute. The object SHALL NOT be used for these cryptographic purposes before the *Process Start Date* has been reached. This value MAY be equal to or later than, but SHALL NOT precede, the Activation Date. Once the Process Start Date has occurred, then this attribute SHALL NOT be changed or deleted before the object is destroyed.

Object	Encoding
Process Start Date	Date-Time

Table 109: Process Start Date Attribute

SHALL always have a value	No
Initially set by	Server or Client
Modifiable by server	Yes, only while in Pre-Active or Active state and as long as the Process Start Date has been not reached.
Modifiable by client	Yes, only while in Pre-Active or Active state and as long as the Process Start Date has been not reached.
Deletable by client	No
Multiple instances permitted	No
When implicitly set	Create, Register, Derive Key, Re-key
Applies to Object Types	Symmetric Keys, Split Keys of symmetric keys, Templates

Table 110: Process Start Date Attribute Rules

3.26 Protect Stop Date

The *Protect Stop Date* attribute is the date and time after which a Managed Symmetric Key Object SHALL NOT be used for applying cryptographic protection (e.g., encryption or wrapping), depending on the value of its Cryptographic Usage Mask attribute. This value MAY be equal to or earlier than, but SHALL NOT be later than the Deactivation Date. Once the *Protect Stop Date* has occurred, then this attribute SHALL NOT be changed or deleted before the object is destroyed.

Object	Encoding
Protect Stop Date	Date-Time

SHALL always have a value	No
Initially set by	Server or Client
Modifiable by server	Yes, only while in Pre-Active or Active state and as long as the Protect Stop Date has not been reached.
Modifiable by client	Yes, only while in Pre-Active or Active state and as long as the Protect Stop Date has not been reached.
Deletable by client	No
Multiple instances permitted	No
When implicitly set	Create, Register, Derive Key, Re-key
Applies to Object Types	Symmetric Keys, Split Keys of symmetric keys, Templates

Table 112: Protect Stop Date Attribute Rules

3.27 Deactivation Date

The *Deactivation Date* attribute is the date and time when the Managed Cryptographic Object SHALL NOT be used for any purpose, except for decryption, signature verification, or unwrapping, but only under extraordinary circumstances and only when special permission is granted. This time corresponds to state transition 6 (see Section 3.22). This attribute SHALL NOT be changed or deleted before the object is destroyed, unless the object is in the Pre-Active or Active state.

Object	Encoding
Deactivation Date	Date-Time

Table 113: Deactivation Date Attribute

SHALL always have a value	No
Initially set by	Server or Client
Modifiable by server	Yes, only while in Pre-Active or Active state
Modifiable by client	Yes, only while in Pre-Active or Active state
Deletable by client	No
Multiple instances permitted	No
When implicitly set	Create, Create Key Pair, Register, Derive Key, Revoke Certify, Re-certify, Re-key, Re- key Key Pair
Applies to Object Types	All Cryptographic Objects, Templates

Table 114: Deactivation Date Attribute Rules

3.28 Destroy Date

The *Destroy Date* attribute is the date and time when the Managed Object was destroyed. This time corresponds to state transitions 2, 7, or 9 (see Section 3.22). This value is set by the server when the object is destroyed due to the reception of a Destroy operation, or due to server policy or out-of-band administrative action.

Object	Encoding
Destroy Date	Date-Time

Table 115: Destroy Date Attribute

SHALL always have a value	No
Initially set by	Server
Modifiable by server	No
Modifiable by client	No
Deletable by client	No
Multiple instances permitted	No
When implicitly set	Destroy
Applies to Object Types	All Cryptographic Objects, Opaque Objects

Table 116: Destroy Date Attribute Rules

3.29 Compromise Occurrence Date

The *Compromise Occurrence Date* attribute is the date and time when the Managed Cryptographic Object was first believed to be compromised. If it is not possible to estimate when the compromise occurred, then this value SHOULD be set to the Initial Date for the object.

Object	Encoding
Compromise Occurrence Date	Date-Time

Table 117: Compromise Occurrence Date Attribute

SHALL always have a value	No
Initially set by	Server
Modifiable by server	No
Modifiable by client	No
Deletable by client	No
Multiple instances permitted	No
When implicitly set	Revoke
Applies to Object Types	All Cryptographic Objects, Opaque Object

Table 118: Compromise Occurrence Date Attribute Rules

3.30 Compromise Date

The *Compromise Date* attribute contains the date and time when the Managed Cryptographic Object entered into the compromised state. This time corresponds to state transitions 3, 5, 8, or 10 (see Section 3.22). This time indicates when the key management system was made aware of the compromise, not necessarily when the compromise occurred. This attribute is set by the server when it receives a Revoke operation with a *Revocation Reason* of Compromised code, or due to server policy or out-of-band administrative action.

Object	Encoding
Compromise Date	Date-Time

Table 119: Compromise Date Attribute

SHALL always have a value	No
Initially set by	Server
Modifiable by server	No
Modifiable by client	No
Deletable by client	No
Multiple instances permitted	No
When implicitly set	Revoke
Applies to Object Types	All Cryptographic Objects, Opaque Object

Table 120: Compromise Date Attribute Rules

3.31 Revocation Reason

The *Revocation Reason* attribute is a structure (see Table 121) used to indicate why the Managed Cryptographic Object was revoked (e.g., "compromised", "expired", "no longer used", etc.). This attribute is only set by the server as a part of the Revoke Operation.

The *Revocation Message* is an OPTIONAL field that is used exclusively for audit trail/logging purposes and MAY contain additional information about why the object was revoked (e.g., "Laptop stolen", or "Machine decommissioned").

Object	Encoding	REQUIRED
Revocation Reason	Structure	
Revocation Reason Code	Enumeration, see 9.1.3.2.19	Yes
Revocation Message	Text String	No

Table 121: Revocation Reason Attribute Structure

SHALL always have a value	No
Initially set by	Server
Modifiable by server	Yes
Modifiable by client	No
Deletable by client	No
Multiple instances permitted	No
When implicitly set	Revoke
Applies to Object Types	All Cryptographic Objects, Opaque Object

Table 122: Revocation Reason Attribute Rules

3.32 Archive Date

The *Archive Date* attribute is the date and time when the Managed Object was placed in archival storage. This value is set by the server as a part of the Archive operation. The server SHALL delete this attribute whenever a Recover operation is performed.

Object	Encoding
Archive Date	Date-Time

Table 123: Archive Date Attribute

SHALL always have a value	No
Initially set by	Server
Modifiable by server	No
Modifiable by client	No
Deletable by client	No
Multiple instances permitted	No
When implicitly set	Archive
Applies to Object Types	All Objects

Table 124: Archive Date Attribute Rules

3.33 Object Group

An object MAY be part of a group of objects. An object MAY belong to more than one group of objects. To assign an object to a group of objects, the object group name SHOULD be set into this attribute. "default" is a reserved Text String for *Object Group*.

Object	Encoding
Object Group	Text String

Table 125: Object Group Attribute

SHALL always have a value	No
Initially set by	Client or Server
Modifiable by server	Yes
Modifiable by client	Yes
Deletable by client	Yes
Multiple instances permitted	Yes
When implicitly set	Create, Create Key Pair, Register, Derive Key, Certify, Re-certify, Re-key, Re-key Key Pair
Applies to Object Types	All Objects

Table 126: Object Group Attribute Rules

3.34 Fresh

The *Fresh* attribute is a Boolean attribute that indicates that the object has not yet been served to a client. The Fresh attribute SHALL be set to True when a new object is created on the server. The server SHALL change the attribute value to False as soon as the object has been served to a client.

Object	Encoding
Fresh	Boolean

Table 127: Fresh Attribute

SHALL always have a value	No
Initially set by	Client or Server
Modifiable by server	Yes
Modifiable by client	No
Deletable by client	No
Multiple instances permitted	No
When implicitly set	Create, Create Key Pair, Register, Derive Key, Certify, Re-certify, Re-key, Re-key Key Pair, Re-key Key Pair
Applies to Object Types	All Cryptographic Objects

Table 128: Fresh Attribute Rules

3.35 Link

The *Link* attribute is a structure (see Table 129) used to create a link from one Managed Cryptographic Object to another, closely related target Managed Cryptographic Object. The link has a type, and the allowed types differ, depending on the Object Type of the Managed Cryptographic Object, as listed below. The *Linked Object Identifier* identifies the target Managed Cryptographic Object by its Unique Identifier. The link contains information about the association between the Managed Cryptographic Objects (e.g., the private key corresponding to a public key; the parent certificate for a certificate in a chain; or for a derived symmetric key, the base key from which it was derived).

Possible values of *Link Type* in accordance with the Object Type of the Managed Cryptographic Object are:

- *Private Key Link:* For a Public Key object: the private key corresponding to the public key.
- *Public Key Link:* For a Private Key object: the public key corresponding to the private key. For a Certificate object: the public key contained in the certificate.
- *Certificate Link*: For Certificate objects: the parent certificate for a certificate in a certificate chain. For Public Key objects: the corresponding certificate(s), containing the same public key.
- Derivation Base Object Link: For a derived Symmetric Key or Secret Data object: the object(s) from which the current symmetric key was derived.
- Derived Key Link: the symmetric key(s) or Secret Data object(s) that were derived from the current object.
- Replacement Object Link: For a Symmetric Key, an Asymmetric Private Key, or an Asymmetric Public Key object: the key that resulted from the re-key of the current key. For a Certificate object: the certificate that resulted from the re-certify. Note that there SHALL be only one such replacement object per Managed Object.
- *Replaced Object Link:* For a Symmetric Key, an Asymmetric Private Key, or an Asymmetric Public Key object: the key that was re-keyed to obtain the current key. For a Certificate object: the certificate that was re-certified to obtain the current certificate.
- *Parent Link:* For all object types: the owner, container or other parent object corresponding to the object.
- Child Link: For all object types: the subordinate, derived or other child object corresponding to the object.
- *Previous Link:* For all object types: the previous object to this object.
- Next Link: For all object types: the next object to this object.

The Link attribute SHOULD be present for private keys and public keys for which a certificate chain is stored by the server, and for certificates in a certificate chain.

Note that it is possible for a Managed Object to have multiple instances of the Link attribute (e.g., a Private Key has links to the associated certificate, as well as the associated public key; a Certificate object has links to both the public key and to the certificate of the certification authority (CA) that signed the certificate).

It is also possible that a Managed Object does not have links to associated cryptographic objects. This MAY occur in cases where the associated key material is not available to the server or client (e.g., the registration of a CA Signer certificate with a server, where the corresponding private key is held in a different manner).

Object	Encoding	REQUIRED
Link	Structure	
Link Type	Enumeration, see 9.1.3.2.20	Yes
Linked Object Identifier, see 3.1	Text String	Yes

Table 129: Link Attribute Structure

SHALL always have a value	No
Initially set by	Client or Server
Modifiable by server	Yes
Modifiable by client	Yes
Deletable by client	Yes
Multiple instances permitted	Yes
When implicitly set	Create Key Pair, Derive Key, Certify, Re- certify, Re-key, Re-key Key Pair
Applies to Object Types	All Cryptographic Objects

Table 130: Link Attribute Structure Rules

3.36 Application Specific Information

The Application Specific Information attribute is a structure (see Table 131) used to store data specific to the application(s) using the Managed Object. It consists of the following fields: an Application Namespace and Application Data specific to that application namespace.

Clients MAY request to set (i.e., using any of the operations that result in new Managed Object(s) on the server or adding/modifying the attribute of an existing Managed Object) an instance of this attribute with a particular *Application Namespace* while omitting *Application Data*. In that case, if the server supports this namespace (as indicated by the Query operation in Section 4.25), then it SHALL return a suitable *Application Data* value. If the server does not support this namespace, then an error SHALL be returned.

Object	Encoding	REQUIRED
Application Specific Information	Structure	
Application Namespace	Text String	Yes
Application Data	Text String	No

Table 131: Application Specific Information Attribute

SHALL always have a value	No
Initially set by	Client or Server (only if the Application Data is omitted, in the client request)
Modifiable by server	Yes (only if the Application Data is omitted in the client request)
Modifiable by client	Yes
Deletable by client	Yes
Multiple instances permitted	Yes
When implicitly set	Re-key, Re-key Key Pair, Re-certify
Applies to Object Types	All Objects

Table 132: Application Specific Information Attribute Rules

3.37 Contact Information

The *Contact Information* attribute is OPTIONAL, and its content is used for contact purposes only. It is not used for policy enforcement. The attribute is set by the client or the server.

Object	Encoding
Contact Information	Text String

Table 133: Contact Information Attribute

SHALL always have a value	No
Initially set by	Client or Server
Modifiable by server	Yes
Modifiable by client	Yes
Deletable by client	Yes
Multiple instances permitted	No
When implicitly set	Create, Create Key Pair, Register, Derive Key, Certify, Re-certify, Re-key, Re-key Key Pair
Applies to Object Types	All Objects

Table 134: Contact Information Attribute Rules

3.38 Last Change Date

The Last Change Date attribute contains the date and time of the last change of the specified object.

Object	Encoding
Last Change Date	Date-Time

Table 135: Last Change Date Attribute

SHALL always have a value	Yes
Initially set by	Server
Modifiable by server	Yes
Modifiable by client	No
Deletable by client	No
Multiple instances permitted	No
When implicitly set	Create, Create Key Pair, Register, Derive Key, Activate, Revoke, Destroy, Archive, Recover, Certify, Re-certify, Re-key, Re-key Key Pair, Add Attribute, Modify Attribute, Delete Attribute, Get Usage Allocation
Applies to Object Types	All Objects

Table 136: Last Change Date Attribute Rules

3.39 Custom Attribute

A *Custom Attribute* is a client- or server-defined attribute intended for vendor-specific purposes. It is created by the client and not interpreted by the server, or is created by the server and MAY be interpreted by the client. All custom attributes created by the client SHALL adhere to a naming scheme, where the name of the attribute SHALL have a prefix of 'x-'. All custom attributes created by the key management server SHALL adhere to a naming scheme where the name of the attribute SHALL have a prefix of 'x-'. The server SHALL have a prefix of 'y-'. The server SHALL NOT accept a client-created or modified attribute, where the name of the attribute has a prefix of 'y-'. The tag type *Custom Attribute* is not able to identify the particular attribute; hence such an attribute SHALL only appear in an Attribute Structure with its name as defined in Section 2.1.1.

Object	Encoding	
	Any data type or structure. If a structure, then the structure SHALL NOT include sub structures	The name of the attribute SHALL start with 'x-' or 'y-'.

SHALL always have a value	No
Initially set by	Client or Server
Modifiable by server	Yes, for server-created attributes
Modifiable by client	Yes, for client-created attributes
Deletable by client	Yes, for client-created attributes
Multiple instances permitted	Yes
When implicitly set	Create, Create Key Pair, Register, Derive Key, Activate, Revoke, Destroy, Certify, Re-certify, Re-key, Re-key Key Pair
Applies to Object Types	All Objects

Table 138: Custom Attribute Rules

3.40 Alternative Name

The Alternative Name attribute is used to identify and locate the object. This attribute is assigned by the client, and the Alternative Name Value is intended to be in a form that humans are able to interpret. The key management system MAY specify rules by which the client creates valid alternative names. Clients are informed of such rules by a mechanism that is not specified by this standard. Alternative Names MAY NOT be unique within a given key management domain.

Object	Encoding	REQUIRED
Alternative Name	Structure	
Alternative Name Value	Text String	Yes
Alternative Name Type	Enumeration, see 9.1.3.2.34	Yes

Table 139: Alternative Name Attribute Structure

SHALL always have a value	No
Initially set by	Client
Modifiable by server	Yes (Only if no value present)
Modifiable by client	Yes
Deletable by client	Yes
Multiple instances permitted	Yes
Applies to Object Types	All Objects

Table 140: Alternative Name Attribute Rules

3.41 Key Value Present

Key Value Present is an OPTIONAL attribute of the managed object created by the server. It SHALL NOT be specified by the client in a Register request. *Key Value Present* SHALL be created by the server if the Key Value is absent from the Key Block in a Register request. The value of Key Value Present SHALL NOT be modified by either the client or the server. *Key Value Present* attribute MAY be used as a part of the Locate operation. This attribute does not apply to Templates, Certificates, Public Keys or Opaque Objects.

Object	Encoding	REQUIRED
Key Value Present	Boolean	No

Table 141: Key Value Present Attribute

SHALL always have a value	No
Initially set by	Server
Modifiable by server	No
Modifiable by client	No
Deletable by client	No
Multiple instances permitted	No
When implicitly set	During Register operation
Applies to Object Types	Symmetric Key, Private Key, Split Key, Secret Data

Table 142: Key Value Present Attribute Rules

3.42 Key Value Location

Key Value Location is an OPTIONAL attribute of a managed object. It MAY be specified by the client when the Key Value is omitted from the Key Block in a Register request. *Key Value Location* is used to indicate the location of the Key Value absent from the object being registered. This attribute does not apply to Templates, Certificates, Public Keys or Opaque Objects.

Object	Encoding	REQUIRED
Key Value Location	Structure	
Key Value Location Value	Text String	Yes
Key Value Location Type	Enumeration, see 9.1.3.2.35	Yes

Table 1-	43: Kev	Value	Location	Attribute
rubio i	10.1.09	varao	Loounon	/ illinoulo

SHALL always have a value	No
Initially set by	Client
Modifiable by server	No
Modifiable by client	Yes
Deletable by client	Yes
Multiple instances permitted	Yes
When implicitly set	Never
Applies to Object Types	Symmetric Key, Private Key, Split Key, Secret Data

Table 144: Key Value Location Attribute Rules

3.43 Original Creation Date

The Original Creation Date attribute contains the date and time the object was originally created, which can be different from when the object is registered with a key management server.

It is OPTIONAL for an object being registered by a client. The *Original Creation Date* MAY be set by the client during a Register operation. If no *Original Creation Date* attribute was set by the client during a Register operation, it MAY do so at a later time through an Add Attribute operation for that object.

It is mandatory for an object created on the server as a result of a Create, Create Key Pair, Derive Key, Re-key, or Re-key Key Pair operation. In such cases the *Original Creation Date* SHALL be set by the server and SHALL be the same as the *Initial Date* attribute.

In all cases, once the Original Creation Date is set, it SHALL NOT be deleted or updated.

Object	Encoding
Original Creation Date	Date-Time

Table 145: Original Creation Date Attribute

SHALL always have a value	No
Initially set by	Client or Server (when object is generated by Server)
Modifiable by server	No
Modifiable by client	No
Deletable by client	No
Multiple instances permitted	No
When implicitly set	Create, Create Key Pair, Derive Key, Re-key, Re- key Key Pair
Applies to Object Types	All Objects

Table 146: Original Creation Date Attribute Rules

3.44 Random Number Generator

The *Random Number Generator* attribute contains the details of the random number generator used during the creation of the managed cryptographic object.

It is OPTIONAL for a managed cryptographic object being registered by a client. The *Random Number Generator* MAY be set by the client during a Register operation. If no *Random Number Generator* attribute was set by the client during a Register operation, it MAY do so at a later time through an Add Attribute operation for that object.

It is mandatory for an object created on the server as a result of a Create, Create Key Pair, Derive Key, Re-key, or Re-key Key Pair operation. In such cases the *Random Number Generator* SHALL be set by the server depending on which random number generator was used. If the specific details of the random number generator are unknown then the RNG Algorithm within the RNG Parameters structure SHALL be set to *Unspecified*.

If one or more *Random Number Generator* attribute values are provided in the template attributes (either directly or via reference to templates which contain *Random Number Generator* attribute values) in a Create, Create Key Pair, Derive Key, Re-key, or Re-key Key Pair operation then the server SHALL use a random number generator that matches one of the *Random Number Generator* attributes. If the server does not support or is otherwise unable to use a matching random number generator then it SHALL fail the request.

The *Random Number Generator* attribute SHALL NOT be copied from the original object in a Re-key or Re-key Key Pair operation.

In all cases, once the Random Number Generator attribute is set, it SHALL NOT be deleted or updated.

Object	Encoding
Random Number Generator	RNG Parameters (see 2.1.18)

Table 147: Random Number Generator Attribute

SHALL always have a value	No
Initially set by	Client (when the object is generated by the Client and registered) or Server (when object is generated by Server)
Modifiable by server	No
Modifiable by client	No
Deletable by client	No
Multiple instances permitted	No
When implicitly set	Create, Create Key Pair, Derive Key, Re-key, Re-key Key Pair
Applies to Object Types	All Cryptographic Objects

Table 148: Random Number Generator Attribute Rules

3.45 PKCS#12 Friendly Name

The PKCS#12 Friendly Name attribute is OPTIONAL. If supplied on a Register Private Key with Key Format Type PKCS#12, it informs the server of the alias/friendly name (see [RFC7292]) under which the private key and its associated certificate chain SHALL be found in the Key Material. If no such alias/friendly name is supplied, the server SHALL record the alias/friendly name (if any) it finds for the first Private Key in the Key Material.

When a Get with Key Format Type PKCS#12 is issued, this attribute informs the server what alias/friendly name the server SHALL use when encoding the response. If this attribute is absent for the object on which the Get is issued, the server SHOULD use an alias/friendly name of "alias". Since the PKCS#12 Friendly Name is defined in ASN.1 with an EQUALITY MATCHING RULE of caseIgnoreMatch, clients and servers SHOULD utilize a lowercase text string.

Object	Encoding
PKCS#12 Friendly Name	Text String

Table 149: PKCS#12 Friendly Name Attribute

SHALL always have a value	No
Initially set by	Client or Server
Modifiable by server	No
Modifiable by client	Yes
Deletable by client	Yes
Multiple instances permitted	No
Applies to Object Types	Managed Cryptographic Objects

Table 150: Friendly Name Attribute Rules

3.46 Description

The Description attribute is OPTIONAL, and its content is used for informational purposes only. It is not used for policy enforcement. The attribute is set by the client or the server.

Object	Encoding
Description	Text String

Table 151: Description Attribute

SHALL always have a value	No
Initially set by	Client or Server
Modifiable by server	Yes
Modifiable by client	Yes
Deletable by client	Yes
Multiple instances permitted	No
Applies to Object Types	All Objects

Table 152: Description Attribute Rules

3.47 Comment

The Comment attribute is OPTIONAL, and its content is used for informational purposes only. It is not used for policy enforcement. The attribute is set by the client or the server.

Object	Encoding
Description	Text String

Table 153: Comment Attribute

SHALL always have a value	No
Initially set by	Client or Server
Modifiable by server	Yes
Modifiable by client	Yes
Deletable by client	Yes
Multiple instances permitted	No
Applies to Object Types	All Objects

Table 154: Comment Rules

3.48 Sensitive

If True then the server SHALL prevent the object value being retrieved (via the Get operation) unless it is wrapped by another key. The server SHALL set the value to False if the value is not provided by the client.

Object	Encoding
Sensitive	Boolean

Table 155: Sensitive Attribute

SHALL always have a value	Yes
Initially set by	Client or Server
Modifiable by server	Yes
Modifiable by client	Yes
Deletable by client	No
Multiple instances permitted	No
When implicitly set	When object is created or registered
Applies to Object Types	All Objects

Table 156: Sensitive Attribute Rules

3.49 Always Sensitive

The server SHALL set the value to True if the Sensitive attribute has always been True and the value to False if the Sensitive attribute has ever been set to False.

Object	Encoding
Sensitive	Boolean

Table 157: Always Sensitive Attribute

SHALL always have a value	Yes
Initially set by	Server
Modifiable by server	Yes
Modifiable by client	No
Deletable by client	No
Multiple instances permitted	No
When implicitly set	When Sensitive attribute is set or changed
Applies to Object Types	All Objects

Table 158: Always Sensitive Attribute Rules

3.50 Extractable

If False then the server SHALL prevent the object value being retrieved (via the Get operation). The server SHALL set the value to True if the value is not provided by the client.

Object	Encoding
Extractable	Boolean

Table 159: Extractable Attribute

SHALL always have a value	Yes
Initially set by	Client or Server
Modifiable by server	Yes
Modifiable by client	Yes
Deletable by client	No
Multiple instances permitted	No
When implicitly set	When object is created or registered
Applies to Object Types	All Objects

Table 160: Extractable Attribute Rules

3.51 Never Extractable

The server SHALL set the value to True if the Extractable attribute has always been False, and set the value to False if the Extractable attribute has ever been set to True.

Object	Encoding
Never Extractable	Boolean

Table 161: Never Extractable Attribute

SHALL always have a value	Yes
Initially set by	Server
Modifiable by server	Yes
Modifiable by client	No
Deletable by client	No
Multiple instances permitted	No
When implicitly set	When Never Extractable attribute is set or changed
Applies to Object Types	All Objects

Table 162: Never Extractable Attribute Rules

4 Client-to-Server Operations

The following subsections describe the operations that MAY be requested by a key management client. Not all clients have to be capable of issuing all operation requests; however any client that issues a specific request SHALL be capable of understanding the response to the request. All Object Management operations are issued in requests from clients to servers, and results obtained in responses from servers to clients. Multiple operations MAY be combined within a batch, resulting in a single request/response message pair.

A number of the operations whose descriptions follow are affected by a mechanism referred to as the *ID Placeholder*.

The key management server SHALL implement a temporary variable called the ID Placeholder. This value consists of a single Unique Identifier. It is a variable stored inside the server that is only valid and preserved during the execution of a batch of operations. Once the batch of operations has been completed, the ID Placeholder value SHALL be discarded and/or invalidated by the server, so that subsequent requests do not find this previous ID Placeholder available.

The ID Placeholder is obtained from the Unique Identifier returned in response to the Create, Create Pair, Register, Derive Key, Re-key, Re-key Key Pair, Certify, Re-Certify, Locate, and Recover operations. If any of these operations successfully completes and returns a Unique Identifier, then the server SHALL copy this Unique Identifier into the ID Placeholder variable, where it is held until the completion of the operations remaining in the batched request or until a subsequent operation in the batch causes the ID Placeholder to be replaced. If the Batch Error Continuation Option is set to Stop and the Batch Order Option is set to true, then subsequent operations in the batched request MAY make use of the ID Placeholder by omitting the Unique Identifier field from the request payloads for these operations.

Requests MAY contain attribute values to be assigned to the object. This information is specified with a Template-Attribute (see Section 2.1.8) that contains zero or more template names and zero or more individual attributes. If more than one template name is specified, and there is a conflict between the single-instance attributes in the templates, then the value in the last of the conflicting templates takes precedence. If there is a conflict between the single-instance attributes in a specified template, then the attribute values in the request and the single-instance attributes, the union of attribute values is used when the attributes are specified more than once.

The *Template* Managed Object is deprecated as of version 1.3 of this specification and MAY be removed from subsequent versions of the specification. Individual Attributes SHOULD be used in operations which currently support use of a *Name* within a *Template-Attribute* to reference a *Template*.

Responses MAY contain attribute values that were not specified in the request, but have been implicitly set by the server. This information is specified with a Template-Attribute that contains one or more individual attributes.

For any operations that operate on Managed Objects already stored on the server, any archived object SHALL first be made available by a Recover operation (see Section 4.23) before they MAY be specified (i.e., as on-line objects).

Multi-part cryptographic operations (operations where a stream of data is provided across multiple requests from a client to a server) are optionally supported by those cryptographic operations that include the Correlation Value (see section 2.1.15), Init Indicator (see section 2.1.16) and Final Indicator (see section 2.1.17) request parameters.

For multi-part cryptographic operations the following sequence is performed

- 1. On the first request
 - a. Provide an Init Indicator with a value of True
 - b. Provide any other required parameters

- c. Preserve the Correlation Value returned in the response for use in subsequent requests
- d. Use the Data output (if any) from the response
- 2. On subsequent requests
 - a. Provide the Correlation Value from the response to the first request
 - b. Provide any other required parameters
 - c. Use the next block of Data output (if any) from the response
- 3. On the final request
 - a. Provide the Correlation Value from the response to the first request
 - b. Provide a Final Indicator with a value of True
 - c. Use the final block of Data output (if any) from the response

Single-part cryptographic operations (operations where a single input is provided and a single response returned) the following sequence is performed:

- 1. On each request
 - a. Do not provide an Init Indicator, Final Indicator or Correlation Value or provide an Init indicator and Final Indicator but no Correlation Value.
 - b. Provide any other required parameters
 - c. Use the Data output from the response

Data is always required in cryptographic operations except when either Init Indicator or Final Indicator is true.

4.1 Create

This operation requests the server to generate a new symmetric key as a Managed Cryptographic Object. This operation is not used to create a Template object (see Register operation, Section 4.3).

The request contains information about the type of object being created, and some of the attributes to be assigned to the object (e.g., Cryptographic Algorithm, Cryptographic Length, etc.). This information MAY be specified by the names of Template objects that already exist.

The response contains the Unique Identifier of the created object. The server SHALL copy the Unique Identifier returned by this operation into the ID Placeholder variable.

Request Payload		
Object	REQUIRED	Description
Object Type, see 3.3	Yes	Determines the type of object to be created.
Template-Attribute, see 2.1.8	Yes	Specifies desired attributes using to be associated with the new object templates and/or individual attributes. The <i>Template</i> Managed Object is deprecated as of version 1.3 of this specification and MAY be removed from subsequent versions of the specification. Individual Attributes SHOULD be used in operations which currently support use of a Name within a <i>Template-Attribute</i> to reference a <i>Template</i> .

Table 163: Create Request Payload

Response Payload		
Object	REQUIRED	Description
Object Type, see 3.3	Yes	Type of object created.
Unique Identifier, see 3.1	Yes	The Unique Identifier of the newly created object.
Template-Attribute, see 2.1.8	Νο	An OPTIONAL list of object attributes with values that were not specified in the request, but have been implicitly set by the key management server. The <i>Template</i> Managed Object is deprecated as of version 1.3 of this specification and MAY be removed from subsequent versions of the specification. Individual Attributes SHOULD be used in operations which currently support use of a Name within a <i>Template-Attribute</i> to reference a <i>Template</i> .

Table 164: Create Response Payload

Table 165 indicates which attributes SHALL be included in the Create request using the Template-Attribute object.

Attribute	REQUIRED
Cryptographic Algorithm, see 3.4	Yes
Cryptographic Usage Mask, see 3.19	Yes

Table 165: Create Attribute Requirements

4.2 Create Key Pair

This operation requests the server to generate a new public/private key pair and register the two corresponding new Managed Cryptographic Objects.

The request contains attributes to be assigned to the objects (e.g., Cryptographic Algorithm, Cryptographic Length, etc.). Attributes and Template Names MAY be specified for both keys at the same time by specifying a Common Template-Attribute object in the request. Attributes not common to both keys (e.g., Name, Cryptographic Usage Mask) MAY be specified using the Private Key Template-Attribute and Public Key Template-Attribute objects in the request, which take precedence over the Common Template-Attribute object.

The *Template* Managed Object is deprecated as of version 1.3 of this specification and MAY be removed from subsequent versions of the specification. Individual Attributes SHOULD be used in operations which currently support use of a *Name* within a *Template-Attribute* to reference a *Template*.

For the Private Key, the server SHALL create a Link attribute of Link Type Public Key pointing to the Public Key. For the Public Key, the server SHALL create a Link attribute of Link Type Private Key pointing to the Private Key. The response contains the Unique Identifiers of both created objects. The ID Placeholder value SHALL be set to the Unique Identifier of the Private Key.

I	Request Payload		
Object	REQUIRED	Description	
Common Template-Attribute, see 2.1.8	No	Specifies desired attributes in templates and/or as individual attributes to be associated with the new object that apply to both the Private and Public Key Objects. The <i>Template</i> Managed Object is deprecated as of version 1.3 of this specification and MAY be removed from subsequent versions of the specification. Individual Attributes SHOULD be used in operations which currently support use of a Name within a <i>Template</i> .	
Private Key Template-Attribute, see 2.1.8	No	Specifies templates and/or attributes to be associated with the new object that apply to the Private Key Object. Order of precedence applies. The <i>Template</i> Managed Object is deprecated as of version 1.3 of this specification and MAY be removed from subsequent versions of the specification. Individual Attributes SHOULD be used in operations which currently support use of a Name within a <i>Template-Attribute</i> to reference a <i>Template</i> .	
Public Key Template-Attribute, see 2.1.8	No	Specifies templates and/or attributes to be associated with the new object that apply to the Public Key Object. Order of precedence applies. The <i>Template</i> Managed Object is deprecated as of version 1.3 of this specification and MAY be removed from subsequent versions of the specification. Individual Attributes SHOULD be used in operations which currently support use of a Name within a <i>Template-Attribute</i> to reference a <i>Template</i> .	

Table 166: Create Key Pair Request Payload

For multi-instance attributes, the union of the values found in the templates and attributes of the Common, Private, and Public Key Template-Attribute SHALL be used. For single-instance attributes, the order of precedence is as follows:

- 1. attributes specified explicitly in the Private and Public Key Template-Attribute, then
- 2. attributes specified via templates in the Private and Public Key Template-Attribute, then
- 3. attributes specified explicitly in the Common Template-Attribute, then
- 4. attributes specified via templates in the Common Template-Attribute.

If there are multiple templates in the Common, Private, or Public Key Template-Attribute, then the last value of the single-instance attribute that conflicts takes precedence.

Response Payload		
Object	REQUIRED	Description
Private Key Unique Identifier, see 3.1	Yes	The Unique Identifier of the newly created Private Key object.
Public Key Unique Identifier, see 3.1	Yes	The Unique Identifier of the newly created Public Key object.
Private Key Template-Attribute, see 2.1.8	No	An OPTIONAL list of attributes, for the Private Key Object, with values that were not specified in the request, but have been implicitly set by the key management server. The <i>Template</i> Managed Object is deprecated as of version 1.3 of this specification and MAY be removed from subsequent versions of the specification. Individual Attributes SHOULD be used in operations which currently support use of a Name within a <i>Template-Attribute</i> to reference a <i>Template</i> .
Public Key Template-Attribute, see 2.1.8	No	An OPTIONAL list of attributes, for the Public Key Object, with values that were not specified in the request, but have been implicitly set by the key management server. The <i>Template</i> Managed Object is deprecated as of version 1.3 of this specification and MAY be removed from subsequent versions of the specification. Individual Attributes SHOULD be used in operations which currently support use of a Name within a <i>Template-Attribute</i> to reference a <i>Template</i> .

Table 167: Create Key Pair Response Payload

Table 168 indicates which attributes SHALL be included in the Create Key pair request using Template-Attribute objects, as well as which attributes SHALL have the same value for the Private and Public Key.

Attribute	REQUIRED	SHALL contain the same value for both Private and Public Key
Cryptographic Algorithm, see 3.4	Yes	Yes
Cryptographic Length, see 3.5	No	Yes
Cryptographic Usage Mask, see 3.19	Yes	No
Cryptographic Domain Parameters, see 3.7	No	Yes
Cryptographic Parameters, see 3.6	No	Yes

Table 168: Create Key Pair Attribute Requirements

Setting the same Cryptographic Length value for both private and public key does not imply that both keys are of equal length. For RSA, Cryptographic Length corresponds to the bit length of the Modulus. For DSA and DH algorithms, Cryptographic Length corresponds to the bit length of parameter P, and the bit length of Q is set separately in the Cryptographic Domain Parameters attribute. For ECDSA, ECDH, and ECMQV algorithms, Cryptographic Length corresponds to the bit length of parameter Q.

4.3 Register

This operation requests the server to register a Managed Object that was created by the client or obtained by the client through some other means, allowing the server to manage the object. The arguments in the request are similar to those in the Create operation, but contain the object itself for storage by the server.

The request contains information about the type of object being registered and attributes to be assigned to the object (e.g., Cryptographic Algorithm, Cryptographic Length, etc.). This information SHALL be specified by the use of a Template-Attribute object.

The response contains the Unique Identifier assigned by the server to the registered object. The server SHALL copy the Unique Identifier returned by this operations into the ID Placeholder variable. The Initial Date attribute of the object SHALL be set to the current time.

Request Payload		
Object	REQUIRED	Description
Object Type, see 3.3	Yes	Determines the type of object being registered.
Template-Attribute, see 2.1.8	Yes	Specifies desired object attributes to be associated with the new object using templates and/or individual attributes. The <i>Template</i> Managed Object is deprecated as of version 1.3 of this specification and MAY be removed from subsequent versions of the specification. Individual Attributes SHOULD be used in operations which currently support use of a Name within a <i>Template-Attribute</i> to reference a <i>Template</i> .
Certificate, Symmetric Key, Private Key, Public Key, Split Key, Template Secret Data or Opaque Object, see 2.1.22	Yes	The object being registered. The object and attributes MAY be wrapped.

Table 169: Register Request Payload

Response Payload		
Object	REQUIRED	Description
Unique Identifier, see 3.1	Yes	The Unique Identifier of the newly registered object.
Template-Attribute, see 2.1.8	Νο	An OPTIONAL list of object attributes with values that were not specified in the request, but have been implicitly set by the key management server. The <i>Template</i> Managed Object is deprecated as of version 1.3 of this specification and MAY be removed from subsequent versions of the specification. Individual Attributes SHOULD be used in operations which currently support use of a Name within a <i>Template-Attribute</i> to reference a <i>Template</i> .

Table 170: Register Response Payload

If a Managed Cryptographic Object is registered, then the following attributes SHALL be included in the Register request, either explicitly, or via specification of a template that contains the attribute.

Attribute	REQUIRED
Cryptographic Algorithm, see 3.4	Yes, MAY be omitted only if this information is encapsulated in the Key Block. Does not apply to Secret Data. If present, then Cryptographic Length below SHALL also be present.
Cryptographic Length, see 3.5	Yes, MAY be omitted only if this information is encapsulated in the Key Block. Does not apply to Secret Data. If present, then Cryptographic Algorithm above SHALL also be present.
Certificate Length, see 3.9	Yes. Only applies to Certificates.
Cryptographic Usage Mask, see 3.19	Yes.
Digital Signature Algorithm, see 3.16	Yes, MAY be omitted only if this information is encapsulated in the Certificate object. Only applies to Certificates.

Table 171: Register Attribute Requirements

4.4 Re-key

This request is used to generate a replacement key for an existing symmetric key. It is analogous to the Create operation, except that attributes of the replacement key are copied from the existing key, with the exception of the attributes listed in Random Number Generator 3.44.

As the replacement key takes over the name attribute of the existing key, Re-key SHOULD only be performed once on a given key.

The server SHALL copy the Unique Identifier of the replacement key returned by this operation into the ID Placeholder variable.

For the existing key, the server SHALL create a Link attribute of Link Type Replacement Object pointing to the replacement key. For the replacement key, the server SHALL create a Link attribute of Link Type Replaced Key pointing to the existing key.

An Offset MAY be used to indicate the difference between the Initialization Date and the Activation Date of the replacement key. If no Offset is specified, the Activation Date, Process Start Date, Protect Stop Date and Deactivation Date values are copied from the existing key. If Offset is set and dates exist for the existing key, then the dates of the replacement key SHALL be set based on the dates of the existing key as follows:

Attribute in Existing Key	Attribute in Replacement Key
Initial Date (<i>IT</i> ₁)	Initial Date $(IT_2) > IT_1$
Activation Date (AT1)	Activation Date $(AT_2) = IT_2 + Offset$
Process Start Date (CT1)	Process Start Date = $CT_1 + (AT_2 - AT_1)$
Protect Stop Date (TT ₁)	Protect Stop Date = $TT_1 + (AT_2 - AT_1)$
Deactivation Date (DT_1)	Deactivation Date = $DT_1 + (AT_2 - AT_1)$

Table 172: Computing New Dates from Offset during Re-key

Attributes requiring special handling when creating the replacement key are:

Attribute	Action
Initial Date, see 3.23	Set to the current time
Destroy Date, see 3.28	Not set
Compromise Occurrence Date, see 3.29	Not set
Compromise Date, see 3.30	Not set
Revocation Reason, see 3.31	Not set
Unique Identifier, see 3.1	New value generated
Usage Limits, see 3.21	The Total value is copied from the existing key, and the Count value in the existing key is set to the Total value.
Name, see 3.2	Set to the name(s) of the existing key; all name attributes are removed from the existing key.
State, see 3.22	Set based on attributes values, such as dates, as shown in Table 172
Digest, see 3.16	Recomputed from the replacement key value
Link, see 3.35	Set to point to the existing key as the replaced key
Last Change Date, see 3.38	Set to current time
Random Number Generator, see 3.44	Set to the random number generator used for creating the new managed object. Not copied from the original object.

Table 173: Re-key Attribute Requirements

Request Payload		
Object	REQUIRED	Description
Unique Identifier, see 3.1	No	Determines the existing Symmetric Key being re-keyed. If omitted, then the ID Placeholder value is used by the server as the Unique Identifier.
Offset	No	An Interval object indicating the difference between the Initialization Date and the Activation Date of the replacement key to be created.
Template-Attribute, see 2.1.8	No	Specifies desired object attributes using templates and/or individual attributes. The <i>Template</i> Managed Object is deprecated as of version 1.3 of this specification and MAY be removed from subsequent versions of the specification. Individual Attributes SHOULD be used in operations which currently support use of a Name within a <i>Template-Attribute</i> to reference a <i>Template</i> .

Table 174: Re-key Request Payload

Response Payload		
Object	REQUIRED	Description
Unique Identifier, see 3.1	Yes	The Unique Identifier of the newly- created replacement Symmetric Key.
Template-Attribute, see 2.1.8	Νο	An OPTIONAL list of object attributes with values that were not specified in the request, but have been implicitly set by the key management server. The <i>Template</i> Managed Object is deprecated as of version 1.3 of this specification and MAY be removed from subsequent versions of the specification. Individual Attributes SHOULD be used in operations which currently support use of a Name within a <i>Template-Attribute</i> to reference a <i>Template</i> .



4.5 Re-key Key Pair

This request is used to generate a replacement key pair for an existing public/private key pair. It is analogous to the Create Key Pair operation, except that attributes of the replacement key pair are copied from the existing key pair, with the exception of the attributes listed in Random Number Generator 3.44

As the replacement of the key pair takes over the name attribute for the existing public/private key pair, Re-key Key Pair SHOULD only be performed once on a given key pair.

For both the existing public key and private key, the server SHALL create a Link attribute of Link Type Replacement Key pointing to the replacement public and private key, respectively. For both the replacement public and private key, the server SHALL create a Link attribute of Link Type Replaced Key pointing to the existing public and private key, respectively.

The server SHALL copy the Private Key Unique Identifier of the replacement private key returned by this operation into the ID Placeholder variable.

An Offset MAY be used to indicate the difference between the Initialization Date and the Activation Date of the replacement key pair. If no Offset is specified, the Activation Date and Deactivation Date values are copied from the existing key pair. If Offset is set and dates exist for the existing key pair, then the dates of the replacement key pair SHALL be set based on the dates of the existing key pair as follows

Attribute in Existing Key Pair	Attribute in Replacement Key Pair
Initial Date (IT ₁)	Initial Date $(IT_2) > IT_1$
Activation Date (AT ₁)	Activation Date $(AT_2) = IT_2 + Offset$
Deactivation Date (DT ₁)	Deactivation Date = $DT_1 + (AT_2 - AT_1)$

Table 176: Computing New Dates from Offset during Re-key Key Pair

Attributes for the replacement key pair that are not copied from the existing key pair and which are handled in a specific way are:

Attribute	Action
Private Key Unique Identifier, see 3.1	New value generated
Public Key Unique Identifier, see 3.1	New value generated
Name, see 3.2	Set to the name(s) of the existing public/private keys; all name attributes of the existing public/private keys are removed.
Digest, see 3.17	Recomputed for both replacement public and private keys from the new public and private key values
Usage Limits, see 3.21	The Total Bytes/Total Objects value is copied from the existing key pair, while the Byte Count/Object Count values are set to the Total Bytes/Total Objects.
State, see 3.22	Set based on attributes values, such as dates, as shown in Table 176.
Initial Date, see 3.23	Set to the current time
Destroy Date, see 3.28	Not set
Compromise Occurrence Date, see 3.29	Not set
Compromise Date, see 3.30	Not set
Revocation Reason, see 3.31	Not set
Link, see 3.35	Set to point to the existing public/private keys as the replaced public/private keys
Last Change Date, see 3.38	Set to current time
Random Number Generator, see 3.44	Set to the random number generator used for creating the new managed object. Not copied from the original object.

Table 177: Re-key Key Pair Attribute Requirements

Request Payload		
Object	REQUIRED	Description
Private Key Unique Identifier, see 3.1	No	Determines the existing Asymmetric key pair to be re-keyed. If omitted, then the ID Placeholder is substituted by the server.
Offset	No	An Interval object indicating the difference between the Initialization date and the Activation Date of the replacement key pair to be created.
Common Template- Attribute, see 2.1.8	No	Specifies desired attributes in templates and/or as individual attributes that apply to both the Private and Public Key Objects. The <i>Template</i> Managed Object is deprecated as of version 1.3 of this specification and MAY be removed from subsequent versions of the specification. Individual Attributes SHOULD be used in operations which currently support use of a Name within a <i>Template-Attribute</i> to reference a <i>Template</i> .
Private Key Template- Attribute, see 2.1.8	No	Specifies templates and/or attributes that apply to the Private Key Object. Order of precedence applies. The <i>Template</i> Managed Object is deprecated as of version 1.3 of this specification and MAY be removed from subsequent versions of the specification. Individual Attributes SHOULD be used in operations which currently support use of a Name within a <i>Template-Attribute</i> to reference a <i>Template</i> .
Public Key Template- Attribute, see 2.1.8	No	Specifies templates and/or attributes that apply to the Public Key Object. Order of precedence applies. The <i>Template</i> Managed Object is deprecated as of version 1.3 of this specification and MAY be removed from subsequent versions of the specification. Individual Attributes SHOULD be used in operations which currently support use of a Name within a <i>Template-Attribute</i> to reference a <i>Template</i> .

Table 178: Re-key Key Pair Request Payload

For multi-instance attributes, the union of the values found in the templates and attributes of the Common, Private, and Public Key Template-Attribute is used. For single-instance attributes, the order of precedence is as follows:

- 1. attributes specified explicitly in the Private and Public Key Template-Attribute, then
- 2. attributes specified via templates in the Private and Public Key Template-Attribute, then
- 3. attributes specified explicitly in the Common Template-Attribute, then
- 4. attributes specified via templates in the Common Template-Attribute.

If there are multiple templates in the Common, Private, or Public Key Template-Attribute, then the subsequent value of the single-instance attribute takes precedence.

Response Payload		
Object	REQUIRED	Description
Private Key Unique Identifier, see 3.1	Yes	The Unique Identifier of the newly created replacement Private Key object.
Public Key Unique Identifier, see 3.1	Yes	The Unique Identifier of the newly created replacement Public Key object.
Private Key Template-Attribute, see 2.1.8	No	An OPTIONAL list of attributes, for the Private Key Object, with values that were not specified in the request, but have been implicitly set by the key management server. The <i>Template</i> Managed Object is deprecated as of version 1.3 of this specification and MAY be removed from subsequent versions of the specification. Individual Attributes SHOULD be used in operations which currently support use of a Name within a <i>Template-Attribute</i> to reference a <i>Template</i> .
Public Key Template-Attribute, see 2.1.8	No	An OPTIONAL list of attributes, for the Public Key Object, with values that were not specified in the request, but have been implicitly set by the key management server. The <i>Template</i> Managed Object is deprecated as of version 1.3 of this specification and MAY be removed from subsequent versions of the specification. Individual Attributes SHOULD be used in operations which currently support use of a Name within a <i>Template-Attribute</i> to reference a <i>Template</i> .

Table 179: Re-key Key Pair Response Payload

4.6 Derive Key

This request is used to derive a Symmetric Key or Secret Data object from keys or Secret Data objects that are already known to the key management system. The request SHALL only apply to Managed Cryptographic Objects that have the Derive Key bit set in the Cryptographic Usage Mask attribute of the specified Managed Object (i.e., are able to be used for key derivation). If the operation is issued for an object that does not have this bit set, then the server SHALL return an error. For all derivation methods, the client SHALL specify the desired length of the derived key or Secret Data object using the Cryptographic Length attribute. If a key is created, then the client SHALL specify both its Cryptographic Length and Cryptographic Algorithm. If the specified length exceeds the output of the derivation method, then the server SHALL return an error. Clients MAY derive multiple keys and IVs by requesting the creation of a Secret Data object and specifying a Cryptographic Length that is the total length of the derived object. If the specified length exceeds the output of the derivation method, then the server SHALL return an error.

The fields in the request specify the Unique Identifiers of the keys or Secret Data objects to be used for derivation (e.g., some derivation methods MAY use multiple keys or Secret Data objects to derive the

result), the method to be used to perform the derivation, and any parameters needed by the specified method. The method is specified as an enumerated value. Currently defined derivation methods include:

- *PBKDF2* This method is used to derive a symmetric key from a password or pass phrase. The PBKDF2 method is published in **[PKCS#5]** and **[RFC2898]**.
- *HASH* This method derives a key by computing a hash over the derivation key or the derivation data.
- HMAC This method derives a key by computing an HMAC over the derivation data.
- ENCRYPT This method derives a key by encrypting the derivation data.
- *NIST800-108-C* This method derives a key by computing the KDF in Counter Mode as specified in **[SP800-108]**.
- *NIST800-108-F* This method derives a key by computing the KDF in Feedback Mode as specified in **[SP800-108]**.
- *NIST800-108-DPI* This method derives a key by computing the KDF in Double-Pipeline Iteration Mode as specified in **[SP800-108]**.
- Extensions.

The server SHALL perform the derivation function, and then register the derived object as a new Managed Object, returning the new Unique Identifier for the new object in the response. The server SHALL copy the Unique Identifier returned by this operation into the ID Placeholder variable.

For the keys or Secret Data objects from which the key or Secret Data object is derived, the server SHALL create a Link attribute of Link Type Derived Key pointing to the Symmetric Key or Secret Data object derived as a result of this operation. For the Symmetric Key or Secret Data object derived as a result of this operation, the server SHALL create a Link attribute of Link Type Derivation Base Object pointing to the keys or Secret Data objects from which the key or Secret Data object is derived.

Request Payload		
Object	REQUIRED	Description
Object Type, see 3.3	Yes	Determines the type of object to be created.
Unique Identifier, see 3.1	Yes. MAY be repeated	Determines the object or objects to be used to derive a new key. Note that the current value of the ID Placeholder SHALL NOT be used in place of a Unique Identifier in this operation.
Derivation Method, see 9.1.3.2.21	Yes	An Enumeration object specifying the method to be used to derive the new key.
Derivation Parameters, see below	Yes	A Structure object containing the parameters needed by the specified derivation method.
Template-Attribute, see 2.1.8	Yes	Specifies desired attributes to be associated with the new object using templates and/or individual attributes; the length and algorithm SHALL always be specified for the creation of a symmetric key. The <i>Template</i> Managed Object is deprecated as of version 1.3 of this specification and MAY be removed from subsequent versions of the specification. Individual Attributes SHOULD be used in operations which currently support use of a Name within a <i>Template-Attribute</i> to reference a <i>Template</i> .

Table 180: Derive Key Request Payload

Response Payload		
Object	REQUIRED	Description
Unique Identifier, see 3.1	Yes	The Unique Identifier of the newly derived key or Secret Data object.
Template-Attribute, see 2.1.8	No	An OPTIONAL list of object attributes with values that were not specified in the request, but have been implicitly set by the key management server. The <i>Template</i> Managed Object is deprecated as of version 1.3 of this specification and MAY be removed from subsequent versions of the specification. Individual Attributes SHOULD be used in operations which currently support use of a Name within a <i>Template-Attribute</i> to reference a <i>Template</i> .

Table 181: Derive Key Response Payload

The *Derivation Parameters* for all derivation methods consist of the following parameters, except PBKDF2, which takes two additional parameters.

Object	Encoding	REQUIRED
Derivation Parameters	Structure	Yes.
Cryptographic Parameters, see 3.6	Structure	Yes, except for HMAC derivation keys.
Initialization Vector	Byte String	No, depends on PRF and mode of operation: empty IV is assumed if not provided.
Derivation Data	Byte String	Yes, unless the Unique Identifier of a Secret Data object is provided.

Table 182: Derivation Parameters Structure (Except PBKDF2)

Cryptographic Parameters identify the Pseudorandom Function (PRF) or the mode of operation of the PRF (e.g., if a key is to be derived using the HASH derivation method, then clients are REQUIRED to indicate the hash algorithm inside Cryptographic Parameters; similarly, if a key is to be derived using AES in CBC mode, then clients are REQUIRED to indicate the Block Cipher Mode). The server SHALL verify that the specified mode matches one of the instances of Cryptographic Parameters set for the corresponding key. If Cryptographic Parameters are omitted, then the server SHALL select the Cryptographic Parameters with the lowest Attribute Index for the specified key. If the corresponding key does not have any Cryptographic Parameters attribute, or if no match is found, then an error is returned.

If a key is derived using HMAC, then the attributes of the derivation key provide enough information about the PRF, and the Cryptographic Parameters are ignored.

Derivation Data is either the data to be encrypted, hashed, or HMACed. For the NIST SP 800-108 methods **[SP800-108]**, Derivation Data is Label||{0x00}||Context, where the all-zero byte is OPTIONAL.

Most derivation methods (e.g., Encrypt) REQUIRE a derivation key and the derivation data to be used. The HASH derivation method REQUIRES either a derivation key or derivation data. Derivation data MAY either be explicitly provided by the client with the Derivation Data field or implicitly provided by providing the Unique Identifier of a Secret Data object. If both are provided, then an error SHALL be returned.

The PBKDF2 derivation method takes two additional parameters:

Object	Encoding	REQUIRED
Derivation Parameters	Structure	Yes.
Cryptographic Parameters, see 3.6	Structure	No, depends on the PRF.
Initialization Vector	Byte String	No, depends on the PRF (if different than those defined in [PKCS#5]) and mode of operation: an empty IV is assumed if not provided.
Derivation Data	Byte String	Yes, unless the Unique Identifier of a Secret Data object is provided.
Salt	Byte String	Yes.
Iteration Count	Integer	Yes.

Table 183: PBKDF2 Derivation Parameters Structure

4.7 Certify

This request is used to generate a Certificate object for a public key. This request supports the certification of a new public key, as well as the certification of a public key that has already been certified (i.e., certificate update). Only a single certificate SHALL be requested at a time. Server support for this operation is OPTIONAL. If the server does not support this operation, an error SHALL be returned.

The Certificate Request object MAY be omitted, in which case the public key for which a Certificate object is generated SHALL be specified by its Unique Identifier only. If the Certificate Request Type and the Certificate Request objects are omitted from the request, then the Certificate Type SHALL be specified using the Template-Attribute object.

The Certificate Request is passed as a Byte String, which allows multiple certificate request types for X.509 certificates (e.g., PKCS#10, PEM, etc.) to be submitted to the server.

The generated Certificate object whose Unique Identifier is returned MAY be obtained by the client via a Get operation in the same batch, using the ID Placeholder mechanism.

For the public key, the server SHALL create a Link attribute of Link Type Certificate pointing to the generated certificate. For the generated certificate, the server SHALL create a Link attribute of Link Type Public Key pointing to the Public Key.

The server SHALL copy the Unique Identifier of the generated certificate returned by this operation into the ID Placeholder variable.

If the information in the Certificate Request conflicts with the attributes specified in the Template-Attribute, then the information in the Certificate Request takes precedence.

Request Payload		
Object	REQUIRED	Description
Unique Identifier, see 3.1	No	The Unique Identifier of the Public Key being certified. If omitted, then the ID Placeholder value is used by the server as the Unique Identifier.
Certificate Request Type, see 9.1.3.2.22	No	An Enumeration object specifying the type of certificate request. It is REQUIRED if the Certificate Request is present.
Certificate Request	No	A Byte String object with the certificate request.
Template-Attribute, see 2.1.8	No	Specifies desired object attributes using templates and/or individual attributes. The <i>Template</i> Managed Object is deprecated as of version 1.3 of this specification and MAY be removed from subsequent versions of the specification. Individual Attributes SHOULD be used in operations which currently support use of a Name within a <i>Template-Attribute</i> to reference a <i>Template</i> .

Table 184: Certify Request Payload

Response Payload		
Object	REQUIRED	Description
Unique Identifier, see 3.1	Yes	The Unique Identifier of the generated Certificate object.
Template-Attribute, see 2.1.8	Νο	An OPTIONAL list of object attributes with values that were not specified in the request, but have been implicitly set by the key management server. The <i>Template</i> Managed Object is deprecated as of version 1.3 of this specification and MAY be removed from subsequent versions of the specification. Individual Attributes SHOULD be used in operations which currently support use of a Name within a <i>Template-Attribute</i> to reference a <i>Template</i> .

Table 185: Certify Response Payload

4.8 Re-certify

This request is used to renew an existing certificate for the same key pair. Only a single certificate SHALL be renewed at a time. Server support for this operation is OPTIONAL. If the server does not support this operation, an error SHALL be returned.

The Certificate Request object MAY be omitted, in which case the public key for which a Certificate object is generated SHALL be specified by its Unique Identifier only. If the Certificate Request Type and the Certificate Request objects are omitted and the Certificate Type is not specified using the Template-Attribute object in the request, then the Certificate Type of the new certificate SHALL be the same as that of the existing certificate.

The Certificate Request is passed as a Byte String, which allows multiple certificate request types for X.509 certificates (e.g., PKCS#10, PEM, etc.) to be submitted to the server.

The server SHALL copy the Unique Identifier of the new certificate returned by this operation into the ID Placeholder variable.

If the information in the Certificate Request field in the request conflicts with the attributes specified in the Template-Attribute, then the information in the Certificate Request takes precedence.

As the new certificate takes over the name attribute of the existing certificate, Re-certify SHOULD only be performed once on a given (existing) certificate.

For the existing certificate, the server SHALL create a Link attribute of Link Type Replacement pointing to the new certificate. For the new certificate, the server SHALL create a Link attribute of Link Type Replaced pointing to the existing certificate. For the public key, the server SHALL change the Link attribute of Link Type Certificate to point to the new certificate.

An Offset MAY be used to indicate the difference between the Initialization Date and the Activation Date of the new certificate. If no Offset is specified, the Activation Date and Deactivation Date values are copied from the existing certificate. If Offset is set and dates exist for the existing certificate, then the dates of the new certificate SHALL be set based on the dates of the existing certificate as follows:

Attribute in Existing Certificate	Attribute in New Certificate
Initial Date (IT ₁)	Initial Date $(IT_2) > IT_1$
Activation Date (AT_1)	Activation Date $(AT_2) = IT_2 + Offset$
Deactivation Date (DT_1)	Deactivation Date = $DT_1 + (AT_2 - AT_1)$

Table 186: Computing New Dates from Offset during Re-certify

Attributes that are not copied from the existing certificate and that are handled in a specific way for the new certificate are:

Attribute	Action
Initial Date, see 3.23	Set to current time.
Destroy Date, see 3.28	Not set.
Revocation Reason, see 3.31	Not set.
Unique Identifier, see 3.2	New value generated.
Name, see 3.2	Set to the name(s) of the existing certificate; all name attributes are removed from the existing certificate.
State, see 3.22	Set based on attributes values, such as dates, as shown in Table 186.
Digest, see 3.16	Recomputed from the new certificate value.
Link, see 3.35	Set to point to the existing certificate as the replaced certificate.
Last Change Date, see 3.38	Set to current time.

Table 187: Re-certify Attribute Requirements

Request Payload			
Object	REQUIRED	Description	
Unique Identifier, see 3.1	No	The Unique Identifier of the Certificate being renewed. If omitted, then the ID Placeholder value is used by the server as the Unique Identifier.	
Certificate Request Type, see 9.1.3.2.22	No	An Enumeration object specifying the type of certificate request. It is REQUIRED if the Certificate Request is present.	
Certificate Request	No	A Byte String object with the certificate request.	
Offset	No	An Interval object indicating the difference between the Initial Date of the new certificate and the Activation Date of the new certificate.	
Template-Attribute, see 2.1.8	No	Specifies desired object attributes using templates and/or individual attributes. The <i>Template</i> Managed Object is deprecated as of version 1.3 of this specification and MAY be removed from subsequent versions of the specification. Individual Attributes SHOULD be used in operations which currently support use of a Name within a <i>Template-Attribute</i> to reference a <i>Template</i> .	

Table 188: Re-certify Request Payload

Response Payload			
Object	REQUIRED	Description	
Unique Identifier, see 3.1	Yes	The Unique Identifier of the new certificate.	
Template-Attribute, see 2.1.8	No	An OPTIONAL list of object attributes with values that were not specified in the request, but have been implicitly set by the key management server. The <i>Template</i> Managed Object is deprecated as of version 1.3 of this specification and MAY be removed from subsequent versions of the specification. Individual Attributes SHOULD be used in operations which currently support use of a Name within a <i>Template-Attribute</i> to reference a <i>Template</i> .	

Table 189: Re-certify Response Payload

4.9 Locate

This operation requests that the server search for one or more Managed Objects, depending on the attributes specified in the request. All attributes are allowed to be used. However, Attribute Index values SHOULD NOT be specified in the request. Attribute Index values that are provided SHALL be ignored by

the server. The request MAY contain a *Maximum Items* field, which specifies the maximum number of objects to be returned. If the Maximum Items field is omitted, then the server MAY return all objects matched, or MAY impose an internal maximum limit due to resource limitations.

The request MAY contain an *Offset Items* field, which specifies the number of objects to skip that satisfy the identification criteria specified in the request. An *Offset Items* field of 0 is the same as omitting the *Offset Items* field. If both *Offset Items* and *Maximum Items* are specified in the request, the server skips *Offset Items* objects and returns up to *Maximum Items* objects.

If more than one object satisfies the identification criteria specified in the request, then the response MAY contain Unique Identifiers for multiple Managed Objects. Returned objects SHALL match all of the attributes in the request. If no objects match, then an empty response payload is returned. If no attribute is specified in the request, any object SHALL be deemed to match the Locate request. The response MAY include *Located Items* which is the count of all objects that satisfy the identification criteria.

The server returns a list of Unique Identifiers of the found objects, which then MAY be retrieved using the Get operation. If the objects are archived, then the Recover and Get operations are REQUIRED to be used to obtain those objects. If a single Unique Identifier is returned to the client, then the server SHALL copy the Unique Identifier returned by this operation into the ID Placeholder variable. If the Locate operation matches more than one object, and the Maximum Items value is omitted in the request, or is set to a value larger than one, then the server SHALL empty the ID Placeholder, causing any subsequent operations that are batched with the Locate, and which do not specify a Unique Identifier explicitly, to fail. This ensures that these batched operations SHALL proceed only if a single object is returned by Locate.

Wild-cards or regular expressions (defined, e.g., in **[ISO/IEC 9945-2]**) MAY be supported by specific key management system implementations for matching attribute fields when the field type is a Text String or a Byte String.

The Date attributes in the Locate request (e.g., Initial Date, Activation Date, etc.) are used to specify a time or a time range for the search. If a single instance of a given Date attribute is used in the request (e.g., the Activation Date), then objects with the same Date attribute are considered to be matching candidate objects. If two instances of the same Date attribute are used (i.e., with two different values specifying a range), then objects for which the Date attribute is inside or at a limit of the range are considered to be matching candidate objects. If a Date attribute is set to its largest possible value, then it is equivalent to an undefined attribute. The KMIP Usage Guide **[KMIP-UG]** provides examples.

When the Cryptographic Usage Mask attribute is specified in the request, candidate objects are compared against this field via an operation that consists of a logical AND of the requested mask with the mask in the candidate object, and then a comparison of the resulting value with the requested mask. For example, if the request contains a mask value of 10001100010000, and a candidate object mask contains 10000100010000, then the logical AND of the two masks is 10000100010000, which is compared against the mask value in the request (10001100010000) and the match fails. This means that a matching candidate object has all of the bits set in its mask that are set in the requested mask, but MAY have additional bits set.

When the Usage Limits attribute is specified in the request, matching candidate objects SHALL have a Usage Limits Count and Usage Limits Total equal to or larger than the values specified in the request.

When an attribute that is defined as a structure is specified, all of the structure fields are not REQUIRED to be specified. For instance, for the Link attribute, if the Linked Object Identifier value is specified without the Link Type value, then matching candidate objects have the Linked Object Identifier as specified, irrespective of their Link Type.

When the Object Group attribute and the Object Group Member flag are specified in the request, and the value specified for Object Group Member is 'Group Member Fresh', matching candidate objects SHALL be fresh objects (see 3.34) from the object group. If there are no more fresh objects in the group, the server MAY choose to generate a new object on-the-fly, based on server policy. If the value specified for Object Group Member Default', the server locates the default object as defined by server policy.

The Storage Status Mask field (see Section 9.1.3.3.2) is used to indicate whether only on-line objects, only archived objects, or both on-line and archived objects are to be searched. Note that the server MAY

store attributes of archived objects in order to expedite Locate operations that search through archived objects.

Request Payload			
Object	REQUIRED	Description	
Maximum Items	No	An Integer object that indicates the maximum number of object identifiers the server MAY return.	
Offset Items	No	An Integer object that indicates the number of object identifiers to skip that satisfy the identification criteria specified in the request.	
Storage Status Mask, see 9.1.3.3.2	No	An Integer object (used as a bit mask) that indicates whether only on-line objects, only archived objects, or both on-line and archived objects are to be searched. If omitted, then on-line only is assumed.	
Object Group Member, see 9.1.3.2.33	No	An Enumeration object that indicates the object group member type.	
Attribute, see 3	No, MAY be repeated	Specifies an attribute and its value(s) that are REQUIRED to match those in a candidate object (according to the matching rules defined above).	

Table 190: Locate Request Payload

Response Payload			
Object	REQUIRED	Description	
Located Items	No	An Integer object that indicates the number of object identifiers that satisfy the identification criteria specified in the request. A server MAY elect to omit this value from the Response if it is unable or unwilling to determine the total count of matched items. A server MAY elect to return the Located Items value even if Offset Items is not present in the Request.	
Unique Identifier, see 3.1	No, MAY be repeated	The Unique Identifier of the located objects.	



4.10 Check

This operation requests that the server check for the use of a Managed Object according to values specified in the request. This operation SHOULD only be used when placed in a batched set of operations, usually following a Locate, Create, Create Pair, Derive Key, Certify, Re-Certify, Re-key or Re-key Key Pair operation, and followed by a Get operation.

If the server determines that the client is allowed to use the object according to the specified attributes, then the server returns the Unique Identifier of the object.

If the server determines that the client is not allowed to use the object according to the specified attributes, then the server empties the ID Placeholder and does not return the Unique Identifier, and the operation returns the set of attributes specified in the request that caused the server policy denial. The only attributes returned are those that resulted in the server determining that the client is not allowed to use the object, thus allowing the client to determine how to proceed.

In a batch containing a Check operation the Batch Order Option SHOULD be set to true. Only STOP or UNDO Batch Error Continuation Option values SHOULD be used by the client in such a batch. Additional attributes that MAY be specified in the request are limited to:

- Usage Limits Count (see Section 3.21) The request MAY contain the usage amount that the client deems necessary to complete its needed function. This does not require that any subsequent Get Usage Allocation operations request this amount. It only means that the client is ensuring that the amount specified is available.
- Cryptographic Usage Mask This is used to specify the cryptographic operations for which the client intends to use the object (see Section 3.19). This allows the server to determine if the policy allows this client to perform these operations with the object. Note that this MAY be a different value from the one specified in a Locate operation that precedes this operation. Locate, for example, MAY specify a Cryptographic Usage Mask requesting a key that MAY be used for both Encryption and Decryption, but the value in the Check operation MAY specify that the client is only using the key for Encryption at this time.
- Lease Time This specifies a desired lease time (see Section 3.20). The client MAY use this to
 determine if the server allows the client to use the object with the specified lease or longer.
 Including this attribute in the Check operation does not actually cause the server to grant a lease,
 but only indicates that the requested lease time value MAY be granted if requested by a
 subsequent, batched Obtain Lease operation.

Request Payload			
Object	REQUIRED	Description	
Unique Identifier, see 3.1	No	Determines the object being checked. If omitted, then the ID Placeholder value is used by the server as the Unique Identifier.	
Usage Limits Count, see 3.21	No	Specifies the number of Usage Limits Units to be protected to be checked against server policy.	
Cryptographic Usage Mask, see 3.19	No	Specifies the Cryptographic Usage for which the client intends to use the object.	
Lease Time, see 3.20	No	Specifies a Lease Time value that the Client is asking the server to validate against server policy.	

Note that these objects are not encoded in an Attribute structure as shown in Section 2.1.1

Table 192: Check Request Payload

Response Payload			
Object	REQUIRED	Description	
Unique Identifier, see 3.1	Yes, unless a failure,	The Unique Identifier of the object.	
Usage Limits Count, see 3.21	No	Returned by the Server if the Usage Limits value specified in the Request Payload is larger than the value that the server policy allows.	
Cryptographic Usage Mask, see 3.19	No	Returned by the Server if the Cryptographic Usage Mask specified in the Request Payload is rejected by the server for policy violation.	
Lease Time, see 3.20	No	Returned by the Server if the Lease Time value in the Request Payload is larger than a valid Lease Time that the server MAY grant.	

Table 193: Check Response Payload

4.11 Get

This operation requests that the server returns the Managed Object specified by its Unique Identifier.

Only a single object is returned. The response contains the Unique Identifier of the object, along with the object itself, which MAY be wrapped using a wrapping key as specified in the request.

The following key format capabilities SHALL be assumed by the client; restrictions apply when the client requests the server to return an object in a particular format:

- If a client registered a key in a given format, the server SHALL be able to return the key during the Get operation in the same format that was used when the key was registered.
- Any other format conversion MAY be supported by the server.

If Key Format Type is specified to be PKCS#12 then the response payload SHALL be a PKCS#12 container as specified by [RFC7292]. The Unique Identifier SHALL be that of a private key to be included in the response. The container SHALL be protected using the Secret Data object specified via the private key's Secret Data Link. The current certificate chain SHALL also be included as determined by using the private key's Public Key link to get the corresponding public key, and then using that public key's Certificate Link to get the base certificate, and then using each certificate's Certificate Link to build the certificate chain. It is an error if there is more than one valid certificate chain.

Request Payload			
Object	REQUIRED	Description	
Unique Identifier, see 3.1	No	Determines the object being requested. If omitted, then the ID Placeholder value is used by the server as the Unique Identifier.	
Key Format Type, see 9.1.3.2.3	No	Determines the key format type to be returned.	
Key Wrap Type, see 9.1.3.2.3	No	Determines the Key Wrap Type of the returned key value.	
Key Compression Type, see 9.1.3.2.2	No	Determines the compression method for elliptic curve public keys.	
Key Wrapping Specification, see 2.1.6	No	Specifies keys and other information for wrapping the returned object. This field SHALL NOT be specified if the requested object is a Template.	

Table 194: Get Request Payload

Response Payload			
Object	REQUIRED	Description	
Object Type, see 3.3	Yes	Type of object.	
Unique Identifier, see 3.1	Yes	The Unique Identifier of the object.	
Certificate, Symmetric Key, PGP Key, Private Key, Public Key, Split Key, Template, Secret Data, or Opaque Object, see 2.1.22	Yes	The object being returned.	

Table 195: Get Response Payload

4.12 Get Attributes

This operation requests one or more attributes associated with a Managed Object. The object is specified by its Unique Identifier, and the attributes are specified by their name in the request. If a specified attribute has multiple instances, then all instances are returned. If a specified attribute does not exist (i.e., has no value), then it SHALL NOT be present in the returned response. If no requested attributes exist, then the response SHALL consist only of the Unique Identifier. If no attribute name is specified in the request, all attributes SHALL be deemed to match the Get Attributes request. The same attribute name SHALL NOT be present in a request.

Request Payload		
Object	REQUIRED	Description
Unique Identifier, see 3.1	No	Determines the object whose attributes are being requested. If omitted, then the ID Placeholder value is used by the server as the Unique Identifier.
Attribute Name, see 2.1.1	No, MAY be repeated	Specifies the name of an attribute associated with the object.

Table 196: Get Attributes Request Payload

Response Payload		
Object	REQUIRED	Description
Unique Identifier, see 3.1	Yes	The Unique Identifier of the object.
Attribute, see 2.1.1	No, MAY be repeated	The requested attribute associated with the object.

Table 197: Get Attributes Response Payload

4.13 Get Attribute List

This operation requests a list of the attribute names associated with a Managed Object. The object is specified by its Unique Identifier.

Request Payload		
Object	REQUIRED	Description
Unique Identifier, see 3.1	No	Determines the object whose attribute names are being requested. If omitted, then the ID Placeholder value is used by the server as the Unique Identifier.

Table 198: Get Attribute List Request Payload

Response Payload		
Object	REQUIRED	Description
Unique Identifier, see 3.1	Yes	The Unique Identifier of the object.
Attribute Name, see 2.1.1	Yes, MAY be repeated	The names of the available attributes associated with the object.

Table 199: Get Attribute List Response Payload

4.14 Add Attribute

This operation requests the server to add a new attribute instance to be associated with a Managed Object and set its value. The request contains the Unique Identifier of the Managed Object to which the attribute pertains, along with the attribute name and value. For single-instance attributes, this is how the attribute value is created. For multi-instance attributes, this is how the first and subsequent values are created. Existing attribute values SHALL only be changed by the Modify Attribute operation. Read-Only attributes SHALL NOT be added using the Add Attribute operation. The Attribute Index SHALL NOT be specified in the request. The response returns a new Attribute Index and the Attribute Index MAY be omitted if the index of the added attribute instance is 0. Multiple Add Attribute requests MAY be included in a single batched request to add multiple attributes.

Request Payload			
Object	REQUIRED	Description	
Unique Identifier, see 3.1	No	The Unique Identifier of the object. If omitted, then the ID Placeholder value is used by the server as the Unique Identifier.	
Attribute, see 2.1.1	Yes	Specifies the attribute to be added as an attribute for the object.	

Table 200: Add Attribute Request Payload

Response Payload			
Object REQUIRED Description			
Unique Identifier, see 3.1	Yes	The Unique Identifier of the object.	
Attribute, see 2.1.1	Yes	The added attribute associated with the object.	

Table 201: Add Attribute Response Payload

4.15 Modify Attribute

This operation requests the server to modify the value of an existing attribute instance associated with a Managed Object. The request contains the Unique Identifier of the Managed Object whose attribute is to be modified, the attribute name, the OPTIONAL Attribute Index, and the new value. If no Attribute Index is specified in the request, then the Attribute Index SHALL be assumed to be 0. Only existing attributes MAY be changed via this operation. New attributes SHALL only be added by the Add Attribute operation. Only the specified instance of the attribute SHALL be modified. Specifying an Attribute Index for which there exists no Attribute object SHALL result in an error. The response returns the modified Attribute (new value) and the Attribute Index MAY be omitted if the index of the modified attribute instance is 0. Multiple Modify Attribute requests MAY be included in a single batched request to modify multiple attributes.

Request Payload			
Object	REQUIRED	Description	
Unique Identifier, see 3.1	No	The Unique Identifier of the object. If omitted, then the ID Placeholder value is used by the server as the Unique Identifier.	
Attribute, see 2.1.1	Yes	Specifies the attribute associated with the object to be modified.	

Table 202: Modify Attribute Request Payload

Response Payload			
Object REQUIRED Description			
Unique Identifier, see 3.1	Yes	The Unique Identifier of the object.	
Attribute, see 2.1.1	Yes	The modified attribute associated with the object with the new value.	

Table 203: Modify Attribute Response Payload

4.16 Delete Attribute

This operation requests the server to delete an attribute associated with a Managed Object. The request contains the Unique Identifier of the Managed Object whose attribute is to be deleted, the attribute name, and the OPTIONAL Attribute Index of the attribute. If no Attribute Index is specified in the request, then the Attribute Index SHALL be assumed to be 0. Attributes that are always REQUIRED to have a value SHALL never be deleted by this operation. Attempting to delete a non-existent attribute or specifying an Attribute Index for which there exists no Attribute Value SHALL result in an error. The response returns the deleted Attribute and the Attribute Index MAY be omitted if the index of the deleted attribute instance is 0. Multiple Delete Attribute requests MAY be included in a single batched request to delete multiple attributes.

Request Payload			
Object	REQUIRED	Description	
Unique Identifier, see 3.1	No	Determines the object whose attributes are being deleted. If omitted, then the ID Placeholder value is used by the server as the Unique Identifier.	
Attribute Name, see 2.1.1	Yes	Specifies the name of the attribute associated with the object to be deleted.	
Attribute Index, see 2.1.1	No	Specifies the Index of the Attribute.	

Table 204: Delete Attribute Request Payload

Response Payload			
Object REQUIRED Description			
Unique Identifier, see 3.1	Yes	The Unique Identifier of the object.	
Attribute, see 2.1.1		The deleted attribute associated with the object.	

Table 205: Delete Attribute Response Payload

4.17 Obtain Lease

This operation requests the server to obtain a new *Lease Time* for a specified Managed Object. The Lease Time is an interval value that determines when the client's internal cache of information about the object expires and needs to be renewed. If the returned value of the lease time is zero, then the server is indicating that no lease interval is effective, and the client MAY use the object without any lease time limit. If a client's lease expires, then the client SHALL NOT use the associated cryptographic object until a new lease is obtained. If the server determines that a new lease SHALL NOT be issued for the specified cryptographic object, then the server SHALL respond to the Obtain Lease request with an error.

The response payload for the operation contains the current value of the Last Change Date attribute for the object. This MAY be used by the client to determine if any of the attributes cached by the client need to be refreshed, by comparing this time to the time when the attributes were previously obtained.

Request Payload		
Object	Description	
Unique Identifier, see 3.1	No	Determines the object for which the lease is being obtained. If omitted, then the ID Placeholder value is used by the server as the Unique Identifier.

Table 206: Obtain Lease Request Payload

Response Payload			
Object	REQUIRED	Description	
Unique Identifier, see 3.1	Yes	The Unique Identifier of the object.	
Lease Time, see 3.20	Yes	An interval (in seconds) that specifies the amount of time that the object MAY be used until a new lease needs to be obtained.	
Last Change Date, see 3.38	Yes	The date and time indicating when the latest change was made to the contents or any attribute of the specified object.	

Table 207: Obtain Lease Response Payload

4.18 Get Usage Allocation

This operation requests the server to obtain an allocation from the current Usage Limits value to allow the client to use the Managed Cryptographic Object for applying cryptographic protection. The allocation only applies to Managed Cryptographic Objects that are able to be used for applying protection (e.g., symmetric keys for encryption, private keys for signing, etc.) and is only valid if the Managed Cryptographic Object has a Usage Limits attribute. Usage for processing cryptographically protected information (e.g., decryption, verification, etc.) is not limited and is not able to be allocated. A Managed Cryptographic Object that has a Usage Limits attribute SHALL NOT be used by a client for applying cryptographic protection unless an allocation has been obtained using this operation. The operation SHALL only be requested during the time that protection is enabled for these objects (i.e., after the Activation Date and before the Protect Stop Date). If the operation is requested for an object that has no Usage Limits attribute, or is not an object that MAY be used for applying cryptographic protection, then the server SHALL return an error.

The field in the request specifies the number of units that the client needs to protect. If the requested amount is not available or if the Managed Object is not able to be used for applying cryptographic protection at this time, then the server SHALL return an error. The server SHALL assume that the entire allocated amount is going to be consumed. Once the entire allocated amount has been consumed, the client SHALL NOT continue to use the Managed Cryptographic Object for applying cryptographic protection until a new allocation is obtained.

Request Payload			
Object REQUIRED		Description	
Unique Identifier, see 3.1	No	Determines the object whose usage allocation is being requested. If omitted, then the ID Placeholder is substituted by the server.	
Usage Limits Count, see Usage Limits Count field in 3.21	Yes	The number of Usage Limits Units to be protected.	

Table 208:	Get Usage	Allocation	Request F	Pavload
10010 200.	Col Cougo	/	110940011	ayroad

Response Payload		
Object REQUIRED Description		Description
Unique Identifier, see 3.1	Yes	The Unique Identifier of the object.

Table 209: Get Usage Allocation Response Payload

4.19 Activate

This operation requests the server to activate a Managed Cryptographic Object. The request SHALL NOT specify a Template object. The operation SHALL only be performed on an object in the Pre-Active state and has the effect of changing its state to Active, and setting its Activation Date to the current date and time.

Request Payload		
Object	REQUIRED	Description
Unique Identifier, see 3.1	No	Determines the object being activated. If omitted, then the ID Placeholder value is used by the server as the Unique Identifier.

Table 210: Activate Request Payload

Response Payload			
Object REQUIRED Description			
Unique Identifier, see 3.1	Yes	The Unique Identifier of the object.	

Table 211: Activate Response Payload

4.20 Revoke

This operation requests the server to revoke a Managed Cryptographic Object or an Opaque Object. The request SHALL NOT specify a Template object. The request contains a reason for the revocation (e.g., "key compromise", "cessation of operation", etc.). Special authentication and authorization SHOULD be enforced to perform this request (see **[KMIP-UG]**). Only the object owner or an authorized security officer SHOULD be allowed to issue this request. The operation has one of two effects. If the revocation reason is "key compromise" or "CA compromise", then the object is placed into the "compromised" state; the Date is set to the current date and time; and the Compromise Occurrence Date is set to the value (if provided) in the Revoke request and if a value is not provided in the Revoke request then Compromise Occurrence Date SHOULD be set to the Initial Date for the object. If the revocation reason is neither "key compromise" nor "CA compromise", the object is placed into the "deactivated" state, and the Deactivation Date is set to the current date and time.

Request Payload		
Object	REQUIRED	Description
Unique Identifier, see 3.1	No	Determines the object being revoked. If omitted, then the ID Placeholder value is used by the server as the Unique Identifier.
Revocation Reason, see 3.31	Yes	Specifies the reason for revocation.
Compromise Occurrence Date, see 3.29	No	SHOULD be specified if the Revocation Reason is 'key compromise' or 'CA compromise' and SHALL NOT be specified for other Revocation Reason enumerations.

Table 212: Revoke Request Payload

Response Payload		
Object	REQUIRED	Description
Unique Identifier, see 3.1	Yes	The Unique Identifier of the object.

Table 213: Revoke Response Payload

4.21 Destroy

This operation is used to indicate to the server that the key material for the specified Managed Object SHALL be destroyed. The meta-data for the key material MAY be retained by the server (e.g., used to ensure that an expired or revoked private signing key is no longer available). Special authentication and authorization SHOULD be enforced to perform this request (see **[KMIP-UG]**). Only the object owner or an authorized security officer SHOULD be allowed to issue this request. If the Unique Identifier specifies a Template object, then the object itself, including all meta-data, SHALL be destroyed. Cryptographic Objects MAY only be destroyed if they are in either Pre-Active or Deactivated state.

Request Payload		
Object	REQUIRED	Description
Unique Identifier, see 3.1	No	Determines the object being destroyed. If omitted, then the ID Placeholder value is used by the server as the Unique Identifier.

Table 214: Destroy Request Payload

Response Payload			
Object REQUIRED Description			
Unique Identifier, see 3.1	Yes	The Unique Identifier of the object.	

Table 215: Destroy Response Payload

4.22 Archive

This operation is used to specify that a Managed Object MAY be archived. The actual time when the object is archived, the location of the archive, or level of archive hierarchy is determined by the policies within the key management system and is not specified by the client. The request contains the Unique Identifier of the Managed Object. Special authentication and authorization SHOULD be enforced to perform this request (see **[KMIP-UG]**). Only the object owner or an authorized security officer SHOULD be allowed to issue this request. This request is only an indication from a client that, from its point of view, the key management system MAY archive the object.

Request Payload		
Object REQUIRED Description		
Unique Identifier, see 3.1	No	Determines the object being archived. If omitted, then the ID Placeholder value is used by the server as the Unique Identifier.

Table 216: Archive Request Payload

Response Payload		
Object	REQUIRED	Description
Unique Identifier, see 3.1	Yes	The Unique Identifier of the object.

Table 217: Archive Response Payload

4.23 Recover

This operation is used to obtain access to a Managed Object that has been archived. This request MAY need asynchronous polling to obtain the response due to delays caused by retrieving the object from the archive. Once the response is received, the object is now on-line, and MAY be obtained (e.g., via a Get operation). Special authentication and authorization SHOULD be enforced to perform this request (see **[KMIP-UG]**).

Request Payload		
Object	REQUIRED	Description
Unique Identifier, see 3.1	No	Determines the object being recovered. If omitted, then the ID Placeholder value is used by the server as the Unique Identifier.

Table 218: Recover Request Payload

Response Payload		
Object	REQUIRED	Description
Unique Identifier, see 3.1	Yes	The Unique Identifier of the object.

Table 219: Recover Response Payload

4.24 Validate

This operation requests the server to validate a certificate chain and return information on its validity. Only a single certificate chain SHALL be included in each request. Support for this operation at the server is OPTIONAL. If the server does not support this operation, an error SHALL be returned.

The request MAY contain a list of certificate objects, and/or a list of Unique Identifiers that identify Managed Certificate objects. Together, the two lists compose a certificate chain to be validated. The request MAY also contain a date for which all certificates in the certificate chain are REQUIRED to be valid.

The method or policy by which validation is conducted is a decision of the server and is outside of the scope of this protocol. Likewise, the order in which the supplied certificate chain is validated and the specification of trust anchors used to terminate validation are also controlled by the server.

Request Payload		
Object	REQUIRED	Description
Certificate, see 2.2.1	No, MAY be repeated	One or more Certificates.
Unique Identifier, see 3.1	No, MAY be repeated	One or more Unique Identifiers of Certificate Objects.
Validity Date	No	A Date-Time object indicating when the certificate chain needs to be valid. If omitted, the current date and time SHALL be assumed.

Table 220: Validate Request Payload

Response Payload		
Object	REQUIRED	Description
Validity Indicator, see 9.1.3.2.23		An Enumeration object indicating whether the certificate chain is valid, invalid, or unknown.

Table 221: Validate Response Payload

4.25 Query

This operation is used by the client to interrogate the server to determine its capabilities and/or protocol mechanisms. The *Query* operation SHOULD be invocable by unauthenticated clients to interrogate server features and functions. The *Query Function* field in the request SHALL contain one or more of the following items:

- Query Operations
- Query Objects
- Query Server Information
- Query Application Namespaces
- Query Extension List
- Query Extension Map
- Query Attestation Types
- Query RNGs
- Query Validations
- Query Profiles
- Query Capabilities
- Query Client Registration Methods

The *Operation* fields in the response contain Operation enumerated values, which SHALL list all the operations that the server supports. If the request contains a Query Operations value in the Query Function field, then these fields SHALL be returned in the response.

The *Object Type* fields in the response contain Object Type enumerated values, which SHALL list all the object types that the server supports. If the request contains a *Query Objects* value in the Query Function field, then these fields SHALL be returned in the response.

The Server Information field in the response is a structure containing vendor-specific fields and/or substructures. If the request contains a *Query Server Information* value in the Query Function field, then this field SHALL be returned in the response.

The *Application Namespace* fields in the response contain the namespaces that the server SHALL generate values for if requested by the client (see Section 3.36). These fields SHALL only be returned in the response if the request contains a Query Application Namespaces value in the Query Function field.

The *Extension Information* fields in the response contain the descriptions of Objects with Item Tag values in the Extensions range that are supported by the server (see Section 2.1.9). If the request contains a *Query Extension List* and/or *Query Extension Map* value in the Query Function field, then the Extensions Information fields SHALL be returned in the response. If the Query Function field contains the Query Extension Map value, then the Extension Tag and Extension Type fields SHALL be specified in the Extension Information values. If both Query Extension List and Query Extension Map are specified in the request, then only the response to Query Extension Map SHALL be returned and the Query Extension List SHALL be ignored.

The *Attestation Type* fields in the response contain Attestation Type enumerated values, which SHALL list all the attestation types that the server supports. If the request contains a *Query Attestation Types* value in the Query Function field, then this field SHALL be returned in the response if the server supports any Attestation Types.

The *RNG Parameters* fields in the response SHALL list all the Random Number Generators that the server supports. If the request contains a *Query RNGs* value in the Query Function field, then this field SHALL be returned in the response. If the server is unable to specify details of the RNG then it SHALL return an *RNG Parameters* with the *RNG Algorithm* enumeration of *Unspecified*.

The Validation Information field in the response is a structure containing details of each formal validation which the server asserts. If the request contains a *Query Validations* value, then zero or more *Validation Information* fields SHALL be returned in the response. A server MAY elect to return no validation information in the response.

A *Profile Information* field in the response is a structure containing details of the profiles that a server supports including potentially how it supports that profile. If the request contains a *Query Profiles* value in the Query Function field, then this field SHALL be returned in the response if the server supports any Profiles.

The Capability Information fields in the response contain details of the capability of the server.

The *Client Registration Method* fields in the response contain Client Registration Method enumerated values, which SHALL list all the client registration methods that the server supports. If the request contains a *Query Client Registration Methods* value in the Query Function field, then this field SHALL be returned in the response if the server supports any Client Registration Methods.

Request Payload		
Object	REQUIRED	Description
3		Determines the information being queried.

Note that the response payload is empty if there are no values to return.

Table 222: Query Request Payload

Response Payload			
Object	REQUIRED	Description	
Operation, see 9.1.3.2.27	No, MAY be repeated	Specifies an Operation that is supported by the server.	
Object Type, see 3.3	No, MAY be repeated	Specifies a Managed Object Type that is supported by the server.	
Vendor Identification	No	SHALL be returned if Query Server Information is requested. The Vendor Identification SHALL be a text string that uniquely identifies the vendor.	
Server Information	No	Contains vendor-specific information possibly be of interest to the client.	
Application Namespace, see 3.36	No, MAY be repeated	Specifies an Application Namespace supported by the server.	
Extension Information, see 2.1.9	No, MAY be repeated	SHALL be returned if Query Extension List or Query Extension Map is requested and supported by the server.	
Attestation Type, see 9.1.3.2.36	No, MAY be repeated	Specifies an Attestation Type that is supported by the server.	
RNG Parameters, see 2.1.18	No, MAY be repeated	Specifies the RNG that is supported by the server.	
Profile Information, see 2.1.19	No, MAY be repeated	Specifies the Profiles that are supported by the server.	
Validation Information, see 2.1.20	No, MAY be repeated	Specifies the validations that are supported by the server.	
Capability Information, see 2.1.21	No, MAY be repeated	Specifies the capabilities that are supported by the server.	
Client Registration Method, see 9.1.3.2.47	No, MAY be repeated	Specifies a Client Registration Method that is supported by the server.	

Table 223: Query Response Payload

4.26 Discover Versions

This operation is used by the client to determine a list of protocol versions that is supported by the server. The request payload contains an OPTIONAL list of protocol versions that is supported by the client. The protocol versions SHALL be ranked in decreasing order of preference.

The response payload contains a list of protocol versions that are supported by the server. The protocol versions are ranked in decreasing order of preference. If the client provides the server with a list of supported protocol versions in the request payload, the server SHALL return only the protocol versions that are supported by both the client and server. The server SHOULD list all the protocol versions supported by both client and server. If the protocol version specified in the request header is not specified in the request payload and the server does not support any protocol version specified in the request payload, the server SHALL return an empty list in the response payload. If no protocol versions are specified in the request payload, the server SHOULD return all the protocol versions that are supported by the server.

Request Payload		
Object	REQUIRED	Description
Protocol Version, see 6.1		The list of protocol versions supported by the client ordered in decreasing order of preference.

Table 224: Discover Versions Request Payload

Response Payload		
Object	REQUIRED	Description
	repeated	The list of protocol versions supported by the server ordered in decreasing order of preference.

Table 225: Discover Versions Response Payload

4.27 Cancel

This operation requests the server to cancel an outstanding asynchronous operation. The correlation value (see Section 6.8) of the original operation SHALL be specified in the request. The server SHALL respond with a *Cancellation Result* that contains one of the following values:

- *Canceled* The cancel operation succeeded in canceling the pending operation.
- Unable To Cancel The cancel operation is unable to cancel the pending operation.
- *Completed* The pending operation completed successfully before the cancellation operation was able to cancel it.
- *Failed* The pending operation completed with a failure before the cancellation operation was able to cancel it.
- Unavailable The specified correlation value did not match any recently pending or completed asynchronous operations.

The response to this operation is not able to be asynchronous.

Request Payload		
Object	REQUIRED	Description
Asynchronous Correlation Value, see 6.8	Yes	Specifies the request being canceled.

Table 226: Cancel Request Payload

Response Payload		
Object	REQUIRED	Description
Asynchronous Correlation Value, see 6.8	Yes	Specified in the request.
Cancellation Result, see 9.1.3.2.25	Yes	Enumeration indicating the result of the cancellation.

Table 227: Cancel Response Payload

4.28 Poll

This operation is used to poll the server in order to obtain the status of an outstanding asynchronous operation. The correlation value (see Section 6.8) of the original operation SHALL be specified in the request. The response to this operation SHALL NOT be asynchronous.

Request Payload		
Object	REQUIRED	Description
Asynchronous Correlation Value, see 6.8	Yes	Specifies the request being polled.

Table 228: Poll Request Payload

The server SHALL reply with one of two responses:

If the operation has not completed, the response SHALL contain no payload and a Result Status of Pending.

If the operation has completed, the response SHALL contain the appropriate payload for the operation. This response SHALL be identical to the response that would have been sent if the operation had completed synchronously.

4.29 Encrypt

This operation requests the server to perform an encryption operation on the provided data using a Managed Cryptographic Object as the key for the encryption operation.

The request contains information about the cryptographic parameters (mode and padding method), the data to be encrypted, and the IV/Counter/Nonce to use. The cryptographic parameters MAY be omitted from the request as they can be specified as associated attributes of the Managed Cryptographic Object. The IV/Counter/Nonce MAY also be omitted from the request if the cryptographic parameters indicate that the server shall generate a Random IV on behalf of the client or the encryption algorithm does not need an IV/Counter/Nonce. The server does not store or otherwise manage the IV/Counter/Nonce.

If the Managed Cryptographic Object referenced has a Usage Limits attribute then the server SHALL obtain an allocation from the current Usage Limits value prior to performing the encryption operation. If the allocation is unable to be obtained the operation SHALL return with a result status of Operation Failed and result reason of Permission Denied.

The response contains the Unique Identifier of the Managed Cryptographic Object used as the key and the result of the encryption operation.

The success or failure of the operation is indicated by the Result Status (and if failure the Result Reason) in the response header.

Request Payload			
Object	REQUIRED	Description	
Unique Identifier, see 3.1	No	The Unique Identifier of the Managed Cryptographic Object that is the key to use for the encryption operation. If omitted, then the ID Placeholder value SHALL be used by the server as the Unique Identifier.	
Cryptographic Parameters, see 3.6	No	The Cryptographic Parameters (Block Cipher Mode, Padding Method, RandomIV) corresponding to the particular encryption method requested. If omitted then the Cryptographic Parameters associated with the Managed Cryptographic Object with the lowest Attribute Index SHALL be used. If there are no Cryptographic Parameters associated with the Managed Cryptographic Object and the algorithm requires parameters then the operation SHALL return with a Result Status of Operation Failed.	
Data	Yes for single-part. No for multi- part.	The data to be encrypted (as a Byte String).	
IV/Counter/Nonce	No	The initialization vector, counter or nonce to be used (where appropriate).	
Correlation Value, see 2.1.15	No	Specifies the existing stream or by- parts cryptographic operation (as returned from a previous call to this operation).	
Init Indicator, see 2.1.16	No	Initial operation as Boolean	
Final Indicator, see 2.1.17	No	Final operation as Boolean	
Authenticated Encryption Additional Data, see 2.1.22	No	Any additional data to be authenticated via the Authenticated Encryption Tag. If supplied in multi-part encryption, this data MUST be supplied on the initial Encrypt request	

Table 229: Encrypt Request Payload

Response Payload			
Object	REQUIRED	Description	
Unique Identifier, see 3.1	Yes	The Unique Identifier of the Managed Cryptographic Object that was the key used for the encryption operation.	
Data	Yes for single-part. No for multi- part.	The encrypted data (as a Byte String).	
IV/Counter/Nonce	No	The value used if the Cryptographic Parameters specified Random IV and the IV/Counter/Nonce value was not provided in the request and the algorithm requires the provision of an IV/Counter/Nonce.	
Correlation Value, see 2.1.15	No	Specifies the stream or by-parts value to be provided in subsequent calls to this operation for performing cryptographic operations.	
Authenticated Encryption Tag, see 2.1.23	No	Specifies the tag that will be needed to authenticate the decrypted data. Only returned on completion of the encryption of the last of the plaintext by an authenticated encryption cipher.	

Table 230: Encrypt Response Payload

4.30 Decrypt

This operation requests the server to perform a decryption operation on the provided data using a Managed Cryptographic Object as the key for the decryption operation.

The request contains information about the cryptographic parameters (mode and padding method), the data to be decrypted, and the IV/Counter/Nonce to use. The cryptographic parameters MAY be omitted from the request as they can be specified as associated attributes of the Managed Cryptographic Object. The initialization vector/counter/nonce MAY also be omitted from the request if the algorithm does not use an IV/Counter/Nonce.

The response contains the Unique Identifier of the Managed Cryptographic Object used as the key and the result of the decryption operation.

The success or failure of the operation is indicated by the Result Status (and if failure the Result Reason) in the response header.

Request Payload			
Object	REQUIRED	Description	
Unique Identifier, see 3.1	No	The Unique Identifier of the Managed Cryptographic Object that is the key to use for the decryption operation. If omitted, then the ID Placeholder value SHALL be used by the server as the Unique Identifier.	
Cryptographic Parameters, see 3.6	No	The Cryptographic Parameters (Block Cipher Mode, Padding Method) corresponding to the particular decryption method requested. If omitted then the Cryptographic Parameters associated with the Managed Cryptographic Object with the lowest Attribute Index SHALL be used. If there are no Cryptographic Parameters associated with the Managed Cryptographic Object and the algorithm requires parameters then the operation SHALL return with a Result Status of Operation Failed.	
Data	Yes for single-part. No for multi- part.	The data to be decrypted (as a Byte String).	
IV/Counter/Nonce	No	The initialization vector, counter or nonce to be used (where appropriate).	
Correlation Value, see 2.1.15	No	Specifies the existing stream or by- parts cryptographic operation (as returned from a previous call to this operation).	
Init Indicator, see 2.1.16	No	Initial operation as Boolean	
Final Indicator, see 2.1.17	No	Final operation as Boolean	
Authenticated Encryption Additional Data, see 2.1.22	No	Additional data to be authenticated via the Authenticated Encryption Tag. If supplied in multi-part decryption, this data MUST be supplied on the initial Decrypt request	
Authenticated Encryption Tag, see 2.1.23	No	Specifies the tag that will be needed to authenticate the decrypted data. If supplied in multi-part decryption, this data MUST be supplied on the initial Decrypt request	

Table 231: Decrypt Request Payload

Response Payload		
Object	REQUIRED	Description
Unique Identifier, see 3.1	Yes	The Unique Identifier of the Managed Cryptographic Object that is the key used for the decryption operation.
Data	Yes for single-part. No for multi- part.	The decrypted data (as a Byte String).
Correlation Value, see 2.1.15	No	Specifies the stream or by-parts value to be provided in subsequent calls to this operation for performing cryptographic operations.

Table 232: Decrypt Response Payload

4.31 Sign

This operation requests the server to perform a signature operation on the provided data using a Managed Cryptographic Object as the key for the signature operation.

The request contains information about the cryptographic parameters (digital signature algorithm or cryptographic algorithm and hash algorithm) and the data to be signed. The cryptographic parameters MAY be omitted from the request as they can be specified as associated attributes of the Managed Cryptographic Object.

If the Managed Cryptographic Object referenced has a Usage Limits attribute then the server SHALL obtain an allocation from the current Usage Limits value prior to performing the signing operation. If the allocation is unable to be obtained the operation SHALL return with a result status of Operation Failed and result reason of Permission Denied.

The response contains the Unique Identifier of the Managed Cryptographic Object used as the key and the result of the signature operation.

The success or failure of the operation is indicated by the Result Status (and if failure the Result Reason) in the response header.

Request Payload			
Object	REQUIRED	Description	
Unique Identifier, see 3.1	No	The Unique Identifier of the Managed Cryptographic Object that is the key to use for the signature operation. If omitted, then the ID Placeholder value SHALL be used by the server as the Unique Identifier.	
Cryptographic Parameters, see 3.6	No	The Cryptographic Parameters (Digital Signature Algorithm or Cryptographic Algorithm and Hashing Algorithm) corresponding to the particular signature generation method requested. If omitted then the Cryptographic Parameters associated with the Managed Cryptographic Object with the lowest Attribute Index SHALL be used. If there are no Cryptographic Parameters associated with the Managed Cryptographic Object and the algorithm requires parameters then the operation SHALL return with a Result Status of Operation Failed.	
Data	Yes for single-part, unless Digested Data is supplied No for multi- part.	The data to be signed (as a Byte String).	
Digested Data	No	The digested data to be signed (as a Byte String).	
Correlation Value, see 2.1.15	No	Specifies the existing stream or by- parts cryptographic operation (as returned from a previous call to this operation).	
Init Indicator, see 2.1.16	No	Initial operation as Boolean	
Final Indicator, see 2.1.17	No	Final operation as Boolean	

Table 233: Sign Request Payload

Response Payload			
Object	REQUIRED	Description	
Unique Identifier, see 3.1	Yes	The Unique Identifier of the Managed Cryptographic Object that is the key used for the signature operation.	
Signature Data	Yes for single-part. No for multi- part.	The signed data (as a Byte String).	
Correlation Value, see 2.1.15	No	Specifies the stream or by-parts value to be provided in subsequent calls to this operation for performing cryptographic operations.	

Table 234: Sign Response Payload

4.32 Signature Verify

This operation requests the server to perform a signature verify operation on the provided data using a Managed Cryptographic Object as the key for the signature verification operation.

The request contains information about the cryptographic parameters (digital signature algorithm or cryptographic algorithm and hash algorithm) and the signature to be verified and MAY contain the data that was passed to the signing operation (for those algorithms which need the original data to verify a signature).

The cryptographic parameters MAY be omitted from the request as they can be specified as associated attributes of the Managed Cryptographic Object.

The response contains the Unique Identifier of the Managed Cryptographic Object used as the key and the OPTIONAL data recovered from the signature (for those signature algorithms where data recovery from the signature is supported). The validity of the signature is indicated by the Validity Indicator field.

The success or failure of the operation is indicated by the Result Status (and if failure the Result Reason) in the response header.

Request Payload			
Object	REQUIRED	Description	
Unique Identifier, see 3.1	No	The Unique Identifier of the Managed Cryptographic Object that is the key to use for the signature verify operation. If omitted, then the ID Placeholder value SHALL be used by the server as the Unique Identifier.	
Cryptographic Parameters, see 3.6	No	The Cryptographic Parameters (Digital Signature Algorithm or Cryptographic Algorithm and Hashing Algorithm) corresponding to the particular signature verification method requested. If omitted then the Cryptographic Parameters associated with the Managed Cryptographic Object with the lowest Attribute Index SHALL be used. If there are no Cryptographic Parameters associated with the Managed Cryptographic Object and the algorithm requires parameters then the operation SHALL return with a Result Status of Operation Failed.	
Data	No	The data that was signed (as a Byte String).	
Digested Data	No	The digested data to be verified (as a Byte String)	
Signature Data	Yes for single-part. No for multi- part.	The signature to be verified (as a Byte String).	
Correlation Value, see 2.1.15	No	Specifies the existing stream or by- parts cryptographic operation (as returned from a previous call to this operation).	
Init Indicator, see 2.1.16	No	Initial operation as Boolean	
Final Indicator, see 2.1.17	No	Final operation as Boolean	

Table 235: Signature Verify Request Payload

Response Payload			
Object	REQUIRED	Description	
Unique Identifier, see 3.1	Yes	The Unique Identifier of the Managed Cryptographic Object that is the key used for the verification operation.	
Validity Indicator, see 9.1.3.2.23	Yes	An Enumeration object indicating whether the signature is valid, invalid, or unknown.	
Data	No	The OPTIONAL recovered data (as a Byte String) for those signature algorithms where data recovery from the signature is supported.	
Correlation Value, see 2.1.15	No	Specifies the stream or by-parts value to be provided in subsequent calls to this operation for performing cryptographic operations.	

Table 236: Signature Verify Response Payload

4.33 MAC

This operation requests the server to perform message authentication code (MAC) operation on the provided data using a Managed Cryptographic Object as the key for the MAC operation.

The request contains information about the cryptographic parameters (cryptographic algorithm) and the data to be MACed. The cryptographic parameters MAY be omitted from the request as they can be specified as associated attributes of the Managed Cryptographic Object.

The response contains the Unique Identifier of the Managed Cryptographic Object used as the key and the result of the MAC operation.

The success or failure of the operation is indicated by the Result Status (and if failure the Result Reason) in the response header.

Request Payload			
Object	REQUIRED	Description	
Unique Identifier, see 3.1	No	The Unique Identifier of the Managed Cryptographic Object that is the key to use for the MAC operation. If omitted, then the ID Placeholder value SHALL be used by the server as the Unique Identifier.	
Cryptographic Parameters, see 3.6	No	The Cryptographic Parameters (Cryptographic Algorithm) corresponding to the particular MAC method requested. If omitted then the Cryptographic Parameters associated with the Managed Cryptographic Object with the lowest Attribute Index SHALL be used. If there are no Cryptographic Parameters associated with the Managed Cryptographic Object and the algorithm requires parameters then the operation SHALL return with a Result Status of Operation Failed.	
Data	Yes for single-part. No for multi- part.	The data to be MACed (as a Byte String).	
Correlation Value, see 2.1.15	No	Specifies the existing stream or by- parts cryptographic operation (as returned from a previous call to this operation).	
Init Indicator, see 2.1.16	No	Initial operation as Boolean	
Final Indicator, see 2.1.17	No	Final operation as Boolean	

Table 237: MAC Request Payload

Response Payload		
Object	REQUIRED	Description
Unique Identifier, see 3.1	Yes	The Unique Identifier of the Managed Cryptographic Object that is the key used for the MAC operation.
MAC Data	Yes for single-part. No for multi- part.	The data MACed (as a Byte String).
Correlation Value, see 2.1.15	No	Specifies the stream or by-parts value to be provided in subsequent calls to this operation for performing cryptographic operations.

Table 238: MAC Response Payload

4.34 MAC Verify

This operation requests the server to perform message authentication code (MAC) verify operation on the provided data using a Managed Cryptographic Object as the key for the MAC verify operation.

The request contains information about the cryptographic parameters (cryptographic algorithm) and the data to be MAC verified and MAY contain the data that was passed to the MAC operation (for those algorithms which need the original data to verify a MAC). The cryptographic parameters MAY be omitted from the request as they can be specified as associated attributes of the Managed Cryptographic Object.

The response contains the Unique Identifier of the Managed Cryptographic Object used as the key and the result of the MAC verify operation. The validity of the MAC is indicated by the Validity Indicator field.

The success or failure of the operation is indicated by the Result Status (and if failure the Result Reason) in the response header.

Request Payload			
Object	REQUIRED	Description	
Unique Identifier, see 3.1	No	The Unique Identifier of the Managed Cryptographic Object that is the key to use for the MAC verify operation. If omitted, then the ID Placeholder value SHALL be used by the server as the Unique Identifier.	
Cryptographic Parameters, see 3.6	No	The Cryptographic Parameters (Cryptographic Algorithm) corresponding to the particular MAC method requested. If omitted then the Cryptographic Parameters associated with the Managed Cryptographic Object with the lowest Attribute Index SHALL be used. If there are no Cryptographic Parameters associated with the Managed Cryptographic Object and the algorithm requires parameters then the operation SHALL return with a Result Status of Operation Failed.	
Data	No	The data that was MACed (as a Byte String).	
MAC Data	Yes for single-part. No for multi- part.	The data to be MAC verified (as a Byte String).	
Correlation Value, see 2.1.15	No	Specifies the existing stream or by- parts cryptographic operation (as returned from a previous call to this operation).	
Init Indicator, see 2.1.16	No	Initial operation as Boolean	
Final Indicator, see 2.1.17	No	Final operation as Boolean	

Table 239: MAC Verify Request Payload

Response Payload		
Object	REQUIRED	Description
Unique Identifier, see 3.1	Yes	The Unique Identifier of the Managed Cryptographic Object that is the key used for the verification operation.
Validity Indicator, see 9.1.3.2.23	Yes	An Enumeration object indicating whether the MAC is valid, invalid, or unknown.
Correlation Value, see 2.1.15	No	Specifies the stream or by-parts value to be provided in subsequent calls to this operation for performing cryptographic operations.

Table 240: MAC Verify Response Payload

4.35 RNG Retrieve

This operation requests the server to return output from a Random Number Generator (RNG).

The request contains the quantity of output requested.

The response contains the RNG output.

The success or failure of the operation is indicated by the Result Status (and if failure the Result Reason) in the response header.

Request Payload		
Object	REQUIRED	Description
Data Length	Yes	The amount of random number generator output to be returned (in bytes).

Table 241: RNG Retrieve Request Payload

Response Payload		
Object	REQUIRED	Description
Data	Yes	The random number generator output.

Table 242: RNG Retrieve Response Payload

4.36 RNG Seed

This operation requests the server to seed a Random Number Generator.

The request contains the seeding material.

The response contains the amount of seed data used.

The success or failure of the operation is indicated by the Result Status (and if failure the Result Reason) in the response header.

The server MAY elect to ignore the information provided by the client (i.e. not accept the seeding material) and MAY indicate this to the client by returning zero as the value in the Data Length response. A client SHALL NOT consider a response from a server which does not use the provided data as an error.

Request Payload		
Object	REQUIRED	Description
Data	Yes	The data to be provided as a seed to the random number generator.

Table 243: RNG Seed Request Payload

Response Payload		
Object	REQUIRED	Description
Data Length	Yes	The amount of seed data used (in bytes).

Table 244: RNG Seed Response Payload

4.37 Hash

This operation requests the server to perform a hash operation on the data provided.

The request contains information about the cryptographic parameters (hash algorithm) and the data to be hashed.

The response contains the result of the hash operation.

The success or failure of the operation is indicated by the Result Status (and if failure the Result Reason) in the response header.

Request Payload			
Object	REQUIRED	Description	
Cryptographic Parameters, see 3.6	Yes	The Cryptographic Parameters (Hashing Algorithm) corresponding to the particular hash method requested.	
Data	Yes for single-part. No for multi- part.	The data to be hashed (as a Byte String).	
Correlation Value, see 2.1.15	No	Specifies the existing stream or by- parts cryptographic operation (as returned from a previous call to this operation).	
Init Indicator, see 2.1.16	No	Initial operation as Boolean	
Final Indicator, see 2.1.17	No	Final operation as Boolean	

Table 245: Hash Request Payload

Response Payload		
Object	REQUIRED	Description
Data	Yes for single-part. No for multi- part.	The hashed data (as a Byte String).
Correlation Value, see 2.1.15	No	Specifies the stream or by-parts value to be provided in subsequent calls to this operation for performing cryptographic operations.

Table 246: Hash Response Payload

4.38 Create Split Key

This operation requests the server to generate a new split key and register all the splits as individual new Managed Cryptographic Objects.

The request contains attributes to be assigned to the objects (e.g., Split Key Parts, Split Key Threshold, Split Key Method, Cryptographic Algorithm, Cryptographic Length, etc.). The request MAY contain the Unique Identifier of an existing cryptographic object that the client requests be split by the server. If the attributes supplied in the request do not match those of the key supplied, the attributes of the key take precedence.

The response contains the Unique Identifiers of all created objects. The ID Placeholder value SHALL be set to the Unique Identifier of the split whose Key Part Identifier is 1.

Request Payload			
Object	REQUIRED	Description	
Object Type, see 3.3	Yes	Determines the type of object to be created.	
Unique Identifier, see 3.1	No	The Unique Identifier of the key to be split (if applicable).	
Split Key Parts	Yes	The total number of parts.	
Split Key Threshold	Yes	The minimum number of parts needed to reconstruct the entire key.	
Split Key Method	Yes		
Prime Field Size	No		
Template-Attribute, see 2.1.8	Yes	Specifies desired object attributes using templates and/or individual attributes.	

Table 247: Create Split Key Request Payload

Response Payload		
Object	REQUIRED	Description
Unique Identifier, see 3.1	Yes, MAY be repeated	The list of Unique Identifiers of the newly created objects.
Template-Attribute, see 2.1.8	No	An OPTIONAL list of object attributes with values that were not specified in the request, but have been implicitly set by the key management system.

Table 248: Create Split Key Response Payload

4.39 Join Split Key

This operation requests the server to combine a list of Split Keys into a single Managed Cryptographic Object. The number of Unique Identifiers in the request SHALL be at least the value of the Split Key Threshold defined in the Split Keys.

The request contains the Object Type of the Managed Cryptographic Object that the client requests the Split Key Objects be combined to form. If the Object Type formed is Secret Data, the client MAY include the Secret Data Type in the request.

The response contains the Unique Identifier of the object obtained by combining the Split Keys. The server SHALL copy the Unique Identifier returned by this operation into the ID Placeholder variable.

Request Payload			
Object	REQUIRED	Description	
Object Type, see 3.3	Yes	Determines the type of object to be created.	
Unique Identifier, see 3.1	Yes, MAY be repeated	Determines the Split Keys to be combined to form the object returned by the server. The minimum number of identifiers is specified by the Split Key Threshold field in each of the Split Keys.	
Secret Data Type	No	Determines which Secret Data type the Split Keys form.	
Template-Attribute, see 2.1.8	No	Specifies desired object attributes using templates and/or individual attributes.	

Table 249: Join Split Key Request Payload

Response Payload			
Object REQUIRED Description			
Unique Identifier, see 3.1	Yes	The Unique Identifier of the object obtained by combining the Split Keys.	
Template-Attribute, see 2.1.8	No	An OPTIONAL list of object attributes with values that were not specified in the request, but have been implicitly set by the key management system.	

Table 250: Join Split Key Response Payload

4.40 Export

This operation requests that the server returns a Managed Object specified by its Unique Identifier, together with its attributes.

The Key Format Type, Key Wrap Type, Key Compression Type and Key Wrapping Specification SHALL have the same semantics as for the Get operation. If the Managed Object has been Destroyed then the key material for the specified managed object SHALL not be returned in the response.

The server SHALL copy the Unique Identifier returned by this operations into the ID Placeholder variable. Special authentication and authorization SHOULD be enforced to perform this request (see **[KMIP-UG]**).

Only the object owner or an authorized security officer SHOULD be allowed to issue this request.

Request Payload			
Object	REQUIRED	Description	
Unique Identifier, see 3.1	No	Determines the object being requested. If omitted, then the IDPlaceholder value is used by the server as the Unique Identifier.	
Key Format Type, see 9.1.3.2.3	No	Determines the key format type to be returned.	
Key Wrap Type, see 9.1.3.2.3	No	Determines the Key Wrap Type of the returned key value.	
Key Compression Type, see 9.1.3.2.2	No	Determines the compression method for elliptic curve public keys.	
Key Wrapping Specification, see 2.1.6	No	Specifies keys and other information for wrapping the returned object	

Table 251: Export Request Payload

Response Payload			
Object	REQUIRED	Description	
Object Type, see 3.3	Yes	Type of object	
Unique Identifier, see 3.1	Yes	The Unique Identifier of the object.	
Attribute, see 2.1.1	Yes, is repeated	All of the object's Attributes.	
Certificate, Symmetric Key, PGP Key, Private Key, Public Key, Split Key, Template, Secret Data, or Opaque Object, see 2.1.22	Yes	The object value being returned, in the same manner as the Get operation.	

Table 252: Export Response Payload

4.41 Import

This operation requests the server to Import a Managed Object specified by its Unique Identifier. The request specifies the object being imported and all the attributes to be assigned to the object. The attribute rules for each attribute for "Initially set by" and "When implicitly set" SHALL NOT be enforced as all attributes MUST be set to the supplied values rather than any server generated values.

Special authentication and authorization SHOULD be enforced to perform this request (see **[KMIP-UG]**). Only the object owner or an authorized security officer SHOULD be allowed to issue this request.

The response contains the Unique Identifier provided in the request or assigned by the server. The server SHALL copy the Unique Identifier returned by this operations into the ID Placeholder variable.

Request Payload			
Object	REQUIRED	Description	
Unique Identifier, see 3.1	Yes	The Unique Identifier of the object to be imported	
Replace Existing	No	A Boolean. If specified and true then any existing object with the same Unique Identifier SHALL be replaced by this operation. If absent or false then the operation SHALL fail if there is an existing object with the same Unique Identifier.	
Key Wrap Type, see 9.1.3.2.48	No	If Not Wrapped then the server SHALL unwrap the object before storing it, and return an error if the wrapping key is not available. Otherwise the server SHALL store the object as provided.	
Attribute, see 2.1.1	Yes, is repeated	All of the object's Attributes.	
Certificate, Symmetric Key, PGP Key, Private Key, Public Key, Split Key, Template, Secret Data, or Opaque Object, see 2.1.22	Yes	The object value being imported, in the same manner as the Register operation.	

Table 253: Export Request Payload

Response Payload		
Object REQUIRED Description		
Unique Identifier, see 3.1	Yes	The Unique Identifier of the object.

Table 254: Export Response Payload

5 Server-to-Client Operations

Server-to-client operations are used by servers to send information or Managed Cryptographic Objects to clients via means outside of the normal client-server request-response mechanism. These operations are used to send Managed Cryptographic Objects directly to clients without a specific request from the client.

5.1 Notify

This operation is used to notify a client of events that resulted in changes to attributes of an object. This operation is only ever sent by a server to a client via means outside of the normal client request/response protocol, using information known to the server via unspecified configuration or administrative mechanisms. It contains the Unique Identifier of the object to which the notification applies, and a list of the attributes whose changed values have triggered the notification. The message uses the same format as a Request message (see 7.1, Table 280), except that the Maximum Response Size, Asynchronous Indicator, Batch Error Continuation Option, and Batch Order Option fields are not allowed. The client SHALL send a response in the form of a Response Message (see 7.1, Table 281) containing no payload, unless both the client and server have prior knowledge (obtained via out-of-band mechanisms) that the client is not able to respond.

Message Payload		
Object	REQUIRED	Description
Unique Identifier, see 3.1	Yes	The Unique Identifier of the object.
Attribute, see 3	Yes, MAY be repeated	The attributes that have changed. This includes at least the Last Change Date attribute. In case an attribute was deleted, the Attribute structure (see 2.1.1) in question SHALL NOT contain the Attribute Value field.

Table 255: Notify Message Payload

5.2 Put

This operation is used to "push" Managed Cryptographic Objects to clients. This operation is only ever sent by a server to a client via means outside of the normal client request/response protocol, using information known to the server via unspecified configuration or administrative mechanisms. It contains the Unique Identifier of the object that is being sent, and the object itself. The message uses the same format as a Request message (see 7.1, Table 280), except that the Maximum Response Size, Asynchronous Indicator, Batch Error Continuation Option, and Batch Order Option fields are not allowed. The client SHALL send a response in the form of a Response Message (see 7.1, Table 281) containing no payload, unless both the client and server have prior knowledge (obtained via out-of-band mechanisms) that the client is not able to respond.

The *Put Function* field indicates whether the object being "pushed" is a new object, or is a replacement for an object already known to the client (e.g., when pushing a certificate to replace one that is about to expire, the Put Function field would be set to indicate replacement, and the Unique Identifier of the expiring certificate would be placed in the *Replaced Unique Identifier* field). The Put Function SHALL contain one of the following values:

- *New* which indicates that the object is not a replacement for another object.
- Replace which indicates that the object is a replacement for another object, and that the Replaced Unique Identifier field is present and contains the identification of the replaced object. In case the object with the Replaced Unique Identifier does not exist at the client, the client SHALL interpret this as if the Put Function contained the value New.

The Attribute field contains one or more attributes that the server is sending along with the object. The server MAY include attributes with the object to specify how the object is to be used by the client. The server MAY include a Lease Time attribute that grants a lease to the client.

If the Managed Object is a wrapped key, then the key wrapping specification SHALL be exchanged prior to the transfer via out-of-band mechanisms.

Message Payload			
Object	REQUIRED	Description	
Unique Identifier, see 3.1	Yes	The Unique Identifier of the object.	
Put Function, see 9.1.3.2.26	Yes	Indicates function for Put message.	
Replaced Unique Identifier, see 3.1	No	Unique Identifier of the replaced object. SHALL be present if the <i>Put Function</i> is <i>Replace.</i>	
Certificate, Symmetric Key, Private Key, Public Key, Split Key, Template, Secret Data, or Opaque Object, see 2.1.22	Yes	The object being sent to the client.	
Attribute, see 3	No, MAY be repeated	The additional attributes that the server wishes to send with the object.	

Table 256: Put Message Payload

5.3 Query

This operation is used by the server to interrogate the client to determine its capabilities and/or protocol mechanisms. The *Query* operation SHOULD be invocable by unauthenticated servers to interrogate client features and functions. The *Query Function* field in the request SHALL contain one or more of the following items:

- Query Operations
- Query Objects
- Query Server Information
- Query Extension List
- Query Extension Map
- Query Attestation Types
- Query RNGs
- Query Validations
- Query Profiles
- Query Capabilities
- Query Client Registration Methods

The *Operation* fields in the response contain Operation enumerated values, which SHALL list all the operations that the client supports. If the request contains a Query Operations value in the Query Function field, then these fields SHALL be returned in the response.

The *Object Type* fields in the response contain Object Type enumerated values, which SHALL list all the object types that the client supports. If the request contains a *Query Objects* value in the Query Function field, then these fields SHALL be returned in the response.

The Server Information field in the response is a structure containing vendor-specific fields and/or substructures. If the request contains a *Query Server Information* value in the Query Function field, then this field SHALL be returned in the response.

The *Extension Information* fields in the response contain the descriptions of Objects with Item Tag values in the Extensions range that are supported by the server (see Section 2.1.9). If the request contains a *Query Extension List* and/or *Query Extension Map* value in the Query Function field, then the Extensions Information fields SHALL be returned in the response. If the Query Function field contains the Query Extension Map value, then the Extension Tag and Extension Type fields SHALL be specified in the Extension Information values. If both Query Extension List and Query Extension Map are specified in the request, then only the response to Query Extension Map SHALL be returned and the Query Extension List SHALL be ignored.

The Attestation Type fields in the response contain Attestation Type enumerated values, which SHALL list all the attestation types that the client supports. If the request contains a *Query Attestation Types* value in the Query Function field, then this field SHALL be returned in the response if the server supports any Attestation Types.

The *RNG Parameters* fields in the response SHALL list all the Random Number Generators that the client supports. If the request contains a *Query RNGs* value in the Query Function field, then this field SHALL be returned in the response. If the server is unable to specify details of the RNG then it SHALL return an *RNG Parameters* with the *RNG Algorithm* enumeration of *Unspecified*.

The Validation Information field in the response is a structure containing details of each formal validation which the client asserts. If the request contains a *Query Validations* value, then zero or more *Validation Information* fields SHALL be returned in the response. A client MAY elect to return no validation information in the response.

A *Profile Information* field in the response is a structure containing details of the profiles that a client supports including potentially how it supports that profile. If the request contains a *Query Profiles* value in the Query Function field, then this field SHALL be returned in the response if the client supports any Profiles.

The Capability Information fields in the response contain details of the capability of the client.

The *Client Registration Method* fields in the response contain Client Registration Method enumerated values, which SHALL list all the client registration methods that the client supports. If the request contains a *Query Client Registration Methods* value in the Query Function field, then this field SHALL be returned in the response if the server supports any Client Registration Methods.

	Request Payload			
	Object REQUIRED Description			
Q	uery Function, see 9.1.3.2.24	Yes, MAY be Repeated	Determines the information being queried.	

Note that the response payload is empty if there are no values to return.

Table 257: Query Request Payload

Response Payload			
Object	REQUIRED	Description	
Operation, see 9.1.3.2.27	No, MAY be repeated	Specifies an Operation that is supported by the client.	
Object Type, see 3.3	No, MAY be repeated	Specifies a Managed Object Type that is supported by the client.	
Vendor Identification	No	SHALL be returned if Query Server Information is requested. The Vendor Identification SHALL be a text string that uniquely identifies the vendor.	
Server Information	No	Contains vendor-specific information in response to the Query.	
Extension Information, see 2.1.9	No, MAY be repeated	SHALL be returned if Query Extension List or Query Extension Map is requested and supported by the client.	
Attestation Type, see 9.1.3.2.36	No, MAY be repeated	Specifies an Attestation Type that is supported by the client.	
RNG Parameters, see 2.1.18	No, MAY be repeated	Specifies the RNG that is supported by the client.	
Profile Information, see 2.1.19	No, MAY be repeated	Specifies the Profiles that are supported by the client.	
Validation Information, see 2.1.20	No, MAY be repeated	Specifies the validations that are supported by the client.	
Capability Information, see 2.1.21	No, MAY be repeated	Specifies the capabilities that are supported by the client.	
Client Registration Method, see 9.1.3.2.47	No, MAY be repeated	Specifies a Client Registration Method that is supported by the client.	

Table 258: Query Response Payload

5.4 Discover Versions

This operation is used by the server to determine a list of protocol versions that is supported by the client. The request payload contains an OPTIONAL list of protocol versions that is supported by the server. The protocol versions SHALL be ranked in decreasing order of preference.

The response payload contains a list of protocol versions that are supported by the client. The protocol versions are ranked in decreasing order of preference. If the server provides the client with a list of supported protocol versions in the request payload, the client SHALL return only the protocol versions that are supported by both the client and server. The client SHOULD list all the protocol versions supported by both client and server. If the protocol version specified in the request header is not specified in the request payload and the client does not support any protocol version specified in the request payload, the client SHOULD return all the protocol versions are specified in the request payload, the client SHOULD return all the protocol versions that are supported by the client.

Request Payload		
Object	REQUIRED	Description
Protocol Version, see 6.1	No, MAY be Repeated	The list of protocol versions supported by the server ordered in decreasing order of preference.

Table 259: Discover Versions Request Payload

Response Payload		
Object	REQUIRED	Description
	repeated	The list of protocol versions supported by the client ordered in decreasing order of preference.

Table 260: Discover Versions Response Payload

6 Message Contents

The messages in the protocol consist of a message header, one or more batch items (which contain OPTIONAL message payloads), and OPTIONAL message extensions. The message headers contain fields whose presence is determined by the protocol features used (e.g., asynchronous responses). The field contents are also determined by whether the message is a request or a response. The message payload is determined by the specific operation being requested or to which is being replied.

The message headers are structures that contain some of the following objects.

6.1 Protocol Version

This field contains the version number of the protocol, ensuring that the protocol is fully understood by both communicating parties. The version number SHALL be specified in two parts, major and minor. Servers and clients SHALL support backward compatibility with versions of the protocol with the same major version. Support for backward compatibility with different major versions is OPTIONAL.

Object	Encoding
Protocol Version	Structure
Protocol Version Major	Integer
Protocol Version Minor	Integer

Table 261: Protocol Version Structure in Message Header

6.2 Operation

This field indicates the operation being requested or the operation for which the response is being returned. The operations are defined in Sections 4 and 5.

Object	Encoding
Operation	Enumeration, see 9.1.3.2.27

Table 262: Operation in Batch Item

6.3 Maximum Response Size

This is an OPTIONAL field contained in a request message, and is used to indicate the maximum size of a response, in bytes, that the requester SHALL be able to handle. It SHOULD only be sent in requests that possibly return large replies.

Object	Encoding
Maximum Response Size	Integer

Table 263: Maximum Response Size in Message Request Header

6.4 Unique Batch Item ID

This is an OPTIONAL field contained in a request, and is used for correlation between requests and responses. If a request has a *Unique Batch Item ID*, then responses to that request SHALL have the same Unique Batch Item ID.

Object	Encoding
Unique Batch Item ID	Byte String

Table 264: Unique Batch Item ID in Batch Item

6.5 Time Stamp

This is an OPTIONAL field contained in a client request. It is REQUIRED in a server request and response. It is used for time stamping, and MAY be used to enforce reasonable time usage at a client (e.g., a server MAY choose to reject a request if a client's time stamp contains a value that is too far off the server's time). Note that the time stamp MAY be used by a client that has no real-time clock, but has a countdown timer, to obtain useful "seconds from now" values from all of the Date attributes by performing a subtraction.

Object	Encoding
Time Stamp	Date-Time

Table 265: Time Stamp in Message Header

6.6 Authentication

This is used to authenticate the requester. It is an OPTIONAL information item, depending on the type of request being issued and on server policies. Servers MAY require authentication on no requests, a subset of the requests, or all requests, depending on policy. Query operations used to interrogate server features and functions SHOULD NOT require authentication. The Authentication structure SHALL contain one or more Credential structures.

The authentication mechanisms are described and discussed in Section 8.

Object	Encoding
Authentication	Structure
Credential, MAY be repeated	Structure, see 2.1.2

Table 266: Authentication Structure in Message Header

6.7 Asynchronous Indicator

This Boolean flag indicates whether the client is able to accept an asynchronous response. It SHALL have the Boolean value True if the client is able to handle asynchronous responses, and the value False otherwise. If not present in a request, then False is assumed. If a client indicates that it is not able to handle asynchronous responses, the server SHALL process the request synchronously.

	Object	Encoding
/	Asynchronous Indicator	Boolean

Table 267: Asynchronous Indicator in Message Request Header

6.8 Asynchronous Correlation Value

This is returned in the immediate response to an operation that is pending and that requires asynchronous polling. Note: the server decides which operations are performed synchronously or asynchronously (see 6.7). A server-generated correlation value SHALL be specified in any subsequent Poll or Cancel operations that pertain to the original operation.

Object	Encoding
Asynchronous Correlation Value	Byte String

Table 268: Asynchronous Correlation Value in Response Batch Item

6.9 Result Status

This is sent in a response message and indicates the success or failure of a request. The following values MAY be set in this field:

- Success The requested operation completed successfully.
- Operation Pending The requested operation is in progress, and it is necessary to obtain the
 actual result via asynchronous polling. The asynchronous correlation value SHALL be used for
 the subsequent polling of the result status.
- Operation Undone The requested operation was performed, but had to be undone (i.e., due to a failure in a batch for which the Error Continuation Option (see 6.13 and 7.2) was set to Undo).
- Operation Failed The requested operation failed.

Object	Encoding
Result Status	Enumeration, see 9.1.3.2.28

Table 269: Result Status in Response Batch Item

6.10 Result Reason

This field indicates a reason for failure or a modifier for a partially successful operation and SHALL be present in responses that return a Result Status of Failure. In such a case, the Result Reason SHALL be set as specified in Section 11. It is OPTIONAL in any response that returns a Result Status of Success. The following defined values are defined for this field:

- Item not found A requested object was not found or did not exist.
- Response too large The response to a request would exceed the Maximum Response Size in the request.
- *Authentication not successful* The authentication information in the request could not be validated, or was not found.
- Invalid message The request message was not understood by the server.
- Operation not supported The operation requested by the request message is not supported by the server.
- Missing data The operation REQUIRED additional information in the request, which was not present.
- Invalid field Some data item in the request has an invalid value.
- Feature not supported An OPTIONAL feature specified in the request is not supported.
- Operation canceled by requester The operation was asynchronous, and the operation was canceled by the Cancel operation before it completed successfully.
- Cryptographic failure The operation failed due to a cryptographic error.
- *Illegal operation* The client requested an operation that was not able to be performed with the specified parameters.
- Permission denied The client does not have permission to perform the requested operation.

- Object archived The object SHALL be recovered from the archive before performing the operation.
- Index Out of Bounds The client tried to set more instances than the server supports of an attribute that MAY have multiple instances.
- Application Namespace Not Supported The particular Application Namespace is not supported, and the server was not able to generate the Application Data field of an Application Specific Information attribute if the field was omitted from the client request.
- Key Format Type and/or Key Compression Type Not Supported The object exists, but the server is unable to provide it in the desired Key Format Type and/or Key Compression Type.
- General failure The request failed for a reason other than the defined reasons above.

Object	Encoding
Result Reason	Enumeration, see 9.1.3.2.29

Table 270: Result Reason in Response Batch Item

6.11 Result Message

This field MAY be returned in a response. It contains a more descriptive error message, which MAY be provided to an end user or used for logging/auditing purposes.

Object	Encoding
Result Message	Text String

Table 271: Result Message in Response Batch Item

6.12 Batch Order Option

A Boolean value used in requests where the Batch Count is greater than 1. If True, then batched operations SHALL be executed in the order in which they appear within the request. If False, then the server MAY choose to execute the batched operations in any order. If not specified, then False is assumed (i.e., no implied ordering). Server support for this feature is OPTIONAL, but if the server does not support the feature, and a request is received with the batch order option set to True, then the entire request SHALL be rejected.

Object	Encoding
Batch Order Option	Boolean

Table 272: Batch Order Option in Message Request Header

6.13 Batch Error Continuation Option

This option SHALL only be present if the Batch Count is greater than 1. This option SHALL have one of three values:

- Undo If any operation in the request fails, then the server SHALL undo all the previous operations.
- Stop If an operation fails, then the server SHALL NOT continue processing subsequent operations in the request. Completed operations SHALL NOT be undone.
- Continue Return an error for the failed operation, and continue processing subsequent operations in the request.

If not specified, then Stop is assumed.

Server support for this feature is OPTIONAL, but if the server does not support the feature, and a request is received containing the *Batch Error Continuation Option* with a value other than the default Stop, then the entire request SHALL be rejected.

Object	Encoding
Batch Error Continuation Option	Enumeration, see 9.1.3.2.30

Table 273: Batch Error Continuation Option in Message Request Header

6.14 Batch Count

This field contains the number of Batch Items in a message and is REQUIRED. If only a single operation is being requested, then the batch count SHALL be set to 1. The Message Payload, which follows the Message Header, contains one or more batch items.

Object	Encoding
Batch Count	Integer

Table 274: Batch Count in Message Header

6.15 Batch Item

This field consists of a structure that holds the individual requests or responses in a batch, and is REQUIRED. The contents of the batch items are described in Section 7.2.

Object	Encoding
Batch Item	Structure

Table 275: Batch Item in Message

6.16 Message Extension

The *Message Extension* is an OPTIONAL structure that MAY be appended to any Batch Item. It is used to extend protocol messages for the purpose of adding vendor-specified extensions. The Message Extension is a structure that SHALL contain the Vendor Identification, Criticality Indicator, and Vendor Extension fields. The *Vendor Identification* SHALL be a text string that uniquely identifies the vendor, allowing a client to determine if it is able to parse and understand the extension. If a client or server receives a protocol message containing a message extension that it does not understand, then its actions depend on the *Criticality Indicator*. If the indicator is True (i.e., Critical), and the receiver does not understand the extension, then the receiver SHALL reject the entire message. If the indicator is False (i.e., Non-Critical), and the receiver does not understand the extension structure SHALL contain the extension structure SHALL contain the extension structure SHALL contain the extension.

Object	Encoding
Message Extension	Structure
Vendor Identification	Text String
Criticality Indicator	Boolean
Vendor Extension	Structure

6.17 Attestation Capable Indicator

The Attestation Capable Indicator flag indicates whether the client is able to create an Attestation Credential object. It SHALL have Boolean value True if the client is able to create an Attestation Credential object, and the value False otherwise. If not present, the value False is assumed. If a client indicates that it is not able to create an Attestation Credential Object, and the client has issued an operation that requires attestation such as Get, then the server SHALL respond to the request with a failure.

ĺ	Object	Encoding
	Attestation Capable Indicator	Boolean

6.18 Client Correlation Value

The Client Correlation Value is a string that MAY be added to messages by clients to provide additional information to the server. It need not be unique. The server SHOULD log this information. The Client Correlation Value is provided in the request for client to server operations. The Client Correlation Value is provided in the response for server to client operations.

Object	Encoding	
Server Correlation Value	Text String	

Table 278: Client Correlation Value in Message Request Header

6.19 Server Correlation Value

The Server Correlation Value SHOULD be provided by the server and SHOULD be globally unique, and SHOULD be logged by the server with each request.

The Server Correlation Value is provided in the response for client to server operations. The Server Correlation Value is provided in the request for server to client operations.

Object	Encoding
Server Correlation Value	Text String

Table 279: Server Correlation Value in Message Request Header

7 Message Format

Messages contain the following objects and fields. All fields SHALL appear in the order specified.

7.1 Message Structure

Object	Encoding	REQUIRED
Request Message	Structure	
Request Header	Structure, see Table 282	Yes
Batch Item	Structure, see Table 283	Yes, MAY be repeated

Table 280: Request Message Structure

Object	Encoding	REQUIRED
Response Message	Structure	
Response Header	Structure, see Table 284	Yes
Batch Item	Structure, see Table 285	Yes, MAY be repeated

Table 281: Response Message Structure

7.2 Operations

If the client is capable of accepting asynchronous responses, then it MAY set the *Asynchronous Indicator* in the header of a batched request. The batched responses MAY contain a mixture of synchronous and asynchronous responses.

Request Header		
Object	REQUIRED in Message	Comment
Request Header	Yes	Structure
Protocol Version	Yes	See 6.1
Maximum Response Size	No	See 6.3
Client Correlation Value	No	See 6.18
Server Correlation Value	No	See 6.19
Asynchronous Indicator	No	See 6.7
Attestation Capable Indicator	No	See 6.17
Attestation Type	No, MAY be repeated	See 9.1.3.2.36
Authentication	No	See 6.6
Batch Error Continuation Option	No	If omitted, then Stop is assumed, see 6.13
Batch Order Option	No	If omitted, then False is assumed, see 6.12
Time Stamp	No	See 6.5
Batch Count	Yes	See 6.14

Table 282: Request Header Structure

Request Batch Item		
Object	REQUIRED in Message	Comment
Batch Item	Yes	Structure, see 6.15
Operation	Yes	See 6.2
Unique Batch Item ID	No	REQUIRED if <i>Batch Count</i> > 1, see 6.4
Request Payload	Yes	Structure, contents depend on the Operation, see 4and 5
Message Extension	No	See 6.16

Table 283: Request Batch Item Structure

Response Header		
Object	REQUIRED in Message	Comment
Response Header	Yes	Structure
Protocol Version	Yes	See 6.1
Time Stamp	Yes	See 6.5
Nonce	No	See 2.1.14
Attestation Type	No, MAY be repeated	REQUIRED in <i>Attestation</i> <i>Required</i> error message if client set Attestation Capable Indicator to True in the request, see 9.1.3.2.36
Client Correlation Value	No	See 6.18
Server Correlation Value	No	See 6.19
Batch Count	Yes	See 6.14

Table 284: Response Header Structure

Response Batch Item		
Object	REQUIRED in Message	Comment
Batch Item	Yes	Structure, see 6.15
Operation	Yes, if specified in Request Batch Item	See 6.2
Unique Batch Item ID	No	REQUIRED if present in Request Batch Item, see 6.4
Result Status	Yes	See 6.9
Result Reason	Yes, if Result Status is <i>Failure</i>	REQUIRED if Result Status is <i>Failure</i> , otherwise OPTIONAL, see 6.10
Result Message	No	OPTIONAL if Result Status is not <i>Pending</i> or <i>Success</i> , see 6.11
Asynchronous Correlation Value	No	REQUIRED if Result Status is <i>Pending</i> , see 6.8
Response Payload	Yes, if not a failure	Structure, contents depend on the Operation, see 4and 5
Message Extension	No	See 6.16

Table 285: Response Batch Item Structure

8 Authentication

The mechanisms used to authenticate the client to the server and the server to the client are not part of the message definitions, and are external to the protocol. The KMIP Server SHALL support authentication as defined in **[KMIP-Prof]**.

9 Message Encoding

To support different transport protocols and different client capabilities, a number of message-encoding mechanisms are supported.

9.1 TTLV Encoding

In order to minimize the resource impact on potentially low-function clients, one encoding mechanism to be used for protocol messages is a simplified TTLV (Tag, Type, Length, Value) scheme.

The scheme is designed to minimize the CPU cycle and memory requirements of clients that need to encode or decode protocol messages, and to provide optimal alignment for both 32-bit and 64-bit processors. Minimizing bandwidth over the transport mechanism is considered to be of lesser importance.

9.1.1 TTLV Encoding Fields

Every Data object encoded by the TTLV scheme consists of four items, in order:

9.1.1.1 Item Tag

An Item Tag is a three-byte binary unsigned integer, transmitted big endian, which contains a number that designates the specific Protocol Field or Object that the TTLV object represents. To ease debugging, and to ensure that malformed messages are detected more easily, all tags SHALL contain either the value 42 in hex or the value 54 in hex as the high order (first) byte. Tags defined by this specification contain hex 42 in the first byte. Extensions, which are permitted, but are not defined in this specification, contain the value 54 hex in the first byte. A list of defined Item Tags is in Section 9.1.3.1

9.1.1.2 Item Type

An Item Type is a byte containing a coded value that indicates the data type of the data object. The allowed values are:

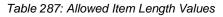
Data Type	Coded Value in Hex
Structure	01
Integer	02
Long Integer	03
Big Integer	04
Enumeration	05
Boolean	06
Text String	07
Byte String	08
Date-Time	09
Interval	0A

Table 286: Allowed Item Type Values

9.1.1.3 Item Length

An Item Length is a 32-bit binary integer, transmitted big-endian, containing the number of bytes in the Item Value. The allowed values are:

Data Type	Length
Structure	Varies, multiple of 8
Integer	4
Long Integer	8
Big Integer	Varies, multiple of 8
Enumeration	4
Boolean	8
Text String	Varies
Byte String	Varies
Date-Time	8
Interval	4



If the Item Type is Structure, then the Item Length is the total length of all of the sub-items contained in the structure, including any padding. If the Item Type is Integer, Enumeration, Text String, Byte String, or Interval, then the Item Length is the number of bytes excluding the padding bytes. Text Strings and Byte Strings SHALL be padded with the minimal number of bytes following the Item Value to obtain a multiple of eight bytes. Integers, Enumerations, and Intervals SHALL be padded with four bytes following the Item Value.

9.1.1.4 Item Value

The item value is a sequence of bytes containing the value of the data item, depending on the type:

- Integers are encoded as four-byte long (32 bit) binary signed numbers in 2's complement notation, transmitted big-endian.
- Long Integers are encoded as eight-byte long (64 bit) binary signed numbers in 2's complement notation, transmitted big-endian.
- Big Integers are encoded as a sequence of eight-bit bytes, in two's complement notation, transmitted big-endian. If the length of the sequence is not a multiple of eight bytes, then Big Integers SHALL be padded with the minimal number of leading sign-extended bytes to make the length a multiple of eight bytes. These padding bytes are part of the Item Value and SHALL be counted in the Item Length.
- Enumerations are encoded as four-byte long (32 bit) binary unsigned numbers transmitted bigendian. Extensions, which are permitted, but are not defined in this specification, contain the value 8 hex in the first nibble of the first byte.

- Text Strings are sequences of bytes that encode character values according to the UTF-8 encoding standard. There SHALL NOT be null-termination at the end of such strings.
- Byte Strings are sequences of bytes containing individual unspecified eight-bit binary values, and are interpreted in the same sequence order.

Date-Time values are POSIX Time values encoded as Long Integers. POSIX Time, as described in IEEE Standard 1003.1 [FIPS202] SHA-3 Standard: Permutation-Based Hash and Extendable-Output Functions, August 2015. http://nvlpubs.nist.gov/nistpubs/FIPS/NIST.FIPS.202.pdf

- [IEEE1003-1], is the number of seconds since the Epoch (1970 Jan 1, 00:00:00 UTC), not counting leap seconds.
- Intervals are encoded as four-byte long (32 bit) binary unsigned numbers, transmitted big-endian. They have a resolution of one second.
- Structure Values are encoded as the concatenated encodings of the elements of the structure. All
 structures defined in this specification SHALL have all of their fields encoded in the order in which
 they appear in their respective structure descriptions.

9.1.2 Examples

These examples are assumed to be encoding a Protocol Object whose tag is 420020. The examples are shown as a sequence of bytes in hexadecimal notation:

- An Integer containing the decimal value 8:
 - 42 00 20 | 02 | 00 00 00 04 | 00 00 08 00 00 00 00
- A Long Integer containing the decimal value 123456789000000000:

42 00 20 | 03 | 00 00 00 08 | 01 B6 9B 4B A5 74 92 00

42 00 20 | 04 | 00 00 00 10 | 00 00 00 00 03 FD 35 EB 6B C2 DF 46 18 08 00 00

• An Enumeration with value 255:

42 00 20 | 05 | 00 00 00 04 | 00 00 00 FF 00 00 00 00

• A Boolean with the value True:

42 00 20 | 06 | 00 00 00 08 | 00 00 00 00 00 00 00 01

• A Text String with the value "Hello World":

42 00 20 | 07 | 00 00 00 0B | 48 65 6C 6C 6F 20 57 6F 72 6C 64 00 00 00 00 00

• A Byte String with the value { 0x01, 0x02, 0x03 }:

42 00 20 | 08 | 00 00 00 03 | 01 02 03 00 00 00 00 00

• A Date-Time, containing the value for Friday, March 14, 2008, 11:56:40 GMT:

42 00 20 | 09 | 00 00 00 08 | 00 00 00 00 47 DA 67 F8

• An Interval, containing the value for 10 days:

42 00 20 | 0A | 00 00 00 04 | 00 0D 2F 00 00 00 00 00

• A Structure containing an Enumeration, value 254, followed by an Integer, value 255, having tags 420004 and 420005 respectively:

42 00 20 | 01 | 00 00 00 20 | 42 00 04 | 05 | 00 00 00 04 | 00 00 00 FE 00 00 00 00 | 42 00 05 | 02 | 00 00 00 04 | 00 00 00 FF 00 00 00 00

9.1.3 Defined Values

This section specifies the values that are defined by this specification. In all cases where an extension mechanism is allowed, this extension mechanism is only able to be used for communication between parties that have pre-agreed understanding of the specific extensions.

9.1.3.1 Tags

The following table defines the tag values for the objects and primitive data values for the protocol messages.

Тад	
Object	Tag Value
(Unused)	000000 - 420000
Activation Date	420001
Application Data	420002
Application Namespace	420003
Application Specific Information	420004
Archive Date	420005
Asynchronous Correlation Value	420006
Asynchronous Indicator	420007
Attribute	420008
Attribute Index	420009
Attribute Name	42000A
Attribute Value	42000B
Authentication	42000C
Batch Count	42000D
Batch Error Continuation Option	42000E
Batch Item	42000F
Batch Order Option	420010
Block Cipher Mode	420011
Cancellation Result	420012
Certificate	420013
Certificate Identifier	420014 (deprecated as of version 1.1)
Certificate Issuer	420015 (deprecated as of version 1.1)
Certificate Issuer Alternative Name	420016 (deprecated as of version 1.1)
Certificate Issuer Distinguished Name	420017 (deprecated as of version 1.1)
Certificate Request	420018
Certificate Request Type	420019

Та	ag
Object	Tag Value
Certificate Subject	42001A (deprecated as of version 1.1)
Certificate Subject Alternative Name	42001B (deprecated as of version 1.1)
Certificate Subject Distinguished Name	42001C (deprecated as of version 1.1)
Certificate Type	42001D
Certificate Value	42001E
Common Template-Attribute	42001F
Compromise Date	420020
Compromise Occurrence Date	420021
Contact Information	420022
Credential	420023
Credential Type	420024
Credential Value	420025
Criticality Indicator	420026
CRT Coefficient	420027
Cryptographic Algorithm	420028
Cryptographic Domain Parameters	420029
Cryptographic Length	42002A
Cryptographic Parameters	42002B
Cryptographic Usage Mask	42002C
Custom Attribute	42002D
D	42002E
Deactivation Date	42002F
Derivation Data	420030
Derivation Method	420031
Derivation Parameters	420032
Destroy Date	420033
Digest	420034
Digest Value	420035
Encryption Key Information	420036
G	420037
Hashing Algorithm	420038
Initial Date	420039
Initialization Vector	42003A
Issuer	42003B (deprecated as of version 1.1)

Tag		
Object	Tag Value	
Iteration Count	42003C	
IV/Counter/Nonce	42003D	
J	42003E	
Кеу	42003F	
Key Block	420040	
Key Compression Type	420041	
Key Format Type	420042	
Key Material	420043	
Key Part Identifier	420044	
Key Value	420045	
Key Wrapping Data	420046	
Key Wrapping Specification	420047	
Last Change Date	420048	
Lease Time	420049	
Link	42004A	
Link Type	42004B	
Linked Object Identifier	42004C	
MAC/Signature	42004D	
MAC/Signature Key Information	42004E	
Maximum Items	42004F	
Maximum Response Size	420050	
Message Extension	420051	
Modulus	420052	
Name	420053	
Name Type	420054	
Name Value	420055	
Object Group	420056	
Object Type	420057	
Offset	420058	
Opaque Data Type	420059	
Opaque Data Value	42005A	
Opaque Object	42005B	
Operation	42005C	
Operation Policy Name	42005D (deprecated)	
Р	42005E	

Тад		
Object	Tag Value	
Padding Method	42005F	
Prime Exponent P	420060	
Prime Exponent Q	420061	
Prime Field Size	420062	
Private Exponent	420063	
Private Key	420064	
Private Key Template-Attribute	420065	
Private Key Unique Identifier	420066	
Process Start Date	420067	
Protect Stop Date	420068	
Protocol Version	420069	
Protocol Version Major	42006A	
Protocol Version Minor	42006B	
Public Exponent	42006C	
Public Key	42006D	
Public Key Template-Attribute	42006E	
Public Key Unique Identifier	42006F	
Put Function	420070	
Q	420071	
Q String	420072	
Qlength	420073	
Query Function	420074	
Recommended Curve	420075	
Replaced Unique Identifier	420076	
Request Header	420077	
Request Message	420078	
Request Payload	420079	
Response Header	42007A	
Response Message	42007B	
Response Payload	42007C	
Result Message	42007D	
Result Reason	42007E	
Result Status	42007F	
Revocation Message	420080	
Revocation Reason	420081	
Revocation Reason Code	420082	

Тад		
Object	Tag Value	
Key Role Type	420083	
Salt	420084	
Secret Data	420085	
Secret Data Type	420086	
Serial Number	420087 (deprecated as of version 1.1)	
Server Information	420088	
Split Key	420089	
Split Key Method	42008A	
Split Key Parts	42008B	
Split Key Threshold	42008C	
State	42008D	
Storage Status Mask	42008E	
Symmetric Key	42008F	
Template	420090	
Template-Attribute	420091	
Time Stamp	420092	
Unique Batch Item ID	420093	
Unique Identifier	420094	
Usage Limits	420095	
Usage Limits Count	420096	
Usage Limits Total	420097	
Usage Limits Unit	420098	
Username	420099	
Validity Date	42009A	
Validity Indicator	42009B	
Vendor Extension	42009C	
Vendor Identification	42009D	
Wrapping Method	42009E	
X	42009F	
Υ	4200A0	
Password	4200A1	
Device Identifier	4200A2	
Encoding Option	4200A3	
Extension Information	4200A4	
Extension Name	4200A5	
Extension Tag	4200A6	

Tag		
Object	Tag Value	
Extension Type	4200A7	
Fresh	4200A8	
Machine Identifier	4200A9	
Media Identifier	4200AA	
Network Identifier	4200AB	
Object Group Member	4200AC	
Certificate Length	4200AD	
Digital Signature Algorithm	4200AE	
Certificate Serial Number	4200AF	
Device Serial Number	4200B0	
Issuer Alternative Name	4200B1	
Issuer Distinguished Name	4200B2	
Subject Alternative Name	4200B3	
Subject Distinguished Name	4200B4	
X.509 Certificate Identifier	4200B5	
X.509 Certificate Issuer	4200B6	
X.509 Certificate Subject	4200B7	
Key Value Location	4200B8	
Key Value Location Value	4200B9	
Key Value Location Type	4200BA	
Key Value Present	4200BB	
Original Creation Date	4200BC	
PGP Key	4200BD	
PGP Key Version	4200BE	
Alternative Name	4200BF	
Alternative Name Value	4200C0	
Alternative Name Type	4200C1	
Data	4200C2	
Signature Data	4200C3	
Data Length	4200C4	
Random IV	4200C5	
MAC Data	4200C6	
Attestation Type	4200C7	
Nonce	4200C8	
Nonce ID	4200C9	
Nonce Value	4200CA	

Тад		
Object	Tag Value	
Attestation Measurement	4200CB	
Attestation Assertion	4200CC	
IV Length	4200CD	
Tag Length	4200CE	
Fixed Field Length	4200CF	
Counter Length	4200D0	
Initial Counter Value	4200D1	
Invocation Field Length	4200D2	
Attestation Capable Indicator	4200D3	
Offset Items	4200D4	
Located Items	4200D5	
Correlation Value	4200D6	
Init Indicator	4200D7	
Final Indicator	4200D8	
RNG Parameters	4200D9	
RNG Algorithm	4200DA	
DRBG Algorithm	4200DB	
FIPS186 Variation	4200DC	
Prediction Resistance	4200DD	
Random Number Generator	4200DE	
Validation Information	4200DF	
Validation Authority Type	4200E0	
Validation Authority Country	4200E1	
Validation Authority URI	4200E2	
Validation Version Major	4200E3	
Validation Version Minor	4200E4	
Validation Type	4200E5	
Validation Level	4200E6	
Validation Certificate Identifier	4200E7	
Validation Certificate URI	4200E8	
Validation Vendor URI	4200E9	
Validation Profile	4200EA	
Profile Information	4200EB	
Profile Name	4200EC	
Server URI	4200ED	
Server Port	4200EE	

Тад	
Object	Tag Value
Streaming Capability	4200EF
Asynchronous Capability	4200F0
Attestation Capability	4200F1
Unwrap Mode	4200F2
Destroy Action	4200F3
Shredding Algorithm	4200F4
RNG Mode	4200F5
Client Registration Method	4200F6
Capability Information	4200F7
Key Wrap Type	4200F8
Batch Undo Capability	4200F9
Batch Continue Capability	4200FA
PKCS#12 Friendly Name	4200FB
Description	4200FC
Comment	4200FD
Authenticated Encryption Additional Data	4200FE
Authenticated Encryption Tag	4200FF
Salt Length	420100
Mask Generator	420101
Mask Generator Hashing Algorithm	420102
P Source	420103
Trailer Field	420104
Client Correlation Value	420105
Server Correlation Value	420106
Digested Data	420107
Certificate Subject CN	420108
Certificate Subject O	420109
Certificate Subject OU	42010A
Certificate Subject Email	42010B
Certificate Subject C	42010C
Certificate Subject ST	42010D
Certificate Subject L	42010E
Certificate Subject UID	42010F
Certificate Subject Serial Number	420110

Tag	
Object	Tag Value
Certificate Subject Title	420111
Certificate Subject DC	420112
Certificate Subject DN Qualifier	420113
Certificate Issuer CN	420114
Certificate Issuer O	420115
Certificate Issuer OU	420116
Certificate Issuer Email	420117
Certificate Issuer C	420118
Certificate Issuer ST	420119
Certificate Issuer L	42011A
Certificate Issuer UID	42011B
Certificate Issuer Serial Number	42011C
Certificate Issuer Title	42011D
Certificate Issuer DC	42011E
Certificate Issuer DN Qualifier	42011F
Sensitive	420120
Always Sensitive	420121
Extractable	420122
Never Extractable	420123
Replace Existing	420124
(Reserved)	420120 - 42FFFF
(Unused)	430000 - 53FFFF
Extensions	540000 - 54FFFF
(Unused)	550000 - FFFFFF

Table 288: Tag Values

9.1.3.2 Enumerations

The following tables define the values for enumerated lists. Values not listed (outside the range 80000000 to 8FFFFFF) are reserved for future KMIP versions.

9.1.3.2.1 Credential Type Enumeration

Credential Type	
Name	Value
Username and Password	0000001
Device	0000002
Attestation	0000003

Extensions	8xxxxxx
------------	---------

Table 289: Credential Type Enumeration

9.1.3.2.2 Key Compression Type Enumeration

Key Compression Type	
Name	Value
EC Public Key Type Uncompressed	0000001
EC Public Key Type X9.62 Compressed Prime	0000002
EC Public Key Type X9.62 Compressed Char2	0000003
EC Public Key Type X9.62 Hybrid	0000004
Extensions	8XXXXXXX

Table 290: Key Compression Type Enumeration

9.1.3.2.3 Key Format Type Enumeration

Key Format Type	
Name	Value
Raw	0000001
Opaque	0000002
PKCS#1	0000003
PKCS#8	0000004
X.509	0000005
ECPrivateKey	0000006
Transparent Symmetric Key	0000007
Transparent DSA Private Key	0000008
Transparent DSA Public Key	0000009
Transparent RSA Private Key	A000000A
Transparent RSA Public Key	000000B
Transparent DH Private Key	000000C
Transparent DH Public Key	000000D
Transparent ECDSA Private Key	0000000E (deprecated)
Transparent ECDSA Public Key	0000000F (deprecated)
Transparent ECDH Private Key	00000010 (deprecated)
Transparent ECDH Public Key	00000011 (deprecated)
Transparent ECMQV Private Key	00000012 (deprecated)

Transparent ECMQV Public Key	00000013 (deprecated)
Transparent EC Private Key	00000014
Transparent EC Public Key	0000015
PKCS#12	0000016
Extensions	8XXXXXXX

Table 291: Key Format Type Enumeration

9.1.3.2.4 Wrapping Method Enumeration

Wrapping Method	
Name	Value
Encrypt	0000001
MAC/sign	0000002
Encrypt then MAC/sign	0000003
MAC/sign then encrypt	0000004
TR-31	0000005
Extensions	8XXXXXXX

Table 292: Wrapping Method Enumeration

9.1.3.2.5 Recommended Curve Enumeration

Recommended curves are defined in **[FIPS186-4] [SEC2] [X9.62] [CHACHA]** D. J. Bernstein. ChaCha, a variant of Salsa20. https://cr.yp.to/chacha/chacha-20080128.pdf **[ECC-Brainpool][RFC5639]**,

Recommended Curve Enumeration	
Name	Value
P-192	0000001
K-163	0000002
B-163	0000003
P-224	0000004
K-233	0000005
B-233	0000006
P-256	0000007
K-283	0000008
B-283	0000009
P-384	A000000A
K-409	000000B
B-409	000000C
P-521	000000D
K-571	000000E
B-571	000000F
SECP112R1	0000010
SECP112R2	00000011
SECP128R1	0000012
SECP128R2	0000013
SECP160K1	0000014
SECP160R1	0000015
SECP160R2	0000016
SECP192K1	0000017
SECP224K1	0000018
SECP256K1	0000019
SECT113R1	000001A
SECT113R2	000001B
SECT131R1	000001C
SECT131R2	000001D
SECT163R1	000001E
SECT193R1	000001F
SECT193R2	0000020
SECT239K1	0000021
ANSIX9P192V2	0000022
ANSIX9P192V3	0000023
ANSIX9P239V1	0000024

ANSIX9P239V2	0000025
ANSIX9P239V3	0000026
ANSIX9C2PNB163V1	0000027
ANSIX9C2PNB163V2	0000028
ANSIX9C2PNB163V3	0000029
ANSIX9C2PNB176V1	000002A
ANSIX9C2TNB191V1	000002B
ANSIX9C2TNB191V2	000002C
ANSIX9C2TNB191V3	000002D
ANSIX9C2PNB208W1	000002E
ANSIX9C2TNB239V1	000002F
ANSIX9C2TNB239V2	0000030
ANSIX9C2TNB239V3	0000031
ANSIX9C2PNB272W1	0000032
ANSIX9C2PNB304W1	0000033
ANSIX9C2TNB359V1	0000034
ANSIX9C2PNB368W1	0000035
ANSIX9C2TNB431R1	0000036
BRAINPOOLP160R1	0000037
BRAINPOOLP160T1	0000038
BRAINPOOLP192R1	0000039
BRAINPOOLP192T1	000003A
BRAINPOOLP224R1	000003B
BRAINPOOLP224T1	000003C
BRAINPOOLP256R1	000003D
BRAINPOOLP256T1	000003E
BRAINPOOLP320R1	000003F
BRAINPOOLP320T1	0000040
BRAINPOOLP384R1	00000041
BRAINPOOLP384T1	0000042
BRAINPOOLP512R1	0000043
BRAINPOOLP512T1	0000044
Extensions	8XXXXXXX

Table 293: Recommended Curve Enumeration for ECDSA, ECDH, and ECMQV

9.1.3.2.6 Certificate Type Enumeration

The PGP certificate type is deprecated as of version 1.2 of this specification and MAY be removed from subsequent versions of the specification.

Certificate Type	
Name	Value
X.509	0000001
PGP	00000002 (deprecated)
Extensions	8XXXXXXX

Table 294: Certificate Type Enumeration

9.1.3.2.7 Digital Signature Algorithm Enumeration

Digital Signature Algorithm	
Name	Value
MD2 with RSA Encryption (PKCS#1 v1.5)	0000001
MD5 with RSA Encryption (PKCS#1 v1.5)	0000002
SHA-1 with RSA Encryption (PKCS#1 v1.5)	0000003
SHA-224 with RSA Encryption (PKCS#1 v1.5)	0000004
SHA-256 with RSA Encryption (PKCS#1 v1.5)	0000005
SHA-384 with RSA Encryption (PKCS#1 v1.5)	0000006
SHA-512 with RSA Encryption (PKCS#1 v1.5)	0000007
RSASSA-PSS (PKCS#1 v2.1)	0000008
DSA with SHA-1	0000009
DSA with SHA224	000000A
DSA with SHA256	000000B
ECDSA with SHA-1	000000C
ECDSA with SHA224	000000D
ECDSA with SHA256	000000E
ECDSA with SHA384	000000F
ECDSA with SHA512	0000010
SHA3-256 with RSA Encryption	0000011
SHA3-384 with RSA Encryption	0000012
SHA3-512 with RSA Encryption	0000013
Extensions	8xxxxxx

Table 295: Digital Signature Algorithm Enumeration

9.1.3.2.8 Split Key Method Enumeration

Split Key Method	
Name	Value
XOR	0000001
Polynomial Sharing GF (2 ¹⁶)	0000002
Polynomial Sharing Prime Field	0000003
Polynomial Sharing GF (2 ⁸)	0000004
Extensions	8XXXXXXX

Table 296: Split Key Method Enumeration

9.1.3.2.9 Secret Data Type Enumeration

Secret Data Type	
Name	Value
Password	0000001
Seed	0000002
Extensions	8XXXXXXX

Table 297: Secret Data Type Enumeration

9.1.3.2.10 Opaque Data Type Enumeration

Opaque Data Type	
Name	Value
Extensions	8XXXXXXX

Table 298: Opaque Data Type Enumeration

9.1.3.2.11 Name Type Enumeration

Name Type	
Name	Value
Uninterpreted Text String	0000001
URI	0000002
Extensions	8xxxxxxx

Table 299: Name Type Enumeration

9.1.3.2.12 Object Type Enumeration

Object Type	
Name	Value
Certificate	0000001
Symmetric Key	0000002
Public Key	0000003
Private Key	0000004
Split Key	0000005
Template	00000006 (deprecated)
Secret Data	0000007
Opaque Object	0000008
PGP Key	0000009
Extensions	8XXXXXXX

Table 300: Object Type Enumeration

9.1.3.2.13 Cryptographic Algorithm Enumeration

Cryptographic Algorithm	
Name	Value
DES	0000001
3DES	0000002
AES	0000003
RSA	0000004
DSA	0000005
ECDSA	0000006
HMAC-SHA1	0000007
HMAC-SHA224	0000008
HMAC-SHA256	0000009
HMAC-SHA384	A000000A
HMAC-SHA512	000000B
HMAC-MD5	000000C
DH	000000D
ECDH	000000E
ECMQV	000000F
Blowfish	0000010
Camellia	0000011
CAST5	0000012
IDEA	0000013
MARS	0000014
RC2	0000015
RC4	0000016
RC5	0000017
SKIPJACK	0000018
Twofish	0000019
EC	000001A
One Time Pad	000001B
ChaCha20	000001C
Poly1305	000001D
ChaCha20Poly1305	000001E
SHA3-224	000001F
SHA3-256	0000020
SHA3-384	0000021
	0000022
SHA3-512	0000022

HMAC-SHA3-256	0000024
HMAC-SHA3-384	0000025
HMAC-SHA3-512	0000026
SHAKE-128	0000027
SHAKE-256	0000028
Extensions	8XXXXXXX

Table 301: Cryptographic Algorithm Enumeration

9.1.3.2.14 Block Cipher Mode Enumeration

Block Cipher Mode	
Name	Value
CBC	0000001
ECB	0000002
PCBC	0000003
CFB	0000004
OFB	0000005
CTR	0000006
CMAC	0000007
ССМ	0000008
GCM	0000009
CBC-MAC	A000000
XTS	000000B
AESKeyWrapPadding	000000C
NISTKeyWrap	000000D
X9.102 AESKW	000000E
X9.102 TDKW	000000F
X9.102 AKW1	0000010
X9.102 AKW2	0000011
AEAD	00000012
Extensions	8XXXXXXX

Table 302: Block Cipher Mode Enumeration

9.1.3.2.15 Padding Method Enumeration

Padding Method	
Name	Value
None	0000001
OAEP	0000002
PKCS5	0000003
SSL3	0000004
Zeros	0000005
ANSI X9.23	0000006
ISO 10126	0000007
PKCS1 v1.5	0000008
X9.31	0000009
PSS	A000000
Extensions	8XXXXXXX

Table 303: Padding Method Enumeration

9.1.3.2.16 Hashing Algorithm Enumeration

Hashing Algorithm	
Name	Value
MD2	0000001
MD4	0000002
MD5	0000003
SHA-1	0000004
SHA-224	0000005
SHA-256	0000006
SHA-384	0000007
SHA-512	0000008
RIPEMD-160	0000009
Tiger	A000000A
Whirlpool	000000B
SHA-512/224	000000C
SHA-512/256	000000D
SHA-3-224	000000E
SHA-3-256	000000F
SHA-3-384	0000010
SHA-3-512	0000011
Extensions	8XXXXXXX

Table 304: Hashing Algorithm Enumeration

9.1.3.2.17 Key Role Type Enumeration

Key Role Type	
Name	Value
BDK	0000001
CVK	0000002
DEK	0000003
МКАС	0000004
MKSMC	0000005
MKSMI	0000006
MKDAC	0000007
MKDN	0000008
МКСР	0000009
МКОТН	A000000A
KEK	000000B
MAC16609	000000C
MAC97971	000000D
MAC97972	000000E
MAC97973	000000F
MAC97974	0000010
MAC97975	0000011
ZPK	0000012
PVKIBM	0000013
PVKPVV	00000014
PVKOTH	0000015
DUKPT	0000016
IV	0000017
TRKBK	0000018
Extensions	8XXXXXXX

Table 305: Key Role Type Enumeration

Note that while the set and definitions of key role types are chosen to match **[X9 TR-31]** there is no necessity to match binary representations.

9.1.3.2.18 State Enumeration

State	
Name	Value
Pre-Active	0000001
Active	0000002
Deactivated	0000003
Compromised	0000004
Destroyed	0000005
Destroyed Compromised	0000006
Extensions	8XXXXXXX

Table 306: State Enumeration

9.1.3.2.19 Revocation Reason Code Enumeration

Revocation Reason Code	
Name	Value
Unspecified	0000001
Key Compromise	0000002
CA Compromise	0000003
Affiliation Changed	0000004
Superseded	0000005
Cessation of Operation	0000006
Privilege Withdrawn	0000007
Extensions	8XXXXXXX

Table 307: Revocation Reason Code Enumeration

9.1.3.2.20 Link Type Enumeration

Link Type	
Name	Value
Certificate Link	00000101
Public Key Link	00000102
Private Key Link	00000103
Derivation Base Object Link	00000104
Derived Key Link	00000105
Replacement Object Link	00000106
Replaced Object Link	00000107
Parent Link	00000108
Child Link	00000109
Previous Link	0000010A

Next Link	0000010B
PKCS#12 Certificate Link	0000010C
PKCS#12 Password Link	0000010D
Extensions	8XXXXXXX

Table 308: Link Type Enumeration

9.1.3.2.21 Derivation Method Enumeration

Derivation Method	
Name	Value
PBKDF2	0000001
HASH	0000002
HMAC	0000003
ENCRYPT	0000004
NIST800-108-C	0000005
NIST800-108-F	0000006
NIST800-108-DPI	0000007
Asymmetric Key	0000008
Extensions	8XXXXXXX

Table 309: Derivation Method Enumeration

9.1.3.2.22 Certificate Request Type Enumeration

The PGP certificate request type is deprecated as of version 1.1 of this specification and MAY be removed from subsequent versions of the specification.

Certificate Request Type	
Name	Value
CRMF	0000001
PKCS#10	0000002
PEM	0000003
PGP	00000004 (deprecated)
Extensions	8XXXXXXX

Table 310: Certificate Request Type Enumeration

9.1.3.2.23 Validity Indicator Enumeration

Validity Indicator	
Name	Value
Valid	0000001
Invalid	0000002
Unknown	0000003
Extensions	8XXXXXXX

Table 311: Validity Indicator Enumeration

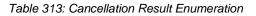
9.1.3.2.24 Query Function Enumeration

Query Function	
Name	Value
Query Operations	0000001
Query Objects	0000002
Query Server Information	0000003
Query Application Namespaces	0000004
Query Extension List	0000005
Query Extension Map	0000006
Query Attestation Types	0000007
Query RNGs	0000008
Query Validations	0000009
Query Profiles	A000000
Query Capabilities	000000B
Query Client Registration Methods	000000C
Extensions	8XXXXXXX

Table 312: Query Function Enumeration

9.1.3.2.25 Cancellation Result Enumeration

Cancellation Result	
Name	Value
Canceled	0000001
Unable to Cancel	0000002
Completed	0000003
Failed	0000004
Unavailable	0000005
Extensions	8XXXXXXX



9.1.3.2.26 Put Function Enumeration

Put Function	
Name	Value
New	0000001
Replace	0000002
Extensions	8XXXXXXX

Table 314: Put Function Enumeration

9.1.3.2.27 Operation Enumeration

• p • r	Operation	
Name	Value	
Create	0000001	
Create Key Pair	0000002	
Register	0000003	
Re-key	0000004	
Derive Key	0000005	
Certify	0000006	
Re-certify	0000007	
Locate	0000008	
Check	0000009	
Get	A000000	
Get Attributes	000000B	
Get Attribute List	000000C	
Add Attribute	000000D	
Modify Attribute	000000E	
Delete Attribute	000000F	
Obtain Lease	0000010	
Get Usage Allocation	00000011	
Activate	00000012	
Revoke	0000013	
Destroy	00000014	
Archive	0000015	
Recover	0000016	
Validate	0000017	
Query	0000018	
Cancel	00000019	
Poll	0000001A	
Notify	000001B	
Put	0000001C	
Re-key Key Pair	000001D	
Discover Versions	000001E	
Encrypt	000001F	
Decrypt	0000020	
Sign	0000021	
Signature Verify	0000022	
MAC	0000023	

MAC Verify	0000024
RNG Retrieve	0000025
RNG Seed	0000026
Hash	0000027
Create Split Key	0000028
Join Split Key	0000029
Import	000002A
Export	000002в
Extensions	8XXXXXXX

Table 315: Operation Enumeration

9.1.3.2.28 Result Status Enumeration

Result Status	
Name	Value
Success	0000000
Operation Failed	0000001
Operation Pending	0000002
Operation Undone	0000003
Extensions	8XXXXXXX

Table 316: Result Status Enumeration

9.1.3.2.29 Result Reason Enumeration

Result Reason	
Name	Value
Item Not Found	0000001
Response Too Large	0000002
Authentication Not Successful	0000003
Invalid Message	0000004
Operation Not Supported	0000005
Missing Data	0000006
Invalid Field	0000007
Feature Not Supported	0000008
Operation Canceled By Requester	0000009
Cryptographic Failure	A000000
Illegal Operation	000000B
Permission Denied	000000C
Object archived	000000D
Index Out of Bounds	000000E
Application Namespace Not Supported	000000F
Key Format Type Not Supported	0000010
Key Compression Type Not Supported	00000011
Encoding Option Error	0000012
Key Value Not Present	0000013
Attestation Required	0000014
Attestation Failed	0000015
Sensitive	0000016
Not Extractable	0000017
Object Already Exists	0000018
General Failure	00000100
Extensions	8XXXXXXX

Table 317: Result Reason Enumeration

Batch Error Continuation	
Name	Value
Continue	0000001
Stop	0000002
Undo	0000003
Extensions	8XXXXXXX

9.1.3.2.30 Batch Error Continuation Option Enumeration

Table 318: Batch Error Continuation Option Enumeration

9.1.3.2.31 Usage Limits Unit Enumeration

Usage Limits Unit	
Name	Value
Byte	0000001
Object	0000002
Extensions	8XXXXXXX

Table 319: Usage Limits Unit Enumeration

9.1.3.2.32 Encoding Option Enumeration

Encoding Option	
Name	Value
No Encoding	0000001
TTLV Encoding	0000002
Extensions	8XXXXXXX

Table 320: Encoding Option Enumeration

9.1.3.2.33 Object Group Member Enumeration

Object Group Member Option	
Name	Value
Group Member Fresh	0000001
Group Member Default	0000002
Extensions	8XXXXXXX

Table 321: Object Group Member Enumeration

9.1.3.2.34 Alternative Name Type Enumeration

Alternative Name Type	
Name	Value
Uninterpreted Text String	0000001
URI	0000002

Object Serial Number	0000003
Email Address	0000004
DNS Name	0000005
X.500 Distinguished Name	0000006
IP Address	0000007
Extensions	8XXXXXXX

Table 322: Alternative Name Type Enumeration

9.1.3.2.35 Key Value Location Type Enumeration

Key Value Location Type	
Name	Value
Uninterpreted Text String	0000001
URI	0000002
Extensions	8XXXXXXX

Table 323: Key Value Location Type Enumeration

9.1.3.2.36 Attestation Type Enumeration

Attestation Type	
Name	Value
TPM Quote	0000001
TCG Integrity Report	0000002
SAML Assertion	0000003
Extensions	8XXXXXXX

Table 324: Attestation Type Enumeration

9.1.3.2.37 RNG Algorithm Enumeration

RNG Algorithm	
Name	Value
Unspecified	0000001
FIPS 186-2	0000002
DRBG	0000003
NRBG	0000004
ANSI X9.31	0000005
ANSI X9.62	0000006
Extensions	8xxxxxx

Note: the user should be aware that a number of these algorithms are no longer recommended for general use and/or are deprecated. They are included for completeness.

9.1.3.2.38 DRBG Algorithm Enumeration

DRBG Algorithm	
Name	Value
Unspecified	0000001
Dual-EC	0000002
Hash	0000003
HMAC	0000004
CTR	0000005
Extensions	8XXXXXXX

9.1.3.2.39 FIPS186 Variation Enumeration

FIPS186 Variation	
Name	Value
Unspecified	0000001
GP x-Original	0000002
GP x-Change Notice	0000003
x-Original	0000004
x-Change Notice	0000005
k-Original	0000006
k-Change Notice	0000007
Extensions	8XXXXXXX

Note: the user should be aware that a number of these algorithms are no longer recommended for general use and/or are deprecated. They are included for completeness.

9.1.3.2.40 Validation Authority Type Enumeration

Validation Authority Type	
Name	Value
Unspecified	0000001
NIST CMVP	0000002
Common Criteria	0000003
Extensions	8XXXXXXX

9.1.3.2.41 Validation Type Enumeration

Validation Type	
Name	Value
Unspecified	0000001
Hardware	0000002
Software	0000003
Firmware	0000004
Hybrid	0000005
Extensions	8XXXXXXX

9.1.3.2.42 Profile Name Enumeration

Profile Name Type	
Name	Value
Baseline Server Basic KMIP v1.2	0000001
Baseline Server TLS v1.2 KMIP v1.2	00000002
Baseline Client Basic KMIP v1.2	0000003
Baseline Client TLS v1.2 KMIP v1.2	00000004
Complete Server Basic KMIP v1.2	00000005
Complete Server TLS v1.2 KMIP v1.2	0000006
Tape Library Client KMIP v1.0	0000007
Tape Library Client KMIP v1.1	0000008
Tape Library Client KMIP v1.2	0000009
Tape Library Server KMIP v1.0	A000000A
Tape Library Server KMIP v1.1	000000B
Tape Library Server KMIP v1.2	000000C
Symmetric Key Lifecycle Client KMIP v1.0	000000D
Symmetric Key Lifecycle Client KMIP v1.1	0000000E
Symmetric Key Lifecycle Client KMIP v1.2	000000F
Symmetric Key Lifecycle Server KMIP v1.0	0000010
Symmetric Key Lifecycle Server KMIP v1.1	00000011
Symmetric Key Lifecycle Server KMIP v1.2	00000012
Asymmetric Key Lifecycle Client KMIP v1.0	0000013
Asymmetric Key Lifecycle Client KMIP v1.1	0000014
Asymmetric Key Lifecycle Client KMIP v1.2	00000015
Asymmetric Key Lifecycle Server KMIP v1.0	0000016
Asymmetric Key Lifecycle Server KMIP v1.1	0000017
Asymmetric Key Lifecycle Server KMIP v1.2	0000018

Basic Cryptographic Client KMIP v1.2	00000019
Basic Cryptographic Server KMIP v1.2	0000001A
Advanced Cryptographic Client KMIP v1.2	0000001H
Advanced Cryptographic Server KMIP v1.2	0000001E
RNG Cryptographic Client KMIP v1.2	0000001C
	0000001D 0000001E
RNG Cryptographic Server KMIP v1.2	
Basic Symmetric Key Foundry Client KMIP v1.0	0000001F
Intermediate Symmetric Key Foundry Client KMIP v1.0	00000020
Advanced Symmetric Key Foundry Client KMIP v1.0	00000021
Basic Symmetric Key Foundry Client KMIP v1.1	00000022
Intermediate Symmetric Key Foundry Client KMIP v1.1	00000023
Advanced Symmetric Key Foundry Client KMIP v1.1	00000024
Basic Symmetric Key Foundry Client KMIP v1.2	00000025
Intermediate Symmetric Key Foundry Client KMIP v1.2	00000026
Advanced Symmetric Key Foundry Client KMIP v1.2	00000027
Symmetric Key Foundry Server KMIP v1.0	0000028
Symmetric Key Foundry Server KMIP v1.1	00000000
	00000029
Symmetric Key Foundry Server KMIP v1.2	00000029 0000002A
Symmetric Key Foundry Server KMIP v1.2	0000002A
Symmetric Key Foundry Server KMIP v1.2 Opaque Managed Object Store Client KMIP v1.0	0000002A 0000002B
Symmetric Key Foundry Server KMIP v1.2 Opaque Managed Object Store Client KMIP v1.0 Opaque Managed Object Store Client KMIP v1.1	0000002A 0000002B 0000002C
Symmetric Key Foundry Server KMIP v1.2 Opaque Managed Object Store Client KMIP v1.0 Opaque Managed Object Store Client KMIP v1.1 Opaque Managed Object Store Client KMIP v1.2	0000002A 0000002B 0000002C 0000002D
Symmetric Key Foundry Server KMIP v1.2 Opaque Managed Object Store Client KMIP v1.0 Opaque Managed Object Store Client KMIP v1.1 Opaque Managed Object Store Client KMIP v1.2 Opaque Managed Object Store Server KMIP v1.0	0000002A 0000002B 0000002C 0000002D 0000002E
Symmetric Key Foundry Server KMIP v1.2 Opaque Managed Object Store Client KMIP v1.0 Opaque Managed Object Store Client KMIP v1.1 Opaque Managed Object Store Client KMIP v1.2 Opaque Managed Object Store Server KMIP v1.0 Opaque Managed Object Store Server KMIP v1.1	0000002A 0000002B 0000002C 0000002D 0000002E 0000002F
Symmetric Key Foundry Server KMIP v1.2 Opaque Managed Object Store Client KMIP v1.0 Opaque Managed Object Store Client KMIP v1.1 Opaque Managed Object Store Client KMIP v1.2 Opaque Managed Object Store Server KMIP v1.0 Opaque Managed Object Store Server KMIP v1.1 Opaque Managed Object Store Server KMIP v1.2	0000002A 0000002B 0000002C 0000002D 0000002E 0000002F 00000030
Symmetric Key Foundry Server KMIP v1.2 Opaque Managed Object Store Client KMIP v1.0 Opaque Managed Object Store Client KMIP v1.1 Opaque Managed Object Store Client KMIP v1.2 Opaque Managed Object Store Server KMIP v1.0 Opaque Managed Object Store Server KMIP v1.1 Opaque Managed Object Store Server KMIP v1.2 Suite B minLOS_128 Client KMIP v1.0	0000002A 0000002B 0000002C 0000002D 0000002E 0000002F 00000030 00000031
Symmetric Key Foundry Server KMIP v1.2 Opaque Managed Object Store Client KMIP v1.0 Opaque Managed Object Store Client KMIP v1.1 Opaque Managed Object Store Client KMIP v1.2 Opaque Managed Object Store Server KMIP v1.0 Opaque Managed Object Store Server KMIP v1.1 Opaque Managed Object Store Server KMIP v1.2 Suite B minLOS_128 Client KMIP v1.0 Suite B minLOS_128 Client KMIP v1.1	0000002A 0000002B 0000002C 0000002D 0000002E 0000002F 00000030 00000031 00000032
Symmetric Key Foundry Server KMIP v1.2 Opaque Managed Object Store Client KMIP v1.0 Opaque Managed Object Store Client KMIP v1.1 Opaque Managed Object Store Client KMIP v1.2 Opaque Managed Object Store Server KMIP v1.0 Opaque Managed Object Store Server KMIP v1.1 Opaque Managed Object Store Server KMIP v1.2 Suite B minLOS_128 Client KMIP v1.0 Suite B minLOS_128 Client KMIP v1.2	0000002A 0000002B 0000002C 0000002D 0000002F 00000002F 00000031 00000032 00000033
Symmetric Key Foundry Server KMIP v1.2 Opaque Managed Object Store Client KMIP v1.0 Opaque Managed Object Store Client KMIP v1.1 Opaque Managed Object Store Client KMIP v1.2 Opaque Managed Object Store Server KMIP v1.0 Opaque Managed Object Store Server KMIP v1.1 Opaque Managed Object Store Server KMIP v1.1 Suite B minLOS_128 Client KMIP v1.0 Suite B minLOS_128 Client KMIP v1.1 Suite B minLOS_128 Client KMIP v1.2 Suite B minLOS_128 Client KMIP v1.2 Suite B minLOS_128 Client KMIP v1.2	0000002A 0000002B 0000002C 0000002D 0000002E 0000002F 00000031 00000031 00000032 00000033
Symmetric Key Foundry Server KMIP v1.2 Opaque Managed Object Store Client KMIP v1.0 Opaque Managed Object Store Client KMIP v1.1 Opaque Managed Object Store Client KMIP v1.2 Opaque Managed Object Store Server KMIP v1.0 Opaque Managed Object Store Server KMIP v1.1 Opaque Managed Object Store Server KMIP v1.2 Suite B minLOS_128 Client KMIP v1.0 Suite B minLOS_128 Client KMIP v1.1 Suite B minLOS_128 Client KMIP v1.2 Suite B minLOS_128 Server KMIP v1.0 Suite B minLOS_128 Server KMIP v1.0 Suite B minLOS_128 Server KMIP v1.0	0000002A 0000002B 0000002C 0000002D 0000002F 00000030 00000031 00000032 00000033 00000034 00000035
Symmetric Key Foundry Server KMIP v1.2 Opaque Managed Object Store Client KMIP v1.0 Opaque Managed Object Store Client KMIP v1.1 Opaque Managed Object Store Client KMIP v1.2 Opaque Managed Object Store Server KMIP v1.0 Opaque Managed Object Store Server KMIP v1.1 Opaque Managed Object Store Server KMIP v1.1 Opaque Managed Object Store Server KMIP v1.2 Suite B minLOS_128 Client KMIP v1.0 Suite B minLOS_128 Client KMIP v1.1 Suite B minLOS_128 Client KMIP v1.2 Suite B minLOS_128 Server KMIP v1.0 Suite B minLOS_128 Server KMIP v1.0 Suite B minLOS_128 Server KMIP v1.0	0000002A 000002B 0000002C 0000002D 0000002F 00000030 00000031 00000032 00000033 00000034 00000035 00000036
Symmetric Key Foundry Server KMIP v1.2 Opaque Managed Object Store Client KMIP v1.0 Opaque Managed Object Store Client KMIP v1.1 Opaque Managed Object Store Client KMIP v1.2 Opaque Managed Object Store Server KMIP v1.0 Opaque Managed Object Store Server KMIP v1.1 Opaque Managed Object Store Server KMIP v1.1 Opaque Managed Object Store Server KMIP v1.2 Suite B minLOS_128 Client KMIP v1.0 Suite B minLOS_128 Client KMIP v1.1 Suite B minLOS_128 Client KMIP v1.2 Suite B minLOS_128 Server KMIP v1.2 Suite B minLOS_128 Server KMIP v1.2 Suite B minLOS_128 Server KMIP v1.0 Suite B minLOS_128 Server KMIP v1.1 Suite B minLOS_128 Server KMIP v1.2 Suite B minLOS_128 Client KMIP v1.0	0000002A 000002B 0000002C 0000002D 0000002E 0000002F 00000031 00000031 00000032 00000033 00000034 00000035 00000036 00000037
Symmetric Key Foundry Server KMIP v1.2 Opaque Managed Object Store Client KMIP v1.0 Opaque Managed Object Store Client KMIP v1.1 Opaque Managed Object Store Client KMIP v1.2 Opaque Managed Object Store Server KMIP v1.0 Opaque Managed Object Store Server KMIP v1.1 Opaque Managed Object Store Server KMIP v1.1 Opaque Managed Object Store Server KMIP v1.2 Suite B minLOS_128 Client KMIP v1.0 Suite B minLOS_128 Client KMIP v1.1 Suite B minLOS_128 Client KMIP v1.2 Suite B minLOS_128 Server KMIP v1.2 Suite B minLOS_128 Server KMIP v1.2 Suite B minLOS_128 Server KMIP v1.0 Suite B minLOS_128 Server KMIP v1.1 Suite B minLOS_128 Client KMIP v1.1 Suite B minLOS_128 Client KMIP v1.1	0000002A 000002B 0000002C 0000002D 0000002F 00000030 00000031 00000032 00000033 00000034 00000035 00000036 00000037 00000038

Suite B minLOS_192 Server KMIP v1.1	000003B
Suite B minLOS_192 Server KMIP v1.2	000003C
Storage Array with Self Encrypting Drive Client KMIP v1.0	000003D
Storage Array with Self Encrypting Drive Client KMIP v1.1	000003E
Storage Array with Self Encrypting Drive Client KMIP v1.2	000003F
Storage Array with Self Encrypting Drive Server KMIP v1.0	00000040
Storage Array with Self Encrypting Drive Server KMIP v1.1	00000041
Storage Array with Self Encrypting Drive Server KMIP v1.2	00000042
HTTPS Client KMIP v1.0	00000043
HTTPS Client KMIP v1.1	0000044
HTTPS Client KMIP v1.2	00000045
HTTPS Server KMIP v1.0	00000046
HTTPS Server KMIP v1.1	00000047
HTTPS Server KMIP v1.2	00000048
JSON Client KMIP v1.0	00000049
JSON Client KMIP v1.1	000004A
JSON Client KMIP v1.2	0000004B
JSON Server KMIP v1.0	000004C
JSON Server KMIP v1.1	000004D
JSON Server KMIP v1.2	000004E
XML Client KMIP v1.0	000004F
XML Client KMIP v1.1	00000050
XML Client KMIP v1.2	00000051
XML Server KMIP v1.0	00000052
XML Server KMIP v1.1	00000053
XML Server KMIP v1.2	00000054
Baseline Server Basic KMIP v1.3	00000055
Baseline Server TLS v1.2 KMIP v1.3	00000056
Baseline Client Basic KMIP v1.3	00000057
Baseline Client TLS v1.2 KMIP v1.3	00000058
Complete Server Basic KMIP v1.3	00000059
Complete Server TLS v1.2 KMIP v1.3	0000005A
Tape Library Client KMIP v1.3	0000005B
Tape Library Server KMIP v1.3	0000005C

Symmetric Key Lifecycle Client KMIP v1.3	0000005D
Symmetric Key Lifecycle Server KMIP v1.3	0000005E
Asymmetric Key Lifecycle Client KMIP v1.3	0000005F
Asymmetric Key Lifecycle Server KMIP v1.3	00000060
Basic Cryptographic Client KMIP v1.3	00000061
Basic Cryptographic Server KMIP v1.3	00000062
Advanced Cryptographic Client KMIP v1.3	00000063
Advanced Cryptographic Server KMIP v1.3	00000064
RNG Cryptographic Client KMIP v1.3	00000065
RNG Cryptographic Server KMIP v1.3	00000066
Basic Symmetric Key Foundry Client KMIP v1.3	00000067
Intermediate Symmetric Key Foundry Client KMIP v1.3	00000068
Advanced Symmetric Key Foundry Client KMIP v1.3	00000069
Symmetric Key Foundry Server KMIP v1.3	0000006A
Opaque Managed Object Store Client KMIP v1.3	0000006B
Opaque Managed Object Store Server KMIP v1.3	0000006C
Suite B minLOS_128 Client KMIP v1.3	0000006D
Suite B minLOS_128 Server KMIP v1.3	0000006E
Suite B minLOS_192 Client KMIP v1.3	0000006F
Suite B minLOS_192 Server KMIP v1.3	00000070
Storage Array with Self Encrypting Drive Client KMIP v1.3	00000071
Storage Array with Self Encrypting Drive Server KMIP v1.3	00000072
HTTPS Client KMIP v1.3	00000073
HTTPS Server KMIP v1.3	00000074
JSON Client KMIP v1.3	00000075
JSON Server KMIP v1.3	00000076
XML Client KMIP v1.3	00000077
XML Server KMIP v1.3	00000078
Baseline Server Basic KMIP v1.4	00000079
Baseline Server TLS v1.2 KMIP v1.4	0000007A
Baseline Client Basic KMIP v1.4	0000007B
Baseline Client TLS v1.2 KMIP v1.4	0000007C
Complete Server Basic KMIP v1.4	000007D
Complete Server TLS v1.2 KMIP v1.4	0000007E
Tape Library Client KMIP v1.4	0000007F

	00000080
Tape Library Server KMIP v1.4 Symmetric Key Lifecycle Client KMIP v1.4	00000081
Symmetric Key Lifecycle Server KMIP v1.4	00000082
Asymmetric Key Lifecycle Client KMIP v1.4	00000083
Asymmetric Key Lifecycle Server KMIP v1.4	00000084
Basic Cryptographic Client KMIP v1.4	00000085
Basic Cryptographic Server KMIP v1.4	00000086
Advanced Cryptographic Client KMIP v1.4	00000087
Advanced Cryptographic Server KMIP v1.4	00000088
RNG Cryptographic Client KMIP v1.4	00000089
RNG Cryptographic Server KMIP v1.4	0000008A
Basic Symmetric Key Foundry Client KMIP v1.4	000008B
Intermediate Symmetric Key Foundry Client KMIP v1.4	000008C
Advanced Symmetric Key Foundry Client KMIP v1.4	0000008D
Symmetric Key Foundry Server KMIP v1.4	000008E
Opaque Managed Object Store Client KMIP v1.4	0000008F
Opaque Managed Object Store Server KMIP v1.4	00000090
Suite B minLOS_128 Client KMIP v1.4	00000091
Suite B minLOS_128 Server KMIP v1.4	00000092
Suite B minLOS_192 Client KMIP v1.4	0000093
Suite B minLOS_192 Server KMIP v1.4	00000094
Storage Array with Self Encrypting Drive Client KMIP v1.4	00000095
Storage Array with Self Encrypting Drive Server KMIP v1.4	00000096
HTTPS Client KMIP v1.4	00000097
HTTPS Server KMIP v1.4	0000098
JSON Client KMIP v1.4	00000099
JSON Server KMIP v1.4	0000009A
XML Client KMIP v1.4	000009в
XML Server KMIP v1.4	000009C
Extensions	8xxxxxxx

9.1.3.2.43 Unwrap Mode Enumeration

Unwrap Mode		
Name	Value	

Unspecified	0000001
Processed	0000002
Not Processed	0000003
Extensions	8XXXXXXX

9.1.3.2.44 Destroy Action Enumeration

Destroy Action Type	
Name	Value
Unspecified	0000001
Key Material Deleted	0000002
Key Material Shredded	0000003
Meta Data Deleted	0000004
Meta Data Shredded	0000005
Deleted	0000006
Shredded	0000007
Extensions	8XXXXXXX

9.1.3.2.45 Shredding Algorithm Enumeration

Shredding Algorithm	
Name	Value
Unspecified	0000001
Cryptographic	0000002
Unsupported	0000003
Extensions	8XXXXXXX

9.1.3.2.46 RNG Mode Enumeration

RNG Mode	
Name	Value
Unspecified	0000001
Shared Instantiation	0000002
Non-Shared Instantiation	0000003
Extensions	8xxxxxx

9.1.3.2.47 Client Registration Method Enumeration

Client Registration Method	
Name	Value
Unspecified	0000001
Server Pre-Generated	0000002
Server On-Demand	0000003
Client Generated	0000004
Client Registered	0000005
Extensions	8XXXXXXX

9.1.3.2.48 Key Wrap Type Enumeration

Key Wrap Type		
Name	Value	
Not Wrapped	0000001	
As Registered	0000002	
Extensions	8XXXXXXX	

9.1.3.2.49 Mask Generator Enumeration

Mask Generator	
Name Value	
MGF1	0000001
Extensions	8XXXXXXX

9.1.3.3 Bit Masks

9.1.3.3.1 Cryptographic Usage Mask

Cryptographic Usage Mask		
Name	Value	
Sign	0000001	
Verify	0000002	
Encrypt	0000004	
Decrypt	0000008	
Wrap Key	0000010	
Unwrap Key	0000020	
Export	0000040	
MAC Generate	0000080	
MAC Verify	00000100	
Derive Key	00000200	
Content Commitment (Non Repudiation)	00000400	
Key Agreement	00000800	
Certificate Sign	00001000	
CRL Sign	00002000	
Generate Cryptogram	00004000	
Validate Cryptogram	00008000	
Translate Encrypt	00010000	
Translate Decrypt	00020000	
Translate Wrap	00040000	
Translate Unwrap	00080000	
Extensions	XXX00000	

Table 325: Cryptographic Usage Mask

This list takes into consideration values which MAY appear in the Key Usage extension in an X.509 certificate.

9.1.3.3.2 Storage Status Mask

Storage Status Mask	
Name	Value
On-line storage	0000001
Archival storage	0000002
Extensions	XXXXXXX0

Table 326: Storage Status Mask

10Transport

KMIP Servers and Clients SHALL establish and maintain channel confidentiality and integrity, and provide assurance of authenticity for KMIP messaging as specified in **[KMIP-Prof]**.

11 Error Handling

This section details the specific Result Reasons that SHALL be returned for errors detected.

11.1 General

These errors MAY occur when any protocol message is received by the server or client (in response to server-to-client operations).

Error Definition	Action	Result Reason
Protocol major version mismatch	Response message containing a header and a Batch Item without Operation, but with the Result Status field set to Operation Failed	Invalid Message
Error parsing batch item or payload within batch item	Batch item fails; Result Status is Operation Failed	Invalid Message
The same field is contained in a header/batch item/payload more than once	Result Status is Operation Failed	Invalid Message
Same major version, different minor versions; unknown fields/fields the server does not understand	Ignore unknown fields, process rest normally	N/A
Same major & minor version, unknown field	Result Status is Operation Failed	Invalid Field
Client is not allowed to perform the specified operation	Result Status is Operation Failed	Permission Denied
Maximum Response Size has been exceeded	Result Status is Operation Failed	Response Too Large
Server does not support operation	Result Status is Operation Failed	Operation Not Supported
The Criticality Indicator in a Message Extension structure is set to True, but the server does not understand the extension	Result Status is Operation Failed	Feature Not Supported
Message cannot be parsed	Response message containing a header and a Batch Item without Operation, but with the Result Status field set to Operation Failed	Invalid Message
Operation requires attestation data which was not provided by the client, and the client has set the Attestation Capable indicator to True	Result Status is Operation Failed	Attestation Required
Operation requires attestation data which was not provided by the client, and the client has set the Attestation Capable indicator to False	Result Status is Operation Failed	Permission Denied

Operation requires attestation data and the attestation data provided by the client does not validate	Result Status is Operation Failed	Attestation Failed
--	--------------------------------------	--------------------

Table 327: General Errors

11.2 Create

Error Definition	Result Status	Result Reason
Object Type is not recognized	Operation Failed	Invalid Field
Templates that do not exist are given in request	Operation Failed	Item Not Found
Incorrect attribute value(s) specified	Operation Failed	Invalid Field
Error creating cryptographic object	Operation Failed	Cryptographic Failure
Trying to set more instances than the server supports of an attribute that MAY have multiple instances	Operation Failed	Index Out of Bounds
Trying to create a new object with the same Name attribute value as an existing object	Operation Failed	Invalid Field
The particular Application Namespace is not supported, and Application Data cannot be generated if it was omitted from the client request	Operation Failed	Application Namespace Not Supported
Template object is archived	Operation Failed	Object Archived

Table 328: Create Errors

11.3 Create Key Pair

Error Definition	Result Status	Result Reason
Templates that do not exist are given in request	Operation Failed	Item Not Found
Incorrect attribute value(s) specified	Operation Failed	Invalid Field
Error creating cryptographic object	Operation Failed	Cryptographic Failure
Trying to create a new object with the same Name attribute value as an existing object	Operation Failed	Invalid Field
Trying to set more instances than the server supports of an attribute that MAY have multiple instances	Operation Failed	Index Out of Bounds
REQUIRED field(s) missing	Operation Failed	Invalid Message
The particular Application Namespace is not supported, and Application Data cannot be generated if it was omitted from the client request	Operation Failed	Application Namespace Not Supported
Template object is archived	Operation Failed	Object Archived

Table 329: Create Key Pair Errors

11.4 Register

Error Definition	Result Status	Result Reason
Object Type is not recognized	Operation Failed	Invalid Field
Object Type does not match type of cryptographic object provided	Operation Failed	Invalid Field
Templates that do not exist are given in request	Operation Failed	Item Not Found
Incorrect attribute value(s) specified	Operation Failed	Invalid Field
Trying to register a new Template object containing a Name attribute with the Template structure	Operation Failed	Invalid Field
Trying to register a new object with the same Name attribute value as an existing object	Operation Failed	Invalid Field
Trying to set more instances than the server supports of an attribute that MAY have multiple instances	Operation Failed	Index Out of Bounds
The particular Application Namespace is not supported, and Application Data cannot be generated if it was omitted from the client request	Operation Failed	Application Namespace Not Supported
Template object is archived	Operation Failed	Object Archived
Encoding Option not permitted when Key Wrapping Specification contains attribute names	Operation Failed	Encoding Option Error
Key Format Type is PKCS#12, but missing or multiple PKCS#12 Password Links	Operation Failed	Invalid Field
Key Format Type is PKCS#12, but	Operation Failed	Invalid Field
PKCS#12 Password Link does not		
contain the Unique Identifier of a		
Secret Data object or the Secret Data Type is not Password.		

Table 330: Register Errors

11.5 Re-key

Error Definition	Result Status	Result Reason
No object with the specified Unique Identifier exists	Operation Failed	Item Not Found
Object specified is not able to be re- keyed	Operation Failed	Permission Denied
Offset field is not permitted to be specified at the same time as any of the Activation Date, Process Start Date, Protect Stop Date, or Deactivation Date attributes	Operation Failed	Invalid Message
Cryptographic error during re-key	Operation Failed	Cryptographic Failure
The particular Application Namespace is not supported, and Application Data cannot be generated if it was omitted from the client request	Operation Failed	Application Namespace Not Supported
Object is archived	Operation Failed	Object Archived
An offset cannot be used to specify new Process Start, Protect Stop and/or Deactivation Date attribute values since no Activation Date has been specified for the existing key	Operation Failed	Illegal Operation
The Key Value is not present on the server	Operation Failed	Key Value Not Present

Table 331: Re-key Errors

11.6 Re-key Key Pair

Error Definition	Result Status	Result Reason
No object with the specified Unique Identifier exists	Operation Failed	Item Not Found
Object specified is not able to be re- keyed	Operation Failed	Permission Denied
Offset field is not permitted to be specified at the same time as any of the Activation Date or Deactivation Date attributes	Operation Failed	Invalid Message
Cryptographic error during re-key	Operation Failed	Cryptographic Failure
The particular Application Namespace is not supported, and Application Data cannot be generated if it was omitted from the client request	Operation Failed	Application Namespace Not Supported
Object is archived	Operation Failed	Object Archived
An offset cannot be used to specify new Process Start, Protect Stop and/or Deactivation Date attribute values since no Activation Date has been specified for the existing key	Operation Failed	Illegal Operation
The Key Value is not present on the server	Operation Failed	Key Value Not Present

Table 332: Re-key Key Pair Errors

11.7 Derive Key

Error Definition	Result Status	Result Reason
One or more of the objects specified do not exist	Operation Failed	Item Not Found
One or more of the objects specified are not of the correct type	Operation Failed	Invalid Field
Templates that do not exist are given in request	Operation Failed	Item Not Found
Invalid Derivation Method	Operation Failed	Invalid Field
Invalid Derivation Parameters	Operation Failed	Invalid Field
Ambiguous derivation data provided both with Derivation Data and Secret Data object.	Operation Failed	Invalid Message
Incorrect attribute value(s) specified	Operation Failed	Invalid Field
One or more of the specified objects are not able to be used to derive a new key	Operation Failed	Invalid Field
Trying to derive a new key with the same Name attribute value as an existing object	Operation Failed	Invalid Field
The particular Application Namespace is not supported, and Application Data cannot be generated if it was omitted from the client request	Operation Failed	Application Namespace Not Supported
One or more of the objects is archived	Operation Failed	Object Archived
The specified length exceeds the output of the derivation method or other cryptographic error during derivation.	Operation Failed	Cryptographic Failure
The Key Value is not present on the server	Operation Failed	Key Value Not Present

Table 333: Derive Key Errors-

11.8 Certify

Error Definition	Result Status	Result Reason
No object with the specified Unique Identifier exists	Operation Failed	Item Not Found
Object specified is not able to be certified	Operation Failed	Permission Denied
The Certificate Request does not contain a signed certificate request of the specified Certificate Request Type	Operation Failed	Invalid Field
The particular Application Namespace is not supported, and Application Data cannot be generated if it was omitted from the client request	Operation Failed	Application Namespace Not Supported
Object is archived	Operation Failed	Object Archived

Table 334: Certify Errors

11.9 Re-certify

Error Definition	Result Status	Result Reason
No object with the specified Unique Identifier exists	Operation Failed	Item Not Found
Object specified is not able to be certified	Operation Failed	Permission Denied
The Certificate Request does not contain a signed certificate request of the specified Certificate Request Type	Operation Failed	Invalid Field
Offset field is not permitted to be specified at the same time as any of the Activation Date or Deactivation Date attributes	Operation Failed	Invalid Message
The particular Application Namespace is not supported, and Application Data cannot be generated if it was omitted from the client request	Operation Failed	Application Namespace Not Supported
Object is archived	Operation Failed	Object Archived

Table 335: Re-certify Errors

11.10 Locate

Error Definition	Result Status	Result Reason
Non-existing attributes, attributes that the server does not understand or templates that do not exist are given in the request	Operation Failed	Invalid Field

Table 336: Locate Errors

11.11 Check

Error Definition	Result Status	Result Reason
Object does not exist	Operation Failed	Item Not Found
Object is archived	Operation Failed	Object Archived
Check cannot be performed on this object	Operation Failed	Illegal Operation
The client is not allowed to use the object according to the specified attributes	Operation Failed	Permission Denied

Table 337: Check Errors

11.12 Get

Error Definition	Result Status	Result Reason
Object does not exist	Operation Failed	Item Not Found
Wrapping key does not exist	Operation Failed	Item Not Found
Object with Encryption Key Information exists, but it is not a key	Operation Failed	Illegal Operation
Object with Encryption Key Information exists, but it is not able to be used for wrapping	Operation Failed	Permission Denied
Object with MAC/Signature Key Information exists, but it is not a key	Operation Failed	Illegal Operation
Object with MAC/Signature Key Information exists, but it is not able to be used for MACing/signing	Operation Failed	Permission Denied
Object exists but cannot be provided in the desired Key Format Type and/or Key Compression Type	Operation Failed	Key Format Type and/or Key Compression Type Not Supported
Object exists and is not a Template, but the server only has attributes for this object	Operation Failed	Illegal Operation
Cryptographic Parameters associated with the object do not exist or do not match those provided in the Encryption Key Information and/or Signature Key Information	Operation Failed	Item Not Found
Object is archived	Operation Failed	Object Archived
Object exists but cannot be provided in the desired Encoding Option	Operation Failed	Encoding Option Error
Encoding Option not permitted when Key Wrapping Specification contains attribute names	Operation Failed	Encoding Option Error
Key Wrap Type is not supported by the server.	Operation Failed	Not Supported.
Object is Sensitive	Operation Failed	Sensitive
Object is not Extractable	Operation Failed	Not Extractble

Table 338: Get Errors

11.13 Get Attributes

Error Definition	Result Status	Result Reason
No object with the specified Unique Identifier exists	Operation Failed	Item Not Found
The same Attribute Name is present more than once	Operation Failed	Invalid Message
Object is archived	Operation Failed	Object Archived

Table 339: Get Attributes Errors

11.14 Get Attribute List

Error Definition	Result Status	Result Reason
No object with the specified Unique Identifier exists	Operation Failed	Item Not Found
Object is archived	Operation Failed	Object Archived

Table 340: Get Attribute List Errors

11.15 Add Attribute

Error Definition	Result Status	Result Reason
No object with the specified Unique Identifier exists	Operation Failed	Item Not Found
Attempt to add a read-only attribute	Operation Failed	Permission Denied
Attempt to add an attribute that is not supported for this object	Operation Failed	Permission Denied
The specified attribute already exists	Operation Failed	Illegal Operation
New attribute contains Attribute Index	Operation Failed	Invalid Field
Trying to add a Name attribute with the same value that another object already has	Operation Failed	Illegal Operation
Trying to add a new instance to an attribute with multiple instances but the server limit on instances has been reached	Operation Failed	Index Out of Bounds
The particular Application Namespace is not supported, and Application Data cannot be generated if it was omitted from the client request	Operation Failed	Application Namespace Not Supported
Object is archived	Operation Failed	Object Archived

Table 341: Add Attribute Errors

11.16 Modify Attribute

Error Definition	Result Status	Result Reason
No object with the specified Unique Identifier exists	Operation Failed	Item Not Found
A specified attribute does not exist (i.e., it needs to first be added)	Operation Failed	Invalid Field
No matching attribute instance exists	Operation Failed	Item Not Found
The specified attribute is read-only	Operation Failed	Permission Denied
Trying to set the Name attribute value to a value already used by another object	Operation Failed	Illegal Operation
The particular Application Namespace is not supported, and Application Data cannot be generated if it was omitted from the client request	Operation Failed	Application Namespace Not Supported
Object is archived	Operation Failed	Object Archived

Table 342: Modify Attribute Errors

11.17 Delete Attribute

Error Definition	Result Status	Result Reason
No object with the specified Unique Identifier exists	Operation Failed	Item Not Found
Attempt to delete a read- only/REQUIRED attribute	Operation Failed	Permission Denied
No matching attribute instance exists	Operation Failed	Item Not Found
No attribute with the specified name exists	Operation Failed	Item Not Found
Object is archived	Operation Failed	Object Archived

Table 343: Delete Attribute Errors

11.18 Obtain Lease

Error Definition	Result Status	Result Reason
No object with the specified Unique Identifier exists	Operation Failed	Item Not Found
The server determines that a new lease is not permitted to be issued for the specified cryptographic object	Operation Failed	Permission Denied
Object is archived	Operation Failed	Object Archived

Table 344: Obtain Lease Errors

11.19 Get Usage Allocation

Error Definition	Result Status	Result Reason
No object with the specified Unique Identifier exists	Operation Failed	Item Not Found
Object has no Usage Limits attribute, or the object is not able to be used for applying cryptographic protection	Operation Failed	Illegal Operation
No Usage Limits Count is specified	Operation Failed	Invalid Message
Object is archived	Operation Failed	Object Archived
The server was not able to grant the requested amount of usage allocation	Operation Failed	Permission Denied

Table 345: Get Usage Allocation Errors

11.20 Activate

Error Definition	Result Status	Result Reason
No object with the specified Unique Identifier exists	Operation Failed	Item Not Found
Unique Identifier specifies a template or other object that is not able to be activated	Operation Failed	Illegal Operation
Object is not in Pre-Active state	Operation Failed	Permission Denied
Object is archived	Operation Failed	Object Archived

Table 346: Activate Errors

11.21 Revoke

Error Definition	Result Status	Result Reason
No object with the specified Unique Identifier exists	Operation Failed	Item Not Found
Revocation Reason is not recognized	Operation Failed	Invalid Field
Unique Identifier specifies a template or other object that is not able to be revoked	Operation Failed	Illegal Operation
Object is archived	Operation Failed	Object Archived

Table 347: Revoke Errors

11.22 Destroy

Error Definition	Result Status	Result Reason
No object with the specified Unique Identifier exists	Operation Failed	Item Not Found
Object exists, but has already been destroyed	Operation Failed	Permission Denied
Object is not in Pre-Active, Deactivated or Compromised state	Operation Failed	Permission Denied
Object is archived	Operation Failed	Object Archived

Table 348: Destroy Errors

11.23 Archive

Error Definition	Result Status	Result Reason
No object with the specified Unique Identifier exists	Operation Failed	Item Not Found
Object is already archived	Operation Failed	Object Archived

Table 349: Archive Errors

11.24 Recover

Error Definition	Result Status	Result Reason
No object with the specified Unique Identifier exists	Operation Failed	Item Not Found

Table 350: Recover Errors

11.25 Validate

Error Definition	Result Status	Result Reason
The combination of Certificate Objects and Unique Identifiers does not specify a certificate list	Operation Failed	Invalid Message
One or more of the objects is archived	Operation Failed	Object Archived

Table 351: Validate Errors

11.26 Query

N/A

11.27 Discover Versions

N/A

11.28 Cancel

N/A

11.29 Poll

Error Definition	Result Status	Result Reason
No outstanding operation with the specified Asynchronous Correlation Value exists	Operation Failed	Item Not Found

Table 352: Poll Errors

11.30 Encrypt

Error Definition	Result Status	Result Reason
No object with the specified Unique Identifier exists	Operation Failed	Item Not Found
Object specified is not able to be used for encryption	Operation Failed	Permission Denied
Cryptographic error during encryption	Operation Failed	Cryptographic Failure
Object is archived	Operation Failed	Object Archived
The Key Value is not present on the server	Operation Failed	Key Value Not Present
No outstanding operation with the specified Correlation Value exists	Operation Failed	Item Not Found

Table 353: Encrypt Errors

11.31 Decrypt

Error Definition	Result Status	Result Reason
No object with the specified Unique Identifier exists	Operation Failed	Item Not Found
Object specified is not able to be used for decryption	Operation Failed	Permission Denied
Cryptographic error during decryption	Operation Failed	Cryptographic Failure
Object is archived	Operation Failed	Object Archived
The Key Value is not present on the server	Operation Failed	Key Value Not Present
No outstanding operation with the specified Correlation Value exists	Operation Failed	Item Not Found

Table 354: Decrypt Errors

11.32 Sign

Error Definition	Result Status	Result Reason
No object with the specified Unique Identifier exists	Operation Failed	Item Not Found
Object specified is not able to be used for signing	Operation Failed	Permission Denied
Cryptographic error during signing	Operation Failed	Cryptographic Failure
Object is archived	Operation Failed	Object Archived
The Key Value is not present on the server	Operation Failed	Key Value Not Present
No outstanding operation with the specified Correlation Value exists	Operation Failed	Item Not Found

Table 355: Sign Errors

11.33 Signature Verify

Error Definition	Result Status	Result Reason
No object with the specified Unique Identifier exists	Operation Failed	Item Not Found
Object specified is not able to be used for signature verification	Operation Failed	Permission Denied
Cryptographic error during signature verification	Operation Failed	Cryptographic Failure
Object is archived	Operation Failed	Object Archived
The Key Value is not present on the server	Operation Failed	Key Value Not Present
No outstanding operation with the specified Correlation Value exists	Operation Failed	Item Not Found

Table 356: Signature Verify Errors

11.34 MAC

Error Definition	Result Status	Result Reason
No object with the specified Unique Identifier exists	Operation Failed	Item Not Found
Object specified is not able to be used for MACing	Operation Failed	Permission Denied
Cryptographic error during MACing	Operation Failed	Cryptographic Failure
Object is archived	Operation Failed	Object Archived
The Key Value is not present on the server	Operation Failed	Key Value Not Present
No outstanding operation with the specified Correlation Value exists	Operation Failed	Item Not Found

Table 357: MAC Errors

11.35 MAC Verify

Error Definition	Result Status	Result Reason
No object with the specified Unique Identifier exists	Operation Failed	Item Not Found
Object specified is not able to be used for MAC verification	Operation Failed	Permission Denied
Cryptographic error during MAC verification	Operation Failed	Cryptographic Failure
Object is archived	Operation Failed	Object Archived
The Key Value is not present on the server	Operation Failed	Key Value Not Present
No outstanding operation with the specified Correlation Value exists	Operation Failed	Item Not Found

Table 358: MAC Verify Errors

11.36 RNG Retrieve

Error Definition	Result Status	Result Reason
Cryptographic error during RNG Retrieve	Operation Failed	Cryptographic Failure

Table 359: RNG Retrieve Errors

11.37 RNG Seed

Error Definition	Result Status	Result Reason
Cryptographic error during RNG Seed	Operation Failed	Cryptographic Failure

Table 360: RNG Seed Errors

11.38 HASH

Error Definition	Result Status	Result Reason
Cryptographic error during HASH	Operation Failed	Cryptographic Failure
No outstanding operation with the specified Correlation Value exists	Operation Failed	Item Not Found

Table 361: HASH Errors

11.39 Create Split Key

Error Definition	Result Status	Result Reason
Object Type is not recognized	Operation Failed	Invalid Field
Templates that do not exist are given in request	Operation Failed	Item Not Found
Incorrect attribute value(s) specified	Operation Failed	Invalid Field
Error creating cryptographic object	Operation Failed	Cryptographic Failure
Trying to set more instances than the server supports of an attribute that MAY have multiple instances	Operation Failed	Index Out of Bounds
Trying to create a new object with the same Name attribute value as an existing object	Operation Failed	Invalid Field
The particular Application Namespace is not supported, and Application Data cannot be generated if it was omitted from the client request	Operation Failed	Application Namespace Not Supported
Template object is archived	Operation Failed	Object Archived
Split Key Method not supported	Operation Failed	Invalid Field
No object with the specified Unique Identifier exists	Operation Failed	Item Not Found

Table 362: Create Split Key Errors

11.40 Join Split Key

Error Definition	Result Status	Result Reason
Object Type is not recognized	Operation Failed	Invalid Field
Templates that do not exist are given in request	Operation Failed	Item Not Found
Incorrect attribute value(s) specified	Operation Failed	Invalid Field
Error creating cryptographic object	Operation Failed	Cryptographic Failure
Trying to set more instances than the server supports of an attribute that MAY have multiple instances	Operation Failed	Index Out of Bounds
Trying to create a new object with the same Name attribute value as an existing object	Operation Failed	Invalid Field
The particular Application Namespace is not supported, and Application Data cannot be generated if it was omitted from the client request	Operation Failed	Application Namespace Not Supported
Template object is archived	Operation Failed	Object Archived
Number of Unique Identifiers given in request is less than Split Key Threshold	Operation Failed	Cryptographic Failure?
Split Key Method not supported	Operation Failed	Invalid Field
No object with the specified Unique Identifier exists	Operation Failed	Item Not Found
One or more of the objects is archived	Operation Failed	Object Archived

Table 363: Join Split Key Errors

11.41 Export

Error Definition	Action	Result Reason
Object does not exist	Operation Failed	Item Not Found
Wrapping key does not exist	Operation Failed	Item Not Found
Object with Encryption Key Information exists, but it is not a key		Illegal Operation
Object with Encryption Key Information exists, but it is not able to be used for wrapping	Operation Failed	Permission Denied
Object with MAC/Signature Key Information exists, but it is not a key	Operation Failed	Illegal Operation
Object with MAC/Signature Key Information exists, but it is not able to be used for MACing/signing	Operation Failed	Permission Denied
Object exists but cannot be provided in the desired Key Format Type and/or Key Compression Type	Operation Failed	Key Format Type and/or Key Compression Type Not Supported
Cryptographic Parameters associated with the object do not exist or do not match those provided in the Encryption Key Information and/or Signature Key Information	Operation Failed	Item Not Found
Object exists but cannot be provided in the desired Encoding Option	Operation Failed	Encoding Option Error
Encoding Option not permitted when Key Wrapping Specification contains attribute names	Operation Failed	Encoding Option Error
Key Wrap Type is not supported by the server	Operation Failed	Not Supported

Table 364: Export Errors

11.42 Import

Error Definition	Result Status	Result Reason
Unique identifier already exists on the server and Replace Existing is false or not specified.	Operation Failed	Object Already Exists
Object Type is not recognized	Operation Failed	Invalid Field
Object Type does not match type of cryptographic object provided	Operation Failed	Invalid Field
Incorrect attribute value(s) specified	Operation Failed	Invalid Field
Trying to register a new object with the same Name attribute value as an existing object	Operation Failed	Invalid Field
Trying to set more instances than the server supports of an attribute that MAY have multiple instances	Operation Failed	Index Out of Bounds
The particular Application Namespace is not supported, and Application Data cannot be generated if it was omitted from the client request	Operation Failed	Application Namespace Not Supported
Encoding Option not permitted when Key Wrapping Specification contains attribute names	Operation Failed	Encoding Option Error
Field is not supported by server	Operation Failed	Invalid Field

Table 365: Import Errors

11.43 Batch Items

These errors MAY occur when a protocol message with one or more batch items is processed by the server. If a message with one or more batch items was parsed correctly, then the response message SHOULD include response(s) to the batch item(s) in the request according to the table below.

Error Definition	Action	Result Reason
Processing of batch item fails with Batch Error Continuation Option set to Stop	Batch item fails and Result Status is set to Operation Failed. Responses to batch items that have already been processed are returned normally. Responses to batch items that have not been processed are not returned.	See tables above, referring to the operation being performed in the batch item that failed
Processing of batch item fails with Batch Error Continuation Option set to Continue	Batch item fails and Result Status is set to Operation Failed. Responses to other batch items are returned normally.	See tables above, referring to the operation being performed in the batch item that failed
Processing of batch item fails with Batch Error Continuation Option set to Undo	Batch item fails and Result Status is set to Operation Failed. Batch items that had been processed have been undone and their responses are returned with Undone result status.	See tables above, referring to the operation being performed in the batch item that failed

Table 366: Batch Items Errors

12KMIP Server and Client Implementation Conformance

12.1 KMIP Server Implementation Conformance

An implementation is a conforming KMIP Server if the implementation meets the conditions specified in one or more server profiles specified in **[KMIP-Prof]**.

A KMIP server implementation SHALL be a conforming KMIP Server.

If a KMIP server implementation claims support for a particular server profile, then the implementation SHALL conform to all normative statements within the clauses specified for that profile and for any subclauses to each of those clauses.

12.2 KMIP Client Implementation Conformance

An implementation is a conforming KMIP Client if the implementation meets the conditions specified in one or more client profiles specified in **[KMIP-Prof]**.

A KMIP client implementation SHALL be a conforming KMIP Client.

If a KMIP client implementation claims support for a particular client profile, then the implementation SHALL conform to all normative statements within the clauses specified for that profile and for any subclauses to each of those clauses.

Appendix A. Acknowledgments

The following individuals have participated in the creation of this specification and are gratefully acknowledged:

Participants:

Anthony Berglas, Cryptsoft Justin Corlett, Cryptsoft Tony Cox, Cryptsoft Tim Hudson, Cryptsoft Bruce Rich, Cryptsoft Greg Scott, Cryptsoft Magda Zdunkiewicz, Cryptsoft Judith Furlong, Dell Michael Phillips, Dell Lina Baquero, Fornetix Jeff Bartell, Fornetix Stephen Edwards, Fornetix Gary Gardner, Fornetix Heather Stevens, Fornetix Gerald Stueve, Fornetix Charles White, Fornetix Alex Downey, Futurex Hannah Lee, Hancom Secure, Inc. Indra Fitzgerald, Hewlett Packard Enterprise (HPE) Christopher Hillier, Hewlett Packard Enterprise (HPE) Matt Suh, Hewlett Packard Enterprise (HPE) Nathan Turajski, Hewlett Packard Enterprise (HPE) Steve Wierenga, Hewlett Packard Enterprise (HPE) Rinkesh Bansal, IBM Mathias Bjorkgvist, IBM Kevin Driver, IBM Prashant Mestri, IBM Krishna Yellepeddy, IBM Andre Bereza, KRYPTUS Tim Chevalier, NetApp Hai-May Chao, Oracle Valerie Fenwick, Oracle Susan Gleeson, Oracle Hal Lockhart, Oracle Saikat Saha, Oracle Radhika Siravara, Oracle Mark Joseph, P6R, Inc Jim Susoy, P6R, Inc John Leiseboer, QuintessenceLabs Pty Ltd. David Featherstone, SafeNet, Inc. Joseph Brand, Semper Fortis Solutions Chris Skiscim, Semper Fortis Solutions Kathy Kriese, Symantec Corp. Robert Lockhart, Thales e-Security Steve He, Vormetric, Inc. Peter Tsai, Vormetric, Inc. Joshua Zhu, Vormetric, Inc.

Appendix B. Attribute Cross-Reference

The following table of Attribute names indicates the Managed Object(s) for which each attribute applies. This table is not normative.

Attribute Name		Managed Object							
	Certificate	Symmetric Key	Public Key	Private Key	Split Key	Template	Secret Data	Opaque Object	PGP Key
Unique Identifier	x	х	х	x	х	x	х	х	x
Name	х	х	х	х	х	х	х	х	x
Object Type	х	х	х	х	х	х	х	х	x
Cryptographic Algorithm	x	х	х	х	х	х			х
Cryptographic Domain Parameters			х	x		x			
Cryptographic Length	x	х	х	х	х	х			х
Cryptographic Parameters	x	х	х	х	х	х			х
Certificate Type	x								х
Certificate Identifier	x								x
Certificate Issuer	х								x
Certificate Length	x								х
Certificate Subject	x								x
Digital Signature Algorithm	x								x
Digest	x	х	х	х	х		х		х
Operation Policy Name	x	х	х	х	х	х	х	х	х
Cryptographic Usage Mask	x	х	х	x	х	x	x		x
Lease Time	x	х	x	x	х		x	х	x
Usage Limits		х	х	х	х	х			
State	x	х	х	х	х		х		х
Initial Date	x	х	x	x	х	x	x	х	x
Activation Date	х	х	х	x	х	x	х		x
Process Start Date		х			х	х			
Protect Stop Date		x			x	x			
Deactivation Date	x	х	х	x	х	x	х	х	x
Destroy Date	x	х	х	х	х		х	х	x
Compromise Occurrence Date	x	х	х	х	х		х	х	x

Attribute Name		Managed Object							
	Certificate	Symmetric Key	Public Key	Private Key	Split Key	Template	Secret Data	Opaque Object	PGP Key
Compromise Date	x	х	х	x	x		x	х	х
Revocation Reason	x	х	х	х	х		х	х	x
Archive Date	x	х	х	x	x	х	x	х	х
Object Group	x	х	х	x	x	х	x	х	x
Fresh	x	х	х	x	x				x
Link	х	х	х	x	x		x		x
Application Specific Information	х	х	х	x	x	х	x	х	x
Contact Information	х	х	х	x	x	х	x	х	x
Last Change Date	х	х	х	x	x	х	x	х	x
Custom Attribute	х	х	х	x	x	х	x	х	x
Alternative Name	х	х	х	x	x	х	x	х	x
Key Value Present		х		х	х		х		
Key Value Location		х		x	x		x		
Original Creation Date	х	х	х	x	х	х	x	х	x

Table 367: Attribute Cross-reference

Appendix C. Tag Cross-Reference

This table is not normative.

Object	Defined	Туре	Notes
Activation Date	3.24	Date-Time	
Application Data	3.36	Text String	
Application Namespace	3.36	Text String	
Application Specific Information	3.36	Structure	
Archive Date	3.32	Date-Time	
Asynchronous Correlation Value	6.8	Byte String	
Asynchronous Indicator	6.7	Boolean	
Attribute	2.1.1	Structure	
Attribute Index	2.1.1	Integer	
Attribute Name	2.1.1	Text String	
Attribute Value	2.1.1	*	type varies
Authentication	6.6	Structure	
Batch Count	6.14	Integer	
Batch Error Continuation Option	6.13, 9.1.3.2.30	Enumeration	
Batch Item	6.15	Structure	
Batch Order Option	6.12	Boolean	
Block Cipher Mode	3.6, 9.1.3.2.14	Enumeration	
Cancellation Result	4.27, 9.1.3.2.25	Enumeration	
Certificate	2.2.1	Structure	
Certificate Identifier	3.13	Structure	deprecated as of version 1.1
Certificate Issuer	3.13	Structure	deprecated as of version 1.1
Certificate Issuer Alternative Name	3.15	Text String	deprecated as of version 1.1
Certificate Issuer Distinguished Name	3.15	Text String	deprecated as of version 1.1
Certificate Length	3.9	Integer	
Certificate Request	4.7, 4.8	Byte String	
Certificate Request Type	4.7, 4.8, 9.1.3.2.22	Enumeration	
Certificate Serial Number	3.9	Byte String	
Certificate Subject	3.14	Structure	deprecated as of version 1.1
Certificate Subject Alternative Name	3.14	Text String	deprecated as of version 1.1
Certificate Subject Distinguished Name	3.14	Text String	deprecated as of version 1.1

Object	Defined	Туре	Notes
Certificate Type	2.2.1, 3.8 , 9.1.3.2.6	Enumeration	
Certificate Value	2.2.1	Byte String	
Common Template-Attribute	2.1.8	Structure	
Compromise Occurrence Date	3.29	Date-Time	
Compromise Date	3.30	Date-Time	
Contact Information	3.37	Text String	
Credential	2.1.2	Structure	
Credential Type	2.1.2, 9.1.3.2.1	Enumeration	
Credential Value	2.1.2	*	type varies
Criticality Indicator	6.16	Boolean	
CRT Coefficient	2.1.7	Big Integer	
Cryptographic Algorithm	3.4, 9.1.3.2.13	Enumeration	
Cryptographic Length	3.5	Integer	
Cryptographic Parameters	3.6	Structure	
Cryptographic Usage Mask	3.19, 9.1.3.3.1	Integer	Bit mask
Custom Attribute	3.39	*	type varies
D	2.1.7	Big Integer	
Deactivation Date	3.27	Date-Time	
Derivation Data	4.6	Byte String	
Derivation Method	4.6, 9.1.3.2.21	Enumeration	
Derivation Parameters	4.6	Structure	
Destroy Date	3.28	Date-Time	
Device Identifier	2.1.2	Text String	
Device Serial Number	2.1.2	Text String	
Digest	3.17	Structure	
Digest Value	3.17	Byte String	
Digital Signature Algorithm	3.16	Enumeration	
Encoding Option	2.1.5, 2.1.6, 9.1.3.2.32	Enumeration	
Encryption Key Information	2.1.5	Structure	
Extension Information	2.1.9	Structure	
Extension Name	2.1.9	Text String	
Extension Tag	2.1.9	Integer	
Extension Type	2.1.9	Integer	
Extensions	9.1.3		
Fresh	3.34	Boolean	
G	2.1.7	Big Integer	
Hashing Algorithm	3.6, 3.17, 9.1.3.2.16	Enumeration	
Initial Date	3.23	Date-Time	

Object	Defined	Туре	Notes
Initialization Vector	4.6	Byte String	
Issuer	3.13	Text String	deprecated as of version 1.1
Issuer Alternative Name	3.12	Byte String	
Issuer Distinguished Name	3.12	Byte String	
Iteration Count	4.6	Integer	
IV/Counter/Nonce	2.1.5	Byte String	
J	2.1.7	Big Integer	
Кеу	2.1.7	Byte String	
Key Block	2.1.3	Structure	
Key Compression Type	9.1.3.2.2	Enumeration	
Key Format Type	2.1.4, 9.1.3.2.3	Enumeration	
Key Material	2.1.4, 2.1.7	Byte String / Structure	
Key Part Identifier	2.2.5	Integer	
Key Role Type	3.6, 9.1.3.2.17	Enumeration	
Key Value	2.1.4	Byte String / Structure	
Key Wrapping Data	2.1.5	Structure	
Key Wrapping Specification	2.1.6	Structure	
Last Change Date	3.38	Date-Time	
Lease Time	3.20	Interval	
Link	3.35	Structure	
Link Type	3.35, 9.1.3.2.20	Enumeration	
Linked Object Identifier	3.35	Text String	
MAC/Signature	2.1.5	Byte String	
MAC/Signature Key Information	2.1.5	Text String	
Machine Identifier	2.1.2	Text String	
Maximum Items	4.9	Integer	
Maximum Response Size	6.3	Integer	
Media Identifier	2.1.2	Text String	
Message Extension	6.16	Structure	
Modulus	2.1.7	Big Integer	
Name	3.2	Structure	
Name Type	3.2, 9.1.3.2.11	Enumeration	
Name Value	3.2	Text String	
Network Identifier	2.1.2	Text String	
Object Group	3.33	Text String	
Object Group Member	4.9	Enumeration	
Object Type	3.3, 9.1.3.2.12	Enumeration	

Object	Defined	Туре	Notes
Offset	4.4, 4.8	Interval	
Opaque Data Type	2.2.8, 9.1.3.2.10	Enumeration	
Opaque Data Value	2.2.8	Byte String	
Opaque Object	2.2.8	Structure	
Operation	6.2, 9.1.3.2.27	Enumeration	
Operation Policy Name	3.18	Text String	
Р	2.1.7	Big Integer	
Password	2.1.2	Text String	
Padding Method	3.6, 9.1.3.2.15	Enumeration	
Prime Exponent P	2.1.7	Big Integer	
Prime Exponent Q	2.1.7	Big Integer	
Prime Field Size	2.2.5	Big Integer	
Private Exponent	2.1.7	Big Integer	
Private Key	2.2.4	Structure	
Private Key Template-Attribute	2.1.8	Structure	
Private Key Unique Identifier	4.2	Text String	
Process Start Date	3.25	Date-Time	
Protect Stop Date	3.26	Date-Time	
Protocol Version	6.1	Structure	
Protocol Version Major	6.1	Integer	
Protocol Version Minor	6.1	Integer	
Public Exponent	2.1.7	Big Integer	
Public Key	2.2.3	Structure	
Public Key Template-Attribute	2.1.8	Structure	
Public Key Unique Identifier	4.2	Text String	
Put Function	5.2, 9.1.3.2.26	Enumeration	
Q	2.1.7	Big Integer	
Q String	2.1.7	Byte String	
Qlength	3.7	Integer	
Query Function	4.25, 9.1.3.2.24	Enumeration	
Recommended Curve	2.1.7, 3.7, 9.1.3.2.5	Enumeration	
Replaced Unique Identifier	5.2	Text String	
Request Header	7.2	Structure	
Request Message	7.1	Structure	
Request Payload	4, 5, 7.2	Structure	
Response Header	7.2	Structure	
Response Message	7.1	Structure	
Response Payload	4, 7.2	Structure	

Object	Defined	Туре	Notes
Result Message	6.11	Text String	
Result Reason	6.10, 9.1.3.2.29	Enumeration	
Result Status	6.9, 9.1.3.2.28	Enumeration	
Revocation Message	3.31	Text String	
Revocation Reason	3.31	Structure	
Revocation Reason Code	3.31, 9.1.3.2.19	Enumeration	
Salt	4.6	Byte String	
Secret Data	2.2.7	Structure	
Secret Data Type	2.2.7, 9.1.3.2.9	Enumeration	
Serial Number	3.13	Text String	deprecated as of version 1.1
Server Information	4.25	Structure	contents vendor- specific
Split Key	2.2.5	Structure	
Split Key Method	2.2.5, 9.1.3.2.8	Enumeration	
Split Key Parts	2.2.5	Integer	
Split Key Threshold	2.2.5	Integer	
State	3.22, 9.1.3.2.18	Enumeration	
Storage Status Mask	4.9, 9.1.3.3.2	Integer	Bit mask
Subject Alternative Name	3.11	Byte String	
Subject Distinguished Name	3.11	Byte String	
Symmetric Key	2.2.2	Structure	
Template	2.2.6	Structure	
Template-Attribute	2.1.8	Structure	
Time Stamp	6.5	Date-Time	
Transparent*	2.1.7	Structure	
Unique Identifier	3.1	Text String	
Unique Batch Item ID	6.4	Byte String	
Username	2.1.2	Text String	
Usage Limits	3.21	Structure	
Usage Limits Count	3.21	Long Integer	
Usage Limits Total	3.21	Long Integer	
Usage Limits Unit	3.21	Enumeration	
Validity Date	4.24	Date-Time	
Validity Indicator	4.24, 9.1.3.2.23	Enumeration	
Vendor Extension	6.16	Structure	contents vendor- specific
Vendor Identification	4.25, 6.16	Text String	
Wrapping Method	2.1.5, 9.1.3.2.4	Enumeration	
X	2.1.7	Big Integer	

Object	Defined	Туре	Notes
X.509 Certificate Identifier	3.9	Structure	
X.509 Certificate Issuer	3.12	Structure	
X.509 Certificate Subject	3.11	Structure	
Υ	2.1.7	Big Integer	

Table 368: Tag Cross-reference

Appendix D. Operations and Object Cross-Reference

The following table indicates the types of Managed Object(s) that each Operation accepts as input or provides as output. This table is not normative.

Operation	Managed Objects								
	Certificate	Symmetric Key	Public Key	Private Key	Split Key	Template	Secret Data	Opaque Object	PGP Key
Create	N/A	Y	N/A	N/A	N/A	Y	N/A	N/A	N/A
Create Key Pair	N/A	N/A	Y	Y	N/A	Y	N/A	N/A	N/A
Register	Y	Y	Y	Y	Y	Y	Y	Y	Y
Re-key	N/A	Y	N/A	N/A	N/A	Y	N/A	N/A	N/A
Re-key Key Pair	N/A	N/A	Y	Y	N/A	Y	N/A	N/A	N/A
Derive Key	N/A	Y	N/A	N/A	N/A	Y	Y	N/A	N/A
Certify	Y	N/A	Y	N/A	N/A	Y	N/A	N/A	Y
Re-certify	Y	N/A	N/A	N/A	N/A	Y	N/A	N/A	Y
Locate	Y	Y	Y	Y	Y	Y	Y	Y	Y
Check	Y	Y	Y	Y	Y	N/A	Y	Y	Y
Get	Y	Y	Y	Y	Y	Y	Y	Y	Y
Get Attributes	Y	Y	Y	Y	Y	Y	Y	Y	Y
Get Attribute List	Y	Y	Y	Y	Y	Y	Y	Y	Y
Add Attribute	Y	Y	Y	Y	Y	Y	Y	Y	Y
Modify Attribute	Y	Y	Y	Y	Y	Y	Y	Y	Y
Delete Attribute	Y	Y	Y	Y	Y	Y	Y	Y	Y
Obtain Lease	Y	Y	Y	Y	Y	N/A	Y	N/A	Y
Get Usage Allocation	N/A	Y	Y	Y	N/A	N/A	N/A	N/A	N/A
Activate	Y	Y	Y	Y	Y	N/A	Y	N/A	Y
Revoke	Y	Y	N/A	Y	Y	N/A	Y	Y	Y
Destroy	Y	Y	Y	Y	Y	Y	Y	Y	Y
Archive	Y	Y	Y	Y	Y	Y	Y	Y	Y
Recover	Y	Y	Y	Y	Y	Y	Y	Y	Y
Validate	Y	N/A	N/A	N/A	N/A	N/A	N/A	N/A	Y
Query	N/A	N/A	N/A	N/A	N/A	N/A	N/A	N/A	N/A
Cancel	N/A	N/A	N/A	N/A	N/A	N/A	N/A	N/A	N/A

Operation		Managed Objects							
	Certificate	Symmetric Key	Public Key	Private Key	Split Key	Template	Secret Data	Opaque Object	PGP Key
Poll	N/A	N/A	N/A	N/A	N/A	N/A	N/A	N/A	N/A
Notify	N/A	N/A	N/A	N/A	N/A	N/A	N/A	N/A	N/A
Put	Y	Y	Y	Y	Y	Y	Y	Y	Y
Discover Versions	N/A	N/A	N/A	N/A	N/A	N/A	N/A	N/A	N/A

Table 369: Operation and Object Cross-reference

Appendix E. Acronyms

The following abbreviations and acronyms are used in this document:

ltem	Description
3DES	Triple Data Encryption Standard specified in ANSI X9.52
AES	Advanced Encryption Standard specified in [FIPS197]FIPS 197
ASN.1	Abstract Syntax Notation One specified in ITU-T X.680
BDK	Base Derivation Key specified in ANSI X9 TR-31
CA	Certification Authority
CBC	Cipher Block Chaining
CCM	Counter with CBC-MAC specified in [SP800-38C]
CFB	Cipher Feedback specified in [SP800-38A]
CMAC	Cipher-based MAC specified in [SP800-38B]
CMC	Certificate Management Messages over CMS specified in [RFC5272]
CMP	Certificate Management Protocol specified in [RFC4210]
CPU	Central Processing Unit
CRL	Certificate Revocation List specified in [RFC5280]
CRMF	Certificate Request Message Format specified in [RFC4211]
CRT	Chinese Remainder Theorem
CTR	Counter specified in [SP800-38A]
CVK	Card Verification Key specified in ANSI X9 TR-31
DEK	Data Encryption Key
DER	Distinguished Encoding Rules specified in ITU-T X.690
DES	Data Encryption Standard specified in FIPS 46-3
DH	Diffie-Hellman specified in ANSI X9.42
DNS	Domain Name Server
DSA	Digital Signature Algorithm specified in FIPS 186-3
DSKPP	Dynamic Symmetric Key Provisioning Protocol
ECB	Electronic Code Book
ECDH	Elliptic Curve Diffie-Hellman specified in [X9.63][SP800-56A]
ECDSA	Elliptic Curve Digital Signature Algorithm specified in [X9.62]
ECMQV	Elliptic Curve Menezes Qu Vanstone specified in [X9.63][SP800-56A]
FFC	Finite Field Cryptography
FIPS	Federal Information Processing Standard
GCM	Galois/Counter Mode specified in [SP800-38D]
GF	Galois field (or finite field)
HMAC	Keyed-Hash Message Authentication Code specified in [FIPS198-1][RFC2104]
HTTP	Hyper Text Transfer Protocol
HTTP(S)	Hyper Text Transfer Protocol (Secure socket)
IEEE	Institute of Electrical and Electronics Engineers
IETF	Internet Engineering Task Force
IP	Internet Protocol
IPsec	Internet Protocol Security
IV	Initialization Vector

ltem	Description
KEK	Key Encryption Key
KMIP	Key Management Interoperability Protocol
MAC	Message Authentication Code
MKAC	EMV/chip card Master Key: Application Cryptograms specified in ANSI X9 TR-31
MKCP	EMV/chip card Master Key: Card Personalization specified in ANSI X9 TR-31
MKDAC	EMV/chip card Master Key: Data Authentication Code specified in ANSI X9 TR-31
MKDN	EMV/chip card Master Key: Dynamic Numbers specified in ANSI X9 TR-31
МКОТН	EMV/chip card Master Key: Other specified in ANSI X9 TR-31
MKSMC	EMV/chip card Master Key: Secure Messaging for Confidentiality specified in X9 TR-31
MKSMI	EMV/chip card Master Key: Secure Messaging for Integrity specified in ANSI X9 TR-31
MD2	Message Digest 2 Algorithm specified in [RFC1319]
MD4	Message Digest 4 Algorithm specified in [RFC1320]
MD5	Message Digest 5 Algorithm specified in [RFC1321]
NIST	National Institute of Standards and Technology
OAEP	Optimal Asymmetric Encryption Padding specified in [PKCS#1]
OFB	Output Feedback specified in [SP800-38A]
PBKDF2	Password-Based Key Derivation Function 2 specified in [RFC2898]
PCBC	Propagating Cipher Block Chaining
PEM	Privacy Enhanced Mail specified in [RFC1421]
PGP	OpenPGP specified in [RFC4880]
PKCS	Public-Key Cryptography Standards
PKCS#1	RSA Cryptography Specification Version 2.1 specified in [RFC3447]
PKCS#5	Password-Based Cryptography Specification Version 2 specified in [RFC2898]
PKCS#8	Private-Key Information Syntax Specification Version 1.2 specified in [RFC5208] [RFC5958]
PKCS#10	Certification Request Syntax Specification Version 1.7 specified in [RFC2986]
PKCS#11	Cryptographic Token Interface Standard
PKCS#12	Personal Information Exchange Syntax
POSIX	Portable Operating System Interface
RFC	Request for Comments documents of IETF
RSA	Rivest, Shamir, Adelman (an algorithm)
RNG	Random Number Generator
SCEP	Simple Certificate Enrollment Protocol
SCVP	Server-based Certificate Validation Protocol
SHA	Secure Hash Algorithm specified in FIPS 180-2
SP	Special Publication
SSL/TLS	Secure Sockets Layer/Transport Layer Security
S/MIME	Secure/Multipurpose Internet Mail Extensions
TDEA	see 3DES
ТСР	Transport Control Protocol

Item	Description
TTLV	Tag, Type, Length, Value
URI	Uniform Resource Identifier
UTC	Coordinated Universal Time
UTF-8	Universal Transformation Format 8-bit specified in [RFC3629]
XKMS	XML Key Management Specification
XML	Extensible Markup Language
XTS	XEX Tweakable Block Cipher with Ciphertext Stealing specified in [SP800-38E]
X.509	Public Key Certificate specified in [RFC5280]
ZPK	PIN Block Encryption Key specified in ANSI X9 TR-31

Appendix F. List of Figures and Tables

Figure 1: Cryptographic Object States and Transitions	63
Table 1: Terminology	14
Table 2: Attribute Object Structure	19
Table 3: Credential Object Structure	20
Table 4: Credential Value Structure for the Username and Password Credential	20
Table 5: Credential Value Structure for the Device Credential	20
Table 6: Credential Value Structure for the Attestation Credential	21
Table 7: Key Block Object Structure	22
Table 8: Key Value Object Structure	23
Table 9: Key Wrapping Data Object Structure	24
Table 10: Encryption Key Information Object Structure	24
Table 11: MAC/Signature Key Information Object Structure	25
Table 12: Key Wrapping Specification Object Structure	26
Table 13: Parameter mapping	27
Table 14: Key Material Object Structure for Transparent Symmetric Keys	27
Table 15: Key Material Object Structure for Transparent DSA Private Keys	28
Table 16: Key Material Object Structure for Transparent DSA Public Keys	28
Table 17: Key Material Object Structure for Transparent RSA Private Keys	28
Table 18: Key Material Object Structure for Transparent RSA Public Keys	29
Table 19: Key Material Object Structure for Transparent DH Private Keys	29
Table 20: Key Material Object Structure for Transparent DH Public Keys	29
Table 21: Key Material Object Structure for Transparent ECDSA Private Keys	30
Table 22: Key Material Object Structure for Transparent ECDSA Public Keys	30
Table 23: Key Material Object Structure for Transparent ECDH Private Keys	30
Table 24: Key Material Object Structure for Transparent ECDH Public Keys	31
Table 25: Key Material Object Structure for Transparent ECMQV Private Keys	31
Table 26: Key Material Object Structure for Transparent ECMQV Public Keys	31
Table 27: Key Material Object Structure for Transparent EC Private Keys	31
Table 28: Key Material Object Structure for Transparent EC Public Keys	32
Table 29: Template-Attribute Object Structure	32
Table 30: Extension Information Structure	32
Table 31: Data Structure	33
Table 32: Data Length Structure	33
Table 33: Signature Data Structure	33
Table 34: MAC Data Structure	33
Table 35: Nonce Structure	33
Table 36: Correlation Value Structure	34
Table 37: Init Indicator Structure	34
Table 38: Final Indicator Structure	34

Table 39: RNG Parameters Structure	35
Table 40: Profile Information Structure	35
Table 41: Validation Information Structure	36
Table 42: Capability Information Structure	37
Table 43 Authenticated Encryption Additional Data	37
Table 44 Authenticated Encryption Tag	37
Table 45: Certificate Object Structure	38
Table 46: Symmetric Key Object Structure	38
Table 47: Public Key Object Structure	38
Table 48: Private Key Object Structure	38
Table 49: Split Key Object Structure	39
Table 50: Template Object Structure	40
Table 51: Secret Data Object Structure	40
Table 52: Opaque Object Structure	40
Table 53: PGP Key Object Structure	41
Table 54: Attribute Rules	43
Table 55: Unique Identifier Attribute	43
Table 56: Unique Identifier Attribute Rules	44
Table 57: Name Attribute Structure	44
Table 58: Name Attribute Rules	44
Table 59: Object Type Attribute	45
Table 60: Object Type Attribute Rules	45
Table 61: Cryptographic Algorithm Attribute	45
Table 62: Cryptographic Algorithm Attribute Rules	45
Table 63: Cryptographic Length Attribute	46
Table 64: Cryptographic Length Attribute Rules	46
Table 65: Cryptographic Parameters Attribute Structure	47
Table 66: Cryptographic Parameters Attribute Rules	48
Table 67: Key Role Types	48
Table 68: Cryptographic Domain Parameters Attribute Structure	49
Table 69: Cryptographic Domain Parameters Attribute Rules	49
Table 70: Certificate Type Attribute	49
Table 71: Certificate Type Attribute Rules	50
Table 72: Certificate Length Attribute	50
Table 73: Certificate Length Attribute Rules	50
Table 74: X.509 Certificate Identifier Attribute Structure	50
Table 75: X.509 Certificate Identifier Attribute Rules	51
Table 76: X.509 Certificate Subject Attribute Structure	51
Table 77: X.509 Certificate Subject Attribute Rules	51
Table 78: X.509 Certificate Issuer Attribute Structure	52
Table 79: X.509 Certificate Issuer Attribute Rules	52
Table 80: Certificate Identifier Attribute Structure	52

Table 81: Certificate Identifier Attribute Rules	53
Table 82: Certificate Subject Attribute Structure	53
Table 83: Certificate Subject Attribute Rules	53
Table 84: Certificate Issuer Attribute Structure	54
Table 85: Certificate Issuer Attribute Rules	54
Table 86: Digital Signature Algorithm Attribute	54
Table 87: Digital Signature Algorithm Attribute Rules	55
Table 88: Digest Attribute Structure	55
Table 89: Digest Attribute Rules	56
Table 90: Operation Policy Name Attribute	56
Table 91: Operation Policy Name Attribute Rules	57
Table 92: Default Operation Policy for Secret Objects	58
Table 93: Default Operation Policy for Certificates and Public Key Objects	59
Table 94: Default Operation Policy for Private Template Objects	59
Table 95: Default Operation Policy for Public Template Objects	60
Table 96: X.509 Key Usage to Cryptographic Usage Mask Mapping	61
Table 97: Cryptographic Usage Mask Attribute	61
Table 98: Cryptographic Usage Mask Attribute Rules	61
Table 99: Lease Time Attribute	62
Table 100: Lease Time Attribute Rules	62
Table 101: Usage Limits Attribute Structure	62
Table 102: Usage Limits Attribute Rules	63
Table 103: State Attribute	64
Table 104: State Attribute Rules	65
Table 105: Initial Date Attribute	65
Table 106: Initial Date Attribute Rules	65
Table 107: Activation Date Attribute	66
Table 108: Activation Date Attribute Rules	66
Table 109: Process Start Date Attribute	66
Table 110: Process Start Date Attribute Rules	67
Table 111: Protect Stop Date Attribute	67
Table 112: Protect Stop Date Attribute Rules	67
Table 113: Deactivation Date Attribute	68
Table 114: Deactivation Date Attribute Rules	68
Table 115: Destroy Date Attribute	68
Table 116: Destroy Date Attribute Rules	69
Table 117: Compromise Occurrence Date Attribute	69
Table 118: Compromise Occurrence Date Attribute Rules	69
Table 119: Compromise Date Attribute	69
Table 120: Compromise Date Attribute Rules	70
Table 121: Revocation Reason Attribute Structure	70
Table 122: Revocation Reason Attribute Rules	70

Table 123: Archive Date Attribute	70
Table 124: Archive Date Attribute Rules	71
Table 125: Object Group Attribute	71
Table 126: Object Group Attribute Rules	71
Table 127: Fresh Attribute	71
Table 128: Fresh Attribute Rules	72
Table 129: Link Attribute Structure	
Table 130: Link Attribute Structure Rules	73
Table 131: Application Specific Information Attribute	73
Table 132: Application Specific Information Attribute Rules	74
Table 133: Contact Information Attribute	74
Table 134: Contact Information Attribute Rules	
Table 135: Last Change Date Attribute	74
Table 136: Last Change Date Attribute Rules	75
Table 137 Custom Attribute	75
Table 138: Custom Attribute Rules	75
Table 139: Alternative Name Attribute Structure	76
Table 140: Alternative Name Attribute Rules	76
Table 141: Key Value Present Attribute	76
Table 142: Key Value Present Attribute Rules	77
Table 143: Key Value Location Attribute	77
Table 144: Key Value Location Attribute Rules	77
Table 145: Original Creation Date Attribute	78
Table 146: Original Creation Date Attribute Rules	78
Table 147: Random Number Generator Attribute	78
Table 148: Random Number Generator Attribute Rules	79
Table 149: PKCS#12 Friendly Name Attribute	79
Table 150: Friendly Name Attribute Rules	79
Table 151: Description Attribute	80
Table 152: Description Attribute Rules	80
Table 153: Comment Attribute	80
Table 154: Comment Rules	80
Table 155: Sensitive Attribute	80
Table 156: Sensitive Attribute Rules	81
Table 157: Always Sensitive Attribute	81
Table 158: Always Sensitive Attribute Rules	81
Table 159: Extractable Attribute	81
Table 160: Extractable Attribute Rules	82
Table 161: Never Extractable Attribute	82
Table 162: Never Extractable Attribute Rules	82
Table 163: Create Request Payload	84
Table 164: Create Response Payload	85

Table 165: Create Attribute Requirements	85
Table 166: Create Key Pair Request Payload	
Table 167: Create Key Pair Response Payload	87
Table 168: Create Key Pair Attribute Requirements	88
Table 169: Register Request Payload	89
Table 170: Register Response Payload	
Table 171: Register Attribute Requirements	90
Table 172: Computing New Dates from Offset during Re-key	91
Table 173: Re-key Attribute Requirements	91
Table 174: Re-key Request Payload	92
Table 175: Re-key Response Payload	92
Table 176: Computing New Dates from Offset during Re-key Key Pair	93
Table 177: Re-key Key Pair Attribute Requirements	94
Table 178: Re-key Key Pair Request Payload	95
Table 179: Re-key Key Pair Response Payload	96
Table 180: Derive Key Request Payload	97
Table 181: Derive Key Response Payload	98
Table 182: Derivation Parameters Structure (Except PBKDF2)	98
Table 183: PBKDF2 Derivation Parameters Structure	99
Table 184: Certify Request Payload	100
Table 185: Certify Response Payload	100
Table 186: Computing New Dates from Offset during Re-certify	101
Table 187: Re-certify Attribute Requirements	101
Table 188: Re-certify Request Payload	102
Table 189: Re-certify Response Payload	102
Table 190: Locate Request Payload	104
Table 191: Locate Response Payload	104
Table 192: Check Request Payload	105
Table 193: Check Response Payload	106
Table 194: Get Request Payload	107
Table 195: Get Response Payload	107
Table 196: Get Attributes Request Payload	107
Table 197: Get Attributes Response Payload	108
Table 198: Get Attribute List Request Payload	108
Table 199: Get Attribute List Response Payload	108
Table 200: Add Attribute Request Payload	108
Table 201: Add Attribute Response Payload	109
Table 202: Modify Attribute Request Payload	109
Table 203: Modify Attribute Response Payload	109
Table 204: Delete Attribute Request Payload	110
Table 205: Delete Attribute Response Payload	110
Table 206: Obtain Lease Request Payload	110

Table 207: Obtain Lease Response Payload	111
Table 208: Get Usage Allocation Request Payload	111
Table 209: Get Usage Allocation Response Payload	111
Table 210: Activate Request Payload	112
Table 211: Activate Response Payload	112
Table 212: Revoke Request Payload	112
Table 213: Revoke Response Payload	113
Table 214: Destroy Request Payload	113
Table 215: Destroy Response Payload	113
Table 216: Archive Request Payload	
Table 217: Archive Response Payload	114
Table 218: Recover Request Payload	114
Table 219: Recover Response Payload	114
Table 220: Validate Request Payload	115
Table 221: Validate Response Payload	115
Table 222: Query Request Payload	116
Table 223: Query Response Payload	117
Table 224: Discover Versions Request Payload	118
Table 225: Discover Versions Response Payload	118
Table 226: Cancel Request Payload	118
Table 227: Cancel Response Payload	118
Table 228: Poll Request Payload	119
Table 229: Encrypt Request Payload	120
Table 230: Encrypt Response Payload	121
Table 231: Decrypt Request Payload	122
Table 232: Decrypt Response Payload	123
Table 233: Sign Request Payload	124
Table 234: Sign Response Payload	125
Table 235: Signature Verify Request Payload	126
Table 236: Signature Verify Response Payload	127
Table 237: MAC Request Payload	128
Table 238: MAC Response Payload	128
Table 239: MAC Verify Request Payload	129
Table 240: MAC Verify Response Payload	130
Table 241: RNG Retrieve Request Payload	130
Table 242: RNG Retrieve Response Payload	130
Table 243: RNG Seed Request Payload	131
Table 244: RNG Seed Response Payload	131
Table 245: Hash Request Payload	131
Table 246: Hash Response Payload	132
Table 247: Create Split Key Request Payload	132
Table 248: Create Split Key Response Payload	133

Table 249: Join Split Key Request Payload	133
Table 250: Join Split Key Response Payload	133
Table 251: Export Request Payload	134
Table 252: Export Response Payload	134
Table 253: Export Request Payload	135
Table 254: Export Response Payload	135
Table 255: Notify Message Payload	136
Table 256: Put Message Payload	137
Table 257: Query Request Payload	138
Table 258: Query Response Payload	139
Table 259: Discover Versions Request Payload	140
Table 260: Discover Versions Response Payload	140
Table 261: Protocol Version Structure in Message Header	
Table 262: Operation in Batch Item	141
Table 263: Maximum Response Size in Message Request Header	141
Table 264: Unique Batch Item ID in Batch Item	142
Table 265: Time Stamp in Message Header	142
Table 266: Authentication Structure in Message Header	142
Table 267: Asynchronous Indicator in Message Request Header	142
Table 268: Asynchronous Correlation Value in Response Batch Item	143
Table 269: Result Status in Response Batch Item	143
Table 270: Result Reason in Response Batch Item	144
Table 271: Result Message in Response Batch Item	144
Table 272: Batch Order Option in Message Request Header	144
Table 273: Batch Error Continuation Option in Message Request Header	145
Table 274: Batch Count in Message Header	145
Table 275: Batch Item in Message	145
Table 276: Message Extension Structure in Batch Item	145
Table 277: Attestation Capable Indicator in Message Request Header	146
Table 278: Client Correlation Value in Message Request Header	146
Table 279: Server Correlation Value in Message Request Header	146
Table 280: Request Message Structure	147
Table 281: Response Message Structure	147
Table 282: Request Header Structure	148
Table 283: Request Batch Item Structure	148
Table 284: Response Header Structure	149
Table 285: Response Batch Item Structure	149
Table 286: Allowed Item Type Values	151
Table 287: Allowed Item Length Values	152
Table 288: Tag Values	162
Table 289: Credential Type Enumeration	163
Table 290: Key Compression Type Enumeration	163

Table 291: Key Format Type Enumeration	164
Table 292: Wrapping Method Enumeration	164
Table 293: Recommended Curve Enumeration for ECDSA, ECDH, and ECMQV	166
Table 294: Certificate Type Enumeration	167
Table 295: Digital Signature Algorithm Enumeration	167
Table 296: Split Key Method Enumeration	168
Table 297: Secret Data Type Enumeration	168
Table 298: Opaque Data Type Enumeration	168
Table 299: Name Type Enumeration	168
Table 300: Object Type Enumeration	
Table 301: Cryptographic Algorithm Enumeration	171
Table 302: Block Cipher Mode Enumeration	171
Table 303: Padding Method Enumeration	172
Table 304: Hashing Algorithm Enumeration	172
Table 305: Key Role Type Enumeration	173
Table 306: State Enumeration	174
Table 307: Revocation Reason Code Enumeration	
Table 308: Link Type Enumeration	175
Table 309: Derivation Method Enumeration	175
Table 310: Certificate Request Type Enumeration	175
Table 311: Validity Indicator Enumeration	176
Table 312: Query Function Enumeration	176
Table 313: Cancellation Result Enumeration	176
Table 314: Put Function Enumeration	177
Table 315: Operation Enumeration	179
Table 316: Result Status Enumeration	179
Table 317: Result Reason Enumeration	
Table 318: Batch Error Continuation Option Enumeration	181
Table 319: Usage Limits Unit Enumeration	181
Table 320: Encoding Option Enumeration	181
Table 321: Object Group Member Enumeration	181
Table 322: Alternative Name Type Enumeration	
Table 323: Key Value Location Type Enumeration	
Table 324: Attestation Type Enumeration	
Table 325: Cryptographic Usage Mask	
Table 326: Storage Status Mask	192
Table 327: General Errors	196
Table 328: Create Errors	
Table 329: Create Key Pair Errors	197
Table 330: Register Errors	
Table 331: Re-key Errors	199
Table 332: Re-key Key Pair Errors	

Table 333: Derive Key Errors	201
Table 334: Certify Errors	202
Table 335: Re-certify Errors	202
Table 336: Locate Errors	
Table 337: Check Errors	
Table 338: Get Errors	204
Table 339: Get Attributes Errors	205
Table 340: Get Attribute List Errors	205
Table 341: Add Attribute Errors	205
Table 342: Modify Attribute Errors	
Table 343: Delete Attribute Errors	206
Table 344: Obtain Lease Errors	
Table 345: Get Usage Allocation Errors	207
Table 346: Activate Errors	207
Table 347: Revoke Errors	207
Table 348: Destroy Errors	208
Table 349: Archive Errors	208
Table 350: Recover Errors	208
Table 351: Validate Errors	208
Table 352: Poll Errors	
Table 353: Encrypt Errors	209
Table 354: Decrypt Errors	209
Table 355: Sign Errors	210
Table 356: Signature Verify Errors	210
Table 357: MAC Errors	211
Table 358: MAC Verify Errors	211
Table 359: RNG Retrieve Errors	211
Table 360: RNG Seed Errors	211
Table 361: HASH Errors	212
Table 362: Create Split Key Errors	212
Table 363: Join Split Key Errors	213
Table 364: Export Errors	214
Table 365: Import Errors	215
Table 366: Batch Items Errors	
Table 367: Attribute Cross-reference	220
Table 368: Tag Cross-reference	226
Table 369: Operation and Object Cross-reference	228

Appendix G. Revision History

Revision

V1.4-cs01

V1.4-cs01-r02

Date 18 June 2017

21 July 2017

Tony Cox Tony Cox

Editor

Changes Made

Published Committee Specification

- Amended publication date
- Amended document name in footer
- Corrected incorrect x-refs in sections 4.1-4.8, 4.38 & 4.39
- Updated Table of Contents
- Updated Revision History