OASIS 🕅

Energy Market Information Exchange (EMIX) Version 1.0

Committee Specification 01

15 November 2011

Specification URIs

This version:

http://docs.oasis-open.org/emix/emix/v1.0/cs01/emix-v1.0-cs01.pdf (Authoritative) http://docs.oasis-open.org/emix/emix/v1.0/cs01/emix-v1.0-cs01.html http://docs.oasis-open.org/emix/emix/v1.0/cs01/emix-v1.0-cs01.doc

Previous version:

http://docs.oasis-open.org/emix/emix/v1.0/csprd03/emix-v1.0-csprd03.pdf (Authoritative) http://docs.oasis-open.org/emix/v1.0/csprd03/emix-v1.0-csprd03.html http://docs.oasis-open.org/emix/v1.0/csprd03/emix-v1.0-csprd03.doc

Latest version:

http://docs.oasis-open.org/emix/emix/v1.0/emix-v1.0.pdf (Authoritative) http://docs.oasis-open.org/emix/emix/v1.0/emix-v1.0.html http://docs.oasis-open.org/emix/emix/v1.0/emix-v1.0.doc

Technical Committee:

OASIS Energy Market Information Exchange (eMIX) TC

Chairs:

William Cox (wtcox@coxsoftwarearchitects.com), Individual Edward Cazalet (ed@cazalet.com), Individual

Editor:

Toby Considine (Toby.Considine@unc.edu), University of North Carolina at Chapel Hill

Additional artifacts:

This prose specification is one component of a Work Product that also includes:

XML schemas: http://docs.oasis-open.org/emix/emix/v1.0/cs01/xsd/

Related work:

This specification is related to:

- WS-Calendar Version 1.0. Latest version. http://docs.oasis-open.org/ws-calendar/ws-calendar/v1.0/ws-calendar-1.0-spec.html
- Energy Interoperation Version 1.0. Latest version. http://docs.oasis-open.org/energyinterop/ei/v1.0/energyinterop-v1.0.html

Declared XML namespaces:

http://docs.oasis-open.org/ns/emix/2011/06 http://docs.oasis-open.org/ns/emix/2011/06/siscale http://docs.oasis-open.org/ns/emix/2011/06/power http://docs.oasis-open.org/ns/emix/2011/06/power/resource

Abstract:

This specification defines an information model and XML vocabulary for the interoperable and standard exchange of prices and product definitions in transactive energy markets:

- Price information
- Bid information
- Time for use or availability
- Units and quantity to be traded
- Characteristics of what is traded

Status:

This document was last revised or approved by the OASIS Energy Market Information Exchange (eMIX) TC on the above date. The level of approval is also listed above. Check the "Latest version" location noted above for possible later revisions of this document.

Technical Committee members should send comments on this specification to the Technical Committee's email list. Others should send comments to the Technical Committee by using the "Send A Comment" button on the Technical Committee's web page at http://www.oasis-open.org/committees/emix/.

For information on whether any patents have been disclosed that may be essential to implementing this specification, and any offers of patent licensing terms, please refer to the Intellectual Property Rights section of the Technical Committee web page (http://www.oasis-open.org/committees/emix/ipr.php).

Citation format:

When referencing this specification the following citation format should be used:

[EMIX-v1.0]

Energy Market Information Exchange (EMIX) Version 1.0. 15 November 2011. OASIS Committee Specification 01. http://docs.oasis-open.org/emix/emix/v1.0/cs01/emix-v1.0-cs01.html.

Notices

Copyright © OASIS Open 2012. All Rights Reserved.

All capitalized terms in the following text have the meanings assigned to them in the OASIS Intellectual Property Rights Policy (the "OASIS IPR Policy"). The full Policy may be found at the OASIS website.

This document and translations of it may be copied and furnished to others, and derivative works that comment on or otherwise explain it or assist in its implementation may be prepared, copied, published, and distributed, in whole or in part, without restriction of any kind, provided that the above copyright notice and this section are included on all such copies and derivative works. However, this document itself may not be modified in any way, including by removing the copyright notice or references to OASIS, except as needed for the purpose of developing any document or deliverable produced by an OASIS Technical Committee (in which case the rules applicable to copyrights, as set forth in the OASIS IPR Policy, must be followed) or as required to translate it into languages other than English.

The limited permissions granted above are perpetual and will not be revoked by OASIS or its successors or assigns.

This document and the information contained herein is provided on an "AS IS" basis and OASIS DISCLAIMS ALL WARRANTIES, EXPRESS OR IMPLIED, INCLUDING BUT NOT LIMITED TO ANY WARRANTY THAT THE USE OF THE INFORMATION HEREIN WILL NOT INFRINGE ANY OWNERSHIP RIGHTS OR ANY IMPLIED WARRANTIES OF MERCHANTABILITY OR FITNESS FOR A PARTICULAR PURPOSE.

OASIS requests that any OASIS Party or any other party that believes it has patent claims that would necessarily be infringed by implementations of this OASIS Committee Specification or OASIS Standard, to notify OASIS TC Administrator and provide an indication of its willingness to grant patent licenses to such patent claims in a manner consistent with the IPR Mode of the OASIS Technical Committee that produced this specification.

OASIS invites any party to contact the OASIS TC Administrator if it is aware of a claim of ownership of any patent claims that would necessarily be infringed by implementations of this specification by a patent holder that is not willing to provide a license to such patent claims in a manner consistent with the IPR Mode of the OASIS Technical Committee that produced this specification. OASIS may include such claims on its website, but disclaims any obligation to do so.

OASIS takes no position regarding the validity or scope of any intellectual property or other rights that might be claimed to pertain to the implementation or use of the technology described in this document or the extent to which any license under such rights might or might not be available; neither does it represent that it has made any effort to identify any such rights. Information on OASIS' procedures with respect to rights in any document or deliverable produced by an OASIS Technical Committee can be found on the OASIS website. Copies of claims of rights made available for publication and any assurances of licenses to be made available, or the result of an attempt made to obtain a general license or permission for the use of such proprietary rights by implementers or users of this OASIS Committee Specification or OASIS Standard, can be obtained from the OASIS TC Administrator. OASIS makes no representation that any information or list of intellectual property rights will at any time be complete, or that any claims in such list are, in fact, Essential Claims.

The name "OASIS" is a trademark of OASIS, the owner and developer of this specification, and should be used only to refer to the organization and its official outputs. OASIS welcomes reference to, and implementation and use of, specifications, while reserving the right to enforce its marks against misleading uses. Please see http://www.oasis-open.org/who/trademark.php for above guidance.

Table of Contents

1	Introduction	9
	1.1 Terminology	9
	1.2 Process	9
	1.3 Normative References	9
	1.4 Non-Normative References	10
	1.5 Namespace	12
	1.6 Naming Conventions	12
	1.7 Editing Conventions	12
	1.8 Security Approaches	13
2	Overview	14
	2.1 Introduction	14
	2.1.1 Product Terminology	14
	2.2 Approach	15
	2.3 Time Semantics	16
	2.4 Information Structure	16
	2.5 Tenders and Transactions for Power Products and Resource Capabilities	17
	2.6 Transport	17
	2.7 Verification of Response	17
3	Guide to the Schema Structures	18
	3.1 Use of Core Type Extension to define EMIX	18
	3.1.1 Core Abstract Types	18
	3.1.2 Price Base and its extensions	19
	3.1.3 The EMIX Interface	20
	3.1.4 The Item Base	
	3.1.5 The Envelope Contents	21
	3.2 WS-Calendar Terms and Descriptions (Non-Normative)	22
	3.3 Simple Semantic Elements of EMIX	24
	3.4 Extensibility of EMIX Framework	24
4	Envelopes: EMIX Base and its Derivatives	25
	4.1 UML Summary of the EMIX Base and Extensions	25
	4.2 The EMIX Base	26
	4.3 The EMIX Product	26
	4.4 The EMIX Option	28
	4.5 EMIX Delivery	29
5	EMIX Terms	
	5.1 EMIX Performance Oriented Terms	30
	5.2 EMIX Schedule Oriented Terms	30
	5.3 Market Requirements	31
	5.4 Extensibility of Terms	
6	Schedules in EMIX: Intervals, Gluons, and WS-Calendar	33
	6.1 Intervals, Gluons, and Sequences	33
	6.2 Availability (Vavailability) and Temporal Granularity	33
	6.3 Temporal Granularity	34

	6.4 Illustration of WS-Calendar and EMIX	
7	Standardizing Terms for Market Context	. 35
7	7.1 Overview of Standard Terms	. 35
8	Extending EMIX for Electrical Power	. 37
8	3.1 EMIX Interfaces for Power	. 37
8	3.2 Power Items derived from Item Base	. 38
	8.2.1 Power Items	. 38
8	3.3 Energy Items derived from Item Base	. 39
	8.3.1 Energy Items	. 39
	8.3.2 Illustrative Diagram of Energy Items	.40
8	3.4 Other Item-derived types	.40
9	EMIX Power Product Descriptions	.41
ç	0.1 Power Product Descriptions	.41
g	9.2 Resource Offer Descriptions	.41
g	9.3 Transport Product Descriptions	.41
10	Power Product Descriptions	.42
1	10.1 Overview of Power Product Descriptions	.42
	10.1.1 Enumerated Power Contract Types	.43
	10.1.2 Power Product Charges	.44
1	10.2 The Power Product Description	. 45
1	10.3 Full Requirements Power	. 45
1	10.4 Block Power Full Requirements	.46
1	10.5 TeMIX Power Product	.46
11	Power Transport Product Description	. 48
1	11.1 Power Transport Elements	. 48
1	11.2 UML Summary of Transport Charges	. 49
12	Profile for Transactive Energy (TeMIX)	. 50
1	12.1 TeMIX Overview	. 50
1	12.2 TeMIX Products	. 51
1	12.3 Conformance Rules for TeMIX	
	12.3.1 Valid TeMIX Product Types	. 52
	12.3.2 Transactive States for TeMIX	. 52
13	Energy Resources	. 53
1	13.1 Resource Capabilities	. 53
1	13.2 Resource Capability Description	.54
1	13.3 Contrasting Operation and Capability Descriptions	. 55
1	13.4 Resource Description Semantics	. 55
	13.5 UML Summary of Resource Descriptions	57
1		.07
	13.6 Generic Power Resource	
	I3.6 Generic Power Resource 13.6.1 Power Ramp Segments	. 57
		.57 .57
1	13.6.1 Power Ramp Segments	. 57 . 57 . 58
1	13.6.1 Power Ramp Segments 13.6.2 Offer Curves	. 57 . 57 . 58 . 58
1 1 14 15	13.6.1 Power Ramp Segments 13.6.2 Offer Curves 13.7 Voltage Regulation Resources	.57 .57 .58 .58 .60 .62

16	Power Quality	64
16	6.1 Power Quality Warrant	64
16	6.2 UML Summary of Power Quality Indicators	67
17	Conformance and Rules for EMIX and Referencing Specifications	68
17	7.1 EMIX Conformance with [WS-Calendar]	68
	17.1.1 Inheritance in EMIX Base	68
	17.1.2 Specific Attribute Inheritance within EMIX Envelopes	
17	7.2 Time Zone Specification	69
	7.3 Inheritance from Standard Terms	
17	7.4 Specific Rules for Optimizing Inheritance	69
Α.	Acknowledgements	71
В.	Extensibility and EMIX	
	.1 Extensibility in Enumerated values	
В.	.2 Extension of Structured Information Collective Items	73
C.	Electrical Power and Energy	75
D.	Mapping NAESB Definitions to Terminology of Energy Interoperation	76
E.	Revision History Error! Bookmark n	ot defined.

Index to Figures

Figure 2-1: Attributes of a Product	15
Figure 3-1: The Abstract Product Description Base Type	19
Figure 3-2: Price Base and Extensions	20
Figure 3-3: Summary of EMIX Interfaces including both Emix and Power	21
Figure 3-4: Envelope Contents	22
Figure 4-1: UML of EMIX Base and its Extensions	25
Figure 4-2: EMIX Base Type	26
Figure 4-3: EMIX Product	27
Figure 4-4: EMIX Option Type	28
Figure 4-5: Delivery	29
Figure 5-1: Summary of EMIX Terms	32
Figure 6-1: EMIX Schedule and Building a Product	
Figure 7-1: Standard Terms	
Figure 8-1: UML Summary of Power Items	
Figure 8-2: UML summary of Energy Item Types	40
Figure 10-1: UML Summary of Power Product Descriptions	
Figure 10-2: UML Summary of Power Product Charges	45
Figure 10-3: Block Power Full Requirements	
Figure 11-1: UML Summary of Transport Charges	
Figure 13-1:Operational Profile of a Generic Resource	53
Figure 13-2: Equivalence of Load Shed and Generation	54
Figure 13-3: Combining Resource Operational Responses	54
Figure 13-4: Ramp Rate Curve—CIM Style	

Figure 13-5: Resource Description base	56
Figure 13-6: UML Summary of Resource Descriptions	57
Figure 14-1: UML Ancillary Services Product	60
Figure 15-1: UML Summary of Warrants	62
Figure 16-1: UML of Power Quality Warrant	64
Figure 16-2: UML Summary of Power Quality Indicators	67

Index to Tables

Table 1-1: XML Namespaces in this standard	12
Table 3-1: EMIX Core Abstract Types	18
Table 3-2: Elements derived from Price Base	20
Table 3-3: The EMIX Interface	20
Table 3-4: WS-Calendar defined Terms used in EMIX	22
Table 3-5: Simple Semantic Elements of EMIX	24
Table 4-1: Elements of the EMIX Base	26
Table 4-2: Elements of the EMIX Product	27
Table 4-3: EMIX Option Elements – another "Face of the Envelope"	28
Table 4-4: Elements of the EMIX Delivery	29
Table 5-1: Performance-Oriented Terms	30
Table 5-2: Schedule-Oriented Terms	30
Table 5-3: Market Requirements for EMIX Products	31
Table 7-1: Elements of the Standard Term Set	35
Table 7-2: Elements of Standard Terms	35
Table 8-1: Elemental types of EMIX Interfaces defined in POWER	37
Table 8-2: EMIX Interfaces defined in POWER	37
Table 8-3: Elements of the Power Item	38
Table 8-4: Defined Power Items	38
Table 8-5: Elements of the Energy Item	39
Table 8-6: Defined Energy Items	
Table 8-7: Voltage as an Item	40
Table 10-1: Summary of Power Product Description Types	42
Table 10-2: Power Contract Types	43
Table 10-3: Power Product Charges	44
Table 10-4: Elements of Demand Charges	44
Table 10-5: Base Power Product Description	45
Table 10-6: Full Requirements Power Product Description	
Table 10-7: Block Power Full Requirements	46
Table 10-8: TeMIX Power Product Description	47
Table 11-1: Transport Description	48
Table 11-2: Transport Product Charges	48
Table 12-1: TeMIX Product Description	51

Table 12-2: TeMIX Power Option Product Description	51
Table 13-1: Resource Description Elements	56
Table 13-2: Terms unique to Power Resources	56
Table 13-3: Generic Power Response Resource	57
Table 13-4: Power Ramp	58
Table 13-5: Resource Offer Segment	58
Table 13-6: Semantics for Voltage Regulation Services	58
Table 15-1: Warrant Types	62
Table 16-1: Elements of the Power Quality Warrant	65
Table 16-2: Named Power Quality Protocols	65
Table 16-3: Power Quality Indicators	65

Introduction 1 1

2 This specification defines an information model to exchange Price and Product information for power and

- 3 energy markets. Product definition includes guantity and guality of supply as well as attributes of interest
- 4 to consumers distinguishing between power and energy sources. It is anticipated to be used for 5 information exchange in a variety of market-oriented interactions.
- 6 The EMIX Technical Committee (TC) is developing this specification in support of the US Department of
- 7 Commerce National Institute of Standards and Technology (NIST) Framework and Roadmap for Smart 8 Grid Interoperability Standards [NIST Roadmap] and in support of the US Department of Energy (DOE)
- 9 as described in the Energy Independence and Security Act of 2007 (EISA 2007) [EISA].
- 10 Key to reading this document:
 - **BOLD** terms are the names of referenced standards
 - Italic phrases are quotes from external material. •
- 13 [bracketed] are references to the standards listed in listed in the normative or non-normative references sections. 14
- 15 • All examples and all Appendices are non-normative.

1.1 Terminology 16

- The key words "MUST", "MUST NOT", "REQUIRED", "SHALL", "SHALL NOT", "SHOULD", "SHOULD 17
- 18 NOT", "RECOMMENDED", "MAY", and "OPTIONAL" in this document are to be interpreted as described in [RFC2119]. 19

1.2 Process 20

11

12

- 21 This information model was developed primarily by integrating requirements and use cases for Price and
- 22 Product definition developed by the North American Energy Standards Board (NAESB) as part of its
- response to NIST Priority Action Plan 03 (PAP03), "Develop Common Specification for Price and Product 23
- 24 Definition" [NIST PAP03], which was driven by NIST, Federal Energy Regulatory Commission (FERC),
- 25 and DOE priority items.
- 26 Where appropriate, semantic elements from the International Electrotechnical Commission (IEC)
- 27 Technical Committee (TC) 57 Power Systems Management and Associated Information Exchange
- 28 Common Information Model (CIM) are used [IEC TC57]. Business and market information was borrowed
- 29 from the financial instruments Common Information Models as described in International Standards
- Organization (ISO) [ISO20022] standard and in the financial trading protocol, [FIX] (Financial Information 30 31 eXchange).
- 32 Both the supply and the use of energy, and therefore the market value, are time dependent, so precise 33
- communication of time of delivery is a significant component of product definition. EMIX incorporates 34 schedule and interval communication interfaces from Web Services Calendar ([WS-Calendar]) to
- 35 communicate schedule-related information. Practitioners should read the [WS-Calendar] specification or
- 36 the [WS-Calendar Note].
- 37 Additional guidance was drawn from subject matter experts familiar with the design and implementation of 38 enterprise and other systems that may interact with smart grids.

1.3 Normative References 39

40 41	RFC2119	S. Bradner, Key words for use in RFCs to Indicate Requirement Levels, http://www.ietf.org/rfc/rfc2119.txt, IETF RFC 2119, March 1997.
42 43 44 45	ISO42173	United Nations Centre for Trade Facilitation and Electronic Business, Currency codes, ISO 42173A - Code List Schema Module http://www.unece.org/uncefact/codelist/standard/ISO_ISO3AlphaCurrencyCode_ 20100407.xsd

46 47 48	GML	L van den Brink, C Portele, P. Vretanos <i>Geography Markup Language (GML)</i> simple features profile, OpenGIS® Implementation Standard, GML 3.2 Profile, Version 2.0, October 2010, http://schemas.opengis.net/gml/3.2.1/gml.xsd
49 50	SI Units	Bureau International des Poids et Mesures (BIPM), The International System of Units, 8 th Edition, May 2006. http://www.bipm.org/en/si/si_brochure/general.html
51 52	SOA-RM	OASIS Standard, OASIS Reference Model for Service Oriented Architecture 1.0, October 2006 http://docs.oasis-open.org/soa-rm/v1.0/
53 54	URI	T. Berners-Lee, R. Fielding, L. Masinter, <i>Uniform Resource Identifier (URI):</i> Generic Syntax, http://www.ietf.org/rfc/rfc3986.txt, January 2005
55 56 57	WS-Calendar	OASIS Committee Specification 1.0, <i>WS-Calendar</i> , July 2011, http://docs.oasis-open.org/ws-calendar/ws-calendar-spec/v1.0/cs01/ws-calendar- spec-v1.0-cs01.pdf
58 59 60 61	XML Schema	H. Thompson, D Beech, M Maloney, N Mendelsohn, <i>XML Schema Part 1:</i> <i>Structures Second Edition</i> , http://www.w3.org/TR/xmlschema-1/ October 2004 PV Biron, A Malhotra, <i>XML Schema Part 2: Datatypes Second Edition</i> , http://www.w3.org/TR/xmlschema-2/ October 2004.

62 **1.4 Non-Normative References**

63 64	Budeanu	C.I. Budeanu, <i>The different options and conceptions regarding active power in nonsinusoidal systems.</i> Rumanian National Institute, 1927
65 66	Caramia	P Caramia, G. Carpinelli, P Verde, <i>Power Quality Indices in Liberalized Markets,</i> Wiley 2009
67 68	EISA	Energy Independence and Security Act (EISA 2007) http://www.gpo.gov/fdsys/pkg/PLAW-110publ140/content-detail.html
69 70 71	EN50160	EN50160-2000 (2003) Electromagnetic Compatibility (EMC) – Part 4-30: Testing and Measurement Techniques – Power Quality Measurement Methods, Edition 2, June.
72 73	FIX	Financial Information eXchange (FIX) Protocol, http://www.fixprotocol.org/specifications/FIX.5.0SP2
74 75 76 77 78 79 80	IEC TC57	IEC TC 57 Power Systems Management and Associated Information Exchange, IEC 61968-9 Application integration at electric utilities - System interfaces for distribution management - Part 9: Interfaces for meter reading and control http://webstore.iec.ch/preview/info_iec61968-9%7Bed1.0%7Den.pdf IEC 61970-301, Energy management system application program interface (EMS-API) - Part 301: Common information model (CIM) base http://webstore.iec.ch/Webstore/webstore.nsf/Artnum_PK/42807
81 82	IEC61000-4-30	IEC 61000-4-30–2003, Electromagnetic compatibility (EMC) – Part 4-30: Testing and measurement techniques – Power quality measurement methods
83 84	IEEE1519	IEEE1159-2009, IEEE Recommended Practice for Monitoring Electric Power Quality, ieee.org
85 86	IEEE1547	IEEE 1547, Standard for Interconnecting Distributed Resources with Electric Power Systems, ieee.org
87 88 89	IEEEv15#3	Pretorius, van Wyk, Swart. <i>An Evaluation of Some Alternative Methods of Power Resolution in a Large Industrial Plant</i> , 1990 IEEE Transactions on Power Delivery, VOL. 15, NO. 3, JULY 2000.
90 91	ISO 20022	ISO Standards, Financial Services - Universal financial industry message scheme, http://www.iso20022.org/UNIFI_ISO20022_standard.page
92 93 94 95 96	Kingham	Brian Kingham, <i>Quality of Supply Standards: Is EN 50160 the Answer?</i> , 17 th Conference of Electrical Power Supply Industry, Macau, 2008; also EPRI Power Quality Conference, 2008; Also available at http://www.oasis- open.org/committees/download.php/37248/Power%20Quality%20White%20Pap er%20from%20Schneider.pdf

97 98 99 100 101 102 103	NAESB PAP03	Requirements Specification for Common Electricity Product and Pricing Definition, North American Energy Standards Board [NAESB], March, 2010 NAESB Wholesale Electrical Quadrant Business Practice http://www.naesb.org/member_login_check.asp?doc=fa_2010_weq_api_6_a_ii.d oc NAESB Retail Electrical Quadrant Business Practice, http://www.naesb.org/member_login_check.asp?doc=fa_2010_retail_api_9_a.do
104		C
105 106 107 108 109 110	NAESB MDL	Wholesale Electrical Quadrant Business Practice Master Data Element List, http://www.naesb.org/member_login_check.asp?doc=fa_2010_weq_api_6_a- c.doc Retail Electrical Quadrant Business Practice Master Data Element List, http://www.naesb.org/member_login_check.asp?doc=fa_2010_retail_api_9_a- c.doc
111	NAESB PAP10	NAESB Wholesale Electrical Quadrant Business Practice Standard PAP10
112 113 114 115 116		http://www.naesb.org/member_login_check.asp?doc=fa_weq_2010_ap_6d.doc NAESB Retail Electrical Quadrant Business Practice Standard PAP10 http://www.naesb.org/member_login_check.asp?doc=fa_req_2010_retail_ap_9d. doc Energy Usage Model (freely available):
117		http://www.naesb.org/pdf4/naesb_energy_usage_information_model.pdf
118 119 120	NAESB M&V	Measurement and Verification Standards Wholesale Electrical Quadrant Business Practice Standard: http://www.naesb.org/member_login_check.asp?doc=fa_2010_weq_api_4a_4b.d
121 122 123 124		oc Retail Electrical Quadrant Business Practice Standard: http://www.naesb.org/member_login_check.asp?doc=fa_2010_retail_api_3_c.do c
125 126 127	NIEM	NIEM Technical Architecture Committee (NTAC), <i>National Information Exchange</i> <i>Model Naming and Design Rules v1.3</i> , October 2008, http://www.niem.gov/pdf/NIEM-NDR-1-3.pdf
128 129 130 131 132	OpenADR	Mary Ann Piette, Girish Ghatikar, Sila Kiliccote, Ed Koch, Dan Hennage, Peter Palensky, and Charles McParland. 2009. Open Automated Demand Response Communications Specification (Version 1.0). California Energy Commission, PIER Program. CEC-500-2009-063. http://openadr.lbl.gov/pdf/cec-500-2009-063.pdf
133 134 135	ТеМІХ	Transactive Energy Market Information Exchange [TeMIX] an approved Note of the EMIX TC. Ed Cazalet et al. http://www.oasis- open.org/committees/download.php/37954/TeMIX-20100523.pdf
136 137 138 139	NIST Roadmap	NIST Framework and Roadmap for Smart Grid Interoperability Standards, Release 1.0, http://www.nist.gov/public_affairs/releases/upload/smartgrid_interoperability_final .pdf
140 141	NIST PAP03	Details of PAP03 can be found at http://collaborate.nist.gov/twiki- sggrid/bin/view/SmartGrid/PAP03PriceProduct
142 143	RFC5545	B. Desruisseaux Internet Calendaring and Scheduling Core Object Specification (iCalendar), http://www.ietf.org/rfc/rfc5545.txt, IETF RFC 5545, September 2009.
144 145	RDDL	J Borden, T Bray, <i>Resource Directory Description Language (RDDL) Version 2.0</i> , October, 2002, http://www.rddl.org/RDDL2
146 147	UML	<i>Unified Modeling Language (UML), Version 2.2</i> , Object Management Group, February, 2009, http://www.omg.org/spec/UML/2.2/
148 149 150	WS-Calendar Note	OASIS Committee Note Public Review Draft, <i>WS-Calendar Conceptual</i> <i>Overview</i> , http://docs.oasis-open.org/ws-calendar/ws-calendar/v1.0/CD01/WS- Calendar-Conceptual-Overview-CD01.pdf

1.5 Namespace 151

- 152 XML namespaces and prefixes used in this specification are shown in Table 1-1.
- 153 Table 1-1: XML Namespaces in this standard

Prefix	Namespace
emix	http://docs.oasis-open.org/ns/emix/2011/06
scale	http://docs.oasis-open.org/ns/emix/2011/06/siscale
power	http://docs.oasis-open.org/ns/emix/2011/06/power
resource	http://docs.oasis-open.org/ns/emix/2011/06/power/resource
xs	http://www.w3.org/2001/XMLSchema
gml	http://www.opengis.net/gml/3.2
xcal	urn:ietf:params:xml:ns:icalendar-2.0

All OASIS Schemas are permanently accessible through directory structures that include major and minor 154 155 version numbers. They are also accessible through RDDL files that describe these structures and version in directories below http://docs.oasis-open.org/emix/emix.

156

The schema document at that URI may however change in the future, in order to remain compatible with 157

158 the latest version of EMIX Specification. In other words, if the schemas namespaces change, the version of this document at http://docs.oasis-open.org/ns/emix/2011/ will change accordingly.

159

- In keeping with OASIS standard policy, a RDDL document locating the schemas defined in this 160
- 161 specification will persist in http://docs.oasis-open.org/ns/emix.
- 162 The EMIX schema versioning policy is that namespaces reflect the year and month in which they were
- released. For this version, this rule results namespaces as indicated in the first four namespaces listed in 163 164 Table 1-1.
- 165 Namespace maintenance as described above also addresses the need for schema versioning; such
- 166 information is already contained in the directory structures found at http://docs.oasis-open.org/emix/emix/.
- Versioning beyond that which is required by the namespace maintenance policy is not specified. 167

1.6 Naming Conventions 168

- The names of EMIX XSD Elements and Attributes follow Lower Camel Case convention. 169
- Example: 170

<element name="componentService" type="emix:ComponentServiceType"/> 171

- The names of EMIX Types follow Upper Camel Case convention and Type names are postfixed with 172 "Type". 173
- 174 Example:

175

<complexType name="ComponentServiceType">

1.7 Editing Conventions 176

177 For readability, Element names in tables appear as separate words. In the Schemas, they follow the rules as described in Section 1.6. 178

- 179 Terms defined in this specification or used from specific cited references are capitalized; the same term
- 180 not capitalized has its normal English meaning.
- 181 All sections explicitly noted as examples are informational and SHALL NOT be considered normative.
- 182 All UML and figures are illustrative and SHALL NOT be considered normative.

183 **1.8 Security Approaches**

184 EMIX will normally be conveyed in messages as part of business processes. Each business process will

- 185 have its own security needs, including different consequences for failure of security. EMIX relies on the
- 186 business processes using the standard to ensure secure exchange of Price and Product information in
- 187 energy market transactions.

188 **2 Overview**

189 2.1 Introduction

Energy markets have been characterized by tariffs and embedded knowledge that makes decision automation difficult. Different market segments use conflicting terms for similar attributes. Smart grids introduce rapidly changing products and product availability, with associated dynamic prices. A lack of a widely understood model conveying market information has been a barrier to development and deployment of technology to reason to changing market apaditions.

194 deployment of technology to respond to changing market conditions.

Price and Product Descriptions are *actionable information*. When presented with standard messages conveying price and product information, automated systems can make decisions to optimize energy and economic results. In regulated electricity markets, price and products often are defined by complex tariffs, derived through not strictly economic processes. These tariffs convey the price and product information to make buying and selling decisions easier. The same information can be derived from market operations in non-tariffed markets. EMIX defines an information model to convey this actionable information.

201 An essential distinction between energy and other markets is that price is strongly influenced by time of delivery. Energy for sale at 2:00 AM, when energy use is low, may not have the same value as energy for 202 203 sale at the same location at 2:00 PM, during the working day. EMIX conveys time and Interval by 204 incorporating WS-Calendar into tenders, transactions, and delivery. Not all market information is available 205 in real time. Present day markets, particularly wholesale markets, may have deferred charges (e.g. balancing charges) that cannot be determined at point of sale. Other markets may require additional 206 207 purchases to allow the use of the energy purchased (e.g. same-time transmission rights or pipeline fees 208 when accepting delivery on a forward contract). EMIX is useful for representing available price and

209 product information.

210 2.1.1 Product Terminology

211 This specification uses a definition of Product that is inclusive of attributes including schedule, location,

and source. Some markets define products in a more restricted or general manner. We combine the

various attributes of a thing bought or sold, shown graphically in FIGURE 2-1. In this specification we

214 define a product to include both the type of product (e.g., Energy), the response time (e.g. fast enough to 215 qualify as Regulation), and the delivery time as shown by the black arrow. Others (e.g., ISO Wholesale

markets) define products at a higher level (e.g. Energy) which is considered the same product regardless

217 of delivery time, as indicated by the gray arrow.

218 Figure 2-1is illustrative, not normative; the order of significance is not defined in this specification.

219 Moreover, there are attributes such as Source or Power Quality that do not easily fit in a single

dimension—and a renewable source typically makes a different Product with different value.

Fortunately, this is often a distinction without moment, as the information needed for a transaction

involves the more detailed characteristics as indicated by the black arrow, and the specific definition of a

223 Product is part of the Market Context.



224

225 Figure 2-1: Attributes of a Product

226 **2.2 Approach**

- The approach of the TC strives to support price and product communication among current operating models of wholesale market operators, utilities, exchanges, Demand Response providers, bilateral
- models of wholesale market operators, duffies, exchanges, Demand Response providers, blader markets, and open retail and wholesale markets as well as new market models that may evolve.
- 230 Markets use a range of terminology. For interoperation, EMIX uses the terminology of market
- 231 "transactions" and "tenders" to characterize the communication of price and product across markets.
- Some markets may call a transaction an "award" or a "contract". Some markets may call a tender a "bid",
- 233 "offer" or "rate". EMIX uses the transaction and tender terminology that can be translated to the
- terminology of various markets.
- 235 System Operator Markets such as those operated by Independent System Operators (ISO) and Regional
- 236 Transmission Operators (RTO) use specific information models for communication of resource offers
- 237 (tenders) for Energy and Ancillary Services products. Retail service providers use specialized terminology
- to characterize retail full requirements and other tariffs. Bilateral wholesale markets and exchanges may
- use a "bid/ask" terminology and various contract types. Each of the markets may use specialized market
 clearing methods or the price may be the result of a cost-based tariff calculation. Market mechanisms and
- 240 cleaning methods of the price may be the result of a cost-based tariff calculation. Market mechanisms a 241 tariff calculations are out of scope for EMIX.
- The EMIX information model is intended to support interoperation among markets that may use different information models.
- 244 Power is a commodity good whose market value may be different based upon how it is produced or
- generated. After production, though, the commodity is commingled with production from other sources
- with which it is fully fungible. Even so, some energy purchasers distinguish between sources of this
- 247 product even as they consume the commingled commodity. EMIX assumes this product differentiation
- and defines multiple products based on the underlying good.

- 249 Throughout this work, the specification refers to the intrinsic and extrinsic properties of an energy product.
- An intrinsic property is one *"belonging to a thing by its very nature."* An extrinsic property is one *"not*
- forming an essential part of a thing or arising or originating from the outside." In EMIX, the term intrinsic
- properties refers to those that can be measured and / or verified at the point of delivery, such as electric
- power and price. The term extrinsic properties refers to those that can only be known with prior
- knowledge, such as the carbon cost, the energy source, or the sulfate load from generation.
- 255 EMIX Artifacts can communicate both intrinsic and extrinsic properties. EMIX is designed to support
- arrange of markets from those in which extrinsic properties must clear just as do intrinsic properties, to markets may not be concerned with the extrinsic properties.
- EMIX is an information model that assumes conveyance within a service-based environment, as defined in the OASIS Reference Model for Service Oriented Architecture 1.0 **[SOA-RM].**

260 **2.3 Time Semantics**

Time semantics are critical to EMIX. Consider two sellers that offer the same product. For the first, one must start planning an hour or more in advance. The second may be able to deliver the product within five minutes of a request. The service start time is the time when product delivery begins. Because this service start time and service period are all that matters to product delivery, different providers using quite different technologies can provide equivalent product as specified in EMIX if each is given adequate notice. For other products, timeliness of notice is of the essence, and the first may not be able to provide the service.

EMIX uses semantics from [WS-Calendar] to describe Time, Duration, and Schedule. An overview of
 [WS-Calendar] semantics is provided in Appendix E.

270 2.4 Information Structure

As a conceptual aid, consider the information structure using the metaphor of an *envelope containing Warrants*. The intrinsic properties and the price are on the face of the envelope, easy to read by all. The contents of the envelope are the supporting information and various Warrants about the extrinsic

274 qualities.

275 On the face of the envelope, EMIX lists the intrinsic qualities of the energy product. In the simplest model,

the intrinsic qualities are limited to the price and the information a meter can provide. In a market of homogenous energy sources and commodity energy, only the intrinsic qualities are actionable. In postal

- handling, information on the face of the envelope is meant for high-speed automated processing. The
- simplest devices, including the proverbial smart toaster, may understand only the intrinsic qualities. The
- 280 phrase "prices to devices" is used in energy policy discussions to describe a market model in which 281 energy use decisions are distributed to each device that uses energy. Under this model, decisions about
- whether to use energy immediately or delay energy use until a later time are best made where the value is received for that energy use, that is, at the end device. The smart toaster is shorthand for the smallest,
- 284 least capable end device that can receive such a message. It is anticipated that the information on the 285 face of the envelope will be sufficient for many, if not most, energy decisions.
- tace of the envelope will be sufficient for many, if not most, energy decisions.
- The envelope contents are the supporting documents that explain and support the price for the intrinsic qualities on the face of the envelope. These extrinsic qualities are separable from the intrinsic transaction and perhaps can be traded in secondary markets. The contents can include Warrants about the source
- and the environmental attributes which provide information about the energy, but they are not the energy.
- 290 The extrinsic qualities enable traceability and auditing, increasing public trust in energy markets and on
- energy differentiation. The simplest gateways and devices may ignore the Warrants; that is, they canforward or process messages without opening the envelope.
- The extrinsic information within the envelope may contain information that supports the price among the Extrinsic information conveyed within the envelope. For example, a purchaser may opt to buy energy from a particular supplier with advertised rates. Transport loss may reduce the quantity delivered. Markets may add congestion charges along the way.
- Such supporting information can explain why the delivered cost, on the face of the envelope, is differentthan the purchase cost.

299 2.5 Tenders and Transactions for Power Products and Resource 300 Capabilities

The focus of EMIX is on a Price and Product information model for communication in support of commercial transactions. The messaging and interaction patterns for commercial transactions are out of scope for EMIX but worth a brief discussion here to provide context.

304 EMIX is intended for commercial transactions in all types of markets including ISO/RTO markets,

305 exchange markets, regulated markets, regulated retail tariffs, open markets, and wholesale and retail

306 bilateral markets. (ISO refers to Independent System Operators. ISOs provide non-discriminatory access

to transmission, operate spot markets and maintain grid reliability. RTO refers to Regional Transmission
 Organizations. RTOs perform the ISO functions on a regional basis.) The commercial practices that

determine prices vary in these markets but all markets can benefit from interoperable communication of

- 310 Price and Product information.
- 311 Transactions in most markets begin with tenders (offers to buy or sell) by one party to another party.
- 312 Once an agreement among parties is reached, the parties agree to a transaction (contract or award). The
- 313 parties to the transaction then must perform on the transaction by arranging for supply, transport,
- 314 consumption, settlement and payment. At every stage in this process, clear communication of the terms
- 315 (price, quantity, delivery schedule and other attributes) of the tender or transaction is essential. Section 4,
- 316 *"Envelopes: EMIX Base and its Derivatives"* describes EMIX Base Type, the core of EMIX information 317 models.
- 318 In many electricity markets, Operators are offered electrical products based on specific resources such as

319 generators, load curtailment, and other energy resources. EMIX uses EMIX Resource Descriptions to

320 describe the responsiveness, capacity, and other aspects of these Resources. EMIX Resource Offers

- 321 combine an EMIX Resource Description with a multi-part offer. A Party can use EMIX Resource Offers to
- 322 tender to an Operator one or more EMIX Products. Similarly, an EMIX Load Curtailment Offer combines a
- 323 Load Curtailment Resource Description with a multi-part offer.

324 **2.6 Transport**

- 325 Product transport from a point of injection to a grid to a point of takeout to a grid is also described by the
- 326 EMIX information model. Product transport can be characterized by (1) the quantity transported and price, 327 or (2) the quantity transported and cost detail.
- 328 Transport costs come in two general forms. Congestion charges apply to each unit of product that passes 329 through a particular point in the distribution system. Congestion charges increase the cost of the Product
- delivered in a particular Interval. Loss reduces the product delivered as it passes from the purchase point
 to the delivery point. Loss may reduce the amount of product received or a loss charge may be applied to
- 332 purchase replacement energy for the energy loss.
- If the Product is priced for delivery to the consumer, transport charges may not apply. Product
 descriptions for transport services are discussed in Section 11, *"Power Transport Product Description".*

335 2.7 Verification of Response

- 336 Many products, e.g. those transacted for Demand Response, have detailed verification methods. In 337 today's markets, verification can be quite complex.
- 338 Verification is out of scope for this specification. Measurement and Verification is fully specified by
- 339 NAESB Business Practices for Measurement and Verification [NAESB M&V]. This specification does not 340 define verification.

341 3 Guide to the Schema Structures

- 342 The EMIX 1.0 Specification consists of four schemas:
- The EMIX schema defines the framework and extensibility as well as agreement types common to many markets. The EMIX schema consists of three files—emix.xsd, emix-terms.xsd, and emixwarrants.xsd
- The SI Scale schema, defines a code list enumerating the characters indicating the decadic scale for measurements defined by the System International (SI).
- The Power schema defines the specific information exchanges, based on the EMIX framework, needed for markets in power and energy. The Power schema consists of three files—power.xsd, power-product.xsd, and power-quality.xsd.
- The Resource schema describes specific capabilities of devices and systems, irrespective of the underlying technologies that affect power and energy markets.
- Note that EMIX and Power schemas are broken into multiple files for convenience of human readers and editors.
- 355 The Power and Resource schemas are, in effect, the first extensions to the EMIX Schema. The Power
- 356 schema extends the EMIX schema to define products for Power markets. The Resource schema extends
- 357 the Power schema to provide information on the capabilities and the responsiveness of devices and
- 358 systems in support of decisions regarding tenders and transactions for products that can be provided by359 or consumed by Resources.

360 3.1 Use of Core Type Extension to define EMIX

The core elements of EMIX are abstract types. The concrete types used in exchangeable information models are built by extending those abstract types to create the information exchanges for energy markets. Product Descriptions are built out of lower-level Items. Schedules are populated with Product Descriptions. Top level models, derived from EMIX Base, incorporate Schedules. Top level models can be exchanged at an Interface between systems or owners.

366 **3.1.1 Core Abstract Types**

The abstract EMIX Base Type defines a Product Description conveyed by a Schedule. That Schedule may be as simple as a single 5 minute interval on a particular day, or as complex and repeating as you can find in your own personal calendar. Any type derived from the EMIX Base Type contains a Sequence that can contain any Product Description. Information elements derived from the EMIX Base include Products, Options, TeMIX, and Delivery (Metered Information). The definitions in Table 3-1 assume that the reader is familiar with terms defined in **[WS-Calendar]**; as a convenience to the reader, these are

373 summarized in section 3.2.

374 Table 3-1: EMIX Core Abstract Types

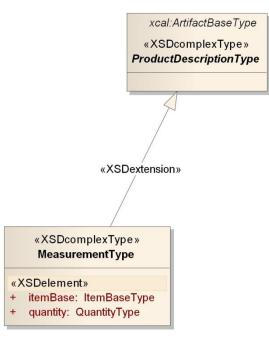
Туре	Description
Item Base	Abstract base type for units for EMIX Products. Item Base does not include Quantity or Price, because a single Product may have multiple quantities or prices associated with each Interval.
Schedule	EMIX Products are delivered for a Duration, at a particular time. EMIX relies on the Interval and the Gluon as defined in [WS-Calendar] to communicate Schedules. The Schedule names a collection, but is not itself a type.

Туре	Description
Product Description	Product Description is derived from an abstract Artifact type that resides within [WS-Calendar] Components, and all Product Description-derived types can therefore reside within those Components as well. The Product Description is placed in Components of the Schedule.
EMIX Base	The EMIX Base conveys a Schedule populated with Product Descriptions and is extended to express additional market information sufficient to define Products. All EMIX Products are derived from EMIX Base, but not all derived types are Products. Along with the Schedule, EMIX Base includes an optional Envelope (see 3.1.5).

375 Conforming specifications can extend the EMIX specification for use in their own domain by extending the

376 core types of EMIX. Within this specification, Electrical Power is a specific extension of EMIX for power
 377 markets. Specifications to support energy markets can be created through extension in an analogous

378 manner.



379

380 Figure 3-1: The Abstract Product Description Base Type

381 **3.1.2 Price Base and its extensions**

Prices in today's power markets may be communicated other than as a simple price. The Price Base is a low level abstract type which is an element in many other types. Price Base is an extensible type whose extensions include not only a simple or absolute price, but other types that rely on foreknowledge and computation. Unless otherwise specified (as it is in TeMIX which is restricted to only the simple price), wherever an information model requires a Price Base, any type derived from Price Base is supported.

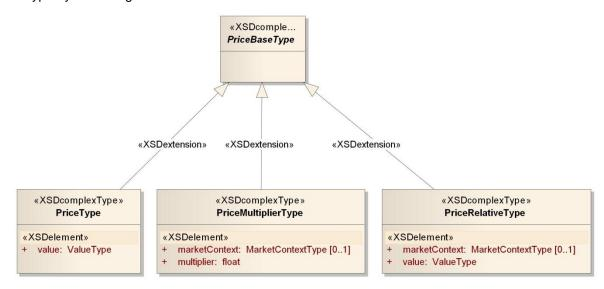
387

388 Table 3-2: Elements derived from Price Base

Element	Description
Price	This is the number that quantifies the actual price per unit of the product.
Price Multiplier	A Price Multiplier applied to a reference price produces the actual price. Optionally includes a Market Context for the reference price.
Price Relative	A Price Relative is added to a reference price to compute the actual price. Price Relative may be positive or negative. Optionally includes a Market Context for the reference price.

389

For extension purposes, a conforming specification can define a new price type that can be used in any 390 EMIX type by extending the abstract Price Base.



391

392 Figure 3-2: Price Base and Extensions

3.1.3 The EMIX Interface 393

394 EMIX describes Products whose value is tied to an exchange of ownership or control at a particular location at a particular time. EMIX expresses this locality using the EMIX Interface. 395

The EMIX Interface is where something transfers ownership. In power, this may be a node or meter, an 396

397 aggregation of nodes or meters, a pair of nodes, or a geographic area. Other specifications can derive 398 from the base type to support their own needs.

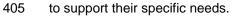
399 The EMIX Interface is an abstract type. The EMIX Interface can represent a meter or a computation; the 400 EMIX Interface can be real or virtual, the EMIX Interface can be a collection or a singlet.

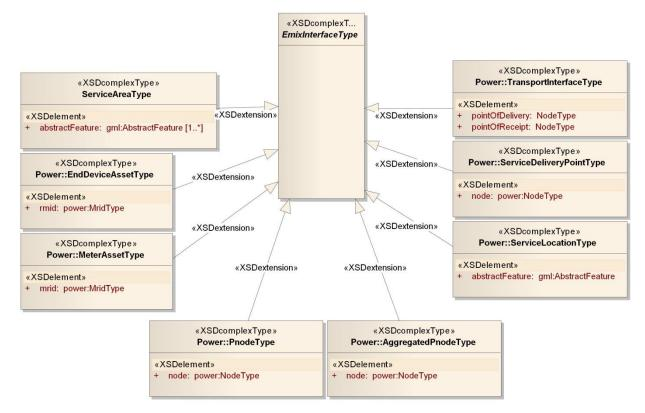
401 Table 3-3: The EMIX Interface.

Туре	Description
EMIX Interface	Abstract base class for the interfaces for EMIX Product delivery, measurement, and/or pricing
Service Area	The Service Area is the only Interface defined for all derived schemas. The Service Area expresses locations or geographic regions relevant to price communication. For example, a change in price for a power product could apply to all customers in an urban area. Service Areas are defined using [GML] in its simplest profile, i.e., level 0.

402 EMIX interfaces for specific products have product-specific requirements or have characteristics already

403 defined in specific markets. Within this specification, the EMIX Interface has specific extensions for Power 404 markets defined in Section 8.1 *"EMIX Interfaces for Power"*. Other markets can extend the EMIX Interface 405 to support their apacific paeds





406

407 Figure 3-3: Summary of EMIX Interfaces including both Emix and Power

408 3.1.4 The Item Base

409 The Item Base is the basis for the lowest level description of each Product and its aspects. The term Item

410 is in common business use for that thing on a line of a purchase order, or of a receipt, or on a bill of

411 lading. Item Base derived types have at least a name, a unit of measure, and a scale factor. The power

schema (see 0 See Figure 3-3: Summary of EMIX Interfaces including both Emix and Power for all

- 413 Interfaces defined in this specification.
- 414 Power Items derived from Item Base) defines three power types derived from the Item Base Type.
- 415 Items, i.e., types derived from Item Base, reference the International System of Units (SI) to specify a set
- of alphabetic prefixes known as SI prefixes or metric prefixes. An SI prefix is a name that precedes a
- 417 basic unit of measure to indicate a decadic multiple or fraction of the unit [SI Units].
- 418 EMIX requires that conforming specifications use the SI Scale to indicate the size of the unit of measure.
 419 The SI Scale is in the external code list siscale.xsd.

420 3.1.5 The Envelope Contents

421 While energy markets actually deliver a blended commodity, the customer may value the product

422 differently based upon extrinsic characteristics of the commodity. This distinction may be based, for

423 example, upon the origin of the product or upon its means of production. The product may come with

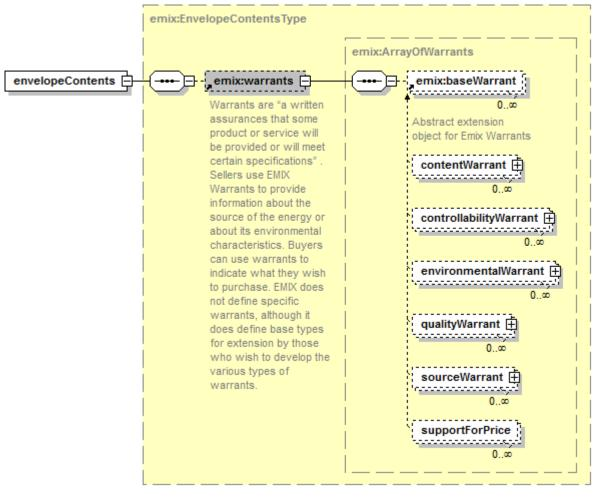
424 attached credits that may have re-sale value. The buyer may contract for, and the supplier may need to

425 report specific quality of product delivery. In other circumstances, it may be necessary to deliver

426 supporting detail to explain the prices delivered.

In EMIX, the assertions that distinguish the commodity product are called EMIX Warrants. A common definition of a warrant is a written assurance that some product or service will be provided or will meet certain specifications. Sellers may use EMIX Warrants to provide information about the source of the energy or about its environmental characteristics. Buyers may use EMIX Warrants to indicate what they wish to purchase. It seems a fundamental market rule that a middleman cannot sell more wind power than he has bought. Such rules are beyond the scope of EMIX, but EMIX information models, including

433 EMIX Warrants, can support such market rules.



434 435

Figure 3-4: Envelope Contents

436 EMIX Warrants are described in section 15. For now, it is sufficient to know that EMIX Warrants are 437 delivered as Envelope Contents.

438 **3.2 WS-Calendar Terms and Descriptions (Non-Normative)**

439 The communication of a commonly understood Schedule is essential to EMIX. EMIX is conformant with

- 440 the **[WS-Calendar]** specification for communicating duration and time to define a Schedule. **[WS-**
- 441 **Calendar]** itself extends the well-known semantics [RFC5545].
- 442 Without an understanding of certain terms defined in **[WS-Calendar]**, the reader may have difficulty
- 443 achieving complete understanding of their use in this standard. The table below provides summary
- descriptions of certain key terms from that specification. EMIX does not redefine these terms; they are
 here solely as a convenience to the reader.
- 446 Table 3-4: WS-Calendar defined Terms used in EMIX

WS-Calendar Term

Description

WS-Calendar Term	Description
Component	In [iCalendar] , the primary information structure is a Component, also known as "vcomponent." A Component is refined by Parameters and can itself contain Components. Several RFCs have extended iCalendar by defining new components using the common semantics defined in that specification. In the list below, Interval, Gluon, and Availability (Vavailability) are Components. Duration, Link, and Relationship are Parameters. A Sequence is set of Components, primarily Intervals and Gluons, but is not itself a Type.
Duration	Duration is the length of an event scheduled using iCalendar or any of its derivatives. The [XCAL] duration is a data type using the string representation defined in the iCalendar ([RFC5545]) Duration.
Interval	The Interval is a single Duration derived from the common calendar Components as defined in iCalendar ([RFC5545]). An Interval is part of a Sequence.
Sequence	A set of Intervals with defined temporal relationships. Sequences may have gaps between Intervals, or even simultaneous activities. A Sequence is re- locatable, i.e., it does not have a specific date and time. A Sequence may consist of a single Interval, and can be scheduled by scheduling that single Interval in that sequence.
Gluon	A Gluon influences the serialization of Intervals in a Sequence, through inheritance and through schedule setting. The Gluon is similar to the Interval, but has no service or schedule effects until applied to an Interval or Sequence.
Artifact	The thing that occurs during an Interval. [WS-Calendar] uses the Artifact as a placeholder. EMIX Product Descriptions populate Schedules as Artifacts inside Intervals.
Link	A reference to an internal object within the same calendar, or an external object in a remote system. The Link is used by one [WS-Calendar] Component to reference another.
Relationship	Links between Components.
Availability	Availability in this specification refers to the Vavailability Component, itself a collection of recurring Availability parameters each of which expresses set of Availability Windows. In this specification, these Windows may indicate when an Interval or Sequence can be Scheduled, or when a partner can be notified, or even when it is cannot be Scheduled.
Inheritance	A pattern by which information in Sequence is completed or modified by information in a Gluon.

447 Normative descriptions of the terms in the table above are in **[WS-Calendar]**.

Using the relation between Gluon and Sequence in WS-Calendar, external information can be applied to an existing Sequence. For example, a resource representing a responsive load may state that 15 minutes lead time is required between notification and load reduction. This characteristic may hold true whether the response requested is for a run-time of 10 minutes or for one of 10 hours. EMIX specifies invariant characteristics as part of a product description or resource, while offering the variable run-time to the market.

A Sequence populated with product descriptions is referred to as a Schedule. Because Schedules
embody the same calendaring standards used by most business and personal calendaring systems,
there is a base of compatibility between EMIX communications and business and personal systems. For
example, the Power Product (see section 10 *Power Product Descriptions*), an EMIX Base-derived type,

- 458 may convey a Product Description for a constant rate of delivery power product over a single Interval
- 459 comprises a (1) start time, (2) duration, (3) rate of delivery, (4) price and (5) location. If the rate of delivery
- 460 (kW) and price (\$/kWh) have been exchanged in advance, the information exchanged to deliver the
- 461 product is simply "start (reference **[URI]** to product) at 3:00 AM for 0.75 hours."

462 **3.3 Simple Semantic Elements of EMIX**

- 463 A number of simple semantic types appear throughout this specification. These are defined here.
- 464 Table 3-5: Simple Semantic Elements of EMIX

Element	Definition
Market Context	A URI uniquely identifying a source for market terms, market rules, market prices, etc. The URI may or may not resolve.
Transactive State	An indicator included in an EMIX Base derived types to aid in processing. The enumerated Transactive States are: Indication Of Interest, Tender, Transaction, Exercise, Delivery, Transport Commitment, and Publication.
Currency	Market expressions of price are in the context of a particular currency. Currency is always expressed as the [ISO 42173] Alpha Currency Code.
Side	An indicator of the interest of the party originating the artifact. Possible enumerations are Buy and Sell.
Integral Only	An indication that the element described is [tendered] as an all or nothing product. It may apply to an (amount, response, ramp) that is all (true) or nothing (false).
Autonomous	An indicator that the tendering party is able to detect a need and self-dispatch to meet or correct that need.
Envelope	A generic name for all of the EMIX-Base derived types.

465 Normative descriptions of the terms in the table above are in **[WS-Calendar]**.

466 **3.4 Extensibility of EMIX Framework**

- 467 EMIX is modular by design. EMIX can be extended in conforming standards. Information models from
 468 EMIX-conforming standards can be exchanged in any interaction designed to exchange EMIX information
- 469 models.
- 470 New efforts can specify novel Product Descriptions by extending the EMIX Product Description Type. For
- 471 example, district energy systems distribute and transact thermal energy products. A district energy group
- 472 could define an EMIX-compliant product definition. These definitions could be used to populate the
 473 Schedule of an EMIX Product or EMIX Option without re-considering any aspects of the EMIX
- 474 specification itself. A specification used to exchange EMIX information could exchange these new
- 475 information models without change.
- 476 Warrants can evolve in a similar way. Some postulate that water costs of energy sources may be of more
- 477 future interest than the Warrants anticipated in this specification. A water Warrant can be defined that
- 478 extends the Base Warrant type. This water Warrant can accompany EMIX information models inside the 479 envelope without any change to the underlying specification.
- 480 The Power and Resource schemas are, in effect, the first extensions to the EMIX Schema.
- 481 Extensibility mechanisms supported in EMIX are discussed in Appendix B.

482 4 Envelopes: EMIX Base and its Derivatives

EMIX describes the market communications of tenders and transactions for products whose market value varies with time. An energy product is delivered over time at a specific location. Five kW at 2:00 AM does not have the same value as five kW at 2:00 PM due to differences in its composition and potential usage by individual consumers. EMIX describes the terms of tenders and transactions for which time and location are essential characteristics. For example, the price and quantity (rate of delivery) of energy in each time Interval of a Sequence of Intervals may vary for energy transactions made in a Sequence of Intervals.

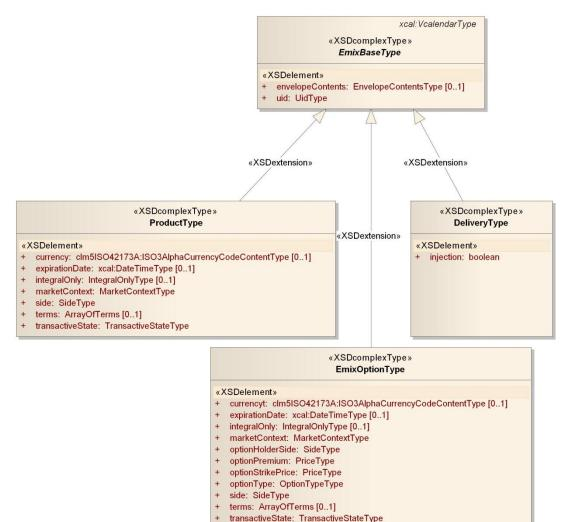
490 A Product Description included in each Interval in a Sequence could describe similar elements

491 repeatedly. Only a few elements, perhaps only price, or quantity, may change per Interval. EMIX uses the

492 WS-Calendar Sequence to specify product elements once, and then specifies which elements may vary

- 493 by the time Intervals of a Sequence. A Sequence populated with product descriptions is referred to as a
- 494 Schedule.

495 4.1 UML Summary of the EMIX Base and Extensions



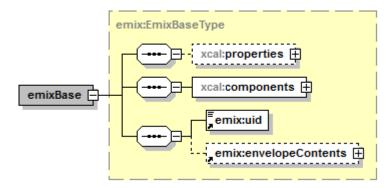
498 **4.2 The EMIX Base**

499 The EMIX Base, as defined in *Table 3-1: EMIX Core Abstract Types* and shown in Figure 4-1: UML of

500 EMIX Base and its Extensions is the foundation for the Envelopes. The EMIX Base conveys a [WS-

501 Calendar] Sequence populated with Product Descriptions. This populated Sequence, sometimes referred

to as the Schedule, provides a flexible information model for describing any energy tender or transaction.



503

504 Figure 4-2: EMIX Base Type

- 505 There are three types of Envelopes defined in EMIX: the Product, the Option, and the Delivery. Sections
- 506 4.3-4.5 define the information on the "face of the envelope", also referred to as the Intrinsic Information.
- 507 The Envelope Contents, also referred to as the Extrinsic Information, are discussed in Section 15.
- 508 Table 4-1: Elements of the EMIX Base.

Element	Definition
UID	A unique identifier for an EMIX element. Note: different markets and specifications that use EMIX may have their own rules for specifying a UID.
Schedule	A [WS-Calendar] Sequence populated with a Product Description. See Table 3-1.
Envelope Contents	The extrinsic information that may distinguish the product from being a pure commodity. See Section 3.1.5.

509 New or specialized products can be offered and transacted without changing the EMIX standard. A new

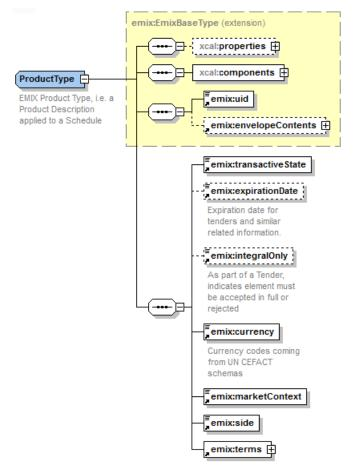
510 Type can be derived from the Product Description, be applied to a Schedule, and conveyed with EMIX

511 Envelope.

512 4.3 The EMIX Product

513 The EMIX Product is derived from the EMIX Base type and conveys a Schedule as described in Section

4.2. Section 2.1.1 discusses terminology and characteristics of a Product as defined in this specification.



515 516

Figure 4-3: EMIX Product

- 517 The EMIX Product is the most common of the envelopes. It is used for simple tenders and agreements. It
- 518 describes specific product delivery.
- 519 Table 4-2: Elements of the EMIX Product

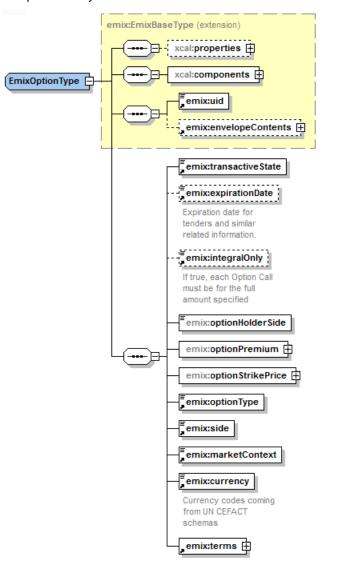
Product Element	Description
EMIX Base	Incorporated EMIX Base Type. See Table 4-1: Elements of the EMIX Base.
Transactive State	As defined in Table 3-5: Simple Semantic Elements of EMIX.
Tender Expiration Date	The date and time when a Tender expires. Meaningful only when the value of Transactive State is Tender.
Integral Only	Indicates that Schedule is accepted entirely or not at all. Meaningful only when the value of Transactive State is Tender.
Market Context	As defined in Table 3-5: Simple Semantic Elements of EMIX.
Side	Buyer or Seller.
Currency	Currency denominating product, <i>Table 3-5: Simple Semantic Elements of EMIX.</i>
Terms	A collection of business and performance rules that define the product offering. See Section 5, "EMIX Terms".

520 **4.4 The EMIX Option**

521 The EMIX Option is an elaboration of the EMIX Product described above. An option is an instrument that

522 gives the buyer the right, but not the obligation, to buy or sell a product at a set price during given time 523 windows. Many typical energy agreements, including demand response and reserves, include elements

524 that would give them the name option in any other market.



525 526

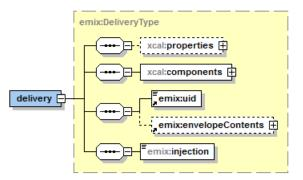
Figure 4-4: EMIX Option Type

- 527 The EMIX Option also conveys specific availability and performance. The "face of the Envelope" contains
- 528 additional information to support these requirements.
- 529 Table 4-3: EMIX Option Elements another "Face of the Envelope"

Option Element	Description
EMIX Base	Incorporated EMIX Base Type. See Table 4-1: Elements of the EMIX Base.
Transactive State	As defined in Table 3-5: Simple Semantic Elements of EMIX.
Tender Expiration Date	The date and time when a Tender expires. Meaningful only when the value of Transactive State is Tender.

Option Element	Description
Market Context	As defined in Table 3-5: Simple Semantic Elements of EMIX.
Currency	Currency denominating product, <i>Table 3-5: Simple Semantic Elements</i> of <i>EMIX</i> .
Terms	A collection of business and performance rules that define the product offering. See Section 5, "EMIX Terms".
Integral Only	Indicates that a Schedule is accepted entirely or not at all. Meaningful only when the value of Transactive State is Tender.
Option Exercise Schedule	The schedule of time windows for the option expressed using the "Availability Schedule" in Terms. See Section 5.2.
Option Holder Side	The side which enjoys the benefit of choosing whether to exercise the terms specified in the option.
Option Premium	The Price paid by the Option Holder Side for the rights involved.
Option Strike Price	The Price that the Option Holder Side pays to exercise the option.
Exercise Lead Time	The minimum Duration in advance of a proposed response that a notification will be accepted for the exercise of the option. Expressed using the "Minimum Notification Duration" in Terms. See Section 5.1.
Side	Identifies whether information originator is on the Buy or Sell side.
Option Type	An enumerated list of Option types.

530 4.5 EMIX Delivery



531 532

Figure 4-5: Delivery

- In any market, order must be matched to delivery. EMIX Delivery reports the historical delivery of productover time.
- 535 Table 4-4: Elements of the EMIX Delivery

Delivery Element	Description
EMIX Base	Incorporated EMIX Base Type. See <i>Table 4-1: Elements of the EMIX</i> Base.
Injection	True means positive Delivery is injection into the grid. False means positive Delivery is extraction from Grid

536 5 EMIX Terms

537 EMIX Products can be subject to a number of Terms and Market Requirements. These Terms can apply 538 at each transactive state. Terms are extensible, so additional schemas, specifications, and standards can 539 extend the list while remaining in conformance.

540 Terms are extrinsic to the product delivery but affect how a partner may request performance of a service.

541 Terms may originate in the basic mechanical needs of the Resource or in the business needs of the

source. These Terms can affect the market value of the resource or the repeated invocation of a

resource. It is possible for a given underlying resource to be offered to the market with different terms and

544 therefore different values.

545 **5.1 EMIX Performance Oriented Terms**

546 Some terms indicate the ability of a side to perform. As many market interactions may have a penalty for

547 non-performance or for performance that is not timely, it is essential for parties using EMIX information to

548 negotiate services to be able to define performance.

549

Term	Description
Minimum Response Duration	The shortest Duration for which a request will be accepted.
Maximum Response Duration	The longest Duration for which a request will be accepted.
Minimum Recovery Duration	The minimum Duration after completion of a response before a new response can be begun.
Minimum Duration Between Invocations	The minimum Duration between successive responses that will be accepted.
Minimum Notification Duration	The minimum Duration in advance of a proposed response that a notification will be accepted.
Maximum Notification Duration	The maximum Duration in advance of a proposed response that a notification will be accepted.
Response Time	Duration required from receipt of a request to supplying the full requested level of response; i.e., notification time plus response time.
Maximum Invocations Per Duration	Maximum number of requests for response that will be accepted during a Duration.
Maximum Consecutive Durations	Maximum consecutive Durations in which a notification will be accepted; e.g., it will not accept requests on more than three consecutive days.
Maximum Run Duration	Maximum acceptable Duration for a proposed response
Minimum Run Duration	Minimum acceptable Duration for a proposed response

Table 5-1: Performance-Orie	ented Terms
	nitou ronno

550 5.2 EMIX Schedule Oriented Terms

551 Schedule related terms indicate schedules when a product may be available or when an interaction may

552 occur. A product may only be available on weekends, or a party may not be able to respond outside of 553 normal office hours.

554

Table 5-2: Schedule-Oriented Terms

Term	Description
Availability Schedule	A schedule of time windows during which a response may be scheduled. A scheduled Duration must be entirely within a single instance of an availability window.
Unavailability Schedule	A schedule of time windows for which no request for response will be accepted. No part of a requested Duration must coincide with an unavailability window.
Notification Schedule	A schedule of time windows during which requests can be made.

555 **5.3 Market Requirements**

556 Market Requirements are terms tied to the economic expectations expressed in certain market tenders.

557 Market Requirements are the market portion of Terms, i.e., they are used to state the offeror's

558 expectations about a tender. It is possible for a given underlying resource to be offered to the market with 559 different Requirements and therefore different values.

560

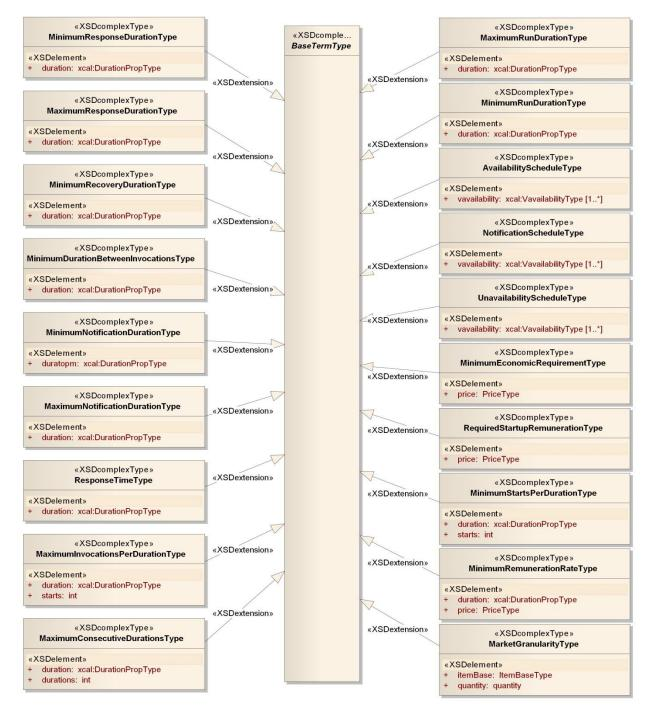
Table 5-3: Market Requirements for EMIX Products
--

Market Requirement	Description	
Market Granularity	The size of a market "bundle". For example, a Market with a granularity of 10 MW, will only accept tenders, process transactions, and pay for delivery of Power in multiples of 10MW.	
Minimum Economic Requirement	Minimum net remuneration for any single response	
Required Startup Remuneration	Minimum remuneration required for initiating a response.	
Minimum Starts Per Duration	The fewest requests that the resource will accept during any Duration.	
Minimum Remuneration Rate	mum Remuneration Rate Minimum remuneration acceptable per stated Duration of response. For example, a minimum remuneration of \$100 per hour.	

561 **5.4 Extensibility of Terms**

562 The EMIX Terms above are not tied to any particular kind of Product or Resource. All are based on the 563 abstract Base Term type. Specifications that require additional terms can create them by extending the 564 Base Term Type to create new terms.

565 Specific Terms for use with Power Products created by extending the Base Term Type are found in *Table* 566 *13-2: Terms unique to Power Resources.*



567

568 Figure 5-1: Summary of EMIX Terms

569 6 Schedules in EMIX: Intervals, Gluons, and WS 570 Calendar

571 This section discusses how EMIX uses **[WS-Calendar]** to create Schedules. EMIX does not "schedule". 572 EMIX includes information to communicate Schedules. Algorithms and methods are completely outside

573 the scope of EMIX. EMIX uses **[WS-Calendar]** to create information models that describe schedules and

- that are populated with Product Descriptions. The Semantics drawn from **[WS-Calendar]** are summarized in *Table 3-4: WS-Calendar defined Terms used in EMIX.* This section describes how EMIX uses the
- 576 recombination and conformance rules from **[WS-Calendar]** to create Schedules.

577 6.1 Intervals, Gluons, and Sequences

578 Types derived from the abstract EMIX Base contain a Schedule created by populating a Sequence with 579 Product Descriptions. The terms Duration, Interval, Sequence, and Gluon are defined in **[WS-Calendar]**. 580 **[WS-Calendar]** defines a model for inheritance wherein a fixed description of a product is refined with 581 additional information as it becomes actionable. The Intervals in a Sequence can inherit information from

- 582 a Gluon related to that Sequence.
- 583 The iCalendar standard, with which **[WS-Calendar]** conforms, is an information model of a "bag of
- 584 Components". Each Component can include an attachment for passing some kind of information.
- 585 Intervals and Gluons are two of the [WS-Calendar] Components. The schema type for Product
- 586 Descriptions is derived from the attachment so Product Description-derived types are valid contents of 587 these Components.
- 588 In **[WS-Calendar]**, a Gluon relates to a Sequence by relating to a specific Designated Interval within that
- 589 sequence. All other Intervals have defined temporal relationships, directly or indirectly, to the Designated
- 590 Interval. If a Gluon contains a start date and time, that start date and time is inherited only by the
- 591 Designated Interval; the start dates and times for all other Intervals in the Sequence can be computed 592 from that single date and time. In this way, a set of Intervals containing EMIX Product Descriptions can
- 593 define what is in effect a schedule sub-routine, invoked by starting the Designated Interval.
- 594 In EMIX, when a Gluon contains a Product Description, it can then be inherited by each of the Intervals. If 595 an Interval already contains a Product Description, then it refuses the Inheritance from the Gluon. This 596 model of inheritance mimics that defined in **[WS-Calendar]** for inheriting Duration.
- 597 Duration, Product Description, Price, and Quantity for each Interval in a Sequence can each be inherited 598 from a Gluon in EMIX. The Start Date and Time can be inherited only by the Designated Interval. This 599 follows and extends the rules of inheritance defined in **[WS-Calendar]**.
- 600 There is no requirement for the Designated Interval to be the "first" interval. If a Sequence describes a
- ramp-up, peak operation (of whatever service), and ramp down, it may be more useful to designate the
- 602 Interval containing peak operation. In this scenario, the Durations of all Intervals other than the
- 603 Designated Interval may be fixed, that is encoded in each interval. A communication to "start" the 604 Sequence, then, could contain the start date and time and the run Duration.
- 605 The rules of inheritance are described in *Section 17.1 EMIX Conformance with* [WS-Calendar.
- 606 Inheritance in **[WS-Calendar]** is described in that specification.

607 6.2 Availability (Vavailability) and Temporal Granularity

608 **[WS-Calendar]** defines the expression of the Vavailability information model for repeating instances of 609 time (Availability Windows) within a period that may or may not have an end date. Vavailability is a 610 Component of iCalendar. EMIX uses Vavailability primarily in Terms.

- 611 One party MAY use Vavailability to indicate to another party when a service can be requested. This may
- be a contracted part of an EMIX Option or it may define the Demand Response window (afternoons
- 613 during summer months) of a regulated tariff. EMIX does not define the interactions or negotiations that
- 614 lead to either of those circumstances.

- Availability communicates acceptable schedule times for Sequences. The semantics of scheduling a 615
- Sequence to comply with previously stated Availability in [WS-Calendar] is that the Designated Interval 616
- 617 must be inside one of the Availability Windows. While it is possible that not all information regarding
- 618 Intervals in a Sequence may be exposed in interactions, a party requesting an EMIX product does know
- 619 the Duration and Start Date and Time of the Designated Interval.
- 620 WS-Calendar EMIX are information models, and do not create market rules or define interactions. The
- 621 specification makes no statement about how a market, or even how a market participant handles receipt
- 622 of a Schedule which does not comply with a stated availability. Such an Availability and Schedule are
- likely in separate communications, each containing valid informational artifacts. The word "comply" in the 623
- previous paragraph describes the meaning of the information exchanged, and not any behavior or market 624
- 625 rule.
- Again, see [WS-Calendar] for a complete description. 626

6.3 Temporal Granularity 627

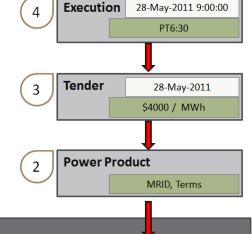
628 [WS-Calendar] defines temporal Granularity which is expressed as a Duration. When Granularity is 629 applied to a Vavailability object, then:

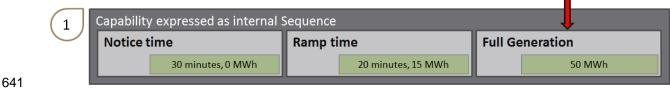
- 630 1) The valid start times are offsets from the start of the availability window that are integral multiples 631 of that duration. For an Availability of 14:00 to 16:00, with a granularity of fifteen minutes 632
- "PT15M", there are 8 valid starting times (14:00, 14:15, 14:30, 14:45, 15:00, 15:15, 15:30, 15:45). 633 2) If duration is specified by the requestor, it must be an integral multiple of the Granularity. In the
 - example above, "PT15M", "PT30M", "PT45M", "PT1H", PT1H15M", etc. are valid Durations.
- 634 3) The Start Date and Time plus the Duration must complete no later than the end of the Availability 635 636 window.

6.4 Illustration of WS-Calendar and EMIX 637

638 The illustration below provides a model demonstrating a sequence of three Intervals, and the successive 639 application of Gluons to bring them to market.

- 640
- 1. Party defines sequence offering Power to market.
- 2. Gluon references Interval, private Intervals described in Terms
- 3. Tender uses gluon to reference existing Schedule and Terms, using Availability to indicate a time window, and stating the asking price.
- 4. External reference to Tender executes contract. Start date and time (9:00) and Duration (6 hours, 30 minutes) are set in Sequence (1) as per WS-Calendar inheritance rules





642

Figure 6-1: EMIX Schedule and Building a Product

7 Standardizing Terms for Market Context

In any market context, there are standing terms and expectations about product offerings. If these
standing terms and expectations are not known, many exchanges need to occur of products that do not
meet those expectations. If those expectations are only known by local knowledge, then then national and
international products need to be re-configured for each local market that they enter. If all market
information is transmitted in every information exchange, messages based on EMIX would be repetitious.

649 As defined in *Table 3-5: Simple Semantic Elements of EMIX*, a Market Context is no more than a URI

uniquely identifying a source for market terms, market rules, market prices, etc. This section defines an

information model for the common rules and expectations for all interactions within a single MarketContext.

653 **7.1 Overview of Standard Terms**

654 Standard Terms defines an information model for exchanging these common expectations outside of any

- single product-related artifact. The TC acknowledges that these can be only a small portion the totalmarket rules.
- The basis of Standard Terms is the Standard Terms Set shown in the following table.
- 658 Table 7-1: Elements of the Standard Term Set

Component	Description	
Terms	A collection of Terms as defined in Section 5: EMIX Terms.	
Availability	[WS-Calendar] Vavailability (see Table 3-4: WS-Calendar defined Terms used in EMIX) indicating when this Market Term Set is valid, i.e., weekdays from 11:00 AM to 6:00 PM If absent, the Market Term Set is valid at all times.	
Non-Standard Terms Handling	A string enumeration indicating how to handle terms received that are different than those in the Market Term Set. Permissible values are: Reject (the information artifact), Ignore (the terms), Must Understand, Must Accept.	
Side	"Buy" or "Sell". Note: Some Terms can have different interpretations based on who is offering them. A Buyer may indicate "meet or exceed" while a seller expressing the same term may indicate "no worse than".	

659 Standard Terms Sets can be assembled with other information to create the Standard Terms shown in 660 the following table.

661 Table 7-2: Elements of Standard Terms

Element	Description	
Market Context	URI uniquely identifying context, per Table 3-5: Simple Semantic Elements of EMIX.	
Standard Terms Set	Zero (0) to many. As defined in Table 1-1	
Product Description	As defined in <i>Table 10-1: Summary of Power Product Description Types</i> . If present, this is the only Product Description in this market context. If Product Quantity is included, it SHALL be ignored.	
Temporal Granularity	emporal Granularity As defined in [WS-Calendar] . For example, this may be the temporal granularity of market; i.e., a 5-minute market operates in 5-minute chunks, w a fixed offset from the beginning of the Availability time window.	

Element	Description	
Time Zone	TZID as defined in [WS-Calendar]. Time Zone for communications in this market. Note: this applies to "floating" time, that is expressions of time that are not in UTC or do not have a Time Zone indicated.	
Currency	Currency for all information models. If present, becomes the default for all information models. As defined in Table 3-5: Simple Semantic Elements of EMIX.	
Non-Standard Terms Handling	As defined in Table 7-1: Elements of the Standard Term Set	

662 Specifications that claim conformance with EMIX MAY define inheritance patterns by which EMIX 663 compliant information models inherit certain information from the Standard Terms.

«XSDcomplexType» StandardTermsType

«XSDelement»

- + currency: clm5ISO42173A:ISO3AlphaCurrencyCodeContentType [0..1]
- + granularity: xcal:granularity [0..1]
- + marketContext: MarketContextType
- + marketContextName: MarketContextNameType [0..1]
- + nonStandardTermsHandling: NonStandardTermsHandlingType [0..1]
- + productDescription: ProductDescriptionType [0..1]
- + standardTermsSet: StandardTermsSetType [0..-1]
- + tzid: xcal:tzid [0..1]

«XSDcomplexType» StandardTermsSetType

«XSDelement»

- + nonStandardTermsHandling: NonStandardTermsHandlingType
- + side: SideType [0..1]
- + terms: ArrayOfTerms
- + vavailability: xcal:vavailability [0..1]

N	«enumeration» onStandardTermsHandlingType
	mustAccept ignore mustUnderstand reject
	«XSDcomplexType» ArrayOfTerms
«X	SDelement»

+ baseTerm: BaseTermType [0..-1]

664

8 666 8 Extending EMIX for Electrical Power

667 EMIX provides an abstract information model that can be extended to convey Price and Product 668 information for commodities whose value varies with the time and location of delivery.

The EMIX Power schema (POWER.XSD) can be viewed as the first extension of EMIX into a particular
 domain. The schema extends the Base EMIX Product Descriptions to define a variety of power products,
 in particular extending the Item Base to create Items for Real Power, Apparent Power, and Reactive

672 Power among others. The schema derives new Product Descriptions products with ways to describe

- 673 levels and tiers.
- 674 Electrical power markets have their own definitions for where the transaction occurs. The EMIX Power 675 schema (POWER.XSD) extends the EMIX Interface to accommodate these definitions.
- The resulting extensions can populate a Schedule and define EMIX Products, Options, and Delivery.

677 8.1 EMIX Interfaces for Power

678 Every market transaction occurs at an interface, where beneficial rights to or use of a product are

transferred between buyer and seller. This is often the point at which the flow of product is measured although it may not be.

681 In power markets, described in the sections below, the Interface can be a node or meter, an aggregation

of nodes or meters, a pair of nodes, or a geographic area. The Service area defined in the underlying

- 683 EMIX.XSD schema is also available for use by power-based products.
- 684 Table 8-1: Elemental types of EMIX Interfaces defined in POWER

Elemental Type	Description
MRID	As defined in the [IEC TC57] , can identify a physical device that may be a Customer Meter or other types of End Devices."
Node	As defined in the [IEC TC57] , a place where something changes (often ownership) or connects on the grid. Many nodes are associated with meters, but not all are.

685 Power Interfaces are, for the most part, named instances of one of the elements above included in the 686 EMIX Interface.

687 Table 8-2: EMIX Interfaces defined in POWER

Power Interface	Description
EMIX Interface	Each of the interfaces below derives from the abstract class as defined in .
	Table 3-3: The EMIX Interface.
Service Area	Inherited from EMIX schema. See .
	Table 3-3: The EMIX Interface.
End Device Asset	Physical device or devices, which could be meters or other types of devices that may be of interest. Examples of End Device Assets include a Meter Asset that can perform metering, load management, connect/disconnect, accounting functions, etc. Some End Device Assets may be connected to a Meter Asset.
Meter Asset	Physical device or devices that perform the role of the meter.
Pricing Node (PNode)	Pricing location for which market participants submit their bids, offers, buy/sell CRRs, and settle. Note: a pricing node is directly associated with a connectivity node.

Power Interface	Description
Aggregated Pricing Node	Specialized type of Pricing Node used to model items such as system zone, default price zone, custom price zone, control area, aggregated generation, aggregated participating load, aggregated non-participating load, trading hub, or DCA zone.
Service Location	A location on the network where the ownership of the service changes hands, expressed as a [GML] Abstract Feature. Note: it potentially has many Service Delivery Points, delivering service in accordance with a Customer Agreement. Each Service Location may have zero to many Meter Assets.
Service Delivery Point	Logical point on the network where the ownership of the service changes hands. There is only one Service Location for each Service Delivery Point, delivering service in accordance with a Customer Agreement. Used at the place where a meter may be installed. Each Service Delivery Point may have zero to many Meter Assets.
Transport Interface	Delineates the edges at either end of a transport segment. Note: unique among Interfaces in that it names two Nodes rather than one: point of receipt and point of delivery.

688 See Figure 3-3: Summary of EMIX Interfaces including both Emix and Power for all Interfaces defined in 689 this specification.

690 8.2 Power Items derived from Item Base

Types derived from the abstract Item Base type are used not only to quantify the items, but potential attributes of items as well.

693 8.2.1 Power Items

The POWER.XSD schema defines a number of items to define the exchange of POWER. These Power Items are derived from the abstract Power Item, itself derived from Item Base.

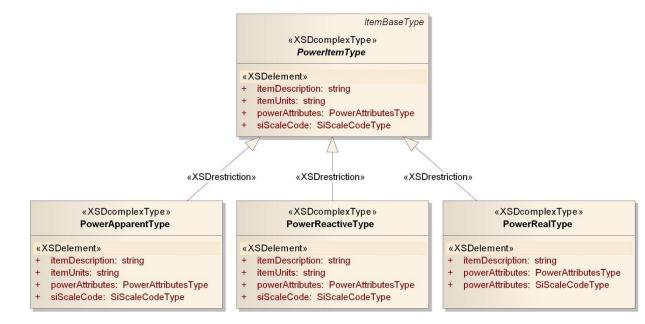
696 Table 8-3: Elements of the Power Item

Power Element	Description
Item Base	Abstract Item as defined in Table 4-1: Elements of the EMIX Base.
Item Description	Name of the Power Item.
Item Units	String representation of Units.
Scale Code	Alphabetic representations of Scale from the SI Scale code list; e.g., M for Mega, K for Kilo, etc.
Power Attributes	Gross attributes of Power: AC/DC, Hertz, nominal Voltage.

697 The named Items derived from the Power Item type are shown in the table below.

698 Table 8-4: Defined Power Items

Item Name	Units	Description
Real Power	W or J/s	Real power, expressed in Watts (W) or Joules/second (J/s).
Reactive Power	VAR	Reactive power, expressed in volt-amperes reactive (VAR).
Apparent Power	VA	Apparent power, expressed in volt-amperes (VA).



701 Figure 8-1: UML Summary of Power Items

702 8.3 Energy Items derived from Item Base

Types derived from the abstract Item Base type are used not only to quantify the items, but potentialattributes of Energy as well.

705 8.3.1 Energy Items

- The POWER.XSD schema defines a number of items to define the exchange of electrical energy. These
- For Energy Items are derived from the abstract Energy Item, itself derived from Item Base. The following tableenumerates the Energy Elements.
- 709 Table 8-5: Elements of the Energy Item

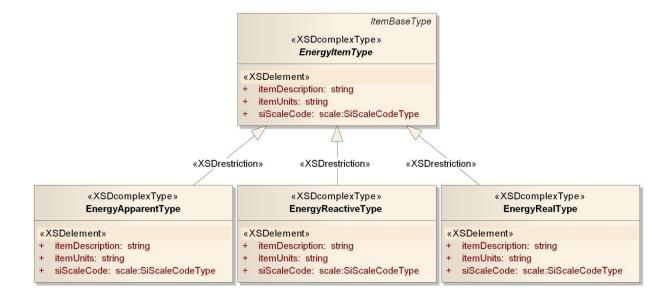
Energy Element	Description
Item Base	Abstract Item as defined in Table 4-1: Elements of the EMIX Base.
Item Description	Name of the Energy Item.
Item Units	String representation of Units.
Scale Code	Alphabetic representations of Scale from the SI Scale code list; e.g., M for Mega, K for Kilo, etc.

- The named Items derived from the Energy Item type are shown in the following table.
- 711 Table 8-6: Defined Energy Items

Item Name	Units	Description
Real Energy	Wh or J	Real energy, expressed in Watt Hours (Wh) or Joules (J).
Reactive Energy	VARh	Reactive energy, expressed in volt-amperes reactive hours (VARh).
Apparent Energy	VAh	Apparent energy, expressed in volt-ampere hours (VAh).

713 8.3.2 Illustrative Diagram of Energy Items

- 714 Many types in POWER.XSD derive from the Item Base. Figure 8-2 shows the Energy Item Type, from
- which Real Energy, Apparent Energy, and Reactive Energy are derived.



716 717

Figure 8-2: UML summary of Energy Item Types

718 8.4 Other Item-derived types

- Voltage is another type in POWER.XSD derived directly from the underlying Item Base. The Elements ofVoltage are shown in the table below.
- 721 Table 8-7: Voltage as an Item

Voltage Element	Description
Item Base	Abstract Item as defined in Table 4-1: Elements of the EMIX Base.
Item Description	Voltage
Item Units	V
Scale Code	Alphabetic representations of Scale from the SI Scale code list; e.g., M for Mega, K for Kilo, etc.

9 EMIX Power Product Descriptions

This section provides a guide to the rest of the Specification.

725 Electrical power and energy must be described precisely as it comes to market. Different products can

726 provide total power, real power, or reactive power. Products delivering the same Power at a different

voltage, or in DC rather than AC, may be valued differently. For the convenience of the readers, terms associated with electrical power and energy, and the relationships between them, are reviewed in

- Appendix E.
- T30 EMIX provides an information model for exchanging Price and Product information for power and energy
- markets, where the value of the Products is tied closely to the time of delivery. EMIX Power defines
 specific EMIX Products for Power delivery. EMIX Resources define capabilities that could be brought to
- 733 market and the performance characteristics those resources will have, and thus enable a buyer to
- 734 determine with which resources to seek agreements.
- EMIX Products consist of Product Descriptions applied to the EMIX Base Product. There are threeclasses of Product Description defined as:
- 737 1) Power Product Descriptions
- 738 2) Resource Offer Descriptions
- 739 3) Transport Product Descriptions
- 740 EMIX Power Products are defined using standard attribute definitions from **[IEC TC57]**, where the 741 canonical definitions also reside.

742 **9.1 Power Product Descriptions**

- 743 Power can be bought under terms that specify the energy and its rate of delivery (power), or made 744 available for use up to the maximum amount deliverable by the in-place infrastructure (also known as
- 44 available for use up to the maximum amount deriverable by the in-place infrastructure (also known)
 745 "Full Requirements Power"). While the underlying commodity good is identical, the Product is
- 746 differentiated based on how it is purchased. Common distinctions include:
- a) Specify the rate of delivery over a Duration.
- b) Specify the amount of energy over an Interval with no restrictions on the rate of delivery at any instant within the Interval.
- 750 c) Made available as Full Requirements Power, the same as b, except that the amount of energy transacted is measured after delivery.
- 752 Product Descriptions for transacting Power are found in Section 10 "Power Product Descriptions"

753 9.2 Resource Offer Descriptions

- Resources include generators that can produce power and other services, storage devices that can consume, store and then produce power, and loads that produce power through load curtailment.
- A Resource Offer describes both the characteristics of the resource and the prices and quantities of
- 757 products and services offered as described in Section 13: *Energy Resources*.

758 9.3 Transport Product Descriptions

Product Transport provides for the transport of a product from one Interface location to another generally

vising transmission and distribution facilities. Transport prices may cover recovery of investment and

energy loses incurred during transport as well as congestion prices. A single price may characterize a

- 762 Transport Product or a set of charges. Product descriptions for Transport are discussed in Section 11
- 763 Power Transport Product Description.

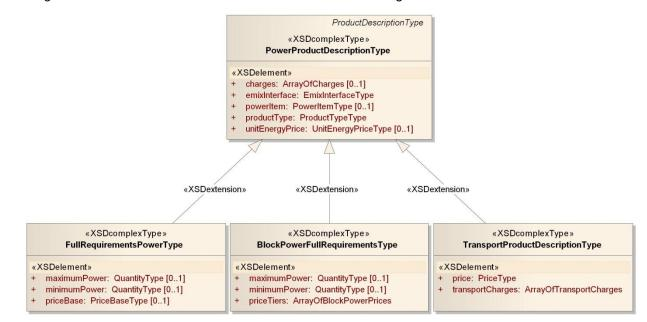
764 **10 Power Product Descriptions**

765 The information model in this section is described in POWER-PRODUCTS.XSD

766 Almost all Power Products are based on core abstract class, the Power Product Description. The Power

767 Products also share core semantic elements, used throughout the Descriptions and their associated

768 charges. Several of these were described in Section 8: Extending EMIX for Electrical Power.



769

771 **10.1 Overview of Power Product Descriptions**

The following sections define the Power Product Descriptions. A summary of those descriptions is

773 provided in the following table..

774

Table 10-1: Summary of Power Product Description Types

Name	Description
Product Description	All Power Product Descriptions are derived from the EMIX base Product Description type See <i>Table 3-1: EMIX Core Abstract Types</i> .
Power Product Description	Used for simple power transactions; also used as template for other Power Product Description Types. After a specified duration, energy has been delivered at a price per unit of energy.
Full Requirements Power	Used to provide for full requirements of buyer. Simple price, will supply all used. Demand Charges optional. Often used in retail residential rates.
Block Power Full Requirements	Used to provide for full requirements of buyer in "blocks". Price is constant within a block, but changes as each block is used during a period. Demand Charges MAY be included. Often used in retail residential rates.

⁷⁷⁰ Figure 10-1: UML Summary of Power Product Descriptions

Name	Description
Transport Product	Used for charges and revenue related to Transport Services for a Power Product; i.e., the movement of Power through Transmission and Distribution. The Interface used matches a segment of the transport infrastructure, usually identified by an injection node and a delivery node. Transport Products are discussed in Section 11.
TeMIX Power	Used for a specific sized block of Power at a constant rate of delivery. Derived directly from EMIX Product Description rather than Power Product Description because only Price and Quantity are required.

775 **10.1.1 Enumerated Power Contract Types**

776 Because different Power Product Descriptions use the same informational elements, and because

different transaction states may not require all elements be present in every exchange, each Power

- Product Description includes a Power Contract Type. Different Power Contract Types MAY have different application of the second second
- conformance requirements in different market contexts.
- 780

Power Contract Type	Note
Energy	Block of Energy.
Transport	Block of Transport.
Energy Option	Option for Block of Energy.
Transport Option	Option for Block of Transport.
Full Requirements Power	Used for supplier to provide for full requirements of buyer. Simple price, will supply all used. Often used in retail residential rates.
Full Requirements Power with Demand Charge	Similar to Full Requirements except specific and perhaps recurring Demand Charges are incurred for exceeding set demand limit(s).
Full Requirements Power with Maximum and Minimum	Customer must draw power at no less than the minimum rate and no more than the maximum rate during any measurement Interval.
Hourly Day Ahead Pricing	Same as Full Requirements Power but prices potentially change each hour.
Ex-Ante Real Time Price	Used to report prices after the fact.
Time of Use Pricing	Strategy where the price may change based on time of day on a schedule set by the provider. The provider may define schedule and pricing differences depending upon day of week, holiday or not, month of year and season.
Transport Service	Used to acquire Transport including factors for congestion, loss, charges, fees, etc.
Congestion Revenue Rights	Used to hedge against future Transport / Congestion costs.
Regulation Up	Instructed Injection of Energy to Grid.
Regulation Down	Instructed Decrease of Energy to Grid.
Spinning Reserve	Synchronized Reserve Product

Power Contract Type	Note
Non Spinning Reserve	Non Synchronized Reserve Product

781 The Power Contract Type MAY be extended per the extensibility rules. See Appendix B-1 for a discussion 782 of extending string enumerations.

783 **10.1.2 Power Product Charges**

Power Products are often encumbered with a number of special charges. Some charges may be intrinsic
 to the product, and specifically incorporated into the Power Product Descriptions below. Others arise from
 specific market conditions and can be applied through a generic charges collection.

Each of the products from Table 10-2, with the exception of TeMIX, can be subject to one or more Power
Charges. All Charges are based on the Base Charge abstract type, meaning markets that require nonstandard Charges have the means to define extensions to the set of Power Charges.

- 790 Table 10-3 summarizes the Power Product Charges.
- 791

Table	10-3:	Power	Product	Charges
-------	-------	-------	---------	---------

Charge Type	Description
Base Charge	Null abstract type from which all charges are derived.
Block Power Price	A Price and a Maximum Energy Quantity. When arranged in order by Maximum Energy Quantity, they represent a set or prices for different levels of Energy.
Demand Charge	Charges meant to offset infrastructure needed to support peak use. The structure that describes a Demand Charge is described in Section 10.1.2.1.

792 **10.1.2.1 Demand Charges**

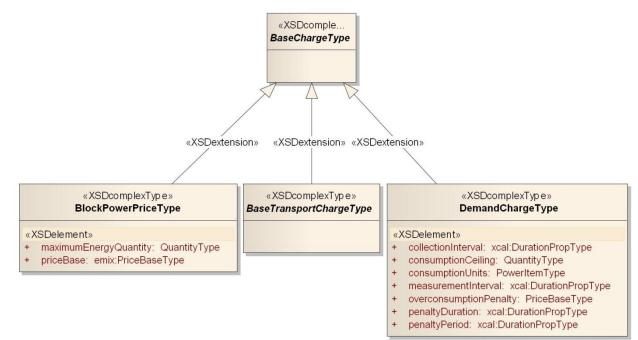
The Demand Charge as defined above has a more complex structure than the other Charges. The Demand Charge is defined in *Table 10-4: Elements of Demand Charges.*

795

Table 10-4: Elements of Demand Charges

Demand Charge Element	Description
Consumption Units	Units of product consumed upon which Demand Charges will be computed.
Consumption Ceiling	Below this quantity, a Consumption Penalty is not applied.
Consumption Penalty	Incremental charge applied if Consumption Ceiling Floor is exceeded.
Measurement Interval	Duration over which average peak demand is measured (e.g., 15 minutes, 30 minutes)
Collection Interval	Collection of Measurement Intervals. Consumption Penalty is based on single highest average peak demand taken from all the Measurement Intervals contained in the Collection Interval.
Penalty Period	Duration to which the Penalty applies, often a billing cycle.
Penalty Duration	Duration during which consecutive Consumption Penalties will continue to be applied after incurred.

797 10.1.2.2 Summary of Power Product Charges



798

799 Figure 10-2: UML Summary of Power Product Charges

800 10.2 The Power Product Description

- The Base Power Contract is the foundation for all the other Power Contracts. Each of them has the characteristics of the Base Power Contract plus their own additional elements:
- 803

Table 10-5: Base Power Product Description
--

Name	Description
Product Description	Base type for derivation. See Table 3-1: EMIX Core Abstract Types.
Power Product Type	Used to determine conformance and processing. See Table 10-2
EMIX Interface	See Table 8-2: EMIX Interfaces defined in POWER.
Unit Energy Price	Price Base, see Table 3-2: Elements derived from Price Base.
Power Item	See Table 8-4: Defined Power Items.
Charges	Any number of Charges as defined in <i>Table 10-3: Power Product Charges</i>

Each Power Product is applied to the EMIX Base Product before it is fully described. Because each
 element can be set for the whole Sequence, or applied to individual Intervals, each can vary over time.

806 **10.3 Full Requirements Power**

Full Requirements Power products are the traditional "all-you-can-eat" electrical contract. Maximum
 delivery is limited by the physical infrastructure. Demand Charges may apply. This type of product often
 appears in Residential markets.

810 As well as the attributes in the base Power Contract, the Full Requirements Product has the elements 811 defined below.

812

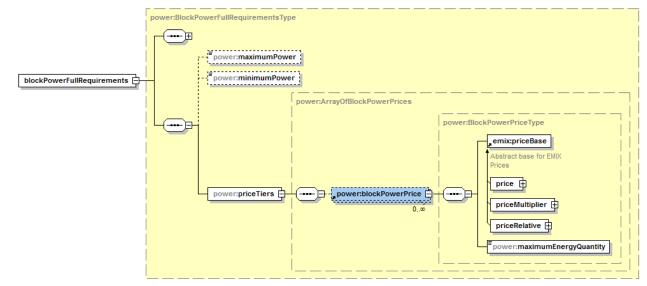
Table 10-6: Full Requirements Power Product Description

Name	Description
Power Product Description	As described in Table 10-5: Base Power Product Description.
Maximum Power	The most power available for transacting during the period. Often determined by physical limits.
Minimum Power	The least power that must be transacted during the Interval. Buyer is responsible for making up the difference if the stated value is not consumed.

813 **10.4 Block Power Full Requirements**

814 Block Power Full Requirements products provide for full buyer requirement, but prices the power in

- 815 "blocks". Price is constant within a block, but each block may have a different price within a period.
- 816 Demand Charges MAY be included. This type of Product is often used in retail residential rates.



817

818

Figure 10-3: Block Power Full Requirements

- 819 As well as the attributes in the base Power Contract, the Block Power Full Requirements Product has 820 these additional elements:
- 821

Table 10-7: Block Power Full Requirements

Block Power Element	Description
Power Product Description	As described in Table 10-5: Base Power Product Description.
Maximum Power	Denominates the most power available for transacting during the period.
Minimum Power	Denominates the least power that must be transacted during the Interval. Buyer is responsible for making up the difference if the stated value is not consumed.
Price Tiers	Any number of Block Power Prices as described in <i>Table 10-3: Power Product Charges.</i>

822 **10.5 TeMIX Power Product**

The TeMIX (Transactive Energy Market Information Exchange) is a model for balancing power markets with pure economic trading. It uses the simplest of the Power Product Descriptions. 825 The TeMIX profile allows only specific tenders and transactions for block power on defined Intervals of

time. Tenders may be offered by any party to any other party, as market rules and regulations may allow.

- 827 Any party can be a buyer, seller, or both. Transactions may include call and put options. TeMIX Options
- 828 perform a similar function to demand response contracts or ancillary service contracts where an operator 829 has dispatch control over the exercise of the option. TeMIX products also include transmission and
- 830 distribution (transport) products.
- TeMIX tenders and transactions can support dynamic tariffs by retail providers to retail customers. TeMIX
 is designed for interval metering where delivery can be accurately measured. The simplified information
 model and services of the TeMIX profile also support increased automation of transactions using the
 computer and communications technology of the smart grid.
- TeMIX Products are specified by Power (rate of delivery of energy) over an Interval. TeMIX Products are
 obligations in that a TeMIX Product is a commitment by the seller to deliver and the buyer to take the
 Power (Energy) over the Interval. When the Interval includes more than one measurement or metering
 Interval, the TeMIX product is defined as a constant rate over each of those metering Intervals. An
- example is the sale of 1 MW tomorrow between 3 and 5 PM that may be measured every 15 minutes
- 840 (The energy is 1 MWh). The power in each 15 minute Interval is 2 MW and the Energy in each 15 minute
- 841 Interval is 0.25 MWh. A position in a TeMIX product may be sold or added to. Depending on local market
- rules, differences between the Power purchased and the actual delivery may be delivered from or to spot
- 843 markets at spot market prices.
- TeMIX is derived directly from the base Product Description because TeMIX is simpler and with less
- 845 optionality than other Power Product Descriptions.
- 846

Table 10-8: TeMIX Power Product Description

TeMIX Element	Description
Product Description	Base type for derivation. See Table 3-1: EMIX Core Abstract Types.
Power Product Type	Used to determine conformance and processing. See Table 10-2
EMIX Interface	An EMIX Interface is any of a number of market exchange points including a point, an aggregate point, or a geographic area at which a product exchanges ownership
Price	Price per Unit of Energy. For TeMIX, this is always the actual price and not an offset.
Energy Item	Total Energy being transacted. Energy Type (Real, Apparent, or Reactive) must match Energy Type of Power Item.
Power Item	Rate of Delivery of Energy. Power Type (Real, Apparent, or Reactive) must match type of Energy Item.

847 TeMIX Product-based information exchanges are a little different from those for other products; they are

- discussed by themselves in Section 12 *Profile for Transactive Energy* (TeMIX).
- 849

11 Power Transport Product Description

851 The information model in this section is described in POWER-PRODUCTS.XSD

852 Transport costs affect the delivery of energy in all markets. Today's electrical power markets use different

terms in transmission and delivery, but the underlying elements are the same. Future markets, including

those for microgrids and virtual service providers, may not make the same distinctions between

transmission and distribution as have been made in the past. Distributed Energy Resources (DER) may

create new business models for use of the existing distribution networks.

857 **11.1 Power Transport Elements**

The information model below merges the charges and approaches used in the respective transmission and distribution networks today. It anticipates that potential source selection markets may result in

passage through multiple networks. The resulting Schedule can either stand-alone in transport products,

861 or be conveyed inside the Envelope as price support information, in support of Locational Marginal 862 Pricing (LMP).

Table	11-1:	Transport Description
labio		nunopon booonpion

Transport Product Element	Description
Point of Receipt	Where power enters a network or changes ownership.
Point of Delivery	Where power exits a network or changes ownership.
Price	As defined in Table 3-2: Elements derived from Price Base.
Transport Charges	An array of Transport Charges, as defined in .
	Table 11-2: Transport Product Charges.

There MAY be multiple instances of the above Artifacts in a single Price instance. For example, in a given transaction, power may pass through multiple distribution nodes and congestion points.

866 The items listed in the table above are each derived from the base charge type. All other charges,

867 previously described, are available for inclusion within a Transport Product.

868

Table 11-2: Transport Product Charges

Charge Type	Description
Base Transport Charge	A sub-set of Charges for Transport-related Charges. Derived from Base Charge.
Congestion Revenue Rights	A financial hedge for congestion; i.e., a forward contract for congestion revenues potentially to offset congestion charges. Also known as financial transmission rights. (Transport Charge)
Congestion Charge	The cost of purchasing the right to transfer power over a given segment of the grid. (Transport Charge)
Transport Access Fee	A simple charge (not dependent on congestion) to access transport system. (Transport Charge)
Transport Congestion Fee	Assessment per unit of energy for energy flowing from receipt to delivery point. Can be a positive or negative price. (Transport Charge)
Marginal Loss Fee	A Marginal Loss Fee is assessed per unit of energy to pay to replace Power lost during transport. (Transport Charge)

⁸⁶³

Charge Type	Description
Transport Loss Factor	A multiplier applied to a transacted quantity of energy to reduce delivery quantity due to loss during transport. (Transport Charge)
Conversion Loss Factor	A multiplier applied to a transacted quantity of energy to reduce delivery quantity due to loss as product voltage is changed or as converted from AC to DC or DC to AC. (Transport Charge)

870 11.2 UML Summary of Transport Charges





Figure 11-1: UML Summary of Transport Charges

874 12Profile for Transactive Energy (TeMIX)

- TeMIX is a profile of the EMIX Power Products. This section describes the TeMIX profile. The EMIX TC has prepared a Committee Note **[TeMIX]** that provides a context for the TeMIX profile.
- The TeMIX model is based on blocks of Power with a constant rate of delivery (subscription) over a single Interval. All TeMIX Products are transactions for Power delivered over the course of a single Interval.
- 879 Each transaction imposes an obligation on the buyer to purchase and the seller to deliver a TeMIX Power
- 880 Product. This simplicity reduces the number of products and interactions.
- 881 There are only four types of TeMIX Products:
- 882 1. TeMIX Power Product
- 883 2. TeMIX Transport Product
- 884 3. TeMIX Option Power Product
- 885 4. TeMIX Option Transport Product
- 886 The Transactive States for a TeMIX Product are:
- Indication of Interest
- Tender
- Transaction
- Delivery
- Price Publishing

A TeMIX Delivery Interval is specified by a Duration and Start Time. When a TeMIX Product specifies a set of Delivery Intervals, then the elements that do not vary by Delivery Interval may be specified in a Gluon or the Standard Terms. Each TeMIX Delivery Interval is transacted independently of the others.

895 12.1 TeMIX Overview

The rate of delivery of a TeMIX Power Product is constant over all measured (metered) Intervals within a TeMIX Delivery Interval. For example the transaction could be for 1 hour, but the meter reads every 5 minutes. These market rules are outside the scope of this specification/

- 899 For example, 1 MW of power transacted for delivery tomorrow for two hours between 3 and 5 PM
- provides 1 MWh of energy over each hour and 2 MWh over the two hours. If delivery is measured every
- 15-minutes, then the power transacted in each 15 minute Interval is 1 MW. The energy transacted in each
- 15-minute Interval is 0.25 MWh. If the energy delivered in each 15-minute Interval is greater or less than
 0.25 MWh then the balance (positive or negative) will be sold or purchased in a subsequent balancing
- 904 transaction.
- The Price of a TeMIX Product is expressed in energy units. For the example above, when the price is \$80 per MWh of energy, the extended price (cost) of 1 MW of Power for two hours between 3 and 5 PM is
- 907 \$160; the extended price for 1 MW of Power in each 15-minute Interval of the two hours is \$20.
- A TeMIX Transport Product is a subscription for Transport (transmission or distribution) to transport a
 TeMIX Power Product from one EMIX Interface to another. A TeMIX Transport Product is a subscription
 for power transport at a constant power over the interval.
- 911 A TeMIX Option Product provides the Option Holder the right to instruct the option writer to deliver (call)
- 912 or take (put) a TeMIX Power or Transport Product up to the transacted quantity (rate of delivery) of the 913 Option at a Strike Price.
- 914 TeMIX Options are either Call or Put Options on TeMIX Power and Transport Products. A TeMIX Option
- can be exercised during the Delivery Interval of the Option for any sub-Interval not smaller than the
- 916 Option Interval Granularity.

- 917 For example, a TeMIX Option for 10 MW for a Day and an Option Interval Granularly of 1-hour and an
- 918 Option Lead Time of 30 minutes would allow the Holder to exercise the option for any or all hours of the
- 919 Day at the Strike Price by giving notice 30 minutes before each hour.

920 **12.2 TeMIX Products**

- 921 The elements of a TeMIX Power and Transport Product are shown in Table 11-1: Transport Description.
- When the Product Description (from the Section *Power Product Descriptions*) is applied to the EMIX Base types, the TeMIX elements are as shown in that table.
- 924

Table 12-1: TeMIX Product Description	Table 12-	1: TeMIX Produc	t Description
---------------------------------------	-----------	-----------------	---------------

TeMIX Element	Description
Power Product Type	Enumerated type of Power Product. Used to determine conformance requirements.
EMIX Interface	The Interface where the transaction occurs. Generally, the Interface for a Power Product has one node and the Interface for a Transport Product has two nodes.
Start Date and Time	When the Interval begins.
Duration	The extent of time of the Interval.
Price	The Unit Energy Price for the Interval. TeMIX does not allow Relative Prices or Price Multipliers.
Energy Item	Total Energy (Power * Time), Real, Apparent, or Reactive, delivered over the Interval.
Power Item	Units for the Rate of Delivery of Energy for the Delivery Interval. Includes Power Attributes.
Power Quantity	Rate of Delivery of Energy for the Delivery Interval.
Transactive State	TeMIX Transactive state is conformed to Indication of Interest, Tender, Transaction, Delivery or Publish.
Currency	Currency for the exchange.
Side	Indicates which side of the agreement the information originator is on. Buy or Sell.
Expires Date	Date and Time Tender expires. Not present if the Transactive State is anything other than Tender.
Envelope	As defined in Section 3.1.5: The Envelope Contents.

925

The TeMIX Option extends the TeMIX Product by adding these additional elements:

926

Table 12-2: TeMIX Power Option Product Description

TeMIX Element	Description
Option Holder Side	The side (buy or sell side of the option) which enjoys the benefit of choosing whether or not to exercise the option. The other side is the option writer.
Option Strike Price	The price at which the Option Holder can require option writer to deliver.
Exercise Lead Time	(Term) The Minimum Notification Duration expressed as an EMIX Term.
Option Exercise Schedule	(Term) The Availability Schedule expressed as an EMIX Term.

TeMIX Element	Description
Temporal Granularity	If present, expresses the temporal granularity of requests as a Duration. For example, if the Duration is 15 Minutes, the option can be called at 10:00, 10:15, 10:30, or 10:45. Granularity is a Property of the Option Schedule.

In TeMIX, very few terms are used, and they are homogenous for the entire market. See 7 Standardizing
 Terms for Market Context for a discussion of exchanging market-wide information.

929 **12.3 Conformance Rules for TeMIX**

- 930 The following comprise the conformance rules for TeMIX:
- 931 1. All allowed TeMIX Product Elements are named in Tables 7-1, 7-2, 12-1 and 12-2.
- 932
 932 For a given Market Context, all Product Elements MUST be Defined in Standard Terms EXCEPT
 933 FOR
 - Starting Date and Time
- 935 Quantity
- 936 Price
- 937 Side

934

- 938 Tender Expiration Date and Time
- 939 3. All TeMIX Product Elements MUST BE UNDERSTOOD
- 940 4. All Elements NOT in the TeMIX Product Elements MUST BE IGNORED
- 941 5. All TeMIX Intervals are transacted separately MUST NOT have Links to other Intervals.
- 942 6. TeMIX MUST conform to all EMIX Conformance Requirements

943 12.3.1 Valid TeMIX Product Types

- 944 The allowed TeMIX Products are:
- TeMIX Power Product
- TeMIX Transport Product
- TeMIX Option Power Product
- 948 TeMIX Option Transport Product

949 **12.3.2 Transactive States for TeMIX**

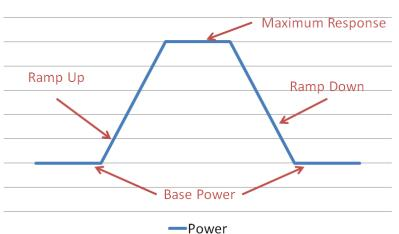
- 950 The Transactive States for a TeMIX are:
- Indication of Interest (IOI)
- 952 Tender
- 953 Transaction
- 954 Delivery
- 955 Publish
- 956

957 13 Energy Resources

- 958 The information model in this section is described in RESOURCE.XSD
- 959 The Resource information model describes information that MAY be used to offer product(s) in a market.
- 960 The Resource model describes a range of potential operational responses. The model allows parties to
- describe a wide range operations, both generation and curtailment. Resource descriptions are used
 tenders either to buy or tenders to sell Energy or Power products.
- 963 When making a tender for products and services, it is useful to describe the operational characteristics of
- a resource so the counter party can determine if a resource can meet the requirements. A notice of
 interest MAY specify performance expectations. A Resource MAY compare its own capabilities to those
 requirements before submitting a bid.
- 967 Parties can potentially exchange these models, until they come to an agreement. The rules for
- 968 exchanging these models are outside the scope of this specification. Resource tenders are less specific
 969 than a single transactive request, and one Resource tender may be able offer the Resource to more than
 970 one market.
- 971 Resources may represent a generator or a load responses or aggregations. In interactions involving
- 972 Resources it may be useful to describe either (1) the proposed or actual operation of a Resources, or (2)
- 973 the range of capability of a Resource.

974 13.1 Resource Capabilities

975 The following curve characterizes the a schedule for operation of a generic Resource



Generic Resource

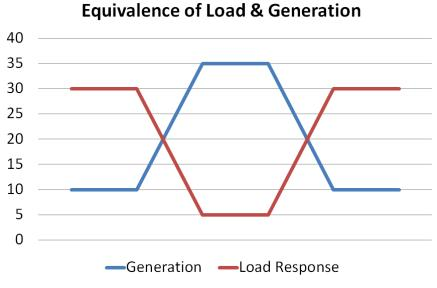
976 977

Figure 13-1:Operational Profile of a Generic Resource

978 In the Resource illustration above, there is some base level of power, a *status quo ante*. When invoked, 979 the resource takes a period of time to change to a different level. If the response is binary, then it can only 980 go up to the maximum response, and that ramp rate takes a fixed time. If a resource is able to provide 981 several layers of response, then the ramp time also varies. The ramp time can be computed from the 982 ramp rate and the difference between the base power and the maximum response.

As electricity is fungible, a critical key element of the information model in Power Resources is that generation, that is the production of power, and load shedding, the reduction of power use are similar

985 products.



987

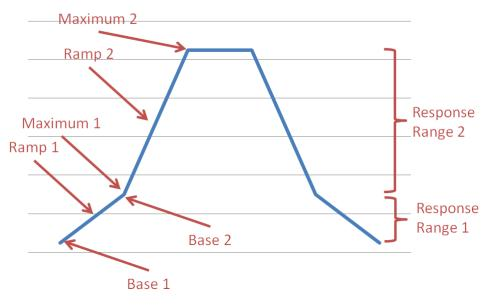
Figure 13-2: Equivalence of Load Shed and Generation

As shown in the example above, generation and load response are similar and can be described using the same information model.

990 Many Resources have capabilities that change over the range of response. A generator may have one

ramp rate until it gets up to half speed, and then another as it goes to full speed. Load response can have

992 similar characteristics. Such resources can be described by combining simple response characteristics.



Generic 2-Level Resource

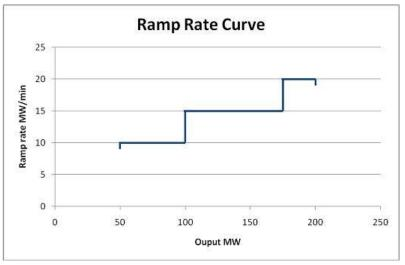
993 994

Figure 13-3: Combining Resource Operational Responses

995 13.2 Resource Capability Description

Resource capability descriptions describe what could be done, as distinguished from a transaction inwhich specific performance is requested or agreed to.

Resources capabilities may be communicated as an array of ramp up rates, a maximum power offered, and an array of ramp down rates. Between the Base 1 and Maximum 1, expressed in MW, the resource ramps up at Ramp 1 expressed in MW/minute. Between the Base 2 and Maximum 2, expressed in MW,
 the resource can ramp up at Ramp 2 expressed in MW/minute.



1002 1003

Figure 13-4: Ramp Rate Curve—CIM Style

As described in **[IEC 62325-301]**, a given resource may publish multiple ramp rate curves for different circumstances. This resource capability description may be preferred to the resource operation description in some interactions.

1007 13.3 Contrasting Operation and Capability Descriptions

Assume the Resource is operated at the ramp rates as in Figure 13-4 then an operation as described in Figure 13-1. A capability description is generally used to guide resource dispatch. Once the dispatch is computed, an operational description can be used to tender or transact the power that is the result of the dispatch from the market.

1012 This specification describes market interactions, i.e., the operational profiles. Only the description in 1013 Section 13.1 is in this specification. When a single resource offers different ramp rates for different

1014 circumstances, this specification considers the resulting operational profiles to be distinct products.

1015 The description in Section 13.2 may be considered at a later date by the committee.

1016 **13.4 Resource Description Semantics**

1017 EMIX Resource Descriptions are an extension of the EMIX Product Description. As an extension of the 1018 Product Description, resources can be applied inside any EMIX schedule.

The only aspects of a Resource that matter to the energy market are the effects it can provide, the likelihood it will be able adequately to provide what it promises, and the financial incentives required to acquire them. The technology and process control details are many, and new ones may be required for

each new power technology. Unless the market for the Resource requires direct control, such details areirrelevant.

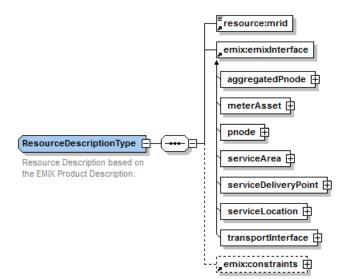


Figure 13-5: Resource Description base

1026 The EMIX Resource Description base consists of the elements shown in the table below.

1027

Table 13-1: Resource Description Elements

Resource Description Element	Note
MRID	The Master Resource ID as defined in the [IEC TC57] IEC 61970-301.
EMIX Interface	The Interface is where the Resource injects or extracts power. Note: for many transactions, reduced extraction is equivalent to injection.
Terms	In addition to the Terms listed for Product performance, Resources have additional Terms, listed in Table 10-2.

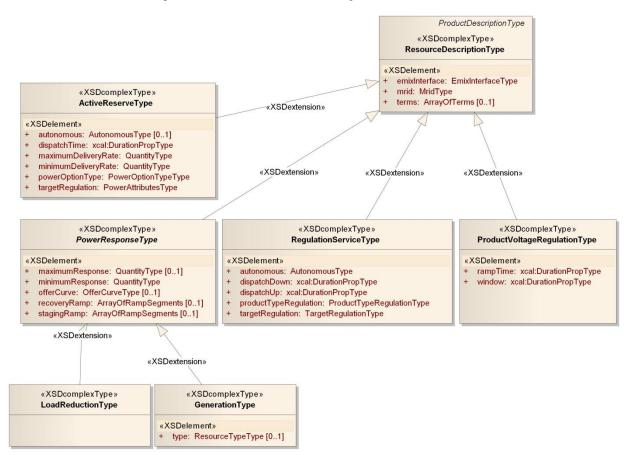
Power Resources descriptions can use any of the Terms or requirements defined in EMIX. Power
 Resource descriptions can also use additional Terms that are specific to Power:

1030

Table 13-2: Terms unique to Power Resources

Power Term	Note
Minimum Load	Minimum Load that a Resource can maintain.
Maximum Power	Maximum Power available from a resource.
Maximum Energy	Maximum Energy available from a resource.
Minimum Load Reduction	Minimum Load Reduction resource can make.

1031 13.5 UML Summary of Resource Descriptions



1032

1033 Figure 13-6: UML Summary of Resource Descriptions

1034 **13.6 Generic Power Resource**

1035 The Generic Power Resource description is used both for generation and for load Resources. The 1036 common Resource model is shown in the following table.

1037

Table 13-3: Generic Power Response Resource

Generic Resource Element	Note
Staging Ramp	An array of Power Ramp Segments describing a Resource's ability to change level at the initiation of a Response.
Minimum Response	The least Response for which this resource will accept a request.
Maximum Response	The greatest Response for which this resource will accept a request.
Recovery Ramp	An array Power Ramp Segments describing how a Resource's returns to its original state following a response.

1038 A Power Response Description MAY be accompanied by an Offer Curve (described in section 13.6.2

1039 Offer Curves). Each Ramp consists of zero to many Power Ramp Segments (see Figure 13-3: Combining

1040 Resource Operational Responses).

1041 **13.6.1 Power Ramp Segments**

1042 Power Ramp Segments consist of the following elements shown in the table below.

Table 13-4: Power Ramp

Power Ramp Element	Note
Rate	Power Units for the Ramp.
Begin Ramp Quantiy	Power Quantity at the beginning of the Segment.
End Ramp Quantity	Power Quantity at the end of the Segment.
Duration	The time between the begin ramp and the end ramp.
Integral Only	If true, one can't stop between the begin and end rates.

1044 While Power Ramps are generic, specific instances within derived Resource Descriptions are subject to 1045 different conformance rules.

For a Generation Resource, Staging Ramps are processed in order of increasing End Power. The
quantity of End Power MUST be greater than the quantity of the Begin Power for each Ramp in the
Staging Ramp. Recovery Ramps are processed in order of decreasing End Power. The quantity of End
Power MUST be less than the quantity of Begin Power for each Ramp in the Recovery Ramp.

For a Load Resource, Staging Ramps are processed in order of decreasing End Power. The quantity of
 End Power MUST be less than the quantity of Begin Power for each Ramp in the Staging Ramp.
 Recovery Ramps are processed in order of increasing End Power. The quantity of End Power MUST be

1053 greater than the quantity of the Begin Power for each Ramp in the Recovery Ramp.

1054 Load Resources and Power Resources are conformed instances of the Generic Power Resource.

1055 **13.6.2 Offer Curves**

1056 When the capability of Power Resource tendered, it may be accompanied by an Offer Curve. An Offer 1057 Curve is comprised of a number of Offer Segments. An Offer Segment defines the offer price (as

1058 expressed in EMIX Requirements) for the quantity offered in each segment. A sequence number

indicates the order of the segments. Each segment may be offered in any partial amount or all-or-none.

1060

Table 13-5: Resource Offer Segment

Resource Offer Element	Note
Price	Energy Price for this Segment.
Quantity	Power Quantity for this Segment.
Duration	Duration of the Segments.
Units	Power Units in which Segment is denominated.
Units	Energy Units in which Segment is denominated.
Integral Only	If true, offer is all or none; no partial acceptance of this segment.

1061

1062 13.7 Voltage Regulation Resources

1063 Voltage regulation services have their own particular semantics as described in the following table.

1064

Table 13-6: Semantics for Voltage Regulation Services

Voltage Regulation Element Note	
---------------------------------	--

Voltage Regulation Element	Note
VMin	VMin is the minimum voltage level of 88% of nominal voltage where the photovoltaic (PV) inverter must disconnect, as defined in [IEE1547] .
VMax	VMax is maximum voltage level of 110% of nominal voltage where the photovoltaic (PV) inverter must disconnect, as defined in [IEE1547] .
QMax	QMax is the inverter's present reactive power (VAR) capability and may be positive (capacitive) or negative (inductive). It can also be considered as the apparent power (VA) capability left after supporting the real power (W) demand. See [Budeanu] and [IEEEv15#3] .

1065 **14 Ancillary Services Products**

1066 Ancillary Services are defined in the schema POWER-PRODUCTS.XSD

1067 Ancillary Services are typically products provided by a Resource contracted to stand by for a request to


1068 deliver changes in power to balance the grid on short notice. Ancillary services include Regulation,

1069 Spinning Reserve, Non-Spinning Reserve and Volt/Var support (Reactive Power). Resources providing

1070 Ancillary services may be paid for availability, whether or not they are dispatched. Of course, if

dispatched, they are obligated to perform. Demand side Resources, when qualified, may provide AncillaryServices





1073

1074 Figure 14-1: UML Ancillary Services Product

1075 The Ancillary Services Type is derived from the abstract Emix Option base type. Ancillary Services are 1076 described using the market semantics of Options within the EMIX Option type. Performance expectations

- are expressed using Terms. Strike prices and the penalty for non-performance are part of the optionagreement.
- Because it is useful to have a short-hand to refer to these services, they are enumerated in the Power
 Option Type enumeration which is incorporated into the Power Product Types. The enumerated Power
 Option Types are:
- 1082 Operating Reserve
- 1083 Regulation Service Up
- 1084 Regulation Service Down
- 1085 Regulation Service Up/Down
- 1086 Synchronized Reserve
- 1087 Non-Synchronized Reserve
- 1088 Black Start Recovery
- Reactive Power

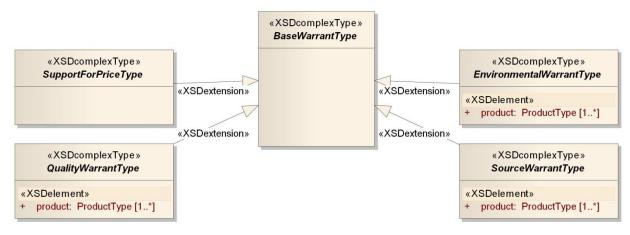
1090 The enumerated list is extensible as described in Appendix B.1: "Extensibility in Enumerated Values".

1091 Because the exact definitions vary from market to market, and will continue to vary over time, EMIX does 1092 not define these terms. All definitions and performance requirements SHALL be expressed through the

1093 Terms.

15EMIX Warrants 1094

- 1095 The information model in this section is described in EMIX-WARRANTS.XSD
- 1096 Warrants are specific assertions about the extrinsic characteristics of EMIX Products that may affect
- 1097 market pricing. Warrants are "a written assurances that some product or service will be provided or will 1098 meet certain specifications."
- 1099 Parties may use warrants to exchange information about the source of the energy or about its
- 1100 environmental characteristics. Sellers may use EMIX Warrants to provide information about the source of
- 1101 the energy or about its environmental characteristics. Buyers may use warrants to indicate what they wish 1102 to purchase. EMIX does not define specific warrants, although it does define base types for extension by
- those who wish to develop the various types of warrants. 1103
- 1104 The general form of a warrant is similar to that of an EMIX Product. It can vary by time, using schedules 1105 as in WS-Calendar. The Intervals in a Warrant may differ from those of the Product on the outside of the
- 1106 envelope. There may be zero Intervals in a Product if the unchanged product description applies to all.
- 1107 Some Warrants may be separable from the underlying energy. For example, a Warrant that energy is 1108 generated by a source that is certified as "green" by an authority, may be issued a "green certificate". In some markets, such a certificate can be traded separately. 1109
- 1110 Today, the information conveyed in warrants is local, and not ready for standardization. For example, in
- 2011 energy warranted as renewable in the Pacific Northwest can include hydropower. Energy markets in 1111
- California exclude hydropower from their definition of renewable power. Credits or mandates for 1112
- renewable energy in California are not met by Products warranted as renewable in the Pacific Northwest. 1113
- 1114 The Technical Committee has chosen to define a general semantic mechanism to convey warrants,
- without standardizing warrants in v1.0. The Technical Committee defined broad classes of warrants, any 1115 of which may be the subject of a future standardization effort. 1116
- 1117 Parties that need additional types of warrants can extend the abstract Warrant Type to create a new base
- 1118 type for Warrants not defined in this specification.



1119

1120 Figure 15-1: UML Summary of Warrants

15.1 Warrants Described 1121

- 1122 Warrant Types are abstract types defined in this specification for extension and definition elsewhere.
- 1123 Conforming information exchanges can include schema types derived from these types.
- 1124

Table 15-1: Warrant Types

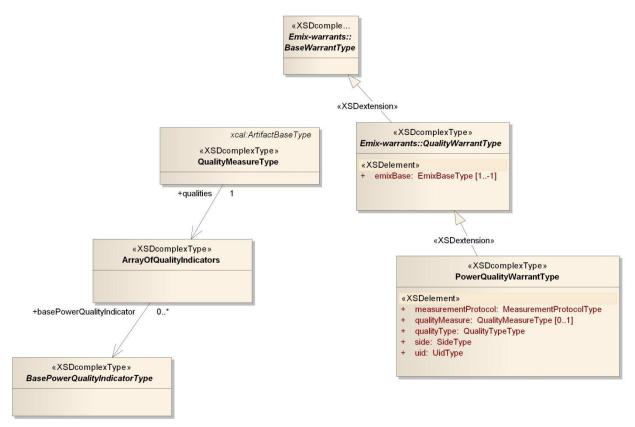
Warrant Type

Descriptions

Warrant Type	Descriptions
Product Quality	A Quality Warrant asserts or requires that the product be of a certain quality or better. A quality warrant includes an array of Quality Measures. The Quality Measure type is extensible to support the definition of additional quality measures.
Environmental Warrant	An Environmental Warrant is used to assert what environmental effects of the product. These may include emission of a chemical, or use of a scarce resource. No environmental warrants are defined in the EMIX v1.0. Parties wishing to exchange Environmental Warrants may extend this type to create the environmental assertions that they require.
Source Warrant	A Source Warrant consists of assertions the sources (often meaning the technologies) of the commodity included in this product. Source often has specific regulated meaning in different jurisdictions, so no definition of Source is included in this specification. Parties that require Source information may extend this type to create the source assertions that they require.
Support for Price	Support for Price conveys additional information to support the price on the outside of the envelope. It was originally conceived of as a potential array of products with their own prices. An example is the wholesale purchase of a product, along with transport products to establish a base cost to support a contracted price. Without further definition, support for price is not restricted in this way as of v1.0, and Parties that wish to exchange price support may extend this type to meet their needs.

1126 **16 Power Quality**

- 1127 The information model in this section is described in POWER-QUALITY.XSD.
- 1128 Higher quality power can obtain a market premium. A buyer willing to accept lower quality power may be
- able to obtain it at lower expense. Power qualities must be measurable, discrete, and allow buyers and
- sellers to make choices. They must also be auditable and measurable by a specific defined protocol, so
- 1131 performance can be compared to promise.
- 1132 Figure 16-1: UML of Power Quality Warrant



1133

1134 **16.1 Power Quality Warrant**

- 1135 There are numerous protocols for determining power quantity, and often more than one name for the 1136 same quality. Assertions about Power Quality must be qualified with what protocol is being used, and 1137 must be able to specify the period or periods to which they refer.
- 1138 The Power Quality Warrant is similar to the EMIX Base. As an extension to the EMIX Base, it holds a
- 1139 schedule, which can be populated with Quality Assertions. A Quality Assertion is a collection of Quality 1140 Statements that apply for an Interval.
- 1141

1142 Table 16-1: Elements of the Power Quality Warrant

Product Element	Description
Quality Warrant	See Table 15-1: Warrant Types
Power Quality Type	An enumerated string that about the origins of the Warrant. Defined enumerations are Guaranteed, Measured, Projected, Average.
Measurement Protocol	A string containing an identification of the standard or other protocol used to measure power quality.
Schedule	Sequence populated by a Quality Measure (Table 16-3)
Side	Buy or Sell, as defined in Table 3-5: Simple Semantic Elements of EMIX. Side can be used to determine whether this warrant is a requirement or a promise.
Quality Measure	Quality Measure is a collection of Power Quality Indicators (Table 16-3) Note: Quality Measure can be applied EITHER in the intervals of the schedule in emixBase inherited from the emix:QualityWarrant OR in external to the Intervals, but not both.

The Schedule is populated by Quality Measures. A Quality Measure is a collection of Power Quality
 Indicators. The Power Quality indicators MUST be recorded as per the requirements and definitions in the

1145 Measurement Protocol. The defined Power Quality indicators are in Table 16-3: Power Quality Indicators.

- 1146 The terminology for characteristics is largely that of **[IEC61000-4-30]** and the generally similar **[Caramia]**.
- Table 16-2 defines strings for Measurement Protocol in Table 15-3; others may be added by prefixing "x-"
- 1148 as described in Appendix B "Extensibility in EMIX".
- 1149 Table 16-2: Named Power Quality Protocols

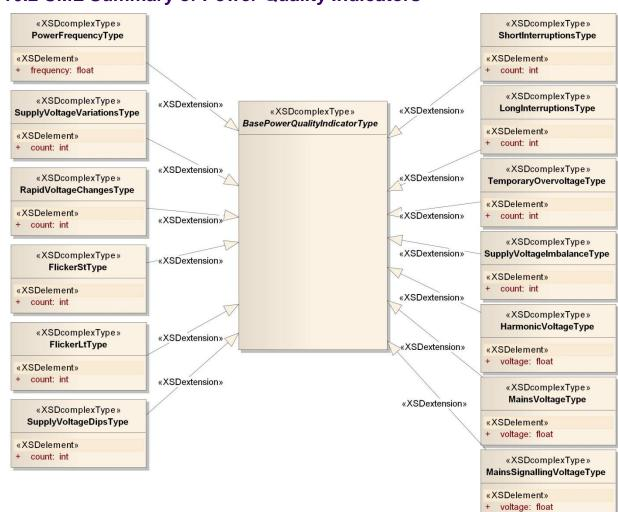
Protocol	Reference
EN 50160	As described in [EN50160]
IEEE 1519-2008	As described in [IEEE1519
IEC 61000-2003	A described in [IEC61000-2003]

1150 The power quality indicators are described in Table 16-3. Other Quality Indicators can be defined by

- deriving from the base Quality Indicator type.
- 1152 Table 16-3: Power Quality Indicators

Name	Description
Measurement Protocol	A string containing an identification of the standard or other protocol used to measure power quality.
Power Frequency	A floating point number describing the measured Power Frequency. Note: users who wish to describe how the frequency varies over time will need to derive their own measure from the base Power Quality type.
Supply Voltage Variations	An unsigned integer count of Supply Voltage Variations during the period.
Rapid Voltage Changes	An unsigned integer count of Rapid Voltage Change events during the period.

Name	Description
Flicker ST	A measurement of Short Term Rapid Voltage Change. The actual periods for measurement are defined in the measurement protocol documents.
Flicker LT	A measurement of Long Term Rapid Voltage Change. The actual periods for measurement are defined in the measurement protocol documents
Supply Voltage Dips	An unsigned integer count of Supply Voltage Dip events (called Sags in some protocols) during the period.
Short Interruptions	An unsigned integer count of Short Interruption events during the period.
Long Interruptions	An unsigned integer count of Long Interruption events during the period.
Temp Overvoltage	An unsigned integer count of Temporary Overvoltage events during the period.
Supply Voltage Imbalance	An unsigned integer count of Supply Voltage Imbalance events during the period. Not meaningful for DC.
Harmonic Voltage	A floating point number for the Harmonic Voltage during the period. For DC, distortion is with respect to a signal of zero (0) Hz.
Mains Voltage	A floating point number indicating Mains Voltage.
Mains Signaling Voltage	A floating point number indicating Mains Signaling Voltage, relating generally to power line communications systems.



1154 16.2 UML Summary of Power Quality Indicators

1155

1156 Figure 16-2: UML Summary of Power Quality Indicators

1157 17 Conformance and Rules for EMIX and Referencing 1158 Specifications

1159 This section specifies conformance related to the semantic model of EMIX. EMIX is heavily dependent 1160 upon **[WS-Calendar]**, and repeatedly incorporates **[WS-Calendar]**-based information models.

1161 EMIX Artifacts can be exchanged at any of several stages of a transaction. Necessarily, a tender must be

able to accept an incomplete information model while a call for execution must fully define the

1163 performance expected. Specifications referencing EMIX SHALL define conformance rules by transaction 1164 type and market context.

- 1165 EMIX conformance necessarily occurs in two stages. EMIX uses **[WS-Calendar]** to communicate similar 1166 Intervals that occur over time, each containing an EMIX Artifact. Portions of that Artifact may be
- 1167 expressed within the Lineage of the sequence. Applications MUST apply **[WS-Calendar]** Inheritance and

1168 then EMIX Inheritance to Compose the information exchange for each Interval. Only after Composition.

1169 can the EMIX Artifact within each Interval of the Sequence be evaluated for conformance and

1170 completeness.

1171 **17.1 EMIX Conformance with [WS-Calendar]**

1172 EMIX Base are EMIX Products and Resources instantiated through the schedule model of **[WS-**

1173 **Calendar]**. As such, EMIX Base SHALL follow **[WS-Calendar]** Conformance rules. These rules include 1174 the following conformance types:

- Conformance to the *inheritance rules* in **[WS-Calendar]**, including the direction of inheritance
- **Specific attributes** for each type that MUST or MUST NOT be inherited.
- 1177 Conformance rules that Referencing Specifications MUST follow
- 1178 Description of *Covarying attributes* with respect to the Reference Specification
- **Semantic Conformance** for the information within the Artifacts exchanged.

1180 EMIX Products and Resources also extend the Inheritance patterns of **[WS-Calendar]** to include the 1181 EMIX information model. We address each of these in the following sections.

1182 17.1.1 Inheritance in EMIX Base

1183 The rules that define inheritance, including direction in **[WS-Calendar]**, are recapitulated.

- 1184 I1: Proximity Rule Within a given lineage, inheritance is evaluated though each Parent to the Child
 1185 before what the Child bequeaths is evaluated.
- 1186 **I2: Direction Rule** Intervals MAY inherit attributes from the nearest Gluon subject to the Proximity Rule1187 and Override Rule, provided those attributes are defined as Inheritable.
- 1188 I3: Override Rule If and only if there is no value for a given attribute of a Gluon or Interval, that Gluon or
 1189 Interval SHALL inherit the value for that attribute from its nearest Ancestor in conformance to the
 1190 Proximity Rule.
- 1191 I4: Comparison Rule Two Sequences are equivalent if a comparison of the respective Intervals
 succeeds as if each Sequence were fully Bound and redundant Gluons are removed.

1193 **I5: Designated Interval Inheritance** [To facilitate composition of Sequences] the Designated Interval in 1194 the ultimate Ancestor of a Gluon is the Designated Interval of the composed Sequence. Special

1195 conformance rules for Designated Intervals apply only to the Interval linked from the Designator Gluon.

1196 **I6: Start Time Inheritance** When a start time is specified through inheritance, that start time is inherited

1197 only by the Designated Interval; the start time of all other Intervals are computed through the durations

1198 and temporal; relationships within the Sequence. The designated Interval is the Interval whose parent is 1199 at the end of the lineage.

1200 17.1.2 Specific Attribute Inheritance within EMIX Envelopes

- 1201 This section refers to EMIX Products, agreements, and Resources as Artifacts. In general, an Artifact of a 1202 particular type blocks inheritance of a complete Artifact of that type down the lineage.
- The root node of parent and the child must match for blended inheritance to occur, that is, the roots must be of the same type. The exception is if there are no roots in the child's Artifact, then the root and all its branches are inherited by the child.
- 1206 If matching roots for the model are found in both the parent and in the child, then each tree should be 1207 navigated to determine blended inheritance. The child's artifact may be mostly unpopulated. Within any 1208 branch in the child, the first node that is populated blocks all further inheritance on that branch. All nodes 1209 deeper into the Artifact than that populated node are determined by the child. When a branch is inherited
- 1210 from the child, it blocks the inheritance of any deeper nodes within that branch.
- 1211 Specific artifacts may declare rules that break this inheritance pattern. As of now, the exceptions are:
- 1212 There are no exceptions.
- 1213 Inheritance creates a virtual artifact at each level of processing. That virtual Artifact is the basis for 1214 inheritance for any child Artifact.
- 1215 In EMIX the following attributes MUST NOT be inherited
- UID (Gluons and Intervals)
- 1217 Temporal Relationships

1226

1227

1228

1229

Some elements of EMIX are may be **covariant**, meaning that they change together. Such elements are treated as a single element for inheritance, they either are inherited together or the child keeps its current values intact. This becomes important if one or more of a covariant set have default values. In that case, if any are present, then inheritance should deem they are all present, albeit some perhaps in their default values.

1223 17.2 Time Zone Specification

- 1224 The time zone MUST be explicitly expressed in any conforming EMIX Artifact.
- 1225 This may be accomplished in two ways:
 - The time, date, or date and time MUST be specified using **[ISO8601]** utc-time (also called *zulu time*)
 - The **[WS-Calendar]** Time Zone Identifier, TZID, MUST be in the Lineage of the artifact, as extended by the Standard Terms. See 17.3 below.
- 1230 If neither expression is included, the Artifact does not conform to this specification and its attempted use 1231 in information exchanges MUST result in an error condition.

1232 17.3 Inheritance from Standard Terms

- If an Artifact exists within the context of Standard Terms, the artifact inherits from the Standard Terms.
 Elements that can be inherited from Standard Terms include Product Type, TZID, Currency, and
 Measurement Units.
- Inheritance MUST be determined in the manner of Section 17.1.1. Rules I1, I2, and I3, that is, that the
 attribute definition be determined by going to the nearest Gluon in the Lineage containing that attribute,
 with the addition that if no such Gluon is present then the search continues in the associated Standard
 Terms.

1240 17.4 Specific Rules for Optimizing Inheritance

- 1241 1. If the Designated Interval in a Series has a Price only, all Intervals in the Sequence have a Price 1242 only and there is no Price in the Product.
- If the Designated Interval in a Series has a Quantity only, all Intervals in the Sequence have a Quantity only and there is no quantity in the Product.

12453. If the Designated Interval in a Series has a Price & Quantity, all Intervals in the Sequence MUST1246have a Price and Quantity and there is neither Price not Quantity in the Product.

1247 A. Acknowledgements

- 1248 The following individuals have participated in the creation of this specification and are gratefully
- 1249 acknowledged:

1250	Participants:
1251	Bruce Bartell, Southern California Edison
1252	Timothy Bennett, Drummond Group Inc.
1253	Carl Besaw, Southern California Edison (SCE)
1254	Edward Cazalet, Individual
1255	Toby Considine, University of North Carolina at Chapel Hill*
1256	William Cox, Individual
1257	Sean Crimmins, California Independent System Operator
1258	Phil Davis, Schneider Electric
1259	Sharon Dinges, Trane
1260	Pim van der Eijk, Sonnenglanz Consulting
1261	Girish Ghatikar, Lawrence Berkeley National Laboratory
1262	Todd Graves, Microsoft Corporation
1263	Anne Hendry, Individual
1264	David Holmberg, NIST*
1265	Gale Horst, Electric Power Research Institute (EPRI)
1266	Ali Ipakchi, Open Access Technology International Inc. (OATi)
1267	Perry Krol, TIBCO Software Inc.
1268	Derek Lasalle, JPMorganChase
1269	Jeremy Laundergan, Southern California Edison (SCE)
1270	Alex Levinson, Lockheed Martin*
1271	Dirk Mahling, CPower
1272	Scott Neumann, Utility Integration Solutions Inc.
1273	Robert Old, Siemens AG
1274	John Petze, Individual
1275	Joshua Phillips, ISO/RTO Council (IRC)
1276	Donna Pratt, ISO/RTO Council (IRC)
1277	Ruchi Rajasekhar, Midwest Independent Transmission System Operator, Inc.
1278	Carl Reed, Open Geospatial Consortium, Inc. (OGC)*
1279	Jeremy Roberts, LonMark International*
1280	Anno Scholten, Individual
1281	Aaron F. Snyder, Enernex
1282	Pornsak Songkakul, Siemens AG
1283	Bill Stocker, ISI/RTO Council (IRC)
1284	David Sun, Alstom Power Inc.
1285	Jake Thompson, EnerNOC
1286	Matt Wakefield, Electric Power Research Institute (EPRI)
1287	David Webber, Individual
1288	Leighton Wolffe, Individual
1289	Brian Zink, New York Independent System Operator (NYISO)

1290 **B. Extensibility and EMIX**

Extensibility was a critical design constraint for EMIX. Extensibility allows the EMIX specification to be
 used in markets and in interactions that were not represented on the Technical Committee. Formal
 extensibility rules also create a set of complaint extensions for incorporation into later versions that are
 already compliant.

1295 **B.1 Extensibility in Enumerated values**

EMIX defines a number of enumerations. Some of these, such as measurements of power, are
predictably stable. Others, such as market contracts or energy sources, may well have new elements
added. In general, these accept any string beginning with "x-" as a legal extension. In particular, these are
defined using the following mechanism in the formal schemas (XSD's).

1300 In emix.xsd, the extensibility pattern is:

1301 1302	<pre><xs:simpletype name="EMIXExtensionType"></xs:simpletype></pre>
1303	<pre><xs:documentation>Pattern used for extending string enumeration,</xs:documentation></pre>
1304	where allowed
1305	
1306	<xs:restriction base="xs:string"></xs:restriction>
1307	<xs:pattern value="x-\S.*"></xs:pattern>
1308	
1309	

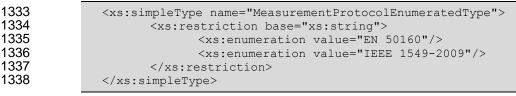
1310 An example of non-extensible enumerated types is:

1311	<pre><xs:simpletype name="PowerOptionTypeEnumeratedType"></xs:simpletype></pre>
1312	<pre><xs:annotation></xs:annotation></pre>
1313	<xs:documentation>Power Reserve Options</xs:documentation>
1314	
1315	<xs:restriction base="xs:string"></xs:restriction>
1316	<xs:enumeration value="SpinningReserve"></xs:enumeration>
1317	<xs:enumeration value="NonSpinningReserve"></xs:enumeration>
1318	<xs:enumeration value="OperatingReserve"></xs:enumeration>
1319	<xs:enumeration value="DemandResponse"></xs:enumeration>
1320	
1321	

1322 The enumerations used in the specification follow this pattern:.

<xs:element name="powerOptionType" type="power:PowerOptionTypeType"></xs:element> <xs:simpletype name="PowerOptionTypeType"></xs:simpletype>
<xs:union membertypes="power:PowerOptionTypeEnumeratedType</th></tr><tr><th>emix:EmixExtensionType"></xs:union>

- 1328 This pattern has been followed throughout EMIX, allowing any string beginning "x-" to be a legal 1329 extension enumeration for EMIX enumerated strings.
- Some extensible enumerated types assume they will be used for extension. For example, the means of measurements for power quality enumerate specific testing protocols. As of this writing, there are only two testing protocols in the specification.



1339 It is anticipated that other protocols will be used. In this case the suffix "EnumeratedType" is used to allow

1340 for the possibility of other Measurement Protocols that are not enumerated. Actual compliance, though, is

1341 based upon the type:

- 1342<xs:simpleType name="MeasurementProtocolType">1343<xs:union memberTypes="power:MeasurementProtocolEnumeratedType</td>1344emix:EMIXExtensionType"/>1345</xs:simpleType>
- 1346 That is, valid values for the measurement protocol are the enumerated values, and any that match the 1347 extension pattern "x-*"
- 1348 EMIX defines extensibility for the following values:
- 1349 [Quality] Measurement Protocol
- Contract Type
- 1351 Option Type
- 1352 Power Option Type
- 1353 Resource Type

1354 B.2 Extension of Structured Information Collective Items

EMIX anticipates adding some information structures that are more complex than simple strings that can
also be extended. A challenge for these items is that they are more complicated and so require formal
definition. Formal definitions, expressed as additions to schema, could require changes to the
specification. Without formal definition, it is difficult for trading partners to agree on valid information
exchanges.

EMIX uses abstract classes for many information exchanges. For example, trading partners could agree
 on the exchange of larger or smaller lists of quality measures. Many measures of power quality are
 defined in power-quality.xsd. Quality consists of an array of elements that are derived from the abstract
 base quality element.

1364	<xs:complextype name="PowerQualityType"></xs:complextype>
1365	<xs:annotation></xs:annotation>
1366	<xs:documentation>Power Quality consists of a number of measures,</xs:documentation>
1367	based on contract, negotiation, and local regulation. Extend Power Quality to
1368	incorporate new elements by creating additional elements based on
1369	PowerQualityBaseType
1370	
1371	<xs:sequence></xs:sequence>
1372	<xs:element <="" name="measurementProtocol" th=""></xs:element>
1373	type="power:MeasurementProtocolType"/>
1374	<pre><xs:element name="constraints" type="power:ArrayOfPowerQualities"></xs:element></pre>
1375	
1376	

A practitioner who wanted to add an additional quality type would need to develop a description and
 instantiation of that type based on the abstract base, similar to that used below. The implementation
 refers to the substitution group:

1380<xs:element name="supplyVoltageVariations"</th>1381type="power:SupplyVoltageVariationsType"1382substitutionGroup="power:basePowerQualityMeasurement"/>

and the type extends the abstract base class BasePowerQualityMeaurementType:

1384 1385	<pre><xs:complextype mixed="false" name="SupplyVoltageVariationsType"></xs:complextype></pre>
1386	<pre><xs:extension base="power:BasePowerQualityMeasurementType"></xs:extension></pre>
1387	<xs:sequence></xs:sequence>
1388	<xs:element name="count" type="xs:int"></xs:element>
1389	

1390 1391 1392	 			
1393 1394 1395	then be distributed to business partners to validate the resulting information exchanges. The core EMIX			
1396	- EMIX Base Type: iCalendar-derived object to host EMIX Product Descriptions			
1397 1398	 Product Description Type: In EMIX, the Product Description is the basis for all Resources and Product Descriptions. 			
1399 1400 1401	 Item Base: Abstract base class for units for EMIX Product delivery, measurement, and Warrants. Item does not include Quantity or Price, because a single product description or transaction may have multiple quantities or prices associated with a single item. 			
1402 1403	- EMIX Interface : Abstract base class for the interfaces for EMIX Product delivery, measurement, and/or pricing.			
1404	The following additional abstract types are among those designed with extension by practitioners in mind:			
1405	- BasePowerQualityMeaurementType: the basis for exchanging measurements of power quality			
1406 1407	 BaseTermType: used to express Terms on the performance of equipment exposed to the marke as Resources 			
1408 1409	 BaseRequirementType: used to express the market or business requirements of a trading partner. 			
1410	- BaseWarrantType : the root for all Warrants delivered with the energy product.			

C. Electrical Power and Energy

Each type of Electrical Power and Energy Product has its own definitions and its own descriptive 1412 1413 parameters. These Artifacts are the specific descriptions relevant to defining the potential utility of the power and energy Product. The Power and Energy Artifacts describe the intrinsic information. There may 1414 be cases when an Artifact is held in the envelope contents, perhaps as informational support for the 1415 1416 intrinsic prices. 1417 To put the terms "Power" and "Energy" into the proper context for this specification, the following 1418 definitions will be used: 1419 Apparent Energy: the production or consumption of Apparent Power over time: unit: volt-ampere 1420 hours: abbreviation: VAh 1421 Apparent Power (S): mathematical product of root-mean-square voltage and root-mean-square 1422 current, vector sum of Real Power and Reactive Power, square root of sum of squares of Real 1423 Power and Reactive Power; unit: volt-ampere; abbreviation: VA 1424 Current: flow of electric charge, or rate of flow of electric charge; unit: ampere; abbreviation: A • 1425 Energy: the production or consumption of Power over time. • 1426 Power Factor: ratio of Real Power to Complex Power, cosine of the phase angle between Current 1427 and Voltage, expressed as a number between 0 and 1, expressed as a percentage (i.e., 50% =1428 0.5); unit: dimensionless; abbreviation: p.f. 1429 Power Triangle: the mathematic relationship between the Apparent Power (S), the Real Power • 1430 (P) and the Reactive Power (Q) where $S = sqrt(P^*P + Q^*Q)$. 1431 Reactive Energy: the production or consumption of Reactive Power over time; unit: volt-amperereactive hours; abbreviations: VARh, VArh, VA-rh, varh 1432 1433 Reactive Power (Q): mathematical product of the root-mean-square voltage and root-mean-• square current multiplied by the sine of the angle between the voltage and current; unit: volt-1434 amperes reactive; abbreviations: VAR, VAr, VA-r, var 1435 1436 Real Energy: the production or consumption of Real Power over time; unit: Watt-hour; 1437 abbreviation: Wh 1438 Real Power (P): rate at which electricity is produced or consumed, mathematical product of • 1439 Voltage and Current; unit: Watt; abbreviation: W 1440 • Voltage: difference in electric potential between two points; unit: volt, abbreviation: V Generically, the use of the term "Power" refers to "Real Power" and is expressed in Watts. Otherwise, 1441 one talks of Apparent Power in VA, or Reactive Power in VARs. Generically, the use of the term "Energy" 1442 1443 refers to "Real Energy" and is expressed in Watt-hours. Otherwise, one talks of Apparent Energy in VArh.

1443 or Reactive Energy in VArh.

D. Mapping NAESB Definitions to Terminology of Energy Interoperation

1447

Energy Interoperation can be used in today's markets and business interactions. Generally accepted business terms for these markets were defined for both the retail and wholesale electrical quadrants in the **[NAESB PAP03]**.

Because Energy Interoperation describes a general-purpose mechanism that can be used by parties for today's market interactions at several levels of today's markets as well as for new and extended future interactions, the terms do not determinatively map to the NAESB semantics. Symmetric use of the interfaces in this specification can make some mappings ambiguous.

- 1455 There are several kinds of definitions used in Energy Interoperation and in EMIX.
- (1) Abstraction over a class of similar information (for example, the EMIX Interface, the
 EmixInterfaceType abstract type, addresses all locational information including geospatial, P Node, AP-Node, and more.)
- (2) Simplification (for example, Party addresses all Business Entities as the focus is on the service interaction; a Business Entity presents and assumes various roles and interfaces)
- (3) Algebraic combination (for example, a Resource summarizes characteristics from both
 curtailment and generation/battery draw-down as equivalent, though the market values and
 markets may vary)
- Some terms are outside the scope of Energy Interoperation, hence neither used nor defined (for example,Asset, Resource Object, Regulator).
- 1466 With these caveats, most of the terms defined by NAESB can be mapped to those in this specification.
- 1467 NOTE: Market Participant is not defined explicitly; Party is the generalization of business entities. A Party 1468 enrolls and some of the "things enrolled and is gualified in" are roles such as LSE, MA, etc...so the
- 1469 answer for those is "Party enrolled as ..."

NAESB Term	Definition from NAESB	Energy Interoperation Term	
Asset	Asset A logical entity with measurable and reportable consumption, e.g. an Asset may be a physical device with its own meter, or the main meter at the Service Delivery Point of a Service Location.		
Asset Group	A logical entity that has a reportable interval level consumption, e.g. an Asset Group may be a physical entity with its own meter, a neighborhood of homes that has a net meter, or an estimate of consumption of an aggregation of retail customers.	Not used in 1.0	
Business Entity	The wholesale or retail entity that interacts with other entities in its market.	Party	
Communication Method			
Control	The role associated with the control of an end device.	Out of scope	
Designated Dispatch Entity (DDE)	A role which carries the responsibility of receiving and processing demand resource dispatch instructions or market information and (optionally) providing response information.	Party enrolled as DDE	
Distributed Energy Resources (DER)	DERs are small, modular, energy generation and storage technologies that provide electric capacity or energy where it is needed. Definition of DER provided by the Department of Energy, http://www1.eere.energy.gov/femp/pdfs/31570.pdf	Resource	
Environmental Authority (EA)	A regulatory authority responsible for the development, reporting and enforcement of environmental activities.	Out of scope	
Federal Regulator (FR)	A federal regulatory authority.	Out of scope	
Load-Serving Entity (LSE)			
Local Authority (LA)	A regulatory authority responsible for the oversight and administration of utility service-related functions within its jurisdiction.	Out of scope	

NAESB Term	Definition from NAESB	Energy Interoperation Term
Market Enrollment	The collection of enrollment or tariff data for a Resource Object to provide a specific market product or service.	Enrollment of a Resource combined with Market Standard Terms
Market Participant (MP)	An organization registered with the System Operator that may take on roles such as SP, LSE, TDSP, DDE, SE, and/or MA in accordance with the SO's market rules.	Party enrolled as an MP
Measurement	The role associated with the device or algorithm that measures the consumption or supply of an end device.	Measurement
Meter Authority (MA)	A role which carries the responsibility of providing data necessary to determine the performance of a Resource.	Party enrolled as an MA
P-Node	P-Node The price location of the Premise in the transmission and/or distribution network.	
Participant	The entity that represents resources to a market or distribution operator.	Party
Regulator	A rule-making and enforcement entity.	Out of scope
Resource	A market-dependent group of Response Method Aggregations that represents a dispatchable entity. ¹	EMIX Resource
Resource Object	Physical and logical types of demand response resource objects.	Out of scope
Scheduling Entity(SE)	A role which carries the responsibility of submitting bids/offers and receives schedules and awards.	Party enrolled an SE
Service Delivery PointThe identifier of the location where electric service delivered to the Service Location.		EMIX Interface is superclass
Service Location	The physical location at which connection to the transmission or distribution system is made.	EMIX Interface is superclass

¹ This presumably is a DDE earlier in the table, as Dispatch Entity is not defined here.

NAESB Term	Definition from NAESB	Energy Interoperation Term
Service Provider (SP)	A role which carries the responsibility of coordinating resources to deliver electricity products and services to a market or distribution operator.	Party enrolled as an SP. All roles offer services.
State Regulator (SR)	A regulatory authority responsible for the oversight and administration of electric utilities.	Out of scope
Supporting Objects	Objects that support the interaction of Business Entities and Resource Objects.	Out of scope
Transmission/Dist ribution Service Provider (TDSP)	A role which carries the responsibility of operating a local electricity transmission and/or distribution system.	Party enrolled as a TDSP
Utility Customer (UC)	An end-use customer of the Utility Distribution Operator that takes on roles such as Premise or Resource.	Not defined explicitly. Party may take role
Utility Distribution Operator (UDO)	An entity which carries the responsibility of operating an electricity distribution system.	Not defined explicitly. Party that provides transport products
Zone	A physical or electrical region.	EMIX Interface is the superclass

1474 E. Revision History

Revision	Date	Editor	Changes Made
WD01	2009-12-08	Toby Considine	Initial Draft from templates and outline
WD02	2010-01-12	William Cox	Inserted information model details from TC discussions
WD03	2010-03-10	William Cox	Change to envelope and certificate metaphor. Changes in mandatory and optional definitions.
WD04	2010-03-24	William Cox	Updates based on TC comments and corrections. Additional open issues in TC agenda.
WD05	2010-05-18	Toby Considine	Aligned elements with current draft if WS- Calendar, cleaned up some language to align with the last two months of conversation. Extended envelop and intrinsic/extrinsic language
WD06	2010-05-21	Toby Considine	Began incorporating TeMIX language. Changed Certificates to Warrants. Fleshed out Energy Artifacts
WD07	2010-07-07	Toby Considine	Incorporated Aaron Snyder's extensive re-write into Power & Energy section
WD08	2010-08-10	Toby Considine	Extensive re-write for narrative quality, responded to first 52 comments, Updated to include WS-Calendar WD08 language, added tables of table, examples
WD09	2010-08-18	Toby Considine	Incorporated recent WS-Calendar changes to update Products. Added explanation of WS- Calendar. Cleaned up double entry of Partitions.
WD10	2010-08-30	Toby Considine	Reduced argumentation in intro, excluded WS- Calendar re-writes, pointed to WS-Calendar appendices. Merged AC and DC
WD11	2010-09-05	Toby Considine	Distinguished between Intrinsic elements and Generic Product, incorporated inheritance language into GP, Re-created T&D as a much smaller Transport Artifact, changed envelope language to face and contents.
WD12	2010-10-26	Toby Considine	Responded to many Jira comments. Re- created T&D as a much smaller Transport Artifact, changed envelope language to face and contents. Responded to many Jira comments. Descriptions now based on WD12 Schema.
WD13	2010-11-01	Toby Considine Ed Cazalet	Removed repetitive discussion of WS-Calendar objects. Reflect new use of WS-Calendar

Revision	Date	Editor	Changes Made
		Dave Holmberg	Sequence in Schema. Recast Options to describe reserves.
WD14	2010-11-09	Toby Considine Ed Cazalet	Changes to resources, block power, misc. tightening of document
WD15	2010-11-14	Toby Considine Ed Cazalet Sean Crimmins	EMIX Sequence changed to EMIX Base. General tightening. Addition of Load and Power Offers, including 3-part bids for each.
CSD01	2010-11-15	Toby Considine	Minor changes as per comments
WD16	2011-01-15	Toby Considine	46 Minor issues from PR01 Adopted new WD format Moved namespaces into section 1 Adjusted duplicate table names Fixed section numbering anomalies
WD17	2011-02-08	Toby Considine	Issue Resolution. See Release Notes from Jira
WD18	2011-03-07	Toby Considine	Numerous Jira Issues, (see release notes), Significant Schema work: Resources as discussed, General EMIX constraints and requirements now in Core EMIX namespace, but isolated in requirements.xsd. Added schedule constraints as optional constraint
WD19	2011-03-17	Toby Considine	Tightened language, some egregious errors and references not found removed
WD20	2011-03022	Toby Considine	Simplified Tables, Added NAESB appendix, updated schemas in appendix
WD21	2011-0323	Toby Considine	Quick Pass for show-stoppers, Purged last 16 uses of EMIX Terms for EMIX Base,
WD22	2011-0329	Toby Considine	Minor edits and comments from Jira. Made explicit relations between Base, Product Description, Items, Interfaces, and all derived extensions
WD23	2011-0411	Toby Considine	Extensive review and re-write to consolidate changes as logged in Jira
WD24	2011-05-29	Anne Hendry	Reorganization, underbrush of PR02
WD25	2011-05-31	Toby Considine	Paul Knight comments, related
WD26	2011-06-01	Toby Considine	Most Aclara comments, Gerry Gray comments, Cox comments, others from Jira
WD27	2011-06-05	Anne Hendry Dave Holmberg Ed Cazalet Toby Considine	Tightened spec, formalized many definitions earlier, incorporated many suggestions for improving definitions, moved base class, non- normative ref to WS-Calendar to Section 2, Changes made up only though Section 5 (6 and 7 may require complete re-write)

Revision	Date	Editor	Changes Made
WD28	2011-06-07	Toby Considine	Completed run though from WD27 Added Market Rules section
WD29	2011-06-14	Toby Considine	Jira issues from PR02 Added Plenty-O-UML Propagated Envelope language Removed top level TEMIX Base type Moved Temix toward Profile
WD30	2011-06-15	Toby Considine, Aaron Snyder	Too numerous to list here, almost 100% editorial.
WD31	2011-06019	Toby Considine	Many Editorial issues, Updates to Resource Introduction, TeMIX, Offer Curves
WD32	20110620	Toby Considine	Editorial final pass, esp Offer Segments
WD33	2011-06-21	Toby Considine	More editorial, moves some references to non- normative *Integral Only* in Product and Option
WD34	2011-06-22	Toby Considine	Minor changes (Josh Phillips in Jira) in intro material in sections 2, 4, 13
WD35	2011-06025	Toby Considine	Minor changes made in meeting – not separately logged
WD36	2011-0905	Ed Cazalet Aaron Snyder Toby Considine	Changes as per separate document on Changes to WD36. Responsive to comments following public review
WD37	2011-0906	Toby Considine	Updated NAESB Appendix (Cox). Updated Ancillary Services Section Cleaner language on Warrants Misc speeling & math errors Updated UML throughout document